

NOTICE OF MEETING

Thursday, March 26, 2015

11:00 a.m. - Watermaster Board Meeting

LUNCH WILL BE SERVED

AT THE CHINO BASIN WATERMASTER OFFICES 9641 San Bernardino Road Rancho Cucamonga, CA 91730 (909) 484-3888

Thursday, March 26, 2015

11:00 a.m. - Watermaster Board Meeting

AGENDA

CHINO BASIN WATERMASTER WATERMASTER BOARD MEETING

11:00 a.m. – March 26, 2015

WITH

Mr. Steve Elie – Chair Mr. Paul Hofer – Vice-Chair

At The Offices Of

Chino Basin Watermaster

9641 San Bernardino Road Rancho Cucamonga, CA 91730

<u>AGENDA</u>

CALL TO ORDER

PLEDGE OF ALLEGIANCE

PUBLIC COMMENTS

AGENDA - ADDITIONS/REORDER

I. CONSENT CALENDAR

Note: All matters listed under the Consent Calendar are considered to be routine and non-controversial and will be acted upon by one motion in the form listed below. There will be no separate discussion on these items prior to voting unless any members, staff, or the public requests specific items be discussed and/or removed from the Consent Calendar for separate action.

A. MINUTES

1. Minutes of the Watermaster Board Meeting held February 26, 2015 (Page 1)

B. FINANCIAL REPORTS

- 1. Cash Disbursements for the month of January 2015 (Page 5)
- 2. Watermaster VISA Check Detail for the month of January 2015 (Page 19)
- 3. Combining Schedule for the Period July 1, 2014 through January 31, 2015 (Page 23)
- 4. Treasurer's Report of Financial Affairs for the Period January 1, 2015 through January 31, 2015 (*Page 27*)
- 5. Budget vs. Actual Report for the Period July 1, 2014 through January 31, 2015 (Page 31)

C. WATER TRANSACTIONS

- Consider Approval for Notice of Sale or Transfer The purchase of 656.545 acre-feet of water from San Antonio Water Company by the City of Ontario. This purchase is made from San Antonio Water Company's storage account. The City of Ontario is utilizing this transaction to produce its San Antonio Water Company shares. Date of application: November 17, 2014. (Page 47)
- Consider Approval for Notice of Sale or Transfer The purchase of 387.231 acre-feet of water from San Antonio Water Company by Monte Vista Water District. This purchase is made from San Antonio Water Company's Annual Production Right/Operating Safe Yield first, then any additional from storage. Monte Vista Water District is utilizing this transaction to produce its San Antonio Water Company shares. Date of application: January 27, 2015. (Page 57)

- D. 2014-2015 EXHIBIT "G" PHYSICAL SOLUTION TRANSFERS (Page 68)
 - 1) Find that Aqua Capital Management, California Speedway Corporation, and NRG California South LP are in compliance with the Restated Judgment, Exhibit "G" ¶9(g), authorizing 2014-2015 Exhibit "G" Physical Solution Transfers 2) Approve levy of assessments and subsequent payments for same.
- E. RESOLUTION 2015-03 NONQUALIFIED DEFERRED COMPENSATION PLAN 457(f)
 Adopt Resolution 2015-03 approving a Nonqualified Deferred Compensation Plan 457(f)
 (Page 70)
- F. RESOLUTION 2015-04 AUTHORIZING BOB KUHN TO VOTE ON BEHALF OF WATERMASTER TO FILL ACWA/JPIA EXECUTIVE COMMITTEE POSITIONS ON MAY 4, 2015 (Page 74)

Adopt Resolution 2015-04 as indicated

II. BUSINESS ITEMS

- A. FIRST AMENDMENT TO TASK ORDER 8 (SAN SEVAINE RMPU IMPROVEMENT PROJECT)
 Approve the increase of the total project budget for San Sevaine Basin improvements and amend Task Order No. 8, subject to any non-substantive changes. (Page 76)
- B. FIRST AMENDMENT TO TASK ORDER 1 (2013 RMPU AMENDMENT YIELD ENHANCEMENT PROJECTS PLANNING, PERMITTING, AND DESIGN)

Approve addition of East Declez Basin project and remove Sierra Basin and Lower San Sevaine projects from the project list; and to update Task Order No. 1 to reflect the change in projects, subject to any non-substantive changes. (Page 90)

C. SAFE YIELD RECALCULATION AND RESET (Discussion Only)

III. REPORTS/UPDATES

- A. LEGAL COUNSEL REPORT
 - 1. Alvarez CalPERS Appeal
- B. CFO REPORT
 - Safe Yield Recalculation and Reset Facilitated Process Expenses to date
- C. ENGINEERING REPORT

None

D. GM REPORT

None

- IV. INFORMATION
 - 1. Cash Disbursements for February 2015 (Page 102)
- V. BOARD MEMBER COMMENTS
- VI. OTHER BUSINESS

VII. CONFIDENTIAL SESSION - POSSIBLE ACTION

Pursuant to Article 2.6 of the Watermaster Rules & Regulations, a Confidential Session may be held during the Watermaster committee meeting for the purpose of discussion and possible action.

VII. FUTURE MEETINGS AT WATERMASTER

3/20/15	Fri	10:00 a.m.*	Safe Yield Recalculation and Reset Facilitated Discussion
3/23/15	Mon	11:00 a.m.*	Safe Yield Recalculation and Reset Facilitated Discussion
3/24/15	Tue	1:00 p.m.	Agricultural Pool Special Meeting (at Milk Producer's Council)
3/26/15	Thu	11:00 a.m.	Watermaster Board
3/27/15	Fri	10:00 a.m.*	Safe Yield Recalculation and Reset Facilitated Discussion
3/30/15	Mon	11:00 a.m.*	Safe Yield Recalculation and Reset Facilitated Discussion
4/09/15	Thu	9:00 a.m.	Appropriative Pool
4/09/15	Thu	11:00 a.m.	Non-Agricultural Pool
4/09/15	Thu	1:30 p.m.	Agricultural Pool
4/15/15	Wed	9:30 a.m.	FY 2015/16 Budget Distribution/Presentation
4/16/15	Thu	9:00 a.m.	Advisory Committee
4/16/15	Thu	9:30 a.m.	Joint IEUA/CBWM Recharge Improvement Projects
4/21/15	Tue	9:30 a.m.	FY 2015/16 Budget Workshop #1
4/23/15	Thu	11:00 a.m.	Watermaster Board
4/28/15	Tue	9:30 a.m.	FY 2015/16 Budget Workshop #2 (If Needed)

^{*}Note: These meetings are intended for parties who have signed the Safe Yield Recalculation and Reset Facilitation and Non-Disclosure Agreement.

ADJOURNMENT

I. CONSENT CALENDAR

A. MINUTES

1. Watermaster Board Meeting held on February 26, 2015

DRAFT MINUTES **CHINO BASIN WATERMASTER WATERMASTER BOARD MEETING**

February 26, 2015

The Watermaster Board meeting was held at the offices of the Chino Basin Watermaster located at 9641 San Bernardino Road, Rancho Cucamonga, CA on February 26, 2015.

WATERMASTER BOARD MEMBERS PRESENT

Steve Elie, Chair Paul Hofer, Vice-Chair J. Arnold Rodriguez

Mark Kinsey

Geoffrey Vanden Heuvel

Bob Bowcock Jim W. Bowman Bob Kuhn

Don Galleano

WATERMASTER STAFF PRESENT

Peter Kavounas Danielle Maurizio Joseph Joswiak

Anna Truong

WATERMASTER CONSULTANTS PRESENT

Scott Slater Mark Wildermuth

OTHERS PRESENT

Pete Hall Robert Young Dave Crosley Scott Burton Ryan Shaw Robert Tock David DeJesus Terry Catlin Nadeem Majaj

Sheri Rojo Brian Geye Jeff Pierson Bob Feenstra Eunice Ulloa

Darron Poulsen Raul Garibay John Bosler Ron Craig

Art Kidman Manny Martinez

Curtis Paxton

Inland Empire Utilities Agency Agricultural Pool - Crops

Santa Ana River Water Company

Monte Vista Water District Agricultural Pool - Dairy

Calmat Company (Vulcan Materials Co.)

City of Ontario

Three Valleys Municipal Water District Western Municipal Water District

General Manager

Assistant General Manager Chief Financial Officer Recording Secretary

Brownstein Hyatt Farber Schreck, LLP

Wildermuth Environmental, Inc.

State of California - CIM Fontana Water Company

City of Chino City of Ontario City of Ontario

Jurupa Community Services District Three Valleys Municipal Water District

Inland Empire Utilities Agency

City of Chino Hills Fontana Water Company Auto Club Speedway Agricultural Pool - Crops Agricultural Pool - Dairy

Chino Basin Water Conservation District

City of Pomona City of Pomona

Cucamonga Valley Water District

City of Chino Hills

Chino Basin Desalter Authority

Kidman Law, LLP

Monte Vista Water District

CALL TO ORDER

Chair Elie called the Watermaster Board meeting to order at 11:04 a.m.

PLEDGE OF ALLEGIANCE

PUBLIC COMMENTS

None

AGENDA - ADDITIONS/REORDER

None

I. CONSENT CALENDAR

A. MINUTES

- 1. Minutes of the Annual Watermaster Board Meeting held January 22, 2015
- 2. Minutes of the Watermaster Board Special Meeting held January 29, 2015

B. FINANCIAL REPORTS

- 1. Cash Disbursements for the month of December 2014
- 2. Watermaster VISA Check Detail for the month of December 2014
- 3. Combining Schedule for the Period July 1, 2014 through December 31, 2014
- 4. Treasurer's Report of Financial Affairs for the Period December 1, 2014 through December 31, 2014
- 5. Budget vs. Actual Report for the Period July 1, 2014 through December 31, 2014

(0.00.36)

Motion by Mr. Bob Kuhn, seconded by Mr. Jim Bowman, and carried unanimously Moved to approve Consent Calendar as presented

II. BUSINESS ITEMS

A. CHINO BASIN WATERMASTER 35TH ANNUAL REPORT

Adopt the 35th Annual Report with alternative language for Page 3 recommended by the Advisory Committee, along with filing a copy with the Court, and subject to any necessary non-substantive changes.

(0:00:49) Mr. Kavounas gave a report. A discussion ensued.

(0:01:57) Motion introduced by Mr. Bob Kuhn.

(0:27:21) Vote was taken.

Motion by Mr. Bob Kuhn, seconded by Mr. Mark Kinsey, and passed by majority vote with opposition by Mr. Geoff Vanden Heuvel

Moved to approve Business Item II.A. with revisions as recommended by the Advisory Committee.

(0:27:36) Mr. Don Galleano left the meeting.

B. SAFE YIELD RECALCULATION AND RESET (Discussion Only)

(0:27:59) Messrs. Kavounas and Slater gave a report. A discussion ensued.

III. REPORTS/UPDATES

A. LEGAL COUNSEL REPORT

1. January 16, 2015 Alvarez CalPERS Hearing

(0:30:46) Mr. Slater gave a report.

B. CFO REPORT

None

C. ENGINEERING REPORT

None

D. GM REPORT

- 1. Increase Total Project Budgets for San Sevaine and East Declez Basins
- 2. Overlying Non-Agricultural Pool Available Water Per Judgment Exhibit "G"
- 3. ACWA Water Storage Policy Task Force
- 4. Other

(0:31:24) Mr. Kavounas gave a report.

IV. INFORMATION

- 1. Introduction to CivicSpark AmeriCorps Program
- 2. Cash Disbursements for January 2015

V. BOARD MEMBER COMMENTS

(0:34:45) Mr. Kinsey commented about Board reappointments indicating that he has heard interest in making possible changes to the Board rotation schedule. If it is a matter parties are interested in considering, the Board should probably start the process soon. In light of the Safe Yield Recalculation and Reset process, it probably is not a good time but should be considered soon. Chair Elie stated he and Mr. Kavounas have discussed the matter and plan to initiate the discussion for this summer.

(0:35:44) Vice-Chair Hofer commented that it is great that Mr. Kavounas has been asked to participate in the ACWA Water Storage Policy Task Force and stated that it is great for the Chino Basin and congratulated Mr. Kavounas. Chair Elie echoed the sentiment and added that it is also good that Mr. Kavounas was asked to participate on the DWR's Technical Advisory Panel as it will be helpful for Watermaster to be on the ground floor as the Sustainable Groundwater Management Act is implemented.

(0:36:04) Chair Elie mentioned that the Board will soon be starting the process for the General Manager's review and that Mr. Slater has graciously agreed again this year to collect and disseminate evaluation forms to the group. In addition this year, Pool Chairs will also be participating in the General Manager's review process. The process will be the same as was done last year; Directors will submit forms to Mr. Slater and Mr. Slater will collate and put them into a form for Directors' and Pool Chairs' review. Mr. Kavounas will also be asked to give a self-evaluation of his performance.

(0:37:03) Chair Elie also stated that he, Vice-Chair Hofer, and Mr. Kavounas have discussed having a social event for the Board, potentially at Mr. Galleano's Winery. They will work on finding a date that works for everyone, possibly in the March/April timeframe.

(0:37:43) Mr. Kuhn stated that in light of the Safe Yield Recalculation and Reset and the Board needing to reset the Safe Yield by April, he asked if the social event could be planned after the Safe Yield Recalculation is completed. Chair Elie stated that he understood Mr. Kuhn's concerns and that the idea was to have a social event for the Board, similar to the Board briefings that were held the past few years, but perhaps it could be held in the May timeframe.

VI. OTHER BUSINESS

None

VII. CONFIDENTIAL SESSION - POSSIBLE ACTION

Chair Elie called for a confidential session at 11:43 a.m. to discuss the following:

1. Alvarez CalPERS Hearing

Confidential session concluded at 11:52 a.m. with no reportable action.

VII. FUTURE MEETINGS AT WATERMASTER

TOTOTAL MELTITION	*** * * * * * * * * * * * * * * * * *
2/20/15 Fri 10:00 a.	m.* Safe Yield Recalculation and Reset Facilitated Discussion
2/24/15 Tue 9:00 a.	m. GRCC (at Chino Basin Water Conservation District)
2/26/15 Thu 11:00 a.	n. Watermaster Board
2/27/15 Fri 10:00 a.	m.* Safe Yield Recalculation and Reset Facilitated Discussion
3/06/15 Fri 10:00 a.	n.* Safe Yield Recalculation and Reset Facilitated Discussion
3/12/15 Thu 9:00 a.	n. Appropriative Pool
3/12/15 Thu 11:00 a.	n. Non-Agricultural Pool
3/12/15 Thu 1:30 p.	n. Agricultural Pool
3/13/15 Fri 10:00 a.i	n.* Safe Yield Recalculation and Reset Facilitated Discussion
3/19/15 Thu 9:00 a.i	n. Advisory Committee
3/19/15 Thu 10:00 a.i	n. Joint IEUA/CBWM Recharge Improvement Projects Committee
3/20/15 Fri 10:00 a.:	n.* Safe Yield Recalculation and Reset Facilitated Discussion
3/26/15 Thu 11:00 a.i	n. Watermaster Board
3/27/15 Frì 10:00 a.i	n.* Safe Yield Recalculation and Reset Facilitated Discussion
TBA	RMPU Amendment Steering Committee Quarterly
TBA	Land Subsidence Committee

^{*}Note: These meetings are intended for parties who have signed the Safe Yield Recalculation and Reset Facilitation and Non-Disclosure Agreement.

ADJOURNMENT

Chair Elie adjourned the Watermaster Board meeting at 11:52 a.m.

	Secretary:	
Approved:		

I. CONSENT CALENDAR

B. FINANCIAL REPORTS

- 1. Cash Disbursements for the month of January 2015
- 2. Watermaster VISA Check Detail for the month of January 2015
- 2. Combining Schedule for the Period July 1, 2014 through January 31, 2015
- 4. Treasurer's Report of Financial Affairs for the Period January 1, 2015 through January 31, 2015
- 5. Budget vs. Actual Report for the Period July 1, 2014 through January 31, 2015



9641 San Bernardino Road, Rancho Cucamonga, Ca 91730 Tel: 909.484.3888 Fax: 909.484.3890 www.cbwm.org

PETER KAVOUNAS, P.E. General Manager

STAFF REPORT

DATE:

March 26, 2015

TO:

Board Members

SUBJECT:

Cash Disbursement Report - Financial Report B1 (January 31, 2015)

SUMMARY

Issue: Record of cash disbursements for the month of January 31, 2015.

Recommendation: Receive and file Cash Disbursements for January 31, 2015 as presented.

<u>Financial Impact</u>: Funds disbursed were included in the FY 2014/15 "Amended" Watermaster Budget.

Future Consideration

Watermaster Board: March 26, 2015; Receive and File (Normal Course of Business)

ACTIONS:

March 12, 2015 - Appropriative Pool - Unanimously approved

March 12, 2015 - Non-Agricultural Pool - Moved unanimously to receive and file, without approval

March 12, 2015 - Agricultural Pool - Unanimously approved

March 19, 2015 - Advisory Committee - Unanimously approved

March 26, 2015 - Watermaster Board -

BACKGROUND

A monthly cash disbursement report is provided to keep all members apprised of Watermaster expenditures.

DISCUSSION

Total cash disbursements during the month of January 2015 were \$684,390.10.

The most significant expenditures during the month were to Inland Empire Utilities Agency in the amounts of \$134,108.48 and \$144,420.29 (check number 18374 dated January 19, 2015 and check number 18384 dated January 26, 2015; Brownstein Hyatt Farber Schreck in the amounts of \$86,461.44 and \$67,776.94 (check number 18323 dated January 5, 2015 and check number 18381 dated January 22, 2015); and Wildermuth Environmental, Inc. in the amount of \$83,759.09 (check number 18382 dated January 22, 2015).

ATTACHMENTS

1. Financial Report - B1

	Туре	Date	Num	Name	Memo	Account	Paid Amount
	Bill Pmt -Check	01/05/2015	18323	BROWNSTEIN HYATT FARBER SCHRECK		1012 · Bank of America Gen'l Ckg	
	Bill	11/30/2014	587305		587305	6078 · BHFS Legal - Miscellaneous	7,851.60
					587305	8375 · BHFS Legal - Appropriative Pool	31.50
					587305	8475 · BHFS Legal - Agricultural Pool	31,50
					587305	8575 · BHFS Legal - Non-Ag Pool	31.50
					Expenses	8375 - BHFS Legal - Appropriative Pool	112.93
					Expenses	8475 · BHFS Legal - Agricultural Pool	112.93
					Expenses	8575 · BHFS Legal - Non-Ag Pool	112.92
					Expenses	6375 · BHFS Legal - Board Meeting	525.00
	Bill	11/30/2014	587306		Alvarez-CalPERS	6073 · BHFS Legal - Personnel Matters	4,117.95
					457(f) Def. Comp	6073 · BHFS Legal - Personnel Matters	1,586.25
					Personnel Committee	6073 · BHFS Legal - Personnel Matters	1,233.00
	Bill	11/30/2014	587307		587307	6907.34 · Santa Ana River Water Rights	3,917.70
	Bill	11/30/2014	587308		587308	6275 · BHFS Legal - Advisory Committee	1,408.96
	Bill	11/30/2014	587309		587309	6375 · BHFS Legal - Board Meeting	4,113.00
	Bill	11/30/2014	587310		587310	8375 · BHFS Legal - Appropriative Pool	1,827.00
	Bill	11/30/2014	587311		587311	8475 · BHFS Legal - Agricultural Pool	1,827.00
	Bill	11/30/2014	587312		587312	8575 · BHFS Legal - Non-Ag Pool	1,827.00
Ρ7	Bill	11/30/2014	587313		587313	6071 · BHFS Legal - Court Coordination	511.20
_	Bill	11/30/2014	587314		587314	6077 · BHFS Legal - Party Status Maint	63.00
	Bill	11/30/2014	587315		587315	6907,39 · Recharge Master Plan	3,757.50
	Bill	11/30/2014	587316		587316	6907.42 - Safe Yield Recalculation	50,485.50
	Bill	11/30/2014	587317		587317	6078.12 · CCG Motion	976.50
TOTA	L						86,461.44
	Check	01/15/2015	01/15/2015	SERVICE CHARGE	Service Charge	1012 · Bank of America Gen'l Ckg	
					Service Charge	6039.1 · Banking Service Charges	415,01
TOTA	L						415.01
	Bill Pmt -Check	01/15/2015	18324	APPLIED COMPUTER TECHNOLOGIES	2579	1012 · Bank of America Gen'l Ckg	
	Bill	12/31/2014	2549		Database Consulting - December 2014	6052.2 · Applied Computer Technol	3,057.20
TOTA	L						3,057.20
	Bill Pmt -Check	01/15/2015	18325	ARROWHEAD MOUNTAIN SPRING WATER	0023230253	1012 · Bank of America Gen'l Ckg	
	Bill	12/31/2014	0023230253	AUVONITAD MODILIAM SEKING MATEK	Office Water Bottle - December 2014	6031.7 · Other Office Supplies	90.39
TOTA		1210112014	0020200200		Omoc yyater bottle - becerriber 2014	000 1.7 Other Office Supplies	
IOIA	i.						90.39
	Bill Pmt -Check	01/15/2015	18326	BOWCOCK, ROBERT	Board Member Compensation	1012 · Bank of America Gen'l Ckg	
	Bill	12/12/2014	12/12 Special Board	,	12/12/14 Special Board Meeting	6311 - Board Member Compensation	125.00
			- ··· · ··· · · · ·			· · · · · · · · · · · · · · · · · · ·	

	Туре	Date	Num	Name	Memo	Account	Paid Amount
TOTA	L	-					125.00
	Bill Pmt -Check	01/15/2015	18327	CHARTER COMMUNICATIONS	8245100651455350	1012 · Bank of America Gen'l Ckg	
	Bill	01/02/2015	8245100651455350	CHARTER COMMUNICATIONS	8245100651455350 8245100651455350	6053 - Internet Expense	44.99
TOTA		0,,02,20,0	0240.3000.70000		02 (0) (0000 1) (0000	Code Mile Mot Expense	44.99
							7 1,00
	Bill Pmt -Check	01/15/2015	18328	COSTCO WHOLESALE	7003-7309-1000-2744	1012 · Bank of America Gen'l Ckg	
	Bill	12/23/2014	7003730910002744		Miscellaneous office supplies	6031.7 · Other Office Supplies	706.22
					Copy paper	6031.1 · Copy Paper	41.98
					Toner	6031.7 · Other Office Supplies	159.61
TOTA	L						907.81
	Bill Pmt -Check	01/15/2015	18329	CRAIG, ROBERT		1012 · Bank of America Gen'l Ckg	
	Biil	12/02/2014	12/02 Admin Mtg	·	12/02/14 Administrative Meeting	6311 - Board Member Compensation	125.00
	Bill	12/11/2014	12/11 Spec Appro		12/11/14 Special Appropriative Pool Meeting	6311 · Board Member Compensation	125,00
	Bill	12/12/2014	12/12 Special Board		12/12/14 Special Board Meeting	6311 · Board Member Compensation	125.00
	Bill	12/18/2014	12/18 Admin Mtg		12/18/14 Administrative Meeting	6311 · Board Member Compensation	125.00
TOTA	L						500.00
ש			_		_		
œ	Bill Pmt -Check	01/15/2015	18330	DE BOOM, NATHAN	Ag Pool Member Compensation	1012 · Вапк of America Gen'l Ckg	
	Bill	12/11/2014	12/11 Spec Ag Mtg		12/11/14 Special Ag Pool Meeting	8411 - Compensation	25.00
TOTA	1				Ag Pool Member Compensation	8470 · Ag Meeting Attend -Special	100.00 125.00
1017	_						125,00
	Bill Pmt -Check	01/15/2015	18331	DE HAAN, HENRY	Ag POOL MEMBER COMPENSATION	1012 · Bank of America Gen'l Ckg	
	Billi	12/11/2014	12/11 Spec Ag Mtg		12/11/14 Special Ag Pool Mtg w/ WM Counsel	8411 · Compensation	25.00
					Ag Pool Member Compensation	8470 · Ag Meeting Attend -Special	100.00
TOTA	L						125,00
	Bill Pmt -Check	01/15/2015	18332	DIRECTV	019447404	1012 · Bank of America Gen'l Ckg	
	Bill	12/31/2014	019447404		12/19/14 - 1/18/15	6031.7 · Other Office Supplies	105.98
TOTA	L					• •	105.98
	Bill Pmt -Check	01/15/2015	18333	EGOSCUE LAW GROUP	10853	1012 · Bank of America Gen'l Ckg	
	Bill	12/31/2014	10853		Ag Pool Legal Services - December 2014	8467 · Ag Legal & Technical Services	7,912.50
TOTA	L						7,912.50
	Bill Pmt -Check	01/15/2015	18334	ELIE, STEVEN		1012 · Bank of America Gen'l Ckg	
	Bill	12/11/2014	12/11 Spec Advisory		12/11/14 Special Advisory Committee Meeting	6311 - Board Member Compensation	125.00
	Bill	12/12/2014	12/12 Special Board		12/12/14 Special Board Meeting	6311 · Board Member Compensation	125,00

	Туре	Date	Num	Name	Memo	Account	Paid Amount
TOTAL	-						250.00
							
	Bill Pmt -Check	01/15/2015	18335	FEENSTRA, BOB	40/44/44 Cassial Ass Dool Markins	1012 · Bank of America Gen'i Ckg	425.00
	Bill Bill	12/11/2014	12/11 Spec Ag Mtg		12/11/14 Special Advisory Committee Masting	8470 - Ag Meeting Attend - Special	125,00 125,00
	Bill	12/11/2014 12/12/2014	12/11 Spec Advisory		12/11/14 Special Advisory Committee Meeting 12/12/14 Special Board Meeting	8470 · Ag Meeting Attend -Special 8470 · Ag Meeting Attend -Special	125.00
	Bill	12/23/2014	12/12 Spec Bd Mtg 12/23 Ag Mtg		12/23/14 Special Board Meeting 12/23/14 Ag Meeting with WM Counsel Slater	8470 · Ag Meeting Attend -Special	125.00
TOTAL		12/23/2014	12/25 Ag Wilg		12/23/14 Ag Meeting With Will Counsel States	9470 - Ağ Meetitiğ Atteria -Special	500.00
1017.	-						000.00
	Bill Pmt -Check	01/15/2015	18336	GALLEANO, DON	VOID: BOARD MEMBER COMPENSATION	1012 · Bank of America Gen'l Ckg	0.00
							0.00
IATOT	·						
	Bill Pmt -Check	01/15/2015	18337	HALL, PETE*		1012 · Валк of America Gen'l Ckg	
	Bill	12/11/2014	12/11 Spec Ag Mtg	,	12/11/14 Special Ag Pool Meeting	8470 · Ag Meeting Attend -Special	125.00
	Bill	12/11/2014	12/11 Spec Advisory		12/11/14 Special Advisory Committee Meeting	8470 · Ag Meeting Attend -Special	125.00
	Bill	12/11/2014	12/11 Spec Appro		12/11/14 Special Appropriative Pool Meeting	8470 · Ag Meeting Attend -Special	125.00
	Bill	12/12/2014	12/12 Spec Board Mtg		12/12/14 Special Board Meeting	8470 - Ag Meeting Attend -Special	125.00
70	Bill	12/23/2014	12/23 Ag Mtg		12/23/14 Ag Pool Meeting w/WM Counsel Slater	8470 · Ag Meeting Attend -Special	125.00
TŒAI	L						625.00
	Bill Pmt -Check	01/15/2015	18338	KOOPMAN, GENE	Ag Pool Member Meeting Compensation	1012 · Bank of America Gen'l Ckg	
	Bill	12/11/2014	12/11 Spec Ag Mtg		12/11/14 Special Ag Pool Meeting	8470 · Ag Meeting Attend -Special	125.00
TÖTA	L						125.00
	Bill Pmt -Check	01/15/2015	18339	кини, вов	Board Member Compensation	1012 · Bank of America Gen'l Ckg	
	Bill	12/12/2014	12/12 Special Board		12/12/14 Special Board Meeting	6311 · Board Member Compensation	125.00
TOTA	L						125.00
	Bill Pmt -Check	01/15/2015	18340	MATHIS GROUP	16763	1012 - Bank of America Gen'l Ckg	
	Bill	12/31/2014	16763		Progress Billing - 16763	6013 · Human Resources Services	3,087.00
TOTA	L						3,087.00
	Bill Pmt -Check	01/15/2015	18341	MONTE VISTA WATER DIST		1012 ⋅ Bank of America Gen'i Ckg	
	Bill	12/11/2014	12/11 Spec Advisory		12/11/14 Special Advisory Committee Meeting	6311 - Board Member Compensation	125.00
	Bill	12/12/2014	12/12 Special Board		12/12/14 Special Board Meeting	6311 Board Member Compensation	125.00
TOTA	i.						250.00
	Bill Pmt -Check	01/15/2015	18342	PARK PLACE COMPUTER SOLUTIONS, INC.	494	1012 · Bank of America Gen'l Ckg	
	Bill	12/31/2014	494		IT Consulting Services - December 2014	6052.1 · Park Place Comp Solutn	2,525.00

Post Post Color Post		Туре	Date	Num	Name	Memo	Account	Paid Amount
Bill Part Check Character Check Character Check Character Check Character Check Character Check Ch	TOTA	L						2,525.00
Bill Part Check Character Check Character Check Character Check Character Check Character Check Ch						0044400-00	(4)(0. 5)(4	
Bill Pmt -Check					PAYCHEX		_	270.63
Bill Print -Chaeck D11/970175 13344 PIERS ON, JEFFREY 12/11/4 Special Ag Pool Meeting 2470 - Ag Meeting Actend -Special 125.00	-0 -7.4		12/31/2014	2014122500		December 2014	6012 · Payroli Services	
Bill 1211/12014 1211 Spec Ag Mag 1211 1211 1211 1211 1211 1211 1211 1211 1211 1211 1211 1211 1211 1211 1211 1211 1211 1211 1211 1211 1211 1211 1211 1211 1211 1211 1211 1211 1211 1211 1211 1211 1211 1211 1211 1211 1211 1211 1211 1211 1211 1211 1211 1211 1211 1211 1211 1211 1211 1211 1211 1211 1211 1211 1211 1211 1211 1211 1211 1211 1211 1211 1211 1211 1211 1211 1211 1211 1211 1211 1211 1211 1211 1211 1211 1211 1211 1211 1211 1211 1211 1211 1211 1211 1211 1211 1211 1211 1211 1211 1211 1211 1211 1211 1211 1211 1211 1211 1211 1211 1211 1211 1211 1211 1211 1211 1211 1211 1211 1211 1211 1211 1211 1211 1211 1211 1211 1211 1211 1211 1211 1211 1211 1211 1211 1211 1211 1211 1211 1211 1211 1211 1211 1211 1211 1211 1211 1211 1211 1211 1211 1211 1211 1211 1211 1211 1211 1211 1211 1211 1211 1211 1211 1211 1211 1211 1211 1211 1211 1211 1211 1211 1211 1211 1211 1211 1211 1211 1211 1211 1211 1211 1211 1211 1211 1211 1211 1211 1211 1211 1211 1211 1211 1211 1211 1211 1211 1211 1211 1211 1211 1211 1211 1211 1211 1211 1211 1211 1211 1211 1211 1211 1211 1211 1211 1211 1211 1211 1211 1211 1211 1211 1211 1211 1211 1211 1211 1211 1211 1211 1211 1211 1211 1211 1211 1211 1211 1211 1211 1211 1211 1211 1211 1211 1211 1211 1211 1211 1211 1211 1211 1211 1211 1211 1211 1211 1211 1211 1211 1211 1211 1211 1211 1211 1211 1211 1211 1211 1211 1211 1211 1211 1211 1211 1211 1211 1211 1211 1211 1211 1211 1211 1211 1211 1211 1211 1211 1211 1211 1211 1211 1211 1211 1211 1211 1211 1	IOIA	L						2/2.03
Bill 12/1 1/21/14 12/11 12/14 12/11 12/15 12/12 12/15 12/12 12/15 12/15 12/12 12/15 12/15 12/15 12/15 12/15 12/15 12/15 12/15 12/15 12/15 12/15 12/15 12/15 12/15 12/15 12/15 12/15 12/15 12/15 12/15 12/15 12/15 12/15 12/15 12/15 12/15 12/15 12/15 12/15 12/15 12/15 12/15 12/15 12/15 12/15 12/15 12/15 12/15 12/15 12/15 12/15 12/15 12/15 12/15 12/15 12/15 12/15 12/15 12/15 12/15 12/15 12/15 12/15 12/15 12/15 12/15 12/15 12/15 12/15 12/15 12/15 12/15 12/15 12/15 12/15 12/15 12/15 12/15 12/15 12/15 12/15 12/15 12/15 12/15 12/15 12/15 12/15 12/15 12/15 12/15 12/15 12/15 12/15 12/15 12/15 12/15 12/15 12/15 12/15 12/15 12/15 12/15 12/15 12/15 12/15 12/15 12/15 12/15 12/15 12/15 12/15 12/15 12/15 12/15 12/15 12/15 12/15 12/15 12/15 12/15 12/15 12/15 12/15 12/15 12/15 12/15 12/15 12/15 12/15 12/15 12/15 12/15 12/15 12/15 12/15 12/15 12/15 12/15 12/15 12/15 12/15 12/15 12/15 12/15 12/15 12/15 12/15 12/15 12/15 12/15 12/15 12/15 12/15 12/15 12/15 12/15 12/15 12/15 12/15 12/15 12/15 12/15 12/15 12/15 12/15 12/15 12/15 12/15 12/15 12/15 12/15 12/15 12/15 12/15 12/15 12/15 12/15 12/15 12/15 12/15 12/15 12/15 12/15 12/15 12/15 12/15 12/15 12/15 12/15 12/15 12/15 12/15 12/15 12/15 12/15 12/15 12/15 12/15 12/15 12/15 12/15 12/15 12/15 12/15 12/15 12/15 12/15 12/15 12/15 12/15 12/15 12/15 12/15 12/15 12/15 12/15 12/15 12/15 12/15 12/15 12/15 12/15 12/15 12/15 12/15 12/15 12/15 12/15 12/15 12/15 12/15 12/15 12/15 12/15 12/15 12/15 12/15 12/15 12/15 12/15 12/15 12/15 12/15 12/15 12/15 12/15 12/15 12/15 12/15 12/15 12/15 12/15 12/15		Bill Pmt -Check	01/15/2015	18344	PIERSON, JEFFREY		1012 · Bank of America Gen'l Ckg	
Bill 12/12/2014 12/12/2014 12/12/2014 12/12/2014 12/12/2014 12/12/2014 12/12/2014 12/12/2014 12/12/2014 12/12/2014 12/12/2014 12/12/2014 12/12/2014 12/12/2014 12/12/2014 12/12/2014 12/12/2014 12/12/2014 12/12/2014 12/12/2014 12/12/2014 12/12/2014 12/12/2014 12/12/2014 12/12/2014 12/12/2014 12/12/2014 12/12/2014 12/12/2014 12/12/2014 12/12/2014 12/12/2014 12/12/2014 12/12/2014 12/12/2014 12/12/2014 12/12/2014 12/12/2014 12/12/2014 12/12/2014 12/12/2014 12/12/2014 12/12/2014 12/12/2014 12/12/2014 12/12/2014 12/12/2014 12/12/2014 12/12/2014 12/12/2014 12/12/2014 12/12/2014 12/12/2014 12/12/2014 12/12/2014 12/12/2014 12/12/2014 12/12/2014 12/12/2014 12/12/2014 12/12/2014 12/12/2014 12/12/2014 12/12/2014 12/12/2014 12/12/2014 12/12/2014 12/12/2014 12/12/2014 12/12/2014 12/12/2014 12/12/2014 12/12/2014 12/12/2014 12/12/2014 12/12/2014 12/12/2014 12/12/2014 12/12/2014 12/12/2014 12/12/2014 12/12/2014 12/12/2014 12/12/2014 12/12/2014 12/12/2014 12/12/2014 12/12/2014 12/12/2014 12/12/2014 12/12/2014 12/12/2014 12/12/2014 12/12/2014 12/12/2014 12/12/2014 12/12/2014 12/12/2014 12/12/2014 12/12/2014 12/12/2014 12/12/2014 12/12/2014 12/12/2014 12/12/2014 12/12/2014 12/12/2014 12/12/2014 12/12/2014 12/12/2014 12/12/2014 12/12/2014 12/12/2014 12/12/2014 12/12/2014 12/12/2014 12/12/2014 12/12/2014 12/12/2014 12/12/2014 12/12/2014 12/12/2014 12/12/2014 12/12/2014 12/12/2014 12/12/2014 12/12/2014 12/12/2014 12/12/2014 12/12/2014 12/12/2014 12/12/2014 12/12/2014 12/12/2014 12/12/2014 12/12/2014 12/12/2014 12/12/2014 12/12/2014 12/12/2014 12/12/2014 12/12/2014 12/12/2014 12/12/2014 12/12/2014 12/12/2014 12/12/2014 12/12/2014 12/12/2014 12/12/2014 12/12/2014 12/12/2014 12/12/2014 12/12/2014 12/12/2014 12/12/2014 12/12/201		Bill	12/11/2014	12/11 Spec Ag Mtg		12/11/14 Special Ag Pool Meeting	8470 - Ag Meeting Attend -Special	125.00
Part		Bili	12/11/2014	12/11 Spec Advisory		12/11/14 Special Advisory Committee Meeting	8470 · Ag Meeting Attend -Special	125.00
		Bill	12/12/2014	12/12 Spec Board Mtg		12/12/14 Special Board Meeting	8470 - Ag Meeting Attend -Special	125,00
Bill Pmt - Check Dill 2 Sank of America Geri Ckg		Bill	12/23/2014	12/23 Ag Mtg		12/23/14 Ag Meeting with WM Counsel Slater	8470 · Ag Meeting Attend -Special	125.00
Page	TOTA	L						500.00
Page								
Personnet Committee follow up call on 12/08 6141.2 · Committee Meetings 476 766 766 766 766 766 766 766 766 766 766 766 766 766 766 766 766 766 766 766 766 766 766 766 766 766 766 766 766 766 766 766 766 766 766 766 766 766 766 766 766 766 766 766 766 766 766 766 766 766 766 766 766 766 766 766 766 766 766 766 766 766 766 766 766 766 766 766 766 766 766 766 766 766 766 766 766 766 766 766 766 766 766 766 766 766 766 766 766 766 766 766 766 766 766 766 766 766 766 766 766 766 766 766 766 766 766 766 766 766 766 766 766 766 766 766 766 766 766 766 766 766 766 766 766 766 766 766 766 766 766 766 766 766 766 766 766 766 766 766 766 766 766 766 766 766 766 766 766 766 766 766 766 766 766 766 766 766 766 766 766 766 766 766 766 766 766 766 766 766 766 766 766 766 766 766 766 766 766 766 766 766 766 766 766 766 766 766 766 766 766 766 766 766 766 766 766 766 766 766 766 766 766 766 766 766 766 766 766 766 766 766 766 766 766 766 766 766 766 766 766 766 766 766 766 766 766 766 766 766 766 766 766 766 766 766 766 766 766 766 766 766 766 766 766 766 766 766 766 766 766 766 766 766 766 766 766 766 766 766 766 766 766 766 766 766 766 766 766 766 766 766 766 766 766 766 766 766 766 766 766 766 766 766 766 766 766 766 766 766 766 766 766 766 766 766 766 766 766 766 766 766 766 766 766 766 766 766 766 766 766 766 766 766 766 766 766 766 766 766 766 766 766 766 766 766 766 766		Bill Pmt -Check	01/15/2015	18345	PREMIERE GLOBAL SERVICES	17719769	1012 - Bank of America Gen'l Ckg	
Personnel Committee follow up call on 12/108 6141.2 · Committee Meetings 4.76		Bill	12/31/2014	17719769		WM Coordination call on 12/01	6909.1 · OBMP Meetings	4.06
Non-Ag Pool Special Meeting call on 12/108 8609.1 · OBMP Meetings 4.08						Personnel Committee follow up call on 12/08	6141,2 · Committee Meetings	11.62
Part						Personnel Committee follow up call on 12/08	6141.2 · Committee Meetings	4.76
Ag Pool Special Meeting call on 12/11 6212 - Meeting Expenses 65.70 Advisory Committee Special Migc, cell on 12/11 6212 - Meeting Expense 60.82 Non-Ag Pool Special Meeting call on 12/11 6212 - Meeting Expense 60.82 Non-Ag Pool Special Meeting call on 12/11 6312 - Meeting Expense 60.82 Non-Ag Pool Special Meeting call on 12/12 6312 - Meeting Expenses 62.47 Special Board Meeting call on 12/12 6312 - Meeting Expenses 52.47 Special Board Meeting call on 12/12 6312 - Meeting Expenses 62.47 Special Board Meeting call on 12/12 6312 - Meeting Expenses 62.47 Special Board Meeting call on 12/12 6312 - Meeting Expenses 62.47 Special Board Meeting call on 12/12 6312 - Meeting Expenses 62.47 Special Board Meeting call on 12/12 6312 - Meeting Expenses 62.47 Special Board Meeting call on 12/12 6312 - Meeting Expenses 62.47 Special Board Meeting call on 12/12 6312 - Meeting Expenses 62.47 Special Board Meeting call on 12/12 6312 - Meeting Expenses 62.47 Special Board Meeting call on 12/12 6312 - Meeting Expenses 62.47 Special Board Meeting call on 12/12 6312 - Meeting Expenses 62.47 Special Board Meeting call on 12/12 6312 - Meeting Expenses 62.47 Special Board Meeting call on 12/12 6312 - Meeting Expenses 62.47 Special Board Meeting call on 12/12 6312 - Meeting Expenses 62.47 Special Board Meeting call on 12/12 6312 - Meeting Expenses 62.47 Special Board Meeting call on 12/12 6312 - Meeting Expenses 62.47 Special Board Meeting call on 12/12 6312 - Meeting Expenses 62.47 Special Board Meeting call on 12/12 6312 - Meeting Expenses 62.47 Special Board Meeting call on 12/12 6312 - Meeting Expenses 62.47 Special Board Meeting call on 12/12 6312 - Meeting Expenses 62.47 Special Board Meeting call on 12/12 6312 - Meeting Expenses 62.47 Special Board Meeting call on 12/12 6312 - Meeting Expenses 62.47 Special Board Meeting call on 12/12 6312 - Meeting Expenses 62.47 Special Board Meeting call on 12/12 6312 - Meeting Expenses 62.47 Special Board Meeting call on 12/12 6312 - Meeting Expenses 62.47 Special Board Meeting call on 12/12 63						WM Coordination call on 12/08	6909.1 · OBMP Meetings	4.06
Advisory Committee Special Meeting call on 12/11 6212 - Meeting Expense 66.82	ب					Section 5 Implementation call on 12/09	6909.1 · OBMP Meetings	10.75
Non-Ag Pool Special Meeting call on 12/11 8512 - Meeting Expense 4.06						Ag Pool Special Meeting call on 12/11	8412 · Meeting Expenses	56.70
Special Board Meeting call on 12/12 6312 Meeting Expenses 52.47						Advisory Committee Special Mtg. call on 12/11	6212 · Meeting Expense	60,82
Special Board Meeting call on 12/12 6312 Meeting Expenses 4.06						Non-Ag Pool Special Meeting call on 12/11	8512 · Meeting Expense	4.06
WM Coordination call on 12/15 6909.1 · OBMP Meetings 12.71						Special Board Meeting call on 12/12	6312 · Meeting Expenses	52.47
MW Coordination call on 12/15 6909.1 \ OBMP Meetings 12.71						Special Board Meeting call on 12/12	6312 · Meeting Expenses	4.06
Conf. call on 12/16 6809.1 · OBMP Meetings 9.89 Safe Yield Recalculation call on 12/18 6909.1 · OBMP Meetings 14.34 WM Coordination call on 12/12 6909.1 · OBMP Meetings 3.27 Fee - General Line 6022 · Telephone 49.00 Fee - Confidential Line 6022 · Telephone 602						WM Coordination call on 12/15	6909.1 · OBMP Meetings	4,07
Safe Yield Recalculation call on 12/18 6909.1 \ OBMP Meetings 14.34 WM Coordination call on 12/12 6909.1 \ OBMP Meetings 8.27 Fee - General Line 6022 \ Telephone 6022 \ Telephone 49.00 Fee - Confidential Line 6022 \ Telephone 6022 \ Telephone 49.00 Fee - Confidential Line 6022 \ Telephone 6022						WM Coordination call on 12/15	6909.1 · OBMP Meetings	12.71
MM Coordination call on 12/22 6909.1 · OBMP Meetings 8.27						Conf. call on 12/16	6909.1 - OBMP Meetings	9,89
Fee - General Line Fee - Confidential Li						Safe Yield Recalculation call on 12/18	6909.1 · OBMP Meetings	14.34
Fee - Confidential Line 6022 · Telephone 49.00 49.00						WM Coordination call on 12/22	6909.1 · OBMP Meetings	8.27
Bill Pmt -Check 01/15/2015 18346 PUBLIC EMPLOYEES' RETIREMENT SYSTEM Payor #3493 1012 · Bank of America Gen'i Ckg General Journal 12/20/2014 12/20/204 PUBLIC EMPLOYEES' RETIREMENT SYSTEM CalPERS Retirement for 12/07/14-12/20/14 2000 · Accounts Payable 7,910.05						Fee - General Line	•	49.00
Bill Pmt -Check 01/15/2015 18346 PUBLIC EMPLOYEES' RETIREMENT SYSTEM Payor #3493 1012 · Bank of America Gen'i Ckg CalPERS Retirement for 12/07/14-12/20/14 2000 · Accounts Payable 7,910.05						Fee - Confidential Line	6022 · Telephone	49.00
General Journal 12/20/2014 12/20/204 12/20/204 12/20/204 PUBLIC EMPLOYEES' RETIREMENT SYSTEM CalPERS Retirement for 12/07/14-12/20/14 2000 · Accounts Payable 7,910.05	TOTA	\L						360,64
General Journal 12/20/2014 12/20/204 12/20/204 12/20/204 PUBLIC EMPLOYEES' RETIREMENT SYSTEM CalPERS Retirement for 12/07/14-12/20/14 2000 · Accounts Payable 7,910.05		Bill Brot Chask	04/45/2045	19246	DURUC EMBLOVEES DETIDERATAL SVSTERA	Payor #3483	1012 . Bank of America Gen's Cha	
TOTAL 7,910.05 Bill Pmt -Check 01/15/2015 18347 PURCHASE POWER 8000909000168851 1012 · Bank of America Gen'l Ckg						•	-	7 010 05
Bill Pmt -Check 01/15/2015 18347 PURCHASE POWER 8000909000168851 1012 · Bank of America Gen'i Ckg Bill 12/31/2014 8000909000168851 Checks overnighted to BHFS and WE Inc. 6042 · Postage - General 43.68	TOTA		12/20/20 14	12/20/204	POBLIC DIVINEOTEES RETIREMENT GYSTEM	Cair ERS Remement 10/ 12/07/14-12/20/14	2000 - Accounts Fayable	
Bill 12/31/2014 8000909000168851 Checks overnighted to BHFS and WE Inc. 6042 · Postage - General 43.68	1012	\ _						1,910.05
		Bill Pmt -Check	01/15/2015	18347	PURCHASE POWER	8000909000168851	1012 · Bank of America Gen'i Ckg	
TOTAL 43.68		Bill	12/31/2014	8000909000168851		Checks overnighted to BHFS and WE Inc.	6042 · Postage - General	43.68
	TOTA	AL.						43.68

	Туре	Date	Num	Name	Memo	Account	Paid Amount
	Bill Pmt -Check	01/15/2015	18348	RIGHT OF WAY, INC.	16073	1012 · Bank of America Gen'l Ckg	
	Bill	12/24/2014	16073		16073	7103.6 - Grdwtr Qual-Supplies	195.00
TOTAL							195.00
	Bill Pmt -Check	01/15/2015	18349	RODRIGUEZ, ARNOLD		1012 · Bank of America Gen'l Ckg	
	Bill	12/11/2014	12/11 Spec Appro		12/11/14 Special Appropriative Pool Meeting	6311 · Board Member Compensation	125.00
	Bill	12/12/2014	12/12 Special Board		12/12/14 Special Board Meeting	6311 · Board Member Compensation	125.00
TOTAL							250.00
	Bill Pmt -Check	01/15/2015	18350	RON SHELLEY'S AUTOMOTIVE	5993	1012 · Bank of America Gen'l Ckg	
	Bill	01/06/2015	5993		Oil change, diagnose check engine light-Expedition	n 6177 · Vehicle Repairs & Maintenance	93.46
TOTAL	-						93.46
	Bill Pmt -Check	01/15/2015	18351	SAN BERNARDINO COUNTY FLOOD CONTROL	P-22998284, File 1-801/2.04	1012 · Bank of America Gen'l Ckg	
	Bill	12/31/2014	P-11998284		Annual Inspection Fee for San Sevaine Channel	6909.3 · Other OBMP Expenses	1,900.00
TOTAL	-						1,900.00
- 0	Bill Pmt -Check	01/15/2015	18352	STAPLES BUSINESS ADVANTAGE	2032587876	1012 · Bank of America Gen'l Ckg	
<u> </u>	Bill	12/20/2014	8032587876		Miscellanous office supplies	6031.7 · Other Office Supplies	397.30
TOTAL	-						397.30
	Bill Pmt -Check	01/15/2015	18353	SUCCESS MAGAZINE		1012 · Bank of America Gen'l Ckg	
	Bill	01/05/2015			Subscription to Success Magazine for office	6112 · Subscriptions/Publications	44.99
TOTAL	-						44.99
	Bill Pmt -Check	01/15/2015	18354	THOMAS HARDER & CO		1012 · Bank of America Gen'l Ckg	
	Bill	12/31/2014	10		November 2014	8306 · Consulting/Engineering Services	3,373.03
	Bill	12/31/2014	9		October 2014	8306 · Consulting/Engineering Services	718.78
TOTAL	-						4,091.81
	Bill Pmt -Check	01/15/2015	18355	UNION 76	7076-2245-3035-5049	1012 · Bank of America Gen'l Ckg	
	Bill	12/31/2014	7076224530355049		December 2014	6175 · Vehicle Fuel	109,44
TOTAL	L						109.44
	Bill Pmt -Check	01/15/2015	18356	VANDEN HEUVEL, GEOFFREY	6311	1012 - Bank of America Gen'l Ckg	
	Bill	12/11/2014	12/11 Special Ag Mtg		12/11/14 Special Ag Pool Meeting	6311 · Board Member Compensation	125.00
	Bill	12/12/2014	12/12 Special Board		12/12/14 Special Board Meeting	6311 · Board Member Compensation	125.00
	Bill	12/23/2014	12/23 Ag Mtg		12/23/14 Ag Pool Mtg with WM Counsel Slater	6311 · Board Member Compensation	125.00
TOTAL	L						375.00

	Type	Date	Num	Name	Memo	Account	Paid Amount
	Bill Pmt -Check	01/15/2015	18357	VANDEN HEUVEL, ROB		1012 · Bank of America Gen'l Ckg	
	Bill	12/11/2014	12/11 Spec Ag Mtg		12/11/14 Special Ag Pool Meeting	8470 · Ag Meeting Attend -Special	125.00
	Bill	12/11/2014	12/11 Spec Advisory		12/11/14 Special Advisory Committee Meeting	8470 · Ag Meeting Attend -Special	125.00
	Bill	12/12/2014	12/12 Special Board		12/12/14 Special Board Meeting	8470 · Ag Meeting Attend -Special	125.00
TOTAL	-						375.00
	Bill Pmt -Check	01/15/2015	18358	VERIZON		1012 · Bank of America Gen'l Ckg	
	Bill	12/22/2014	012519128144592510		012519128144592510	6022 · Telephone	132,85
	Bill	12/31/2014	012561121521714508		012561121521714508	7405 · PE4-Other Expense	189.17
TOTAL	-						322.02
	Bill Pmt -Check	01/15/2015	18359	VISION SERVICE PLAN	00-101789-0001	1012 · Bank of America Gen'l Ckg	
	Bill	12/31/2014	001017890001		Vision Insurance - January 2015	60182.2 · Dental & Vision Ins	85.86
TOTAL	-						85.86
	Bill Pmt -Check	01/15/2015	18360	YUKON DISPOSAL SERVICE	08-K2 213849	1012 ⋅ Bank of America Gen'l Ckg	
	Bill	01/05/2015	08-k2 213849		Service for January 2015	6024 · Building Repair & Maintenance	111.57
T OO AI	L						111.57
2	Bill Pmt -Check	01/15/2015	18361	U S POSTMASTER	Postage Due Account	1012 · Bank of America Gen'l Ckg	
	Biil	01/15/2015			Replenish Postage Due account	6042 · Postage - General	20,00
TOTA	L						20.00
	General Journal	01/17/2015	01/17/2015	Payroll and Taxes for 01/04/15-01/17/15	Payroll and Taxes for 01/04/15-01/17/15	1012 · Bank of America Gen'i Ckg	
					Direct Deposits for 01/04/15-01/17/15	1012 · Bank of America Gen'l Ckg	22,836.61
					Employee Garnishment for 01/04/15-01/17/15	1012 · Bank of America Gen'l Ckg	125.76
					Payroll Taxes for 01/04/15-01/17/15	1012 · Bank of America Gen'l Ckg	9,909.33
					Payroll Checks for 01/04/15-01/17/15	1014 · Bank of America P/R Ckg	1,368.94
				ICMA-RC	457 Employee Deduction for 01/04/15-01/17/15	1012 · Bank of America Gen'l Ckg	3,425.07
				ICMA-RC	401(a) Employee Deduction for 01/04/15-01/17/15	1012 · Bank of America Gen'l Ckg	1,106.05
TOTA	L						38,771.76
	Bill Pmt -Check	01/19/2015	18362	ACWA JOINT POWERS INSURANCE AUTHORIT	r\ 0331337	1012 - Bank of America Gen'l Ckg	
	Bill	01/13/2015	0331337		Prepayment - February 2015	1409 · Prepaid Life, BAD&D & LTD	129.83
					January 2015	60191 · Life & Disab.Ins Benefits	126.18
ATOT	L						256.01
	Bill Pmt -Check	01/19/2015	18363	CORELOGIC INFORMATION SOLUTIONS	81377912	1012 · Bank of America Gen'l Ckg	
	Bill	12/31/2014	81377912		81377912	7103.7 · Grdwtr Qual-Computer Svc	62.50

	Туре	Date	Num	Name	Memo	Account	Paid Amount
					81377912	7101.4 · Prod Monitor-Computer	62,50
TOTAL	-						125.00
	Biil Pmt -Check	01/19/2015	18364	HR DIRECT / GNEIL	INV2651709	1012 · Bank of America Gen'l Ckg	
	Bill	01/08/2015	INV2651709		Poster guard protection for Federal HR Posters	6031.7 · Other Office Supplies	69.99
TOTAL	-					• •	69.99
	Bill Pmt -Check	01/19/2015	18365	MATHIS GROUP	16766	1012 · Bank of America Gen'l Ckg	
	Bill	01/13/2015	16766		Progress Billing - 16766	6013 · Human Resources Services	2,625.00
TOTAL	L						2,625.00
	Bill Pmt -Check	01/19/2015	18366	MCCALL'S METER SALES & SERVICE	26404	1012 · Bank of America Gen'i Ckg	
	Bill	01/02/2015	26404		26404	7102.7 · In-line Meter-Labor	4,207.95
TOTAL	L						4,207.95
	Bill Pmt -Check	01/19/2015	18367	OFFICE PRIDE	330165	1012 · Bank of America Gen'l Ckg	200.00
T0.T4	Bill ,	01/01/2015	330165		330165	6024 · Building Repair & Maintenance	988.32
TOTA!	L.						988.32
ت	Bill Pmt -Check	01/19/2015	18368	PUBLIC EMPLOYEES' RETIREMENT SYSTEM	Payor #3493	1012 - Bank of America Gen'l Ckg	
•	Bill	01/13/2015	100000014451562		Classic Member Survivor Benefit 7/01/14 - 6/30/15	60180 · Employers PERS Expense	360.00
	Bill	01/13/2015	100000014452464		New Member Survivor Benefit 7/01/14 - 6/30/15	60180 · Employers PERS Expense	120.00
TOTA	L						480.00
	Bill Pmt -Check	01/19/2015	18369	STAPLES BUSINESS ADVANTAGE	8032723179	1012 · Bank of America Gen'l Ckg	
	Bill	01/13/2015	8032723179		Stamp	6031,7 · Other Office Supplies	70.47
TOTA	L				·		70.47
	Bill Pmt -Check	01/19/2015	18370	THOMAS HARDER & CO	11	1012 · Bank of America Gen'l Ckg	
	Bill	01/13/2015	11		December 2014	8306 · Consulting/Engineering Services	1,870.00
TOTA	L						1,870.00
	Bill Pmt -Check	01/19/2015	18371	VERIZON WIRELESS	9738319756	1012 - Bank of America Gen'l Ckg	
	Bill	01/14/2015	9738319756		Monthly service	6022 · Telephone	296.47
TOTA	L						296,47
	Dill Doct Ob !	04/40/0045	40270	MESTERN DENITAL SERVICES INC	11882	4042 . Bank of Amorica Can'l Cha	
	Bill Pmt -Check	01/19/2015 01/13/2015	18372 11882	WESTERN DENTAL SERVICES, INC.	Dental Insurance - January 2015	1012 · Bank of America Gen'i Ckg 60182.2 · Dental & Vision Ins	15.00
ТОТА		01/13/2013	11002		Donar insurance - bandary 2010	55 102.2 Domer & Vision III3	15.00
IOIA	<u> </u>						10.00

	Туре	Date	Num	Name	Мето	Account	Paid Amount
	Bill Pmt -Check	01/19/2015	18373	PUBLIC EMPLOYEES' RETIREMENT SYSTEM	Payor #3493	1012 · Bank of America Gen'l Ckg	
	General Journal	12/31/2014	12/31/2014	PUBLIC EMPLOYEES' RETIREMENT SYSTEM	CalPERS Retirement for 12/21/14-01/03/15	2000 · Accounts Payable	7,948.97
TOTAL	-						7,948.97
	Bill Pmt -Check	01/19/2015	18374	INLAND EMPIRE UTILITIES AGENCY	90015344	1012 · Bank of America Gen'l Ckg	
	Bill	01/05/2015	90015344		Groundwater Recharge O&M - 3rd Quarter	7206 · Comp Recharge-O&M	134,108.48
TOTAL	-						134,108.48
	Bili Pmt -Check	01/20/2015	18375	CALPERS	1394905143	1012 · Bank of America Gen'l Ckg	
	Bill	01/19/2015	1394905143		Medical Insurance - February 2015	60182.1 · Medical Insurance	7,598.11
TOTAL	-						7,598.11
	Bill Pmt -Check	01/20/2015	18376	CUCAMONGA VALLEY WATER DISTRICT	Lease due February 1, 2015	1012 · Bank of America Gen'i Ckg	
	Bill	01/19/2015			Lease due February 1, 2015	1422 · Prepaid Rent	6,283.20
TOTAL	-						6,283.20
	Bill Pmt -Check	01/20/2015	18377	PETTY CASH	2506-2516	1012 · Bank of America Gen'l Ckg	
	Bill	01/19/2015	2506-2516		Reimbursement to Pk for mileage, parking, dinner	6191 · Conferences - General	168.00
۳					Purchase supplies for water level	7104.6 · Grdwtr Level-Supplies	2.96
14					Purchase supplies for admin mtg.	6141.3 · Admin Meetings	25.19
					Purchase miscellaneous office supplies	6031.7 · Other Office Supplies	40.09
					Purchase supplies-SY meetings on 1/09 and 1/16	6909.1 · OBMP Meetings	55.60
TOTA	Ĺ						291.84
	Bill Pmt -Check	01/20/2015	18378	R&D PEST SERVICES	0185155	1012 · Bank of America Gen'l Ckg	
	Bill	01/19/2015	0185155		Outside/Inside pest control	6024 · Building Repair & Maintenance	100.00
TOTAL	L						100.00
	Bill Pmt -Check	01/20/2015	18379	STAULA, MARY L	Retiree Medical	1012 - Bank of America Gen'l Ckg	
	Bill	01/31/2015				60182.4 · Retiree Medical	25.76
TOTA	L						25.76
	Bill Pmt -Check	01/20/2015	18380	ZANGWILL, BRADLEY		1012 · Bank of America Gen'i Ckg	
	Bill	01/19/2015			Pictures-new Board Members & Committee Chairs	6147 · Other Admin Expenses	300.00
TOTA	L						300.00
	Bill Pmt -Check	01/22/2015	18381	BROWNSTEIN HYATT FARBER SCHRECK		1012 · Bank of America Gen'i Ckg	
	Bill	12/31/2014	588943		588943	6078 · BHFS Legal - Miscellaneous	5,562.90
					Expenses	6078 · BHFS Legal - Miscellaneous	13.71
					Expenses	6375 · BHFS Legal - Board Meeting	150.00

	Туре	Date	Num	Name	Memo	Account	Paid Amount
					Expenses	6907.42 · Safe Yield Recalculation	600,00
					Expenses	6275 · BHFS Legal - Advisory Committee	375.00
	Bill	12/31/2014	588944		Alvarez-CalPERS	6073 · BHFS Legal - Personnel Matters	2,337.30
					Personnel	6073 · BHFS Legal - Personnel Matters	2,749.50
					Personnel	6073 · BHFS Legal - Personnel Matters	57,58
	Bill	12/31/2014	588945		588945	6375 · BHFS Legal - Board Meeting	3,106.35
	Bill	12/31/2014	588946		588946	8375 · BHFS Legal - Appropriative Pool	63.00
	Bîll	12/31/2014	588947		588947	8475 · BHFS Legal - Agricultural Pool	63.00
	Bill	12/31/2014	588948		588948	8575 · BHFS Legal - Non-Ag Pool	126.00
	Bill	12/31/2014	588949		588949	6071 · BHFS Legal - Court Coordination	1,661,40
	Bill	12/31/2014	588950		588950	6077 · BHFS Legal - Party Status Maint	126.00
	Bill	12/31/2014	588951		588951	6907,39 · Recharge Master Plan	3,072.60
	Bill	12/31/2014	588952		588952	6907.42 · Safe Yield Recalculation	47,366.10
	Bill	12/31/2014	588953		588953	6078.12 · CCG Motion	346.50
TOTA	-						67,776.94
	Bill Pmt -Check	01/22/2015	18382	WILDERMUTH ENVIRONMENTAL INC		1012 · Bank of America Gen'l Ckg	
	Bill	12/31/2014	2014411		2014411	6906.31 · OBMP-Pool, Adv. Board Mtgs	172.50
P	Bill	12/31/2014	2014412		2014412	6906.71 · OBMP-Data ReqCBWM Staff	215.00
G	Bill	12/31/2014	2014413		2014413	6906.72 · OBMP-Data ReqNon CBWM Staff	2,665.50
	Bill	12/31/2014	2014414		2014414	6906 · OBMP Engineering Services	1,848.75
	Bill	12/31/2014	2014415		2014415	6906.73 · OBMP-Safe Yield Recalculation	560.00
	Bill	12/31/2014	2014416		2014416	6906.21 State of the Basin Report	15,782.50
	Bill	12/31/2014	2014417		2014417	7103.3 · Grdwtr Qual-Engineering	3,273.75
	Bill	12/31/2014	2014418		2014418	7104.3 · Grdwtr Level-Engineering	6,429.90
	Bill	12/31/2014	2014419		2014419	7107.61 · Grd Level-Chino Hills ASR	577.50
	Bill	12/31/2014	2014420		2014420	7107.2 · Grd Level-Engineering	2,744.90
					Michael C. Carpenter	7107.6 · Grd Level-Contract Svcs	4,471.04
					Zumasys	7107,6 · Grd Level-Contract Svcs	255.00
	Bill	12/31/2014	2014421		2014421	7108.7 · Hydraulic Control - Prado Basin	206.25
	Bill	12/31/2014	2014422		2014422	7202.2 · Engineering Svc	9,369.25
	Bill	12/31/2014	2014423		2014423	7202,3 · Comp Recharge-Implementation	156.25
	Bill	12/31/2014	2014424		2014424	7402 · PE4-Engineering	33,984.75
	Bill	12/31/2014	2014425		2014425	7502 · PE6&7-Engineering	1,046,25
TOTA	L						83,759.09
	Bill Pmt -Check	01/26/2015	18383	BANK OF AMERICA	XXXX-XXXX-XXXX-9341	1012 · Bank of America Gen'l Ckg	
	Bill	12/31/2014	XXXX-XXXX-XXXX-9341		Registration fee-Wilson-April 24-26, 2015 TECH1	5 6191 · Conferences - General	560,00
					Holiday luncheon for Watermaster staff	6141.3 · Admin Meetings	365.68
					Purchase replacement parts/cleaning supplies	6031.7 · Other Office Supplies	37.68

	Type	Date	Num	Name	Memo	Account	Paid Amount
		<u></u>			Purchase beverages for meetings	6031.7 · Other Office Supplies	23.75
					Purchase Avery tabs and dividers	6031.7 · Other Office Supplies	12.90
					Purchase plannning notebook and earbuds	6031.7 · Other Office Supplies	52.72
					Hotel-PK-ACWA Fall 2014 Conference	6191 · Conferences - General	874.77
					Registration-Truong-attend webinar	6192 · Training & Seminars	49.00
					Registration-Truong- attend webinar	6192 · Training & Seminars	179.00
					Purchase curtain rod for auxilliary room	6031.7 · Other Office Supplies	5.60
					Purchase curtains for auxilliary room	6031,7 · Other Office Supplies	30.58
TOTAL							2,191.68
	Bill Pmt -Check	01/26/2015	18384	INLAND EMPIRE UTILITIES AGENCY	1800002450	1012 · Bank of America Gen'l Ckg	
	Bill	01/19/2015	1800002450		Wineville Basin IEUA/CBWM Cost Share Project	7209.2 · Wineville Basin (TO #6)	144,420.29
TOTAL					*		144,420.29
	Bill Pmt -Check	01/26/2015	18385	LEGAL SHIELD	0111802	1012 · Bank of America Gen'l Ckg	
	Bill	01/20/2015	0111802		Employee deductions - January 2015	60194 · Other Employee Insurance	51.80
TOTAL					•	,	51.80
	Bill Pmt -Check	01/26/2015	18386	PITNEY BOWES CREDIT CORPORATION	6684246	1012 · Bank of America Gen'l Ckg	
16	Bill	01/20/2015	6684246		Postage meter lease	6044 · Postage Meter Lease	548.62
TOTAL						•	548.62
	Bill Pmt -Check	01/26/2015	18387	UNITED HEALTHCARE	0036722056	1012 ⋅ Bank of America Gen'l Ckg	
	Bill	01/20/2015	0036722056		Dental Insurance - February 2015	60182.2 · Dental & Vision Ins	726,63
TOTAL							726.63
	Bill Pmt -Check	01/27/2015	18388	CHEF DAVE'S CAFE & CATERING		1012 ⋅ Bank of America Gen'l Ckg	
	Bill	01/09/2015	5266		Safe Yield Recalculation lunch-01/09/15	6909.1 · OBMP Meetings	561.50
	Bill	01/22/2015	5295		Lunch for 01/22/15 Watermaster Board meeting	6312 · Meeting Expenses	391.40
TOTAL							952.90
	Bill Pmt -Check	01/27/2015	18389	DIRECTV	019447404	1012 · Bank of America Gen'l Ckg	
	Bill	01/26/2015	019447404		1/19/15 - 2/18/15	6031.7 · Other Office Supplies	105.98
TOTAL						.,	105.98
	Bill Pmt -Check	01/27/2015	18390	EUROFINS EATON ANALYTICAL		1012 · Bank of America Gen'l Ckg	
	Bill	12/31/2014	L0194754		L0194754	7103.5 · Grdwtr Qual-Lab Svcs	1,456.00
	Bill	12/31/2014	L0194755		L0194755	7103.5 Grdwtr Qual-Lab Svcs	2,074.00
	Bill	12/31/2014	L0194477		L0194477	7103.5 · Grdwtr Qual-Lab Svcs	838.00
	Bill	12/31/2014	L0194476		L0194476	7103.5 · Grdwtr Qual-Lab Svcs	838.00

	Туре	Date	Num	Name	Memo	Account	Paid Amount
	Bill	12/31/2014	L0194475		L0194475	7103.5 · Grdwtr Qual-Lab Svcs	838.00
	Bill	12/31/2014	L.0193281		L0193281	7103.5 · Grdwtr Qual-Lab Svcs	1,456.00
	Bill	12/31/2014	L0189224		L0189224	7108.4 - Hydraulic Control-Lab Svcs	1,004.00
TOTAL	-					·	8,504.00
	Bill Pmt -Check	01/27/2015	18391	GREAT AMERICA LEASING CORP.	16416568	1012 · Bank of America Gen'i Ckg	
	Bill	01/22/2015	16416568		Invoice	6043.1 · Ricoh Lease Fee	3,252.70
TOTAL	-						3,252.70
	Bill Pmt -Check	01/27/2015	18392	STANDARD INSURANCE CO.	Policy # 00-649299-0009	1012 · Bank of America Gen'l Ckg	
	Bill	01/21/2015	006492990009		Policy # 00-649299-0009	60191 · Life & Disab.Ins Benefits	709.09
					Outstanding balance, rate change as of 01/01/15	60191 - Life & Disab, Ins Benefits	123,01
TOTAL	-						832.10
	Bill Pmt -Check	01/27/2015	18393	STAPLES BUSINESS ADVANTAGE	8032807524	1012 · Bank of America Gen'l Ckg	
	Bill	01/10/2015	8032807524		Miscellaneous office supplies	6031.7 · Other Office Supplies	46.17
TOTAL	-						46.17
70	Bill Pmt -Check	01/27/2015	18394	TW TELECOM	06765186	1012 · Bank of America Gen'l Ckg	
	Bill	01/21/2015	06765186	144 (FEEGOM	1/10/15-2/09/15	6053 · Internet Expense	1 0/1 00
		0112112013	00700108		1110110-2109110	0000 Tiflettiet Expense	1,041.09
TOTAL	•						1,041.09
	Bill Pmt -Check	01/27/2015	18395	WESTERN MUNICIPAL WATER DISTRICT	Board Member Compensation	1012 · Bank of America Gen'l Ckg	
	Bill	12/12/2014	12/12 Board Mtg		12/12/14 Special Board Meeting Comp-Galleano	6311 · Board Member Compensation	125.00
TOTAL	L						125.00
	Bill Pmt -Check	01/27/2015	18396	YUKON DISPOSAL SERVICE	08-K2 213849	1012 · Bank of America Gen'l Ckg	
	Bill	01/26/2015	08-K2 213849		Disposal service - February 2015	6024 · Building Repair & Maintenance	111.57
TOTAI	L						111.57
	General Journal	01/31/2015	01/31/2015	Payroll and Taxes for 01/18/15-01/31/15	Payroll and Taxes for 01/18/15-01/31/15	1012 ⋅ Bank of America Gen'l Ckg	
				·	Direct Deposits for 01/18/15-01/31/15	1012 · Bank of America Gen'l Ckg	22,322.13
					Employee Garnishments for 01/18/15-01/31/15	1012 · Bank of America Gen'l Ckg	125.76
					Payroll Taxes for 01/18/15-01/31/15	1012 · Bank of America Gen'i Ckg	8,974.49
					Payroll Checks for 01/18/15-01/31/15	1012 - Bank of America Gen'l Ckg	1,368.94
				ICMA-RC	457 Employee Deductions for 01/18/15-01/31/15	-	3,425.07
				ICMA-RC	401(a) Employee Deductions for 01/18/15-01/31/1	_	1,106.05
TÖTA	L						37,322.44
	General Journal	01/31/2015	01/31/2015	Wage Works FSA Direct Debits - Jan 2015	Wage Works FSA Direct Debits - Jan 2015	1012 · Bank of America Gen'! Ckg	

Туре	Date	Num	Name	Memo	Account	Paid Amount
				Wage Works FSA Direct Debits - Jan 2015	1012 · Bank of America Gen'l Ckg	741.90
				Wage Works FSA Direct Debits - Jan 2015	1012 · Bank of America Gen'l Ckg	549.60
				Wage Works FSA Direct Debits - Jan 2015	1012 · Bank of America Gen'l Ckg	81.50
TOTAL						1,373.00
					Total Disbursements:	684,390.10



9641 San Bemardino Road, Rancho Cucamonga, Ca 91730 Tel: 909.484.3888 Fax: 909.484.3890 www.cbwm.org

PETER KAVOUNAS, P.E. General Manager

STAFF REPORT

DATE:

March 26, 2015

TO:

Board Members

SUBJECT:

VISA Check Detail Report - Financial Report B2 (January 31, 2015)

SUMMARY

Issue: Record of VISA credit card payment disbursed for the month of January 31, 2015.

Recommendation: Receive and file VISA Check Detail Report for January 31, 2015 as presented.

<u>Financial Impact</u>: Funds disbursed were included in the FY 2014/15 "Amended" Watermaster Budget.

Future Consideration

Watermaster Board: March 26, 2015; Receive and File (Normal Course of Business)

ACTIONS:

March 12, 2015 - Appropriative Pool - Unanimously approved

March 12, 2015 - Non-Agricultural Pool - Moved unanimously to receive and file, without approval

March 12, 2015 - Agricultural Pool - Unanimously approved

March 19, 2015 - Advisory Committee - Unanimously approved

March 26, 2015 - Watermaster Board -

BACKGROUND

A monthly VISA Check Detail report is provided to keep all members apprised of Watermaster expenditures charged against the General Manager, Assistant General Manager and Chief Financial Officer's Bank of America VISA card.

DISCUSSION

The total cash disbursement during the month of January 2015 was \$2,191.68. The payment was processed by check number 18383 dated January 26, 2015. The monthly charges for January 2015 of \$2,191.68 were for routine and customary expenditures and properly documented with receipts.

ATTACHMENTS

1. Financial Report - B2

CHINO BASIN WATERMASTER VISA Check Detail Report January 2015

Туре	Num	Date	Name	Мето	Account	Paid Amount
Bill Pmt -Check	01/26/2015	18383	BANK OF AMERICA	XXXX-XXXX-XXXX-9341	1012 · Bank of America Gen'i Ckg	
Bill	12/31/2014	XXXX-XXXX-XX	XX-9341	Registration fee-Wilson-April 24-26, 2015 TECH15	6191 · Conferences - General	560.00
				Holiday luncheon for Watermaster staff	6141,3 - Admin Meetings	365,68
				Purchase replacement parts/cleaning supplies	6031.7 · Other Office Supplies	37.68
				Purchase beverages for meetings	6031.7 · Other Office Supplies	23.75
				Purchase Avery tabs and dividers	6031.7 · Other Office Supplies	12.90
				Purchase plannning notebook and earbuds	6031.7 · Other Office Supplies	52,72
				Hotel-PK-ACWA Fall 2014 Conference	6191 · Conferences - General	874.77
				Registration-Truong-attend webinar	6192 · Training & Seminars	49.00
				Registration-Truong- attend webinar	6192 - Training & Seminars	179.00
				Purchase curtain rod for auxilliary room	6031.7 - Other Office Supplies	5.60
				Purchase curtains for auxilliary room	6031.7 · Other Office Supplies	30.58
TOTAL					Total Disbursements:	2,191.68

THIS PAGE

HAS
INTENTIONALLY
BEEN LEFT
BLANK
FOR PAGINATION



9641 San Bernardino Road, Rancho Cucamonga, Ca 91730 Tel: 909.484.3888 Fax: 909.484.3890 www.cbwm.org

PETER KAVOUNAS, P.E. General Manager

STAFF REPORT

DATE:

March 26, 2015

TO:

Board Members

SUBJECT:

Combining Schedule of Revenue, Expenses and Changes in Working Capital for the

Period July 1, 2014 through January 31, 2015 - Financial Report B3 (January 31, 2015)

SUMMARY

<u>Issue</u>: Record of Revenue, Expenses and Changes in Working Capital for the Period July 1, 2014 through January 31, 2015.

Recommendation: Receive and file Combining Schedule of Revenue, Expenses and Changes in Working Capital for the Period July 1, 2014 through January 31, 2015 as presented.

Financial Impact: Funds disbursed were included in the FY 2014/15 "Amended" Watermaster Budget.

Future Consideration

Watermaster Board: March 26, 2015; Receive and File (Normal Course of Business)

ACTIONS:

March 12, 2015 - Appropriative Pool - Unanimously approved

March 12, 2015 - Non-Agricultural Pool - Moved unanimously to receive and file, without approval

March 12, 2015 - Agricultural Pool - Unanimously approved

March 19, 2015 - Advisory Committee - Unanimously approved

March 26, 2015 - Watermaster Board -

BACKGROUND

A Combining Schedule of Revenue, Expenses and Changes in Working Capital for the period July 1, 2014 through January 31, 2015 is provided to keep all members apprised of the FY 2014/15 cumulative Watermaster revenues, expenditures and changes in working capital for the period listed.

DISCUSSION

The Combining Schedule of Revenue, Expenses and Changes in Working Capital has been created from various financial reports and statements created from QuickBooks Enterprise Solutions 15.0, the Watermaster accounting system. The Combining Schedule provided balances to the supporting documentation in the Watermaster accounting system as presented.

ATTACHMENTS:

1. Financial Report - B3

CHINO BASIN WATERMASTER COMBINING SCHEDULE OF REVENUE, EXPENSES AND CHANGES IN WORKING CAPITAL FOR THE PERIOD JULY 1, 2014 THROUGH JANUARY 31, 2015

		0.070.004	LBOOL ABOUTE	TION O ODEOLO	550 15050	000111011/4	SER LEIGNIG		·····	4.45)
	WATERMASTER	OPTIMUM BASIN	POOL ADMINISTRA APPROPRIATIVE	AG AG	NON-AG	GROUNDWATER C	SB222	LAIF	GRAND	AMENDED BUDGET
	ADMINISTRATION			POOL	POOL	REPLENISHMENT	SB222 FUNDS	VALUE ADJ.	TOTALS	2014-2015
Administrative Revenues:	ADMINIOTRATION	INVIVAGENIENT	1 1002	FOOL	FOOL	I IVEL CENTOLINIENT	TONDO	TVALUE ADS.1	TOTALO	2014-2013
Administrative Assessments			7,215,399		244,107				7,459,506	7,459,250
Interest Revenue			5,676	593	150				6,419	25,800
Mutual Agency Project Revenue	155,607								155,607	155,331
Grant Income									-	0
Miscellaneous Income			7.00 / 1							0
Total Revenues	155,607		7,221,075	593	244,257	HA	-		7,621,532	7,640,381
Administrative & Project Expenditures:										
Watermaster Administration	691,900								691,900	1,137,511
Watermaster Board-Advisory Committee	97,800								97,800	228,826
Ag Pool Misc. Expense - Ag Fund									-	400
Pool Administration			75,055	120,463	72,518				268,036	601,185
Optimum Basin Mgmt Administration		850,240							850,240	1,333,696
OBMP Project Costs		1,506,961							1,506,961	3,354,082
Debt Service		415,978							415,978	431,740
Basin Recharge Improvements									-	1,748,077
Education Funds Use Mutual Agency Project Costs									-	0 10,000
Total Administrative/QBMP Expenses	789,701	2,773,179	75,055	120,463	72,518				3,830,915	8,845,517
Net Administrative/OBMP Expenses	(634,094)	The same of the sa	• '	120,400	12,010	-	_	-	3,000,310	0,040,017
Allocate Net Admin Expenses To Pools	634,094	(2,110,110)	459,080	154,174	20,840				-	
Allocate Net OBMP Expenses To Pools		2,357,201	1,706,599	573,132	77,470				_	
Allocate Net OBMP Expenses To Pools Allocate Debt Service to App Pool		415,978	415,978	·						
★gricultural Expense Transfer* Total Expenses			847,769 3,504,481	(847,769)	170,828	-			3,830,915	8,845,517
Net Administrative Income			3,716,594	593	73,429	-	-	<u> </u>	3,790,616	(1,205,136)
Other (news //Firenes)										
Other Income/(Expense) Replenishment Water Assessments						751,983			751,983	0
Non-Ag Stored Water Purchases						701,800	•		731,303	0
Exhibit "G" Non-Ag Pool Water									_	Ö
Interest Revenue						780			780	ŏ
MWD Water Purchases									-	0
Non-Ag Stored Water Purchases									-	٥
Exhibit "G" Non-Ag Pool Water									-	0
MWD Water Purchases									-	0
Groundwater Replenishment									-	0
LAIF - Fair Market Value Adjustment			(0.450)		24 5 441				, 0 00 m	0
Refund-Excess Reserves Refund-Recharge Debt			(6,456)		(1,841)				(8,297)	0 0
Net Other Income/(Expense)			(6,456)	-	(1,841)	752,763	*		744,466	
									······································	
Net Transfers To/(From) Reserves		4,535,082	3,710,138	593	71,588	752,763	_		4,535,082	(1,205,136)
Working Capital, July 1, 2014			5,373,896	479,894	120,514	633,295	158,251	2,120	6,767,969	•
Working Capital, End Of Period			9,084,034	480,487	192,102	1,386,058	158,251	2,120	11,303,052	11,303,052
13/14 Assessable Production			100,165.551	33,638.883	4,546.972				138,351,406	
13/14 Production Percentages			72.399%	24.314%	3.287%	.			100.000%	
			. 2.55070		2					

^{*}Fund balance transfer as agreed to in the Peace Agreement.

CHINO BASIN WATERMASTER COMBINING SCHEDULE OF REVENUE, EXPENSES AND CHANGES IN WORKING CAPITAL FOR THE PERIOD JULY 1, 2014 THROUGH JANUARY 31, 2015

-	OPTIMUM	POOL ADMINIST	RATION & SPECI	AL PROJECTS	GROUNDWATER	OPERATIONS			AMENDED
WATERMASTER	BASIN	APPROPRIATIVE	AG	NON-AG	GROUNDWATER	SB222	LAIF	GRAND	BUDGET
ADMINISTRATION	MANAGEMENT	POOL	POOL	POOL	REPLENISHMENT	FUNDS	VALUE ADJ.	TOTALS	2014-2015

N:\Administration\Meetings - Agendas & Minutes\2015\Staff Letters\(20150326 - B3 Combining Schedule_Jan 2015.xls\)Jui2014-Jan2015



9641 San Bemardino Road, Rancho Cucamonga, Ca 91730 Tel: 909.484.3888 Fax: 909.484.3890 www.cbwm.org

PETER KAVOUNAS, P.E. General Manager

STAFF REPORT

DATE:

March 26, 2015

TO:

Board Members

SUBJECT:

Treasurer's Report of Financial Affairs for the Period January 1, 2015 through January

31, 2015 - Financial Report B4 (January 31, 2015)

SUMMARY

Issue: Record of increases or decreases in the cash position, assets and liabilities of Watermaster for the Period of January 1, 2015 through January 31, 2015.

Recommendation: Receive and file Treasurer's Report of Financial Affairs for the Period January 1, 2015 through January 31, 2015 as presented.

Financial Impact: Funds disbursed were included in the FY 2014/15 "Amended" Watermaster Budget.

Future Consideration

Watermaster Board: March 26, 2015; Receive and File (Normal Course of Business)

March 12, 2015 - Appropriative Pool - Unanimously approved

March 12, 2015 - Non-Agricultural Pool - Moved unanimously to receive and file, without approval

March 12, 2015 - Agricultural Pool - Unanimously approved March 19, 2015 - Advisory Committee - Unanimously approved

March 26, 2015 - Watermaster Board -

BACKGROUND

A Treasurer's Report of Financial Affairs for the Period January 1, 2015 through January 31, 2015 is provided to keep all members apprised of the total cash in banks (Bank of America, LAIF, and CalTRUST) and on hand at the Watermaster office (petty cash) at the end of the period stated. The Treasurer's Report details the change (increase or decrease) in the overall cash position of Watermaster, as well as the changes (increase or decrease) to the assets and liabilities section of the balance sheet. The report also provides a detailed listing of all deposits and/or withdrawals in the California State Treasurer's Local Agency Investment Fund (LAIF) and/or CalTRUST, the most current effective yield as of the last quarter, and the ending balance in LAIF as of the reporting date.

DISCUSSION

The Treasurer's Report of Financial Affairs has been created from various financial reports and statements created from QuickBooks Enterprise Solutions 15.0, the Watermaster accounting system. The Treasurer's Report provided, balances to the supporting documentation in the Watermaster accounting system, as well as the supporting bank statements.

ATTACHMENTS

1. Financial Report - B4

CHANGE IN CASH POSITION DUE TO:

CHINO BASIN WATERMASTER TREASURER'S REPORT OF FINANCIAL AFFAIRS FOR THE PERIOD JANUARY 1, 2015 THROUGH JANUARY 31, 2015

	DEPOSITORIES: Cash on Hand - Petty Cash Bank of America		•	040.00	\$	500
	Governmental Checking-Demand Deposits Zero Balance Account - Payroll		\$ \$	346,935		346,935
	Local Agency Investment Fund - Sacramento					11,710,255
	TOTAL CASH IN BANKS AND ON HAND TOTAL CASH IN BANKS AND ON HAND	1/31/2015 12/31/2014				12,057,690 12,702,260
	PERIOD INCREASE (DECREASE)				\$	(644,571)
CASH POSITION DUE TO:				٠		
Decrease/(Increase) in Assets:					\$	3,577
	Assessments Receivable Prepaid Expenses, Deposits & Other Current Assets					35,390 7,178
(Decrease)/Increase in Liabilities						205,683
,	Accrued Payroll, Payroll Taxes & Other Current Liabilities					4,597
	Transfer to/(from) Reserves			•		(900,995)
	PERIOD INCREASE (DECREASE)				_\$_	(644,571)

	 Petty Cash	G	Govt'l Checking Demand	Z	ero Balance Account Payroll	Local Agency vestment Funds	Totals
SUMMARY OF FINANCIAL TRANSACTIONS:							
Balances as of 12/31/2014	\$ 500	\$	1,495,582	\$	-	\$ 11,206,678	\$ 12,702,760
Deposits	-		536,243		_	1,003,577	1,539,819
Transfers	_		(1,010,868)		(67,108)	(500,000)	(1,577,976)
Withdrawals/Checks	 -		(673,523)		67,108	 	 (606,415)
Balances as of 1/31/2015	\$ 500	\$	347,435	\$		\$ 11,710,255	\$ 12,058,190
PERIOD INCREASE OR (DECREASE)	\$ **	\$	(1,148,147)	\$	-	\$ 503,577	\$ (644,571)

CHINO BASIN WATERMASTER TREASURER'S REPORT OF FINANCIAL AFFAIRS FOR THE PERIOD JANUARY 1, 2015 THROUGH JANUARY 31, 2015

INVESTMENT TRANSACTIONS

Effective Date	Transaction	Depository	Activity	Redeemed	Days to Maturity	Interest Rate(*)	Maturity Yield
1/5/2015	Deposit		\$ 1,000,000				
1/15/2015	Deposit-Interest		\$ 3,577				
1/28/2015	Withdrawal		\$ (500,000)				
		9	 		-		
TOTAL INVES	TMENT TRANSAC	TIONS	\$ 503,577		=		

^{*} The earnings rate for L.A.I.F. is a daily variable rate; 0.25% was the effective yield rate at the Quarter ended December 31, 2014.

INVESTMENT STATUS January 31, 2015

Financial Institution	Princip: Amoun		Interest Rate	Maturity Date
Local Agency Investment Fund	\$ 11,710),255		
TOTAL INVESTMENTS	\$ 11,710),255		

Funds on hand are sufficient to meet all foreseen and planned Administrative and project expenditures during the next six months.

All investment transactions have been executed in accordance with the criteria stated in Chino Basin Watermaster's Investment Policy.

Respectfully submitted,

Joseph S. Joswiak

Chief Financial Officer Chino Basin Watermaster

N:\Administration\Meetings - Agendas & Minutes\2015\Staff Letters\[20150326 - B4 Treasurers Report_Jan 2015.xls]Jan2015



9641 San Bernardino Road, Rancho Cucamonga, Ca 91730 Tel: 909.484.3888 Fax: 909.484.3890 www.cbwm.org

PETER KAVOUNAS, P.E. General Manager

STAFF REPORT

DATE:

March 26, 2015

TO:

Board Members

SUBJECT:

Budget vs. Actual Report for the Period July 1, 2014 through January 31, 2015 -

Financial Report B5 (January 31, 2015)

SUMMARY

<u>Issue</u>: Record of revenues and expenses of Watermaster for the Period of July 1, 2014 through January 31, 2015.

Recommendation: Receive and file Budget vs. Actual Report for the Period July 1, 2014 through January 31, 2015 as presented.

<u>Financial Impact</u>: Funds disbursed were included in the FY 2014/15 "Amended" Watermaster Budget.

Future Consideration

Watermaster Board: March 26, 2015; Receive and File (Normal Course of Business)

ACTIONS:

March 12, 2015 - Appropriative Pool - Unanimously approved

March 12, 2015 - Non-Agricultural Pool - Moved unanimously to receive and file, without approval

March 12, 2015 - Agricultural Pool - Unanimously approved

March 19, 2015 - Advisory Committee - Unanimously approved

March 26, 2015 - Watermaster Board -

BACKGROUND

A Budget vs. Actual Report for the period July 1, 2014 through January 31, 2015 is provided to keep all members apprised of the total revenues and expenses for the current fiscal year. The expense section is categorized into four distinct sections. Those sections are: General and Administrative Expenses; Optimum Basin Management Program Expenses; Project Expenses; and Other Income/Expenses. The Budget vs. Actual report has been created from QuickBooks Enterprise Solutions 15.0, the Watermaster accounting system. The Budget vs. Actual report provided; balances to the supporting documentation in the Watermaster accounting system, as well as the supporting bank statements.

DISCUSSION

CURRENT MONTH – JANUARY 2015

Year-To-Date (YTD) for the seven months ending January 31, 2015, all but one category was at or below the projected budget. The category over budget was the Non-Agricultural Pool Administrative Expenses (8500's) which were over budget by \$8,205 or 12.8% as a result of ongoing legal projects which resulted in higher than budgeted legal expenses. Overall, the Watermaster (YTD) Actual Expenses were \$2,997,043 or 43.9% below the (YTD) Budgeted Expenses of \$6,827,958.

PREVIOUSLY REPORTED ACTIONS (Descending Order)

November 2014:

During the month of November 2014 there was a Budget Transfer (T-14-10-01) presented and approved. During the IEUA/CBWM Joint Recharge Improvement Projects Committee Meeting held on October 16, 2014, the committee recommended to use the projected budget savings of approximately \$100,000 from the Jurupa Pump Station HVAC Improvements (Task Order No. 5) to fund the GWR SCADA Upgrades (Task Order No. 4) of \$45,700 (\$91,400 x 50% = \$45,700) and the Hickory Basin Arizona Crossing settlement of \$27,500 (\$55,000 x 50% = \$27,500). The total Budget Transfer amounts were \$73,200 (\$45,700 + \$27,500 = \$73,200). Budget Transfer Form T-14-10-01 was approved by the Board on November 25, 2014. There was no change to the overall budget of \$7,640,381 as a result of Budget Transfer Form T-14-10-01 and no new funds or assessments were required.

September 2014:

During the creation and development of the FY 2014/15 budget, the Land Subsidence Committee recommended specific projects and activities to be included as part of the Engineering Services. During this development period, it was not anticipated that an update to the Subsidence Management Plan for the Chino Basin (MZ1) would be needed. In July 2014, the Land Subsidence Committee recommended an update to the Subsidence Management Plan for the Chino Basin (MZ1) be completed and requested a scope, budget, and project of work be developed and presented to the Pools, Advisory and Board by Wildermuth Environmental, Inc., which was subsequently completed during the month of September. The second Budget Amendment (A-14-08-01) in the amount of \$100,000 was approved by the Watermaster Board on September 25, 2014 for the specific purpose of updating the Subsidence Management Plan for the Chino Basin MZ1 area. The Budget Amendment Form (A-14-08-01) in the amount of \$100,000 increased the FY 2014/15 budget from \$7,540,381 to \$7,640,381. The Budget Amendment Form (A-14-08-01) was recorded to the accounting records for the accounting period ending August 31, 2014. The amount of \$100,000 was added to an existing account (7402) Mgmt. Zone Strategies-Engineering.

August 2014:

The first Budget Amendment was approved during the August 2014 meetings as a result of the adoption of Task Order No. 2 for the Lower Day Basin RMPU Improvement Project of \$49,000 and Task Order No. 8 for the San Sevaine Basin RMPU Improvement Project of \$175,000. The Watermaster Board approved Budget Amendment Form (A-14-07-01) on August 28, 2014. Budget Amendment Form (A-14-07-01) in the amount of \$224,000 increased the FY 2014/15 budget from \$7,316,381 to \$7,540,381. Budget Amendment Form (A-14-07-01) was recorded to the accounting records for the accounting period ending July 31, 2014, and is included in this financial report. The amount of \$49,000 was included in account

(7690.8) Lower Day Basin RMPU (Task Order #2) and the amount of \$175,000 was included in account (7690.4) San Sevaine Recharge Improvement (Task Order #8).

July 2014:

During the month of July 2014, the "Carry Over" funding was calculated. The Total "Carry Over" funding amount of \$1,205,135.82 has been posted to the general ledger accounts. The total amount of \$1,205,135.82 consisted of \$609,855.82 "Carried Over" from FY 2011/12 and FY 2012/13 and \$595,280 "Carried Over" from FY 2013/14. More detailed information is provided regarding this issue under the "Carry Over" Funding section.

SALARIES EXPENSE

As of January 31, 2015, the total (YTD) Watermaster salary expenses were \$48,683 or 5.4% below the (YTD) budgeted amount of \$894,690. The budget was developed with a staffing level of nine Full-Time Equivalents (FTE's). As of January 31, 2015, the actual staffing level was nine Full-Time Equivalents (FTE's).

Watermaster utilizes an in-house database time and attendance system to allocate staff's actual hours worked and also allocates the hours to a specific project or activity. When the FY 2014/15 budget was developed, basic assumptions were used in allocating how staff's time would be spent and on which projects or activities. The staffing dollars were then allocated into those specific areas and budgeted on a 1/12 monthly budget. When actual staffing activities vary from the budgeted assumptions, a positive or negative variance can be created. Currently, the allocations are tracking within budget.

The table summarizes the Year-To-Date (YTD) Actual Watermaster salary costs compared to the Year-To-Date (YTD) Budget as of January 31, 2015. Please be advised that the "\$ Over Budget" and the "% of Budget" columns are a comparison of the (YTD) Actual to the (YTD) Budget, not the 12-month Annual Budget. The 12-month Annual Budget column is presented only to provide the data in a full and complete format. The following details are provided:

	Jul '14 - Jan '15 Actual	Jul '14 - Jan '15 Budget	\$ Over Budget	% of Budget	FY 2014/15 Annual Budget
WM Salary Expense	Actual	Dudger	a Over Budget	76 Of Dudget	Author Dudget
6011 · WM Staff Salaries	446,743.25	482,640,14	-35,896,89	92.56%	814,847.00
6017.2 · Temp Services - Office Specialist Services	0.00	3,500.00	-3,500,00	0.0%	21,000.00
6201 · Advisory Committee - WM Staff Salaries	9.769.10	12,419,50	-2,650.40	78.66%	20,968.00
6301 · Watermaster Board - WM Staff Salaries	19,981.65	20,622.97	-641,32	96.89%	34,818,00
8301 · Appropriative Pool - WM Staff Salaries	29,145.46	16,745.71	12,399,75	174.05%	28,272,00
8401 · Agricultural Pool - WM Staff Salaries	13,911.13	14,652,50	-741,37	94.94%	24,738.00
8501 · Non-Agricultural Pool - WM Staff Salaries	10,993.51	8,662,50	2,331.01	126.91%	14,625.00
6901 · OBMP - WM Staff Salaries	99,832.62	71,301.40	28,531,22	140.02%	120,379,00
7101.1 · Production Monitor - WM Staff Salaries	46,151.94	47,181.94	-1,030.00	97.82%	53,489.00
7102.1 · In-line Meter - WM Staff Salaries	1,326.23	5,136.50	-3,810,27	25.82%	8,672.00
7103.1 · Grdwater Quality - WM Staff Salaries	32,962,93	30,518,66	2,444.27	108.01%	51,525.00
7104.1 · Grdwater Level - WM Staff Salaries	22,873.54	23,537.71	-664.17	97.18%	39,739.00
7108.1 · Hydraulic Control - WM Staff Salaries	735.39	1,415.01	-679,62	51.97%	2,389,00
7108.11 · Prado Basin - WM Staff Salaries	507.39	4,726.01	-4,218.62	10.74%	7,979.00
7201 · Comp Recharge - WM Staff Salaries	31,289,38	25,164.79	6,124.59	124.34%	42,486.00
7301 · PE3&5 - WM Staff Salaries	0,00	8,653.61	-8,653.61	0.0%	14,610.00
7401 · PE4 - WM Staff Salaries	1,513.94	5,254.37	-3,740.43	28.81%	8,871.00
7501.1 · PE 6&7 - WM Staff Salaries (Plume)	0.00	3,795.50	-3,795.50	0.0%	6,408.00
7501 · PE6&7 - WM Staff Salaries	0.00	2,502.50	-2,502,50	0.0%	4,225.00
7601 · PE8&9 - WM Staff Salaries	241.62	7,102.96	-6,861.34	3,4%	11,992.00
Subtotal WM Staff Costs	767,979.08	795,534.28	-27,555.20	96.54%	1,332,032.00
60185 · Vacation	40,717.90	36,786.75	3,931.15	110.69%	63,063.00
60186 · Síck Leave	10,025.91	25,681.25	-15,655.34	39.04%	44,025.00
60187 · Holidays	27,283.95	36,687.50	-9,403.55	74.37%	44,025.00
Subtotal WM Paid Leaves	78,027.76	99,155.50	-21,127.74	78.69%	151,113.00
Total WM Salary Costs	846,006.84	894,689.78	-48,682.94	94.56%	1,483,145.00

BROWNSTEIN HYATT FARBER SCHRECK EXPENSES

The Watermaster Legal Services budget was developed jointly by the Watermaster staff and Brownstein Hyatt Farber Schreck staff with specific assumptions regarding the tasks and legal activities that would occur during FY 2014/15. The "Approved" budget amount was adopted for the amount of \$875,515. The total budget was developed by multiplying the number of hours that would be required to complete the specific tasks by the hourly rate.

Reviewing in total the BHFS legal expenses (consolidating the three categories of Watermaster Administrative Legal Services, Pool/Advisory/Board Meeting legal expenses, and OBMP legal expenses) for the seven month period ending January 31, 2015, the actual expenses of \$565,222 were under the budgeted amount of \$576,592 by \$11,370 or 2.0%.

Overall, the Watermaster Administrative Legal Services expense (6070's), as of January 31, 2015, was \$7,328 or 4.7% below the budgeted amount of \$154,575. The specific items within the Administrative Legal Services expenses (6070's) which were under budget were the expenses for Court Coordination (6071) under budget by \$16,398 or 74.9%; Annotated Judgment (6072) under budget by \$21,204 or 100.0%; Interagency Issues (6074) under budget by \$27,679 or 94.1%; and the Party Status Maintenance (6077) under budget by \$339 or 2.3%. The specific items within the Administrative Legal Services expenses (6070's) which were over budget were the expenses for Personnel Matters (6073) over budget by \$22,516 or 54.9%; Miscellaneous (6078) over budget by \$35,431 or 185.6%: and CCG Motion (6078.12) over budget by \$345 or 0.1% %.

Personnel Matters: As reported during the previous monthly meetings, Watermaster's legal counsel filed an appeal with CalPERS regarding CalPERS original determination (from February 2013) which rejected the base salary of the former CEO, Desi Alvarez, with regards to his retirement pension benefit. There have been several filings of appeal and we are awaiting CalPERS determination. On December 9, 2013 CalPERS notified the attorneys of record that the CalPERS Legal Office received the case on November 22, 2013 and we would be notified when the case has been assigned to an attorney who will represent CalPERS regarding the appeal. On February 27, 2014 the case was assigned to Wesley E. Kennedy, Senior Staff Attorney for CalPERS. On July 17, 2014 a document request from CalPERS was received by Watermaster related to the pending case. On August 22, 2014 the specific documents were provided to CalPERS. On September 9, 2014 Watermaster received the Notice of Hearing from CalPERS and the hearing has been scheduled for March 11-13, 2015 at the Glendale CalPERS Regional office. On October 1, 2014 Watermaster received from CalPERS a discovery request for Case No. 2013-1113. On October 31, 2014 Brownstein Hyatt Farber Schreck provided the information to Mr. Kennedy of CalPERS as requested on October 1, 2014. On January 16, 2015 a Prehearing conference along with a Settlement conference was conducted in Los Angeles. On March 2, 2015 a Motion to Continue was granted and the new Administrative Hearing is scheduled for November 16-18, 2015 at the Glendale CalPERS Regional Office.

The Pools, Advisory Committee and the Board meeting legal expenses from BHFS are captured by month within the accounts (6275, 6375, 8375, 8475 and 8575). Overall, this category of legal expenses as of January 31, 2015 was \$60,689 or 43.5% below the budgeted amount of \$139,469. While the regularly scheduled monthly meetings in December 2014 for the Pools, Advisory and Board were cancelled, there was a Special meeting held for the Board, Advisory, along with the Appropriative and Agricultural Pool.

The OBMP legal expenses (accounts 6907.30 through 6907.90) were above the budget for the month. As of January 31, 2015 the category of OBMP legal expenses were \$56,647 or 20.0% above the budgeted amount of \$282,548. The majority of expenses within this OBMP category were under budget for the first seven months, however, the BHFS Safe Yield Recalculation legal expenses (6907.42) continue to increase and exceed the monthly budget. As of January 31, 2015, the Safe Yield Recalculation legal expenses were \$188,682 or 171.4% above the 6-month budgeted amount of \$110,100. The 12-month annual legal budget for the Safe Yield Recalculation was approved at an amount of \$110,100. The approved BHFS legal budget anticipated 260 labor hours for consolidated legal

staff time with regards to the Safe Yield Recalculation effort. Continued Safe Yield Recalculation legal expenses might result in a Budget Transfer or Budget Amendment to fund the ongoing increasing expenses.

The table listed below summarizes the Brownstein Hyatt Farber Schreck (BHFS) expenses as of January 31, 2015 compared to the Year-To-Date (YTD) budget. Please be advised that the "\$ Over Budget" and the "% of Budget" columns are a comparison of the (YTD) Actual to the (YTD) Budget, not the 12-month Annual Budget. The 12-month Annual Budget column is presented only to provide the data in a full and complete format. The following details are provided:

	Jul '14 - Jan '15 Actual	Jul '14 - Jan '15 Budget	\$ Over Budget	% of Budget	FY 2014/15 Annual Budget
6070 · Watermaster Legal Services	710000		y Gran Badagar	77 01 <u>– 24 ag</u> 01	11,111,000
6071 · BHFS Legal - Court Coordination	5,491.68	21,889.59	-16,397.91	25,09%	37,525.00
6072 · BHFS Legal - Annotated Judgment	0.00	21,204.16	-21,204.16	0.0%	36,350.00
6073 · BHFS Legal - Personnel Matters	63,516.41	41,000.00	22,516.41	154.92%	41,000.00
6074 · BHFS Legal - Interagency Issues	1,720.80	29,400.00	-27,679.20	5,85%	50,400.00
6076 · BHFS Legal - Storage Issues	0.00	0,00	0.00	0.0%	0.00
6077 · BHFS Legal - Party Status Maintenance	14,652.50	14,991.66	-339.16	97,74%	25,700.00
6078 · BHFS Legal - Miscellaneous (Note 1)	54,520.17	19,089.59	35,430,58	285.6%	32,725.00
6078.12 · BHFS Legal - CCG Motion	7,345.08	7,000.00	345,08	104,93%	7,000.00
6078.20 · BHFS Legal - Approp. Pool Issue Resolution	0.00	0.00	0.00	0.0%	0.00
Total 6070 · Watermaster Legal Services	147,246.64	154,575.00	-7,328.36	95,26%	230,700.00
			,		
6275 · BHFS Legal - Advisory Committee	7,256.34	19,600.00	-12,343.66	37.02%	33,600,00
6375 · BHFS Legal - Board Meeting	36,846.25	61,069.16	-24,222.91	60,34%	104,690.00
8375 BHFS Legal - Appropriative Pool	11,638.58	19,600.00	-7,961.42	59,38%	33,600.00
8475 · BHFS Legal - Agricultural Pool	10,858.14	19,600.00	-8,741.86	55.4%	33,600.00
8575 · BHFS Legal - Non-Ag Pool	12,181.16	19,600.00	7,418.84	62,15%	33,600.00
Total BHFS Legal Services	78,780.47	139,469.16	-60,688.69	56,49%	239,090,00
6907.3 · WM Legal Counsel					
6907.30 · Peace II · CEQA	0.00	0.00	0.00	0.0%	0.00
6907.31 · Archibald South Plume	0.00	16,610.40	-16,610.40	0.0%	28,475.00
6907.32 · Chino Airport Plume	0.00	16,610.40	-16,610.40	0.0%	28,475.00
6907.33 · Desalter/Hydraulic Control	1,228.95	32,725.00	-31,496.05	3.76%	56,100,00
6907.34 · Santa Ana River Water Rights	9,697.50	16,566.65	-6,869.15	58,54%	28,400,00
6907.36 · Santa Ana River Habitat	2,040.00	13,125.00	-11,085.00	15.54%	22,500.00
6907.38 · Reg. Water Quality Cntrl Board	0.00	7,495.85	-7,495.85	0.0%	12,850.00
6907.39 · Recharge Master Plan	27, 382, 86	28,758.35	-1,375.49	95,22%	49,300.00
6907.40 - Storage Agreements	0.00	14,991.65	-14,991.65	0.0%	25,700.00
6907.41 · Prado Basin Habitat Sustainability	0.00	10,908,35	-10,908.35	0.0%	18,700.00
6907.42 · Safe Yield Recalculation	298,782.38	110,100.00	188,682.38	271.37%	110,100.00
6907.43 · RMPU - City of Fontana Motion	63.00	0.00	63.00	100.0%	0.00
6907.90 · WM Legal Counsel - Unanticipated	0.00	14,656.25	-14,656.25	0.0%	25,125,00
Total 6907 · WM Legal Counsel	339,194.69	282,547.90	56,646.79	120,05%	405,725.00
Total Brownstein, Hyatt, Farber, Schreck Costs	565,221.80	576,592.06	-11,370.26	98.03%	875,515.00

Note 1: The types of legal activities that have been charged against the "Miscellaneous" legal category account 6078 are as follows: (1) Correspondence and discussions with Watermaster staff regarding current issues/topics; (2) Correspondence with Watermaster staff regarding special projects (assessment package, annual report, audit report, business plan, etc.); (3) Brownstein's status review of ongoing Watermaster projects and issues; (4) Brownstein's update of the outstanding issues list; (5) Coordination of ongoing Watermaster projects; (6) Review of draft documents; (7) Review application of 85/15 rule; (8) Review transfer documents; (9) Land Subsidence Committee reports/meetings; (10) West Venture background reviews; and (11) Miscellaneous legal research on current and pending issues.

OBMP ENGINEERING SERVICES AND LEGAL COSTS

Reviewing in total the OBMP Engineering Services and Legal Costs (consolidating the four categories of OBMP Watermaster Staff and SAWPA, OBMP Engineering Services, OBMP Legal Costs, and OBMP Other Expenses) for the seven month period ending January 31, 2015, the actual expenses of \$787,191

were under the budgeted amount of \$868,114 by \$80,923 or 9.3%. For a detailed discussion, the following is provided.

For January 31, 2015, the accounts 6901-6903 (Optimum Basin Mgmt Program) section was above the Year-To-Date (YTD) budget by \$37,181 or 44.4%. Watermaster utilizes an in-house database time and attendance system to allocate staff's actual hours worked and also allocates the hours to a specific project or activity. Watermaster staff time could be charged to Administrative, OBMP, or Implementation Project categories. Recently, Watermaster staff spent more time on specific OBMP related areas and less time on administrative related tasks. As a result, Watermaster staff allocated more actual time to the OBMP project as budgeted, which resulted in an over budget variance of \$28,531 or 40.0%. The remaining expense was the Santa Ana Watershed Project Authority (SAWPA) FY 2014/15 Basin Monitoring Program Task Force Contribution which was budgeted at \$12,500 but actual expenses were billed at \$21,150 which was above the budget by \$8,650 or 69.2% as of January 31, 2015.

For January 31, 2015, the accounts 6906 (Optimum Basin Mgmt Program Engineering Services) section was below the Year-To-Date (YTD) budget by \$171,759 or 34.7%. The OBMP-Watermaster Model Update and the State of the Basin Report expenses had a budget provided for the month, but there was a small amount of activity and Engineering expenses recorded for this period. These two expenses were the majority of why this expense category was under budget for the month.

Within the category 6907 (Optimum Basin Mgmt Program Legal Fees) are the remaining Brownstein Hyatt Farber Schreck (BHFS) Watermaster's legal expenses. Within the legal expense category, some individual line item activities were above the budget by \$188,745 while some other line item activities were below the budget by \$132,098. Above the budget line items were the Safe Yield Recalculation of \$188,682; and the RMPU-City of Fontana Motion of \$63. The individual legal projects/activities that were below budget for the Year-To-Date (YTD) period were the Archibald South Plume of \$16,610; the Chino Airport Plume of \$16,610; the Desalter/Hydraulic Control of \$31,496; the Santa Ana River Water Rights of \$6,869; the Santa Ana River Habitat of \$11,085; the Regional Water Quality Control Board of \$7,496; the Recharge Master Plan of \$1,376; Storage Agreements of \$14,992; the Prado Basin Habitat Sustainability of \$10,908; and the WM Unanticipated of \$14,656. For the seven months ended January 31, 2015, the overall cumulative (YTD) budget was \$282,548 and the actual (BHFS) legal expenses totaled \$339,195 which resulted in an over budget variance of \$56,647 or 20.0%.

As mentioned in the Brownstein Hyatt Farber Schreck section, the 12-month annual legal budget for the Safe Yield Recalculation was approved at an amount of \$110,100. The approved BHFS legal budget anticipated 260 labor hours for consolidated legal staff time with regards to the Safe Yield Recalculation effort. Continued Safe Yield Recalculation legal expenses might result in a Budget Transfer or Budget Amendment to fund the ongoing increasing expenses.

The OBMP Other Expenses (6909's) were below the budget for the month. These expenses are typically conference calls, meeting expenses, supplies, annual inspection fees, and other miscellaneous type expenses. As of January 31, 2015 this category of expenses was \$2,992 or 42.7% below the budgeted amount of \$7,000.

Overall, the Optimum Basin Management Program (OBMP) category was \$787,191 compared to a (YTD) budget of \$868,114 for an under budget of \$80,923 or 9.3% as of January 31, 2015.

The table listed below summarizes the Optimum Basin Management Program (OBMP) expenses as of June 30, 2014 compared to the Year-To-Date (YTD) budget. Please be advised that the "\$ Over Budget" and the "% of Budget" columns are a comparison of the (YTD) Actual to the (YTD) Budget, not the 12-month Annual Budget. The 12-month Annual Budget column is presented only to provide the data in a full and complete format. The following details are provided:

	Jul '14 - Jan '15	Jul '14 - Jan '15			FY 2014/15
	Actual	Budget	\$ Over Budget	% of Budget	Annual Budget
6900 · Optimum Basin Mgmt Plan					
6901 · WM Staff Salaries	99,832.62	71,301.40	28,531.22	140.02%	120,379.00
6903 · OBMP SAWPA Group	21,150.00	12,500.00	8,650.00	169.2%	12,500.00
Total 6901-6903 · OBMP WM Staff/SAWPA	120,982.62	83,801.40	37,181.22	144,37%	132,879.00
6906 · OBMP Engineering Services					
6906.1 · OBMP - Watermaster Model Update	34,469.00	95,320.00	-60,851.00	36,16%	95,320.00
6906.21 · State of the Basin Report	58,381.50	116,821.25	-58,439.75	49.98%	133,510.00
6906.22 · Water Rights Compliance Reporting	24,228.50	14,154.00	10,074.50	171.18%	24,264.00
6906.31 · OBMP - Pool, Advisory, Board Mtgs.	36,154.91	39,747.75	-3,592,84	90,96%	68,139.00
6906.32 · OBMP - Other General Meetings	6,041.11	19,178.25	-13,137.14	31,5%	32,877.00
6906.33 · OBMP - App. Pool Issue Resolution	0.00	20,022.35	-20,022.35	0.0%	34,324.00
6906.71 · OBMP - Data Requests - CBWM Staff	29,378,69	37,407.40	-8,028.71	78.54%	64,127.00
6906.72 · OBMP - Data Requests - Non CBWM	6,558.50	16,534.00	-9,975.50	39.67%	28,344.00
6906.73 · OBMP - Safe Yield Recalculation	89,351.29	79,500.00	9,851,29	112,39%	79,500,00
6906.74 · OBMP - Mat'l Phy, Injury Requests	19,411.25	42,807.35	-23,396.10	45.35%	73,384.00
6906 · OBMP Engineering Services - Other	19,030.25	13,272.00	5,758.25	143,39%	22,752.00
Total 6906 · OBMP Engineering Services	323,005.00	494,764.35	-171,759.35	65,29%	656,541.00
6907 · OBMP Legal Fees					
6907.3 - WM Legal Counsel					
6907.30 · Peace II - CEQA	0.00	0.00	0.00	0.0%	0.00
6907.31 · Archibald South Plume	0.00	16,610.40	-16,610.40	0.0%	28,475.00
6907,32 · Chino Airport Plume	0.00	16,610,40	-16,610.40	0.0%	28,475.00
6907.33 · Desalter/Hydraulic Control	1,228.95	32,725.00	-31,496.05	3,76%	56,100.00
6907.34 · Santa Ana River Water Rights	9,697.50	16,566.65	-6,869,15	58,54%	28,400,00
6907.36 · Santa Ana River Habitat	2,040.00	13,125,00	-11,085.00	15.54%	22,500,00
6907,38 ⋅ Reg. Water Quality Cntrl Board	0.00	7,495.85	-7,495.85	0.0%	12,850.00
6907.39 · Recharge Waster Plan	27,382.86	28,758,35	-1,375,49	95,22%	49,300.00
6907.40 · Storage Agreements	0.00	14,991.65	-14,991.65	0.0%	25,700.00
6907,41 · Prado Basin Habitat Sustainability	0.00	10,908.35	-10,908.35	0.0%	18,700.00
6907.42 · Safe Yield Recalculation	298,782.38	110,100.00	188,682.38	271.37%	110,100,00
6907.43 · RMPU - City of Fontana Motion	63,00	0,00	63.00	100,0%	0.00
6907.90 · WM Legal Counsel - Unanticipated	0.00	14,656.25	-14,656.25	0.0%	25,125.00
Total 6907 · WM Legal Counsel	339,194.69	282,547.90	56,646.79	120.05%	405,725,00
Total 6907 · OBMP Legal Fees	339,194.69	282,547.90	56,646,79	120.05%	405,725,00
6909 · OBMP Other Expenses	**- /				,
6909.1 · OBMP Meetings	2,069.75	0.00	2,069,75	100.0%	0.00
6909.2 · OBMP Mailing Expense	38,75	0.00	38,75	100.0%	0.00
6909.3 · Other OBMP Expenses	1,900.00	1,166,65	733.35	162.86%	2,000.00
6909.4 · Printing	0.00	0.00	0.00	0.0%	0.00
6909.5 · Ad Hoc Litigation Committee	0.00	0.00	0.00	0.0%	0.00
6909.6 · OBMP Expenses - Miscellaneous	0.00	5,833.35	-5,833.35	0.0%	10,000,00
Total 6909 · OBMP Other Expenses	4,008.50	7,000.00	-2,991.50	57.26%	12,000.00
Total 6900 - Optimum Basin Mgmt Plan	787,190.81	868,113.65	-80,922.84	90.68%	1,207,145.00
F					

OBMP IMPLEMENTATION PROJECTS COSTS

As of January 31, 2015, the total (YTD) Engineering Services expenses were \$623,862 or 41.5% below the (YTD) budget amount of \$1,503,113. The OBMP Implementation Projects (accounts 7100's – 7700's) were all (Under) budget as of January 31, 2015.

September 2014:

During the creation and development of the FY 2014/15 budget, the Land Subsidence Committee recommended specific projects and activities to be included as part of the Engineering Services. During this development period, it was not anticipated that an update to the Subsidence Management Plan for the Chino Basin (MZ1) would be needed. The Land Subsidence Committee has since recommended that the plan be updated. Budget Amendment Form (A-14-08-01) for FY 2014/15 in the amount of \$100,000 was approved by the Watermaster Board on September 25, 2014 for the increased costs associated with the updated Subsidence Management Plan for the Chino Basin (MZ1). The Engineering Services budget was amended from \$2,004,879 to \$2,104,879.

July 2014:

The approved "Original" Engineering Services budget of \$1,716,760 was increased by "Carry Over" funding in the amount of \$288,119 to the "Amended" amount of \$2,004,879 for FY 2014/15 as provided in the Engineering Services Task Order. The "Carry Over" amount of \$288,119 is comprised of \$76,796 from FY 2012/13 account (7108.7); and the following amounts from FY 2013/14 of \$30,938 from account (7107.2); \$16,351 from account (7107.6); \$56,175 from account (7108.31); \$48,260 from account (7108.41); \$31,599 from account (7108.7); \$18,000 from account (7108.7); and \$10,000 from account (7502). All of the "Carry Over" funding is for projects or activities that have bridged previous fiscal years and are expected to be completed in the FY 2014/15 timeframe. The breakdown of the total Task Order amount of \$2,004,879 includes direct labor costs for Wildermuth Environmental, Inc. (75%) along with other direct charges such as equipment rental, laboratory fees, travel costs, reproduction costs, and outside professional services (25%).

The table listed below summarized the Year-To-Date (YTD) Actual Wildermuth Environmental, Inc., (WEI) and other Engineering costs compared to the Year-To-Date (YTD) Budget as of January 31, 2015. Please be advised that the "\$ Over Budget" and the "% of Budget" columns are a comparison of the (YTD) Actual to the (YTD) Budget, not the 12-month Annual Budget. The 12-month Annual Budget column is presented only to provide the data in a full and complete format. The following details are provided:

	Jul '14 - Jan '15	Jul '14 - Jan '15			FY 2014/15
	Actual	Budget	\$ Over Budget	% of Budget	Annual Budget
6906 · OBMP Engineering Services - Other	19.030.25	13,272.00	5,758.25	143,39%	22,752.00
6906.1 · OBMP - Watermaster Model Update	34,469.00	95,320.00	-60,851.00	36.16%	95,320.00
6906.21 · State of the Basin Report	58,381.50	116,821.25	-58,439.75	49.98%	133,510.00
6906.21 • State of the Basin Report 6906.22 • Water Rights Compliance Reporting	24,228.50	14,154.00	10,074.50	171.18%	24,264.00
6906.31 · OBMP - Pool, Advisory, Board Mtgs.	36,154.91	39,747.75	-3,592.84	90.96%	68,139.00
6906.32 · OBMP - Other General Meetings	6,041.11	19,178,25	-13,137.14	31.5%	32,877.00
6906.33 · OBMP - App. Pool Issue Resolution	0,041.11	20,022.35	-20,022.35	0.0%	34,324.00
6906.71 · OBMP - Data Requests - CBWM Staff	29,378.69	37,407.40	-8,028.71	78,54%	64,127.00
6906.72 · OBMP - Data Requests - Non CBWM	6,558.50	16,534.00	-9,975.50	39.67%	28,344.00
6906.73 · OBMP - Safe Yield Recalculation	89,351,29	79,500.00	9,851.29	112,39%	79,500.00
6906.74 · OBMP - Mat'l Physical Injury Requests	19,411,25	42,807.35	-23,396.10	45,35%	73,384.00
7103.3 · Grdwtr Qual-Engineering	39,095.00	47,904.50	-8,809.50	81,61%	82,122.00
7103.5 · Grdwtr Qual-Lab Svcs	13,436.00	23,083.10	-9,647.10	58.21%	39,571.00
7104.3 · Grdwtr Level-Engineering	72,741.54	97,921.85	-25,180,31	74.29%	167,866,00
7104.8 · Grdwtr Level-Contracted Services	0,00	5,833.35	-5,833,35	0.0%	10,000.00
7104.9 · Grdwtr Level-Capital Equipment	591,41	4,083.35	-3,491.94	14,48%	7,000.00
7107.2 · Grd Level-Engineering	38,456.21	74,176,40	-35,720.19	51.84%	105,061.00
7107.3 • Grd Level-SAR Imagery	34,000.00	45,000.00	-11,000.00	75.56%	90,000.00
7107.6 · Grd Level-Contract Sycs	16,453,33	100,911.60	-84,458.27	16.31%	161,312.00
7107.61 · Grd Level-Chino Hills ASR	11,849,16	0,00	11,849.16	100.0%	0.00
7107.8 · Grd Level-Cap Equip Exte	0.00	9,412.10	-9,412.10	0.0%	16,135.00
7108.3 · Hydraulic Control-Engineering	12,316,40	29,126.40	-16,810.00	42.29%	49,931.00
7108.31 · Hydraulic Control-PBHSP	0,00	56,175.00	-56,175.00	0.0%	56,175.00
7108.4 · Hydraulic Control-Lab Svcs	21,569.00	14,747.25	6,821.75	146.26%	25,281.00
7108.41 · Hydraulic Control-PBHSP	0.00	48,260.00	-48,260.00	0.0%	48,260.00
7108.7 · Hydraulic Control-Prado Basin Habitat	63,101.29	126,395.00	-63,293.71	49.92%	126,395.00
7109.3 · Recharge & Well - Engineering	5,991,25	13,250.00	-7,258.75	0.0%	21,000.00
7202.2 · Comp Recharge-Engineering Services	78,610.61	64,844.00	13,766.61	121.23%	79,844.00
7202.3 · Comp Recharge-Implementation	9,485.67	14,469.00	-4,983,33	65.56%	24,804.00
7303 · PE3&5-Engineering - Other	0.00	22,670.65	-22,670.65	0.0%	38,864.00
7402 · PE4-Engineering	119,584,81	134,798.25	-15,213.44	88.71%	176,797.00
7403 · PE4-Contract Sycs	0,00	11,666,65	-11,666.65	0.0%	20,000.00
7502 · PE6&7-Engineering	18,964.50	51,230.00	-32,265,50	37.02%	80,680.00
7602 · PE8&9-Engineering	0.00	12,390.00	-12,390.00	0.0%	21,240.00
Total Engineering Services Costs	879,251.18	1,503,112.80	-623,861.62	58.5%	2,104,879.00 *
Gg					

^{*} Wildermuth and Subcontractor Engineering Budget of \$1,716,760 plus Carryover Funds from Prior and FY 2013/14 of \$288,119 = \$2,004,879 Wildermuth and Subcontractor Engineering Budget of \$2,004,879 plus Budget Amendment (A-14-08-01) of \$100,000 = \$2,104,879 Carryover Funds FY 2012/13 = \$76,796 (7108.7); FY 2013/14 = \$30,938 (7107.2); \$16,351 (7107.6); \$56,175 (7108.31); \$48,260 (7108.41); \$31,599 (7108.7); \$18,000 (7108.7); and \$10,000 (7502) = \$288,119

PRADO BASIN HABITAT SUSTAINABILITY PROGRAM

The Prado Basin Habitat Sustainability Program came about as a result of the Peace II Agreement SEIR mitigation measure 4.4-3 and was adopted by IEUA's Board in October, 2010. The purpose of the mitigation measure is to ensure that the Prado Basin riparian habitat will not be impacted by Hydraulic Control. The basic program tasks are to convene a committee that will develop this adaptive management plan, to install necessary monitoring wells, to complete vegetation and aerial surveys, and to implement photo station monitoring. In terms of the financial aspects of this program, there is a cost sharing agreement, which was approved by the Watermaster Board in September, 2012 for a total budget of \$440,000. The cost sharing agreement between IEUA and Watermaster was increased from \$220,000 to \$300,000 effective August 22, 2013 with the approval of the Board. This is a 50/50 cost sharing agreement between Watermaster and IEUA with a not to exceed amount of \$300,000 for each party. Included in that cost is hiring a consultant to develop the adaptive management plan, WEI performing the project management tasks related to the monitoring well installation, hiring a contractor to construct and install up to seventeen monitoring wells at nine separate sites, and United States Bureau of Reclamation performing vegetation monitoring every three years. Grants have been applied for to offset the cost of this program; however, the Grants were not approved.

The process of invoicing IEUA for their 50% portion of the (WEI) invoices will be completed by Watermaster staff at the end of every quarter. The information listed below is provided for the period of May 1, 2012 through January 31, 2015:

	Wildermuth wironmental, Inc.	{	50% Billing "TO" IEUA	ng 50% Billing "FROM" IEUA		Costs For Watermaster		5	Watermaster Staff "Hours"		atermaster Staff "Costs"
May 2012 - Jun. 2012	\$ 11,143.75	\$	(5,571.88)	\$	**	\$	5,571.88	•	4.00	\$	411.38
Jul. 2012 - Jun. 2013	\$ 120,945.28	\$	(60,472.64)	\$	6,275.92	\$	66,748.56		73.00	\$	7,837.27
Jul, 2013 - Jun, 2014	\$ 21,722.09	\$	(10,861.05)	\$	474.09	\$	11,335.14		56.00	\$	5,719.30
Jul. 2014 - Jan. 2015	\$ 63,101.29	\$	(31,550.65)	\$		\$	31,550.65		4.00	\$	507.39
Totals	\$ 216,912.41	\$	(108,456.21)	\$	6,750.01	\$	115,206.22		137.00	\$	14,475.34
	7108.7	71	08.71, 7108.72		7108,75						7108.11

OTHER INCOME AND EXPENSE

There were no other significant items to report within the category of Other Income and Expenses for the month ending January 31, 2015.

September 2014:

Per section VI.D.3 of the Groundwater Storage Program Funding Agreement No. 49960 in the Chino Basin with The Metropolitan Water District of Southern California, the FY 2014/15 annual administrative fee invoice was issued on September 19, 2014 in the amount of \$155,606.67 under invoice number DYY 14-01. On October 23, 2014 payment in the amount of \$155,606.67 was received from The Metropolitan Water District of Southern California.

"CARRY OVER" FUNDING

Once the FY 2013/14 period as of June 30, 2014 was closed, the amount of unfinished capital projects and related engineering costs was calculated and the "Carry Over" funding amount was added to the current FY 2014/15 budget. The Total "Carry Over" funding amount of \$1,205,135.82 was posted to the accounts as of July 31, 2014. The total amount of \$1,205,135.82 consisted of \$595,280 "Carried Over" from the FY 2013/14 expense funding and \$609,855.82 "Carried Over" from FY 2012/13 and prior expense funding.

Unspent funds related to ongoing projects and associated activities from the Engineering Services budget from FY 2013/14 in several accounts totaling \$288,119 were "Carried Over" into the current FY 2014/15

budget. These funds were from the Hydraulic Control Monitoring-Prado Basin (7108.7) in the amount of \$76,796; Ground Level Monitoring-Engineering (7107.2) in the amount of \$30,938; Ground Level Monitoring-Contracted Services (7107.6) in the amount of \$16,351; Hydraulic Control Monitoring-Engineering-PBHSP (7108.31) in the amount of \$56,175; Hydraulic Control Monitoring-Lab Services-PBHSP (7108.41) in the amount of \$48,260; Hydraulic Control Monitoring Well Installation-PBHSP (7108.7) in the amount of \$31,599; Hydraulic Control Monitoring-Adaptive Management Plan (7108.7) in the amount of \$18,000; and Cooperative Efforts/Salt Management Engineering Services (7502) in the amount of \$10,000.

The ongoing Chino Hills ASR Project continues into FY 2014/15 and previous years funding of \$203,322 has been carried over into account (7107.62).

Several Recharge Improvement Projects (Hickory Basin and the CB 20 Turnout) along with the Jurupa Pumping Station and Wineville Proof of Concept have been continued into FY 2014/15. The Hickory Basin project has a remaining funded budget balance of \$3,877 in account (7690.3); the CB 20 Turnout project has a remaining funded budget balance of \$80,000 in account (7690.5) which is comprised of \$58,193 from FY 2012/13 and \$21,807 from FY 2013/14; the Jurupa Pumping Station (Task Order # 5) has a remaining funded budget balance of \$150,000 in account (7209.1); the Wineville Basin Proof of Concept project (Task Order # 6) has a remaining funded budget balance of \$179,817.82 in account (7209.2) which is comprised of \$117,667.82 from FY 2012/13 and \$62,150 from FY 2013/14; and the San Sevaine Recharge Improvement Project (Task Order # 8) has a remaining funded budget balance of \$300,000 in account (7690.4) from FY 2013/14.

"Carried	Over	Expenses	Δŧ	luna	30	2014	
Carneu	Over	EXPERSES	\sim	Julie	JU.	ZU 14	

			GL Account	
Chino Hills ASR Project	\$ 203,322.00	Α	7107.62	Prior Years
Hydraulic Control - Prado Basin - Other	\$ 76,796.00	В	7108.7	Prior Years
Recharge Improvement Project - Hickory Basin	\$ 3,877.00	С	7690.3	Prior Years
Recharge Improvement Project - CB20 Turnout	\$ 58,193.00	D	7690.5	Prior Years
Jurupa Pumping Station	\$ 150,000.00	Ε	7209.1	Prior Years
Wineville Basin Proof of Concept	\$ 117,667.82	F	7209.2	Prior Years
Subtotal FY 2011/12, FY 2012/13 "CarryOver"	\$ 609,855.82			
Ground Level - Engineering	\$ 30,938.00	G	7107.2	FY 2013/14
Ground Level - Contracted Services	\$ 16,351.00	Н	7107.6	FY 2013/14
Hydraulic Control Engineering - PBHSP	\$ 56,175.00	l	7108.31	FY 2013/14
Hydraulic Control Monitoring Lab Services - PBHSP	\$ 48,260.00	J	7108.41	FY 2013/14
Hydraulic Control Monitoring Well Installation - PBHSP	\$ 31,599.00	В	7108.7	FY 2013/14
Hydraulic Control Monitoring - Adaptive Mgmt Plan	\$ 18,000.00	K	7108.7	FY 2013/14
PE 6&7 - Engineering Services	\$ 10,000.00	L	7502	FY 2013/14
Subtotal FY 2013/14 Engineering Services "CarryOver"	\$ 211,323.00			
Wineville Basin Proof of Concept	\$ 62,150.00	F	7209.2	FY 2013/14
Recharge Improvement Project - San Sevaine	\$ 300,000.00	M	7690.4	FY 2013/14
Recharge Improvement Project - CB20 Turnout	\$ 21,807.00	D	7690.5	FY 2013/14
Subtotal Recharge Improvements/Projects :CarryOver"	\$ 383,957.00			
Total Balance, June 30, 2014	\$ 1,205,135.82			

As invoices are received from the vendors and booked against these items listed above, the "Carried Over" balance will be reduced throughout the current fiscal year. At June 30, 2015, any remaining balances of the FY 2013/14 and prior years funding (if any), along with any new FY 2014/15 expenses, will then be "Carried Over" into the FY 2015/16 budget.

As of January 31, 2015, the total (YTD) amount remaining of the "Carried Over" funding is \$967,931.87 (\$1,205,135.82 - \$237,203.95 = \$967,931.87). The following details are provided:

"Carried Over" Expenses At June 30, 2014				
Chino Hills ASR Project	\$ 203,322.00	Α	7107.62	
Ground Level Monitoring - Engineering	\$ 30,938.00	G	7107.2 1	
Ground Level - Contracted Services	\$ 16,351.00	Н	7107.6 ²	
Hydraulic Control Engineering - PBHSP	\$ 56,175.00	l	7108.31 ³	
Hydraulic Control Monitoring Lab Services - PBHSP	\$ 48,260.00	J	7108.41 4	
Hydraulic Control Monitoring Well Installation - PBHSP	\$ 108,395.00	В	7108.7 5	
Hydraulic Control Monitoring - Adaptive Mgmt Plan	\$ 18,000.00	Κ	7108.7 6	
PE 6&7 - Engineering Services	\$ 10,000.00	L	7502 7	
GWR SCADA Upgrades	\$ 45,700.00	Ε	7690.61	Task Order #4
Jurupa Pumping Station	\$ 76,800.00	Ε	7209.1	Task Order #5
Wineville Basin Proof of Concept	\$ 179,817.82	F	7209.2	Task Order #6
Recharge Improvement Project - San Sevaine	\$ 300,000.00	M	7690.4	Task Order #8
Recharge Improvement Project - Hickory Basin	\$ 31,377.00	С	7690.3	
Recharge Improvement Project - CB20 Turnout	\$ 00,000,08	D	7690.5	
Total Balance, June 30, 2013	\$ 1,205,135.82			
"Carried Over" Balance, July 1, 2014	\$ 1,205,135.82			
Less: (Invoices Received To Date FY 2014/15)				
Chino Hills ASR Project	\$ (9,291.66)	Α	7107.62	
Ground Level Monitoring - Engineering	\$ (30,938.00)	G	7107.2 1	
Hydraulic Control Monitoring Well Installation - PBHSP	\$ (26,430.00)	В	7108.7 5	
Hydraulic Control Monitoring - Adaptive Mgmt Plan	\$ (16,124.00)	K	7108.7 ⁶	
Wineville Basin Proof of Concept	\$ (144,420.29)	F	7209.2	Task Order #6
PE 6&7 - Engineering Services	\$ (10,000.00)	L	7502 7	
Updated Balance as of January 31, 2015	\$ 967,931.87			

¹ Tasks include quarterly reports and final grant report to the DWR and project administration. The CH-16 ASR project is a multi-year project and is expected to be completed during FY2015/16.

² The spring ground-level survey in Managed Area was postponed in 2014 because the Long-Term Pumping Test was not performed. The test and associated surveys are now planned for FY2014/15.

³ Tasks include groundwater level and water-quality data collection, analysis, and reporting from the future PBHSP monitoring wells. The installation of the PBHSP monitoring wells was delayed by property acquisition issues for IEUA.

⁴ Task includes laboratory costs associated with water-quality sample analysis from PBHSP wells. The installation of the PBHSP monitoring wells was delayed by property acquisition issues for IEUA.

⁵ Tasks include well site CPT tests, well design, well installation oversight, and reporting. The installation of the PBHSP monitoring wells was delayed by property acquisition issues for IEUA.

⁵ Tasks include contribution of monitoring information and review of the draft and final Adaptive Management Plan. The draft AMP was started in FY2013/14.

⁷ Task includes a catalog and summary of all relevant GeoTracker and EnviroStor sites and recommendations for future site monitoring. The effort began in FY2013/14 and will be completed in FY2014/15.

AUDIT FIELD WORK

FY 2013/14

Auditors from the audit firm of Charles Z. Fedak & Company were onsite at the Watermaster offices on May 12, 2014 to conduct scheduled field work for the FY 2013/14 financial audit. The final field work was completed on August 6 and August 7, 2014. The presentation of the "Draft" Annual Financial and Audit Reports to the Watermaster Board by the Senior Manager of Charles Z. Fedak & Company was completed on November 25, 2014. The "Final" Annual Financial and Audit Reports for FY 2013/14 were posted to the Watermaster website on December 10, 2014.

ASSESSMENT INVOICING

The Watermaster Board approved the FY 2014/15 Assessment Package at the November 25, 2014 meeting. Watermaster staff created and emailed the Assessment invoices on Tuesday, November 25, 2014. The Assessment invoices were due 30 days from invoice date, so payment would be received by Watermaster on or before Friday, December 26, 2014. The Watermaster office was closed during the holidays until Friday, January 2, 2015. All checks received by the postal service during the office closure period were delivered to the Watermaster office on January 2, 2015. To date, all payments have been received and accounted for.

This year's Assessment invoicing included the standard Assessment amounts per the Assessment Package, along with any Special Assessments and the "Excess Cash Reserve" refund credits. The Appropriative Pool had a Special Assessment of \$75,000 as approved during the budgeting process. The \$75,000 was allocated to the Appropriative Pool members based upon prorated actual production numbers from 2013/14. The Non-Agricultural Pool had a Special Assessment of \$60,000 as approved during a Confidential Session on November 13, 2014. The \$60,000 was allocated to the Non-Agricultural Pool members based upon prorated actual production numbers from 2013/14. The Excess Cash Reserves refunds were \$6,456 to the Appropriative Pool members and \$1,841 to the Non-Agricultural Pool members. The refunds were applied as credits on the Assessment invoices and allocated based upon last year's percentage of assessments paid.

ATTACHMENTS

1. Financial Report - B5

CHINO BASIN WATERMASTER Budget vs. Actual Current Month, Year-To-Date and Fiscal Year-End

1/12th (8.33%) of the Total Budget

7/12th (58%) of the Total Budget

100% of the Total Budget

1			the lotal Budg	et			the Total Budget		Fiscal Year End as of June 30, 2015			
		or The Month o					January 31, 201					
	Actual	Budget	\$ Over(Under)	% of Budget	Actual	Budget	\$ Over(Under)	% of Budget	Projected	Budget	\$ Over(Under)	% of Budget
Income	8											
4010 - Local Agency Subsidies	0.00	0.00	. 0.00	0.0%	155,606.67	155,331.00	275.67	100.18%	155,606.67	155,331.00	275.67	100.18%
4110 · Admin Asmnts-Approp Pool	0.00	0.00	0.00	0.0%	7,215,399.15	7,215,154.00	245,15	100.0%	7,215,399.13	7,215,154.00	245.13	100.0%
4120 - Admin Asmnts-Non-Agri Pool	0.00	0.00	0.00	0.0%	244,106.89	244,096.00	10.89	100.0%	244,106.89	244,096.00	10.89	100.0%
4700 · Non Operating Revenues	41.27	0.00	41.27	100.0%	6,418.86	12,900.00	-6,481.14	49.76%	20,200.23	25,800.00	-5,599.77	78.3%
4900 · Miscellaneous Income	0.00	0.00	0.00	0.0%	0.00	0.00	0.00	0.0%	0.00	0.00	0.00	0.0%
Total income	41.27	0.00	41.27	100.0%	7,621,531.57	7,627,481.00	-5,949.43	99.92%	7,635,312.92	7,640,381.00	-5,068.08	99.93%
Gross Profit	41.27	0.00	41.27	100.0%	7,621,531.57	7,627,481.00	-5,949.43	99.92%	7,635,312.92	7,640,381.00	-5,068.08	99.93%
Expense				1					ž.			
6010 · Admin. Salary/Benefit Costs	54,281.74	76,432.62	-22,150.88	71.02%	439,983.39	492,090.14	-52,106.75	89.41%	846,547.00	846,547.00	0.00	100.0%
6020 · Office Building Expense	8,384.49	8,434.00	-49,51	99.41%	62,378.60	62,480.00	-101.40	99.84%	104,274.00	104,274.00	0,00	100.0%
6030 · Office Supplies & Equip.	3,441.53	3,525.00	-83.47	97.63%	19,316.87	19,405.00	-88.13	99.55%	29,330.00	29,330.00	0.00	100.0%
6040 - Postage & Printing Costs	3,821.32	4,033.33	-212.01	94.74%	30,024.17	39,433.35	-9,409.18	76.14%	56,900.00	56,900.00	0.00	100.0%
6050 · Information Services	10,290.97	12,320.01	-2,029.04	83.53%	64,726.05	78,239.99	-13,513.94	82.73%	131,840.00	131,840.00	0.00	100.0%
6060 · Contract Services	0.00	5,000.00	-5,000.00	0.0%	7,498.75	28,000.00	-20,501.25	26.78%	40,200.00	40,200.00	0.00	100.0%
6070 · Watermaster Legal Services	26,461.51	23,725.00	2,736.51	111.53%	147,246.64	154,575,00	-7,328.36	95.26%	230,700.00	230,700.00	0.00	100.0%
6080 · Insurance	0.00	0.00	0.00	0.0%	25,276.03	25,776.00	-499.97	98.06%	27,312.00	27,312.00	0.00	100.0%
6110 · Dues and Subscriptions	7,229.99	850.00	6,379.99	850.59%	18,090.99	20,325.00	-2,234.01	89.01%	20,325.00	20,325.00	0.00	100.0%
06140 · WM Admin Expenses	592.94	450.00	142.94	131.76%	1,626,25	1,775.00	-148.75	91.62%	2,650.00	2,650.00	0.00	100.0%
6150 · Field Supplies	286.25	400.00	-113.75	71.56%	385.61	1,450.00	-1,064.39	26.59%	1,450.00	1,450.00	0.00	100.0%
6170 - Travel & Transportation	1,791.04	2,520.00	-728.96	71.07%	11,987.72	13,850.00	-1,862.28	86.55%	22,860.00	22,860.00	0.00	100.0%
6190 - Conferences & Seminars	2,350.80	2,275.00	75.80	103.33%	13,407.53	13,450.00	-42.47	99.68%	15,000.00	15,000.00	0.00	100.0%
6200 · Advisory Comm - WM Board	2,127.02	4,738,20	-2,611.18	44.89%	17,124.43	32,602.84	-15,478.41	52.52%	55,568.00	55,568.00	0.00	100.0%
6300 · Watermaster Board Expenses	14,498.63	14,616.71	-118.08	99.19%	80,676.01	101,379.63	-20,703.62	79.58%	173,258.00	173,258.00	0.00	100.0%
8300 - Appr PI-WM & Pool Admin	7,383.55	11,363.48	-3,979.93	64.98%	75,055.13	81,783.21	-6,728.08	91.77%	137,622.00	137,622.00	0.00	100.0%
8400 · Agri Pool-WM & Pool Admin	4,538.14	5,238.36	-700.22	86.63%	26,842.68	36,002.50	-9,159.82	74.56%	61,338.00	61,338.00	0.00	100.0%
8467 - Ag Legal & Technical Services	21,650.00	32,083.34	-10,433.34	67.48%	74,245.00	134,583.34	-60,338.34	55.17%	205,000.00	205,000.00	0.00	100.0%
8470 - Ag Meeting Attend -Special	3,000.00	1,850.00	1,150.00	162.16%	19,375.00	12,950.00	6,425.00	149.61%	22,200.00	22,200.00	0.00	100.0%
8471 · Ag Pool Expense	0.00	16,250.00	-16,250.00	0.0%	0.00	48,750.00	-48,750.00	0.0%	65,000.00	65,000.00	0.00	100.0%
8485 - Ag Pool - Misc. Exp Ag Fund	0.00	0.00	0.00	0.0%	0.00	200.00	-200.00	0.0%	400.00	400.00	0.00	100.0%
8500 · Non-Ag PI-WM & Pool Admin	6,711.28	9,243.75	-2,532.47	72.6%	72,517.89	64,312.50	8,205.39	112.76%	110,025.00	110,025.00	0.00	100.0%
9400 · Depreciation Expense	0.00	0.00	0.00	0.0%	0.00	0.00	0.00	0.0%	0.00	0.00	0.00	0.0%
9500 - Allocated G&A Expenditures	-26,036.54	-35,895.58	9,859.04	72.53%	-150,048.32	-238,343.81	88,295.49	62,96%	-391,877.00	-391,877.00	0.00	100.0%
6900 - Optimum Basin Mgmt Plan	121,878.34	81,990.66	39,887.68	148.65%	787,190.81	868,113.65	-80,922.84	90.68%	1,207,145.00	1,207,145.00	0.00	100.0%
6950 · Mutual Agency Projects	0.00	0.00	0.00	0.0%	0.00	10,000.00	-10,000.00	0.0%	10,000.00	10,000.00	0.00	100.0%
9501 · G&A Expenses Allocated-OBMP	12,510.60	11,591.96	918.64	107.93%	63,048.85	76,969.67	-13,920.82	81.91%	126,551.00	126,551.00	0.00	100.0%
7101 - Production Monitoring	5,555.22	6,294.22	-739.00	88.26%	46,589.44	47,619.44	-1,030.00	97.84%	54,239.00	54,239.00	0.00	100.0%
7102 · In-line Meter Installation	4,207.95	8,496.30	-4,288.35	49.53%	8,594.30	59,240.70	-50,646.40	14.51%	101,422.00	101,422.00	0.00	100.0%
7103 · Grdwtr Quality Monitoring	10,247.00	15,349.06	-5,102.06	66.76%	86,645.97	106,056.26	-19,410.29	81.7%	181,018.00	181,018.00	0.00	100.0%
7104 - Gdwtr Level Monitoring	19,615.90	19,900.03	-284.13	98.57%	96,209.45	138,230.41	-42,020.96	69.6%	236,355.00	236,355.00	0.00	100.0%
7105 - Sur Wtr Qual Monitoring	0.00	0.00	0.00	0.0%	0.00	0.00	0.00	0.0%	0.00	0.00	0.00	0.0%
7107 · Ground Level Monitoring	181,993.50	19,601.58	162,391.92	928.46%	256,015.55	432,822.10	-176,806.55	59.15%	575,830.00	575,830.00	0.00	100.0%
and a second second		,001.00		-20,1070	1	- Sajvaa. 10	,000.00	30.1070	1 0,000,00		5.50	100.073

CHINO BASIN WATERMASTER Budget vs. Actual Current Month, Year-To-Date and Fiscal Year-End

1/12th (8.33%) of the Total Budget

7/12th (58%) of the Total Budget

100% of the Total Budget

	Fo	or The Month o	f January 2015		Yea	Year-To-Date as of January 31, 2015				cal Year End as	of June 30, 2015	
	Actual	Budget	\$ Over(Under)	% of Budget	Actual	Budget	\$ Over(Under)	% of Budget	Projected	Budget	\$ Over(Under)	% of Budget
7108 - Hydraulic Control Monitoring	25,291.00	7,476.50	17,814.50	338,27%	98,229.47	282,886.32	-184,656.85	34.72%	319,910.00	319,910.00	0.00	100.0%
7109 · Recharge & Well Monitoring Prog	0.00	1,750.00	-1,750.00	0.0%	5,991.25	13,250.00	-7,258.75	45,22%	21,000.00	21,000.00	0.00	100.0%
7200 · PE2- Comp Recharge Pgm	343,903.49	207,540.30	136,363.19	165.7%	680,012.51	960,407.01	-280,394.50	70.81%	1,204,944.82	1,204,944.82	0.00	100.0%
7300 · PE3&5-Water Supply/Desalte	0.00	5,114.42	-5,114.42	0.0%	53.16	35,407.61	-35,354.45	0.15%	60,474.00	60,474.00	0.00	100.0%
7400 · PE4- Mgmt Plan	7,204.05	19,059.49	-11,855.44	37.8%	122,414.40	153,177.62	-30,763.22	79.92%	208,168.00	208,168.00	0.00	100.0%
7500 · PE6&7-CoopEfforts/SaltMgmt	2,298.75	6,830.61	-4,531.86	33.65%	18,964.50	57,528.00	-38,563.50	32.97%	91,313.00	91,313,00	0.00	100.0%
7600 · PE8&9-StorageMgmt/Conj Use	0.00	2,860.00	-2,860.00	0.0%	241.62	19,697.11	-19,455.49	1.23%	33,582.00	33,582.00	0.00	100.0%
7690 · Recharge Improvement Debt Pymt	0.00	0.00	0.00	0.0%	415,978.00	2,179,817.00	-1,763,839.00	19.08%	2,179,817.00	2,179,817.00	0.00	100.0%
7700 · Inactive Well Protection Prgm	0.00	41.67	-41.67	0.0%	0.00	291.65	-291.65	0.0%	500.00	500.00	0.00	100.0%
9502 · G&A Expenses Allocated-Projects	13,525.94	24,303.62	-10,777.68	55.65%	86,999.47	161,374.14	-74,374.67	53.91%	265,326.00	265,326.00	0.00	100.0%
Total Expense	901,036.40	637,653.64	263,382.76	141.31%	3,830,915.17	6,827,958.38	-2,997,043.21	56.11%	8,845,516.82	8,845,516.82	0.00	100.0%
Net Ordinary Income	-900,995.13	-637,653.64	-263,341.49	141.3%	3,790,616.40	799,522.62	2,991,093.78	474.11%	-1,210,203.90	-1,205,135.82	-5,068.08	100.42%
Other Income												
4210 - Approp Pool-Replenishment	0.00	0.00	0.00	0.0%	696,210.53	0.00	696,210.53	100.0%	696,210.53	0.00	696,210.53	100.0%
4220 · Non-Ag Pool-Replenishment	0.00	0.00	0.00	0.0%	55,772.41	0.00	55,772.41	100.0%	55,772.41	0.00	55,772.41	100.0%
4225 · Interest Income	0.00	0.00	0.00	0.0%	780.06	0.00	780.06	100.0%	1,500.00	0.00	1,500.00	100.0%
4226 - LAIF Fair Market Value	0.00	0.00	0.00	0.0%	0.00	0.00	0.00	0.0%	0.00	0.00	0.00	0.0%
U4600 - Groundwater Sales	0.00	0.00	0.00	0.0%	0.00	0.00	0.00	0.0%	0.00	0.00	0.00	0.0%
istal Other Income	0.00	0.00	0.00	0.0%	752,763.00	0.00	752,763.00	100.0%	753,482.94	0.00	753,482.94	100.0%
Other Expense								1				
5010 · Groundwater Replenishment	0.00	0.00	0.00	0.0%	0.00	0.00	0.00	0.0%	0.00	0.00	0.00	0.0%
5100 - Other Water Purchases	0.00	0.00	0.00	0.0%	0.00	0.00	0.00	0.0%	0.00	0.00	0.00	0.0%
9200 - Interest Expense	0.00	0.00	0.00	0.0%	0.00	0.00	0.00	0.0%	0.00	0.00	0.00	0.0%
9996 · Refund-Excess Reserves-Approp.	0.00	0.00	0.00	0.0%	6,456.00	0.00	6,456.00	100.0%	6,456.00	0.00	6,456.00	100.0%
9997 · Refund-Excess Reserves-NonAg	0.00	0.00	0.00	0.0%	1,841.00	0.00	1,841.00	100.0%	1,841.00	0.00	1,841.00	100.0%
9998 - Refund-Recharge Debt-Approp.	0.00	0.00	0.00	0.0%	0.00	0.00	0.00	0.0%	0.00	0.00	0.00	0.0%
9999 · To/(From) Reserves	0.00	0.00	0.00	0.0%	0.00	0.00	0.00	0.0%	0.00	0.00	0.00	0.0%
Total Other Expense	0.00	0.00	0.00	0.0%	8,297.00	0.00	8,297.00	100.0%	8,297.00	0.00	8,297.00	100.0%
Net Other Income	0.00	0.00	0.00	0.0%	744,466.00	0.00	744,466.00	100.0%	745,185.94	0.00	745,185.94	100.0%
Net Income	-900,995.13	-637,653.64	-263,341.49	141.3%	4,535,082.40	799,522.62	3,735,559.78	567.22%	-465,017.96	-1,205,135.82	740,117.86	38.59%

Note: Please see the staff report (Financial Report-B5) for additional detailed information on the account categories.

- I. CONSENT CALENDAR
 - C. WATER TRANSACTIONS

NOTICE

OF

APPLICATION(S)

RECEIVED FOR

WATER TRANSACTIONS - ACTIVITIES

Date of Notice:

February 5, 2015

This notice is to advise interested persons that the attached application(s) will come before the Watermaster Board on or after 30 days from the date of this notice.

THIS PAGE

HAS
INTENTIONALLY
BEEN LEFT
BLANK
FOR PAGINATION

NOTICE OF APPLICATION(S) RECEIVED

Date of Application: November 17, 2014 Date of this notice: February 5, 2015

Please take notice that the following Application has been received by Watermaster:

 Notice of Sale or Transfer – The purchase of 656.545 acre-feet of water from San Antonio Water Company by the City of Ontario. This purchase is made from San Antonio Water Company's storage account. The City of Ontario is utilizing this transaction to produce its San Antonio Water Company shares.

This *Application* will first be considered by each of the respective pool committees on the following dates:

Appropriative Pool: February 12, 2015

Non-Agricultural Pool: February 12, 2015

Agricultural Pool: February 12, 2015

This Application will be scheduled for consideration by the Advisory Committee no earlier than thirty days from the date of this notice and a minimum of twenty-one calendar days after the last pool committee reviews it.

After consideration by the Advisory Committee, the *Application* will be considered by the Board.

Unless the *Application is* amended, parties to the Judgment may file *Contests* to the *Application* with Watermaster *within seven calendar days* of when the last pool committee considers it. Any *Contest* must be in writing and state the basis of the *Contest*.

Watermaster address:

Chino Basin Watermaster Tel: (909) 484-3888 9641 San Bernardino Road Fax: (909) 484-3890

Rancho Cucamonga, CA 91730

NOTICE OF TRANSFER OF WATER

Notification Dated: February 5, 2015

A party to the Judgment has submitted a proposed transfer of water for Watermaster approval. Unless contrary evidence is presented to Watermaster that overcomes the rebuttable presumption provided in Section 5.3(b)(iii) of the Peace Agreement, Watermaster must find that there is "no material physical injury" and approve the transfer. Watermaster staff is not aware of any evidence to suggest that this transfer would cause material physical injury and hereby provides this notice to advise interested persons that this transfer will come before the Watermaster Board on or after 30 days from the date of this notice. The attached staff report will be included in the meeting package at the time the transfer begins the Watermaster process (comes before Watermaster).



9641 San Bernardino Road, Rancho Cucamonga, Ca 91730 Tel: (909) 484.3888 Fax: (909) 484-3890 www.cbwm.org

PETER KAVOUNAS, P.E. General Manager

DATE:

February 5, 2015

TO:

Watermaster Interested Parties

SUBJECT:

Summary and Analysis of Application for Water Transaction

Summary -

There does not appear to be a potential material physical injury to a party or to the basin from the proposed transaction as presented.

Issue -

Notice of Sale or Transfer – The purchase of 656.545 acre-feet of water from San Antonio Water Company by the City of Ontario. This purchase is made from San Antonio Water Company's storage account. The City of Ontario is utilizing this transaction to produce its San Antonio Water Company shares.

Recommendation -

- 1. Continue monitoring as planned in the Optimum Basin Management Program.
- 2. Use all new or revised information when analyzing the hydrologic balance and report to Watermaster if a potential for material physical injury is discovered, and
- 3. Approve the transaction as presented.

Fiscal Impact -

[X]	None
[]	May reduce assessments under the 85/15 rule
1	Reduce desalter replenishment costs

Background

The Court approved the Peace Agreement, the Implementation Plan and the goals and objectives identified in the OBMP Phase I Report on July 13, 2000, and ordered Watermaster to proceed in a manner consistent with the Peace Agreement. Under the Peace Agreement, Watermaster approval is required for applications to store, recapture, recharge or transfer water, as well as for applications for credits or reimbursements and storage and recovery programs.

Where there is no material physical injury, Watermaster must approve the transaction. Where the request for Watermaster approval is submitted by a party to the Judgment, there is a rebuttable presumption that most of the transactions do not result in Material Physical Injury to a party to the Judgment or the Basin (Storage and Recovery Programs do not have this presumption).

The following application for water transaction is attached with the notice of application.

 Notice of Sale or Transfer – The purchase of 656.545 acre-feet of water from San Antonio Water Company by the City of Ontario. This purchase is made from San Antonio Water Company's storage account. The City of Ontario is utilizing this transaction to produce its San Antonio Water Company shares.

Notice of the water transaction identified above was mailed on February 5, 2015 along with the materials submitted by the requestors.

DISCUSSION

Water transactions occur each year and are included as production by the respective entity (if produced) in any relevant analyses conducted by Wildermuth Environmental pursuant to the Peace Agreement and the Rules & Regulations. There is no indication additional analysis regarding this transaction is necessary at this time. As part of the OBMP Implementation Plan, continued measurement of water levels and the installation of extensometers are planned. Based on no real change in the available data, we cannot conclude that the proposed water transaction will cause material physical injury to a party or to the Basin.

The 85/15 rule does not apply for this water transaction because the City of Ontario is utilizing this transaction to produce its San Antonio Water Company shares.

CONSOLIDATED WATER TRANSFER FORMS:

FORM 3: APPLICATION FOR SALE OR TRANSFER OF RIGHT TO PRODUCE WATER FROM STORAGE FORM 4: APPLICATION OR AMENDMENT TO APPLICATION TO RECAPTURE WATER IN STORAGE FORM 5: APPLICATION TO TRANSFER ANNUAL PRODUCTION RIGHT OR SAFE YIELD

FISCAL VEAR 20_14- 20_15

DATE REQUESTED: November 17, 2014				AMOUNT REQUESTED:	656.54E	Acre-Feet
TRANSFER FROM (SELLER / TRANSFEROR):			(SFEROR):	TRANSFER TO (BUYER / TRANSFEREE):		
f	Antonio Water		` .	City of Ontario		•
Name of Party				Name of Party		
139 North Euclid			1425 S. Bon View Avenue			
Street Address				Street Address	,	
Upla	and	CA	91786	Ontario	CA	91761
City		State	Zip Code	City	State	Zip Code
909	982-4170			909 395-2000		
Teleph				Telephone		
909	620-3047			909 395-2601		
Facsin	nile			Facsimile		
Have any other transfers been approved by Watermaster between these parties covering the same fiscal year? PURPOSE OF TRANSFER: Pump when other sources of supply are cuttailed Pump to meet current or future demand over and above production right Pump as necessary to stabilize future assessment amounts Other, explain						
WATER IS TO BE TRANSFERRED FROM:						
Annual Production Right (Appropriative Pool) or Operating Safe Yield (Non-Agricultural Pool) Storage Annual Production Right / Operating Safe Yield first, then any additional from Storage Other, explain SAWOO Shares						
WATER IS TO BE TRANSPERRED TO: Annual Production Right / Operating Safe Yield (common) Storage (rare) Glober, explain						

Consolidated Forms 3, 4 & 5 cont.

IS THE 85/16 RULE EXPECTED TO APPLY?	(If yes, all answers below must be "yes,")	Yes 🗇	No □
Is the Buyer an 85/15 Party?		Yes □ Yes □	No []
Is the purpose of the transfer to meet a current demand over and above production right? Is the water being placed into the Buyer's Annual Account?			No []
in the mirrit dama buriowa una rim makai ma uuna	ode a stationard les	Yes 🗇	144 12
IF WATER IS TO BE TRANSFERRED FROM S	STORAGE:	<u> </u>	
Varies	November 18, 2014 to Ju	ine 30, 2	015
Projected Rate of Recapture	Projected Duration of Recapture		
METHOD OF RECAPTURE (e.g. pumping, ex	change, etc.):		
Recapture by Ontario will be acco	mplished by pumping 24 wells.		
PLACE OF USE OF WATER TO BE RECAPT	IREN.		
Management zones 1, 2, & 3.	nser.		
THE TOTAL STATE OF THE STATE OF			
LOCATION OF RECAPTURE FACILITIES (IF	DIFFERENT FROM REGULAR PRODUCTION	FACILITIE	S):
		······································	
			<u> </u>
WATER QUALITY AND WATER LEVELS	/		
Are the Parties aware of any water quality issue	es that exist in the area? Yes 🗹 No		
If yes, please explain: Nitrate levels in pumped groundw	star varios from loss than 5 mg/l	to EO Ma	<i>(</i> 1
Indiate takets to britished digmids	ater valies from less than 5 mg/L	IO DO IVIG	/ E
What are the existing water levels in the areas			
Static water levels vary from 270 i	reet bgs to 530 feet bgs.		
MATERIAL PHYSICAL INJURY	,		
Are any of the recapture wells located within Ma	anagement Zone 1? Yes 划 No ☐		
Is the Applicant aware of any potential Material	Physical Injury to a party to the Judgment or the	ne Basin that	t may be
caused by the action covered by the application	1? Yes 🖸 No 🐼		
If yes, what are the proposed mitigation measuraction does not result in Material Physical Injury		o ėnsure tha	t.the
. अंदर्शना विवेद । जिस्स्वितासा अध्यक्षाता १ अपूर्वा साम्राम्	y wa pany to the outgine it with pasiff		
			V.100, p. 100 - 100 - 100 - 100 - 100 - 100 - 100 - 100 - 100 - 100 - 100 - 100 - 100 - 100 - 100 - 100 - 100 - 100 - 100 - 100 - 100 - 100 - 100 - 100 - 100 - 100 - 100 - 100 - 100 - 100 - 100 - 100 - 100 - 100 - 100 - 100 - 100 - 100 - 100 - 100 - 100 - 100 - 100 - 100 - 100 - 100 - 100 - 100 - 100 - 100 - 100 - 100 - 100 - 100 - 100 - 100 - 100 - 100 - 100 - 100 - 100 - 100 - 100 - 100 - 100 - 100 - 100 - 100 - 100 - 100 - 100 - 100 - 100 - 100 - 100 - 100 - 100 - 100 - 100 - 100 - 100 - 100 - 100 - 100 - 100 - 100 - 100 - 100 - 100 - 100 - 100 - 100 - 100 - 100 - 100 - 100 - 100 - 100 - 100 - 100 - 100 - 100 - 100 - 100 - 100 - 100 - 100 - 100 - 100 - 100 - 100 - 100 - 100 - 100 - 100 - 100 - 100 - 100 - 100 - 100 - 100 - 100 - 100 - 100 - 100 - 100 - 100 - 100 - 100 - 100 - 100 - 100 - 100 - 100 - 100 - 100 - 100 - 100 - 100 - 100 - 100 - 100 - 100 - 100 - 100 - 100 - 100 - 100 - 100 - 100 - 100 - 100 - 100 - 100 - 100 - 100 - 100 - 100 - 100 - 100 - 100 - 100 - 100 - 100 - 100 - 100 - 100 - 100 - 100 - 100 - 100 - 100 - 100 - 100 - 100 - 100 - 100 - 100 - 100 - 100 - 100 - 100 - 100 - 100 - 100 - 100 - 100 - 100 - 100 - 100 - 100 - 100 - 100 - 100 - 100 - 100 - 100 - 100 - 100 - 100 - 100 - 100 - 100 - 100 - 100 - 100 - 100 - 100 - 100 - 100 - 100 - 100 - 100 - 100 - 100 - 100 - 100 - 100 - 100 - 100 - 100 - 100 - 100 - 100 - 100 - 100 - 100 - 100 - 100 - 100 - 100 - 100 - 100 - 100 - 100 - 100 - 100 - 100 - 100 - 100 - 100 - 100 - 100 - 100 - 100 - 100 - 100 - 100 - 100 - 100 - 100 - 100 - 100 - 100 - 100 - 100 - 100 - 100 - 100 - 100 - 100 - 100 - 100 - 100 - 100 - 100 - 100 - 100 - 100 - 100 - 100 - 100 - 100 - 100 - 100 - 100 - 100 - 100 - 100 - 100 - 100 - 100 - 100 - 100 - 100 - 100 - 100 - 100 - 100 - 100 - 100 - 100 - 100 - 100 - 100 - 100 - 100 - 100 - 100 - 100 - 100 - 100 - 100 - 100 - 100 - 100 - 100 - 100 - 100 - 100 - 100 - 100 - 100 - 100 - 100 - 100 - 100 - 100 - 100 - 100 - 100 - 100 - 100 - 100 - 100 - 100 - 100 - 100 - 100 - 100 - 100 - 100 - 100 - 100 - 100 - 100 - 100 - 100 - 100 - 1
The state of the s	The second secon		

SAID TRANSFER SHALL BE CONDITIONED UPON:

- (1) Transferee shall exercise said right on behalf of Transferor under the terms of the Judgment, the Peace Agreement, the Peace II Agreement, and the Management Zone 1 Subsidence Management Plan for the period described above. The first water produced in any year shall be that produced pursuant to carry-over rights defined in the Judgment. After production of its carry-over rights, if any, the next (or first if no carry-over rights) water produced by Transferee from the Chine Basin shall be that produced hereunder.
- (2) Transferee shall put all waters utilized pursuant to said Transfer to reasonable beneficial use.
- (3) Transferee shall pay all Watermaster assessments on account of the water production hereby Transferred.
- (4) Any Transferee not already a party must intervene and become a party to the Judgment.

ADDITIONAL INFORMATION ATTACHED	Yes [] No A
Seller / Transferor Representative Signature	Scott BMM/ Buyer / Transferce Representative Signature
Charles Moorrees	Scott Burton
Seller / Transferor Representative Name (Printed)	Buyer / Transferee Representative Name (Printed)
TO BE COMPLETED BY WATERMASTER STAFF: DATE OF WATERMASTER NOTICE:	
DATE OF APPROVAL FROM APPROPRIATIVE PO	
DATE OF APPROVAL FROM NON-AGRICULTURA	
DATE OF APPROVAL FROM AGRICULTURAL PO	
HEARING DATE, IF ANY:	
DATE OF ADVISORY COMMITTEE APPROVAL;	And the same of th
DATE OF BOARD APPROVAL:	NATIONAL CONTRACTOR OF THE PROPERTY OF THE PRO

THIS PAGE

HAS

INTENTIONALLY

BEEN LEFT

BLANK

FOR PAGINATION

NOTICE

OF

APPLICATION(S)

RECEIVED FOR

WATER TRANSACTIONS – ACTIVITIES

Date of Notice:

February 5, 2015

This notice is to advise interested persons that the attached application(s) will come before the Watermaster Board on or after 30 days from the date of this notice.

THIS PAGE

HAS

INTENTIONALLY

BEEN LEFT

BLANK

FOR PAGINATION

NOTICE OF APPLICATION(S) RECEIVED

Date of Application: January 27, 2015 Date of this notice: February 5, 2015

Please take notice that the following Application has been received by Watermaster:

Notice of Sale or Transfer – The purchase of 387,231 acre-feet of water from San Antonio Water Company by Monte Vista Water District. This purchase is made from San Antonio Water Company's Annual Production Right/Operating Safe Yield first, then any additional from storage. Monte Vista Water District is utilizing this transaction to produce its San Antonio Water Company shares.

This *Application* will first be considered by each of the respective pool committees on the following dates:

Appropriative Pool:

February 12, 2015

Non-Agricultural Pool:

February 12, 2015

Agricultural Pool:

February 12, 2015

This Application will be scheduled for consideration by the Advisory Committee no earlier than thirty days from the date of this notice and a minimum of twenty-one calendar days after the last pool committee reviews it.

After consideration by the Advisory Committee, the *Application* will be considered by the Board.

Unless the Application is amended, parties to the Judgment may file Contests to the Application with Watermaster within seven calendar days of when the last pool committee considers it. Any Contest must be in writing and state the basis of the Contest.

Watermaster address:

Chino Basin Watermaster 9641 San Bernardino Road Rancho Cucamonga, CA 91730 Tel: (909) 484-3888 Fax: (909) 484-3890

NOTICE OF TRANSFER OF WATER

Notification Dated: February 5, 2015

A party to the Judgment has submitted a proposed transfer of water for Watermaster approval. Unless contrary evidence is presented to Watermaster that overcomes the rebuttable presumption provided in Section 5.3(b)(iii) of the Peace Agreement, Watermaster must find that there is "no material physical injury" and approve the transfer. Watermaster staff is not aware of any evidence to suggest that this transfer would cause material physical injury and hereby provides this notice to advise interested persons that this transfer will come before the Watermaster Board on or after 30 days from the date of this notice. The attached staff report will be included in the meeting package at the time the transfer begins the Watermaster process (comes before Watermaster).



9641 San Bernardino Road, Rancho Cucamonga, Ca 91730 Tel: (909) 484.3888 Fax: (909) 484-3890 www.cbwm.org

PETER KAVOUNAS, P.E. General Manager

DATE:

February 5, 2015

TO:

Watermaster Interested Parties

SUBJECT:

Summary and Analysis of Application for Water Transaction

Summary -

There does not appear to be a potential material physical injury to a party or to the basin from the proposed transaction as presented.

Issue -

Notice of Sale or Transfer – The purchase of 387.231 acre-feet of water from San Antonio Water Company by Monte Vista Water District. This purchase is made from San Antonio Water Company's Annual Production Right/Operating Safe Yield first, then any additional from storage. Monte Vista Water District is utilizing this transaction to produce its San Antonio Water Company shares.

Recommendation -

- 1. Continue monitoring as planned in the Optimum Basin Management Program.
- 2. Use all new or revised information when analyzing the hydrologic balance and report to Watermaster if a potential for material physical injury is discovered, and
- 3. Approve the transaction as presented.

Fiscal Impact -

[X] None

[] May reduce assessments under the 85/15 rule

[] Reduce desalter replenishment costs

Background

The Court approved the Peace Agreement, the Implementation Plan and the goals and objectives identified in the OBMP Phase I Report on July 13, 2000, and ordered Watermaster to proceed in a manner consistent with the Peace Agreement. Under the Peace Agreement, Watermaster approval is required for applications to store, recapture, recharge or transfer water, as well as for applications for credits or reimbursements and storage and recovery programs.

Where there is no material physical injury, Watermaster must approve the transaction. Where the request for Watermaster approval is submitted by a party to the Judgment, there is a rebuttable presumption that most of the transactions do not result in Material Physical Injury to a party to the Judgment or the Basin (Storage and Recovery Programs do not have this presumption).

The following application for water transaction is attached with the notice of application.

 Notice of Sale or Transfer – The purchase of 387.231 acre-feet of water from San Antonio Water Company by Monte Vista Water District. This purchase is made from San Antonio Water Company's Annual Production Right / Operating Safe Yield first, then any additional from storage. Monte Vista Water District is utilizing this transaction to produce its San Antonio Water Company shares.

Notice of the water transaction identified above was mailed on February 5, 2015 along with the materials submitted by the requestors.

DISCUSSION

Water transactions occur each year and are included as production by the respective entity (if produced) in any relevant analyses conducted by Wildermuth Environmental pursuant to the Peace Agreement and the Rules & Regulations. There is no indication additional analysis regarding this transaction is necessary at this time. As part of the OBMP Implementation Plan, continued measurement of water levels and the installation of extensometers are planned. Based on no real change in the available data, we cannot conclude that the proposed water transaction will cause material physical injury to a party or to the Basin.

The 85/15 rule does not apply for this water transaction because Monte Vista Water District is utilizing this transaction to produce its San Antonio Water Company shares.

CONSOLIDATED WATER TRANSFER FORMS:

FORM 3: APPLICATION FOR SALE OR TRANSFER OF RIGHT TO PRODUCE WATER FROM STORAGE FORM 4: APPLICATION OR AMENDMENT TO APPLICATION TO RECAPTURE WATER IN STORAGE FORM 5: APPLICATION TO TRANSFER ANNUAL PRODUCTION RIGHT OR SAFE YIELD

FISCAL YEAR 2014 2015

DATE REQUESTED: January 27, 2015 AMOUNT REQUESTED:				387.23	Aare-Feet
TRANSFER FROM (SELLER/TRANSFEROR): San Antonio Water Company			TRANSFER TO (BUYER / TRANSFEREE): Monte Vista Water District		
Name of Party 139 N. Euclid Avenue			Name of Party 10575 Central Avenue		
Sireet Address Upland	CA	91786	street Address Montclair	CA	91763
ony 909.982.4107	State	Zip Code	City 909.624.0035	State	Zip Code
Telephone 909,920.3047			Telephone 909.624.0037		
Facsimile			Facsinile		
Have any other transfers been approved by Watermaster between these parties covering the same fiscal year? PURPOSE OF TRANSFER: Pump when other sources of supply are curtailed Pump to meet current or future demand over and above production right Pump as necessary to stabilize future assessment amounts Other, explain TRANSFER UNDELIVERED ENTITIEMENT					
WATER IS TO BE TRANSFERRED FROM: ☐ Annual Production Right (Appropriative Pool) or Operating Safe Yield (Non-Agricultural Pool) ☐ Storage ☐ Annual Production Right / Operating Safe Yield first, then any additional from Storage ☐ Other, explain					
WATER IS TO BE TRANSFERRED TO: Annual Production Right / Operating Safe Yield (common) Storage: (rare) Other, explain					

duly 2009

Consolidated Forms 3, 4 & 5 cont.

IS THE 85/15 RULE EXPECTED TO APPLY? (If	yes, all answers below must be "yes.")	Yes []	No区
Is the Buyer an 85/15 Party?	nand dvar and above production fight?	Yes ☐ Yes ☐	No 区 No 区
Is the purpose of the transfer to meet a current demand over and above production right? Is the water being placed into the Buyer's Annual Account?			Ne Ø
		Yes □	
IF WATER IS TO BE TRANSFERRED FROM STO	RAGE:		
0-10,000 gpm	rĭuķu ómi		
Projected Rate of Recapture	Projected Duration of Recapture		
METHOD OF RECAPTURE (e.g. pumping, excha	inge, etc.):		
Pumping			
PLACE OF USE OF WATER TO BE RECAPTURE	ED:		
Regular production wells			
LOCATION OF RECAPTURE FACILITIES (IF DIF	EEDENT FOOM DECH AD BBONNOTION	J EACH ITE	:c}.
LOCATION OF RECAP (ORE FACILITIES (IF DIE	Perent from regular production	A LWOITITH	# ⊅}•
The state of the s			
WATER QUALITY AND WATER LEVELS	•		
Are the Parties aware of any water quality issues it	hat exist in the area? Yes 🐯 No		
If yes, please explain:	· · · · · · · · · · · · · · · · · · ·		
Nitrate concentrations range	between 19-70 ppm		
What are the existing water levels in the areas that	t are likely to be affected?		
504-533	, egg	.,,	
MATERIAL PHYSICAL INJURY	\		
Are any of the recapture wells located within Mana	igement Zone 1? Yes A No 🛘		
Is the Applicant aware of any potential Material Phycaused by the action covered by the application?	ysical injury to a party to the Judgment or t Yes 口 No 阗	he Basin tha	it may be
If yes, what are the proposed mitigation measures, action does not result in Material Physical Injury to	, if any, that might reasonably be imposed to a party to the Judgment or the Basin?	o ensure th	atthe
			

đuty 2009

SAID TRANSFER SHALL BE CONDITIONED UPON:

- (1) Transferee shall exercise said right on behalf of Transferor under the ferms of the Judgment, the Peace Agreement, the Peace II Agreement, and the Management Zone 1 Subsidence Management Plan for the period described above. The first water produced in any year shall be that produced pursuant to carry-over rights defined in the Judgment. After production of its carry-over rights, if any, the next (or first if no carry-over rights) water produced by Transferee from the Chino Basin shall be that produced hereunder.
- (2) Transferee shall put all waters utilized pursuant to said Transfer to reasonable beneficial use.
- (3) Transferee shall pay all Watermaster assessments on account of the water production hereby Transferred.

DATE OF APPROVAL FROM AGRICULTURAL POOL:

DATE OF ADVISORY COMMITTEE APPROVAL:

HEARING DATE, IF ANY: _____

DATE OF BOARD APPROVAL:

(4) Any Transferee not already a party must intervene a	ind become a party to the Judgment.
ADDITIONAL INFORMATION ATTACHED Seller / Transferor Representative Signature CHARLES MOORES Seller / Transferor Representative Name (Printed)	Puyer / Transferee Representative Name (Printed)
TO BE COMPLETED BY WATERMASTER STAFF:	
DATE OF WATERMASTER NOTICE:	
DATE OF APPROVAL FROM APPROPRIATIVE PO	ool:
DATE OF APPROVAL FROM NON-AGRICULTURA	AL POOL:

THIS PAGE

HAS

INTENTIONALLY

BEEN LEFT

BLANK

FOR PAGINATION

I. CONSENT CALENDAR

D. 2014-15 EXHIBIT "G" PHYSICAL SOLUTION TRANSFERS



9641 San Bernardino Road, Rancho Cucamonga, Ca 91730 Tel: 909.484.3888 Fax: 909.484.3890 www.cbwm.org

PETER KAVOUNAS, P.E. General Manager

STAFF REPORT

DATE:

March 26, 2015

TO:

Board Members

SUBJECT:

2014-2015 Exhibit "G" Physical Solution Transfers

SUMMARY

<u>Issue</u>: Pursuant to Exhibit "G" of the Restated Judgment, members of the Overlying (Non-Agricultural) Pool may annually transfer water to members of the Appropriative Pool through a Watermaster clearinghouse process. Watermaster purchases water from the Overlying (Non-Agricultural) Pool members, which Watermaster then transfers to the members of the Appropriative Pool based on the prescribed process. Members of the Appropriative Pool purchasing water through the process must complete their payments to Watermaster by June 30 of the fiscal year.

Recommendation: 1) Find that Aqua Capital Management, California Speedway Corporation, and NRG California South LP are in compliance with the Restated Judgment, Exhibit "G" ¶9(g), authorizing 2014-2015 Exhibit "G" Physical Solution Transfers, 2) Approve levy of assessments and subsequent payments for same.

<u>Financial Impact:</u> Watermaster functions as a pass-through for the payments for transferred water. There is no financial impact as a result of this action.

Future Consideration

Watermaster Board: March 26, 2015 1) Find that Aqua Capital Management, California Speedway Corporation, and NRG California South LP are in compliance with the Restated Judgment, Exhibit "G" ¶9(g), authorizing 2013-2014 Exhibit "G" Physical Solution Transfers, 2) Approve levy of assessments and subsequent payments for same. [Within WM Duties and Powers]

ACTIONS:

Date - Watermaster Board -

BACKGROUND

Pursuant to the Restated Judgment, Exhibit "G," members of the Overlying (Non-Agricultural) Pool may annually make available water for sale to Watermaster and thence to members of the Appropriative Pool. By December 31st of each year, the members of the Overlying (Non-Agricultural) Pool shall notify Watermaster of the amount of water each Party shall make available in its individual discretion for purchase by the Appropriators. Watermaster is required to provide a Notice of Availability of each Appropriator's pro-rata share of such water by January 31st of each year.

Each member of the Appropriative Pool is afforded the right to purchase its pro-rata share of the water made available from the Overlying (Non-Agricultural) Pool, based on its combined total share of Operating Safe Yield and the previous year's actual Production by each party. If any member of the Appropriative Pool fails to commit to their allocated share by March 1 of each year, its share of the Overlying (Non-Agricultural) Pool water is made available to all other members of the Appropriative Pool according to the same proportions. Each member of the Appropriative Pool shall complete its payment for its share of water made available by June 30 of each year. Both water and payment for the same are funneled through Watermaster.

Exhibit "G" provides that the right of any member of the Overlying (Non-Agricultural) Pool to transfer water in accordance with this mechanism is dependent upon Watermaster making a finding that the member of the Overlying (Non-Agricultural) Pool is using recycled water where it is both physically available and appropriate for the designated end use in lieu of pumping groundwater, and that each member of the Appropriative Pool shall only be eligible to purchase water pursuant to this mechanism if the party is: (i) current on all their assessments; and (ii) in compliance with the OBMP.

DISCUSSION

Paragraph 9(d) of Restated Judgment, Exhibit "G," provides that Watermaster will purchase available water at a rate of 92% of the then-prevailing Metropolitan Water District of Southern California ("MWD") Replenishment Rate. As MWD does not currently publish a Replenishment Rate, the Overlying (Non-Agricultural) Pool, and the Appropriative Pool agreed that the temporary substitution of a rate of 86% of MWD's 2015 Tier 1 Untreated Rate for Physical Solution Transfers during Fiscal Year 2014-15 would be appropriate. On November 3, 2014, based on the approval of each of the Pool Committees, the Advisory Committee, and the Watermaster Board, Watermaster Legal Counsel moved the Court to approve the temporary rate substitution for 2015 Physical Solution Transfers. The temporary rate substitution was approved by the Court on December 12, 2014.

In December 2014, Watermaster requested that members of the Overlying (Non-Agricultural) Pool interested in making water available for purchase pursuant to Paragraph 9 of Exhibit "G" notify Watermaster of available water by December 31, 2014. On December 15, 2014, California Speedway Corporation notified Watermaster of the availability of 1,000 acre-feet of water for purchase. On December 24, 2014, NRG California South LP notified Watermaster of the availability of 1,000 acre-feet of water for purchase. On December 30, 2014, Aqua Capital Management LP notified Watermaster of the availability of 300 acre-feet of water for purchase. Therefore, a total of 2,300 acre-feet of water is available for purchase by the Appropriators.

In January 2015, Watermaster issued a Notice of Availability showing the allocation of the amount of water available to each Appropriator, per the proscribed formula, and the associated cost. Consistent with the provisions of Paragraph 9, the Notice provided the Appropriators until March 1, 2015 to notify Watermaster of their interest in purchasing their allocations of the available water, as well as the maximum amount of water they were interested in purchasing, should other members of Pool not wish to purchase their allocated shares.

As shown on the attached spreadsheet, nine appropriators committed to purchase available water, with such commitments resulting in the purchase of the entirety of the water made available by Aqua Capital Management, California Speedway Corporation, and NRG California South LP. Pursuant to the provisions of Paragraph 9, Watermaster must purchase the available water from Aqua Capital Management, California Speedway Corporation, and NRG California South LP, transfer such water to the purchasing appropriators, collect payment from those appropriators, and issue payment to Aqua Capital Management, California Speedway Corporation, and NRG California South LP in the amounts shown on the attached spreadsheet.

According to Watermaster's records, each member of the Appropriative Pool wishing to purchase water is eligible to do so pursuant to the criteria that it be (i) current on all their assessments; and (ii) in compliance with the OBMP. Additionally, pursuant to the information available to it, recycled water is not physically available to California Speedway Corporation, and Aqua Capital Management does not place groundwater to use.

ATTACHMENTS

1. Purchase Allocation Among Appropriators of Water Made Available for Transfer by Non-Ag Pool Parties According to Exhibit "G" in FY 2014-15

Actual Allocation for the Purchase of the Exhibit "G" Non-Ag Pool Water 2015

2nd Iteration Additional Amount Available To Be Reallocated:

The Restated Judgment, Exhibit "G" states:

9(a) By December 31 of each year, the members of the Overlying (Non-Agricultural) Pool shall notify Watermaster of the amount of water each member shall make available in their individual discretion for purchase by the Appropriators. By January 31 of each year, Watermaster shall provide a Notice of Availability of each Appropriator's pro-rata share of such water;

9(b) Except as they may be limited by paragraph 9(e) below, each member of the Appropriative Pool will have, in their discretion, a right to purchase its pro-rata share of the supply made available from the Overlying (Non-Agricultural) Pool at the price established in 9(d) below. Each Appropriative Pool member's pro-rata share of the available supply will be based on each Producer's combined total share of Operating Safe Yield and the previous year's actual Production by each party;

9(c) If any member of the Appropriative Pool fails to irrevocably commit to their allocated share by March 1 of each year, its share of the Overlying (Non-Agricultural) Pool water will be made available to all other members of the Appropriative Pool according to the same proportions as described in 9(b) above and at the price established in Paragraph 9(d) below. Each member of the Appropriative Pool shall complete its payment for its share of water made available by June 30 of each year.

1st Iteration Additional Amount Available To Be Reallocated:

Non-Ag Water	r Made Available E	Зy:	
	Volume		Payment @
Party	Made		\$500.52
	Available (AF)		per AF
Aqua Capital Management	300,000	\$	150,156.00
California Speedway Corp.	1,000.000	\$	500,520.00
NRG CA South LP	1,000.000	\$	500,520.00
	2,300.000	\$	1,151,196.00

3rd Iteration Additional Amount Available To Be Reallocated:

						(= Total [8] 1,204.466	- Total [D]) Acre-Feet]		(= Total [B 11,157] - Total [J]) Acre-Feet	AND				- Total [O]) Acre-Feet			
Party	2,300.000 Potential Allocation (From Notice)	Maximum Amount Stated On Form	Amount of Original Potential Allocation Requested	Maximum Additional Amount Requested	Original Potential Allocation (If Purchasing Additional)	Percent Of Potential Allocation	1st Iteration Available Allocation Amount For This Iteration	Reallocation Actual Amount (Up To Maximum)	Total Amount After Iteration	Original Potential Allocation (If Purchasing Additional)	Percent Of Potential Allocation	2nd Iteration Available Allocation Amount For This Iteration	Reallocation Actual Amount (Up To	Total Amount After Iteration	Original Potential Allocation (If Purchasing Additional)	Percent Of Potential Allocation	3rd Iteration Available Allocation Amount For This Iteration	Reallocation Actual Amount (Up To Maximum)	Total Amount Afler Iteration	Cost for Each Party's Allocation @ \$500.52 per AF
Arrowhead Mtn Spring Water Co Chino Hills, City Of Chino, City Of Cucamonga Valley Water District	4,353 127,220 84,600 261,000	2,300.000 1,321.352	-	2,295.647 - 1,060,352	-	0,533% 31.962%	6.420 384.968	Average and a second a second and a second a	10.772 - - 645,968	4,353 - - 261.000	0.564% 33.822%	0.06		10.835 - 649.742			7		10.835 - - 649.742	\$ - \$ -
Desalter Authority Fontana Union Water Company Fontana Water Company Fontana, City Of	134.050 176.571	678.648 2,300.000	134.050 176.571	544.598 2,123.429	- 134,050	16.416% 21.623%	197.720 260.437	197.720	331.770 437,008	134.050 176.571	17.371% 22.881%	1.938	3 1.938	333.708 439.561					333.708 439.561	\$ - \$ 167,027.64
Golden State Water Company Jurupa Community Services District Marygold Mutual Water Company Monte Vista Irrigation Company	17.084 250.095 28.838 14.193	250.095 28.838 166.793	250.095 28.838 14.193	152.600	1	1.738%	20.935		250,095 28,838 35,128	- - - 14.193	1.839%	0.20		250.095 28.838 35.333					250.095 28.838 35.333	\$ 14,434.00 \$ 17,684.94
Monte Vista Water District Niagara Bottling, LLC Nicholson Trust Norco, City Of	181.522 15.414 0.084 4.227	2,300.000	181,522	2,118,478 - - -	-	22.229%	267.741	267.741	449.263 - - -	181.522 - - -	23.523%	2.624	1 2,624	451.888 - - -					451.888 - - -	\$ - \$ -
Ontario, City Of Pomona, City Of San Antonio Water Company San Bernardino County Shtg Prk Santa Ana River Water Company	418.754 383.435 44.912 0.188	100,000	- - 44.912 -	55.088 -	44.912	5,500%	66.244	55.088	100.000					100.000					100,000	\$
Upland, City Of West End Consolidated Water Company West Valley Water District	27.850 92.222 19.876 13.513	-	-		-					-				-				According to the second	-	\$ -
Total	2,300.000	9,445.726	1,095.534	8,350.192	816.601	100,000%	1,204.466	1,193.309	2,288.843	771.689	100.000%	11.157	11.157	2,300,000	771.689	100,000%	_	-	2,300.000	\$ 1,151,196.00
[A]	[B]	[C]	[D]	[E]	(F)	[G]	[H]	Ĭij	[J]	[K]	[L]	[M]	[N]	[0]	[P]	[Q]	[R]	[8]	[7]	[U]
	As Provided On CBWM Notice To Parties	As Stated On Form By Party	Copied From [8] If Purchasing Water	= [C] - [D]	Copied From [B] If Purchasing Water	Party's [F] Divided By Total [F]	= Iteration Amount Available * [G]	[H] or [E], Whichever Is Lesser	= [D] + [l]	Copied From [B] If Purchasing Water	Party's [K] Divided By Total [K]	= Iteration Amount Available * [L]	[M] or ([C] - [J]), Whichever Is Lesser	= [J] + [N]	Copied From [B] If Purchasing Water	Party's [P] Divided By Total [P]	= Iteration Amount Available * [Q]	[R] or ([C] - [O]), Whichever Is Lesser	= [O] + [S]	= [T] * \$/AF Cost

NOTE: Parties purchasing are current on assessments and in compliance with the OBMP.

THIS PAGE HAS
INTENTIONALLY
BEEN LEFT BLANK
FOR PAGINATION

- I. <u>CONSENT CALENDAR</u>
 - E. RESOLUTION 2015-03 NONQUALIFIED DEFERRED COMPENSATION PLAN 457(f)



9641 San Bernardino Road, Rancho Cucamonga, Ca 91730 Tel: 909.484.3888 Fax: 909.484.3890 www.cbwm.org

PETER KAVOUNAS, P.E. General Manager

STAFF REPORT

DATE:

March 26, 2015

TO:

Board Members

SUBJECT:

Nonqualified Deferred Compensation Plan 457(f)

SUMMARY

Issue: Adoption of a Nonqualified Deferred Compensation Plan 457(f)

Recommendation: Adopt Resolution 2015-03 approving a Nonqualified Deferred Compensation

Plan 457(f)

Financial Impact: Adoption of the recommendation will not result in a fiscal impact.

Future Consideration

Watermaster Board: March 26, 2015; Approval (Normal Course of Business)

ACTIONS: March 26, 2015 – Watermaster Board –

BACKGROUND

The current Employment Agreement between Chino Basin Watermaster and Peter Kavounas, General Manager, was approved by the Watermaster Board in open session on June 26, 2014. The effective date of the Employment Agreement is June 30, 2014.

Section 2 of the Employment Agreement states the following "Term of Employment: The term of employment pursuant to this Agreement will commence on July 1, 2014, and will continue thereafter for three (3) years, unless earlier terminated pursuant to Section 9 below (the "Initial Employment Term" and, together with any extensions, the "Employment Term"). The Employment Term may be extended by mutual agreement of the parties".

Section 5.h. of the Employment Agreement states the following: "Nonqualified Deferred Compensation Plan. The Watermaster agrees to establish and maintain, subject to applicable laws, a nonqualified deferred compensation plan (the "NQDC Plan") through which Executive, and possibly other eligible employees, may defer compensation and may receive allocations of employer contributions. For each 12 consecutive month period during the Initial Term, the Watermaster agrees to make an employer contribution to the NQDC Plan for the benefit of Executive in an amount equal to two percent (2%) of Executive's salary (the sum of executive's Base Salary and any COLA pursuant to section 5.a. and any CalPERS increase pursuant to section 5.g.) plus incentive compensation paid during that 12 month period, provided that Executive is employed on the last day of that 12 month period (i.e., June 30, 2015, June 30, 2016 and June 30, 2017). Any employer contribution made to the NQDC Plan shall be subject to the terms and conditions of the NQDC Plan, including but not limited to the substantial risk of forfeiture provisions in addition to the time and form of payment provisions."

Chino Basin Watermaster currently contracts with ICMA-RC as the administrator of our 457 Deferred Compensation Plan and the 401(a) Money Purchase Plan.

DISCUSSION

Per the terms of the General Manager Employment Agreement effective June 30, 2014, Chino Basin Watermaster needs to establish a 457(f) Nonqualified Deferred Compensation Plan with ICMA-RC as the administrator. The proposed plan has been developed jointly with Watermaster's current deferred compensation plan administrator ICMA-RC.

The Watermaster Board needs to adopt Resolution 2015-03 (Attachment 1), to establish the 457(f) Nonqualified Deferred Compensation Plan (Attachment 2).

ATTACHMENT:

- 1. Resolution 2015-03
- 2. Nonqualified Deferred Compensation Plan (will be distributed separately)

RESOLUTION 2015-03

RESOLUTION OF THE CHINO BASIN WATERMASTER, SAN BERNARDINO COUNTY, CALIFORNIA, ESTABLISHING THE CHINO BASIN WATERMASTER 457(f) DEFERRED COMPENSATION PLAN

Account Number: 307195

Name of Employer: Chino Basin Watermaster

State: California

Title of Program Coordinator: Chief Financial Officer

WHEREAS, the Board of Directors (the "Board") of Chino Basin Watermaster (the "Watermaster") desires to implement a nonqualified deferred compensation plan that meets the requirements of Sections 457(f) and 409A of the Internal Revenue Code of 1986, as amended (the "457(f) Plan"); and

WHEREAS, the purpose of the 457(f) Plan is to allow each individual who (i) is a key management and other highly compensated employee of the Watermaster and (ii) has been specifically selected by the Watermaster to participate in the 457(f) Plan (each, a Participant"), to elect to receive allocations of employer contributions; and,

WHEREAS, the Board desires to select Peter Kavounas, the General Manager of the Watermaster, for participation in the 457(f) Plan; and

WHEREAS, the Board has reviewed a draft 457(f) Plan for Peter Kavounas as to the benefits it provides, the payout provisions and the terms and conditions of its administration and operation; and

WHEREAS, the Board has determined that the International City Management Association Retirement Corporation ("ICMA") shall serve as the third party administrator of the 457(f) Plan; and

WHEREAS, the Board has determined that it is desired and appropriate to establish a rabbi trust which will hold deposits of contributions and desires to appoint ICMA's trust company as the directed trustee thereof; and

WHEREAS, the Board believes that it has the authority and that it is in the best interest of the Watermaster to establish the 457(f) Plan;

NOW, THEREFORE, BE IT RESOLVED, that the form, terms and provisions of the Chino Basin Watermaster 457(f) Plan hereby are, authorized, adopted and approved effective as of the date hereof, in substantially the form attached hereto as <u>Appendix A</u> with such changes as may be recommended by counsel; and

BE IT FURTHER RESOLVED, that the Chief Financial Officer of the Watermaster (the "CFO") hereby is authorized and directed to execute the 457(f) Plan with respect to Peter Kavounas on behalf of the Watermaster; and

BE IT FURTHER RESOLVED, that International City Management Association Retirement Corporation ("ICMA") hereby is designated as the third party administrator of the 457(f) Plan and that the CFO hereby is directed and authorized, with assistance from legal counsel, to enter into a service agreement with ICMA; and

BE IT FURTHER RESOLVED, that the assets of the Plan shall be held in a rabbi trust, with the Chino Basin Watermaster serving as trustee thereof; and

BE IT FURTHER RESOLVED, that the CFO is hereby authorized and directed to negotiate, with assistance from legal counsel, the appropriate terms of a service agreement with ICMA and a trust agreement with ICMA's trust company; and

BE IT FURTHER RESOLVED, that the CFO shall be the coordinator for the Plan; shall receive reports, notices, etc., from ICMA; shall cast, on behalf of the Watermaster, any required votes under the rabbi trust; may delegate any administrative duties relating to the 457(f) Plan to appropriate employees and others; and shall execute all necessary agreements with ICMA incidental to the administration of the 457(f) Plan; and

BE IT FURTHER RESOLVED, that Peter Kavounas hereby is selected to a participant in the 457(f) Plan; and

BE IT FURTHER RESOLVED, that all actions taken by the Board members and the officers, employees and agents of the Watermaster prior to the date hereof which are in furtherance of these resolutions hereby are confirmed, ratified and approved; and

BE IT FURTHER RESOLVED, that, in addition to the specific authorizations set forth in any of the foregoing resolutions, the officers of the Watermaster be, and each of them hereby is, authorized to take from time to time any and all such action and to execute and deliver from time to time any and all such agreements, instruments, requests, receipts, notes, applications, reports, certificates and other documents as may be necessary or advisable in their opinion, or in the opinion of any of them, to effectuate, consummate and comply with the purpose and intent of any of the foregoing resolutions.

ADOPTED by the Watermaster Board on this 26th day of March, 2015.

	By:
	Chair, Watermaster Board
APPROVED:	
Chair, Advisory Committee	
ATTEST:	
Board Secretary/Treasurer Chino Basin Watermaster	
Chino Dasin Watermaster	
STATE OF CALIFORNIA)
COUNTY OF SAN BERNARDINO)ss)
I, <u>J. Arnold Rodriguez,</u> Sec the foregoing Resolution being No	cretary of the Chino Basin Watermaster, DO HEREBY CERTIFY that o. 2015-03, was adopted at a regular meeting of the Chino Basin
Watermaster Board by the following	
AYES:	
NOES; ABSENT:	
ABSTAIN:	
	CHINO BASIN WATERMASTER
	Watermaster Secretary
Date:	

I. CONSENT CALENDAR

F. RESOLUTION 2015-04 AUTHORIZING BOB KUHN TO VOTE ON BEHALF OF WATERMASTER TO FILL ACWA/JPIA EXECUTIVE COMMITTEE POSITIONS AT ACWA'S MAY 4, 2015 MEETING

RESOLUTION NO. 2015-04

RESOLUTION OF THE CHINO BASIN WATERMASTER AUTHORIZING BOB KUHN TO VOTE ON BEHALF OF WATERMASTER TO FILL ACWA/JPIA EXECUTIVE COMMITTEE POSITIONS ON MAY 4, 2015

WHEREAS, the Chino Basin Watermaster (Watermaster) is a member district of the ACWA/JPIA that participates in all four of its Programs: Liability, Property, Workers' Compensation, and Employee Benefits; and

WHEREAS, the election to fill empty positions on the Executive Committee will be held during ACWA/JPIA's Board of Directors' meeting scheduled for May 4, 2015; and

WHEREAS, the election will be to fill four Executive Committee positions for a four-year term, and one Executive Committee position for the remainder of its current term; and

WHEREAS, Watermaster's Board of Directors has appointed Bob Kuhn as its ACWA/JPIA representative; and

WHEREAS, Watermaster's Board of Directors wishes to authorize Bob Kuhn to vote on its behalf at the upcoming Executive Committee elections on May 4, 2015.

NOW, THEREFORE, BE IT RESOLVED, that the Watermaster Board of Directors authorizes Bob Kuhn to use his discretion and vote at the May 4, 2015 Executive Committee election on behalf of Watermaster.

THE FOREGOING RESOLUTION was adopted by the Watermaster Board of Directors on the 26th of March, 2015.

Chair, Watermaster Board	
NTTEST:	
secretary/Treasurer, Watermaster Board	
TATE OF CALIFORNIA))ss	
COUNTY OF SAN BERNARDINO)	
I, <u>J. Arnold Rodriguez</u> , Secretary of the Chino Basin Watermaster, DO HEREBY CERTIFY that the pregoing Resolution being No. 2015-03, was adopted at a regular meeting of the Chino Basin Watermaster Boary the following vote:	
YES: IOES: BSENT: BSTAIN:	
CHINO BASIN WATERMASTER	
Watermaster Secretary	

Date: ____

THIS PAGE

HAS
INTENTIONALLY
BEEN LEFT
BLANK
FOR PAGINATION

II. BUSINESS ITEMS

A. FIRST AMENDMENT TO TASK ORDER NO. 8 (SAN SEVAINE RMPU IMPROVEMENT PROJECT)



9641 San Bemardino Road, Rancho Cucamonga, Ca 91730 Tel: 909.484.3888 Fax: 909.484.3890 www.cbwm.org

PETER KAVOUNAS, P.E. General Manager

STAFF REPORT

DATE:

March 26, 2015

TO:

Board Members

SUBJECT:

First Amendment to Task Order 8 (San Sevaine RMPU Improvement Project)

SUMMARY

<u>Issue</u>: The Preliminary Design Report for the San Sevaine Basin Project includes recommendations for changes in the scope of the project and increases in the total project budget. Task Order No. 8, under the Master Agreement with Inland Empire Utilities Agency should be amended to reflect the scope and budget changes.

Recommendation: Approve the increase of the total project budget for San Sevaine Basin improvements and amend Task Order No. 8, subject to any non-substantive changes.

<u>Financial Impact:</u> There is no impact to the budget this fiscal year. For future fiscal years, the total projected cost would increase from \$3.5 million to \$6.46 million.

Future Consideration

Watermaster Board: March 26, 2015; Approval

ACTIONS:

March 12, 2015 – Appropriative Pool – Recommended to the Advisory Committee to approve the increase of the total project budget for San Sevaine Basin improvements and to amend Task Order No. 8, subject to any non-substantive changes.

March 12, 2015 – Non-Agricultural Pool – Recommended to the Advisory Committee to approve the increase of the total project budget for San Sevaine Basin improvements and to amend Task Order No. 8, subject to any non-substantive changes, and direct Non-Ag Pool representatives to vote at the Advisory Committee and Board meetings subject to changes which they deem appropriate.

March 12, 2015 – Agricultural Pool – Recommended to the Advisory Committee to approve the increase of the total project budget for San Sevaine Basin improvements and to amend Task Order No. 8, subject to any non-substantive changes.

March 19, 2015 – Advisory Committee – Recommended to the Watermaster Board to approve the increase of the total project budget for San Sevaine Basin improvements and to amend Task Order No. 8, subject to any non-substantive changes.

March 26, 2015 – Watermaster Board –

BACKGROUND

The 2013 Amendment to the 2010 Recharge Master Plan Update (RMPU), was approved on November 12, 2013. In Section 6 of the RMPU, "Recharge Options to Improve Yield and Assure Sustainability", potential projects were listed that could increase recharge to the Chino Basin. San Sevaine Improvements (PID 7) was chosen by the RMPU Steering Committee as one of the projects to be evaluated. The proposed San Sevaine Basin improvements would enhance stormwater and recycled water recharge in the northern portion of the groundwater basin. The original project scope was to evaluate the construction of an internal berm in Basins 1, 2, and 5; the installation of a gate between Basins 1 and 2 in order to help mitigate vector issues; the construction of a pump station in Basin 5 to deliver water through a pipeline to Basin 3, and the extension of recycled water pipelines to Basin 3. The cost for the project was estimated at \$3.5 Million with a stormwater recharge benefit of 304 acre-feet per year and a recycled water benefit of 1,177 acre-feet per year.

DISCUSSION

The recently completed preliminary design report (PDR) recommended for design and construction of a common piping system to convey both stormwater from Basin 5 and recycled water from IEUA's existing distribution system to Basins 1, 2, and 3, which recharge more efficiently than Basin 5. The final PDR also recommended a dual pump station in Basin 5 for operational reliability of stormwater conveyance to Basins 1, 2, and 3. The PDR included a geotechnical investigation of Basin 5 and concluded that it was not cost-effective to make infiltration enhancement modifications within Basin 5 as originally envisioned. Any improvements to Basin 5 infiltration would be minimal due to recharge flow restrictions created by a fine-grained confining layer 20 feet below the Basin 5 bottom. As recommended, the modified project is expected to provide an average of 642 acre-feet per year of stormwater and 4,100 acre-feet per year of recycled water groundwater recharge at a revised capital cost of \$6,460,000. (See Attachment 1.)

On January 15, 2015, the Joint Projects Committee made a recommendation to seek approval through the Watermaster process for a total project budget increase and the associated task order amendment.

If adopted, the change in scope increases the total cost of the project by \$2.96 million, and the anticipated stormwater recharge increases from 304 acre-feet per year to 642 acre-feet per year, and recycled water increases from 1,177 acre-feet per year to 4,100 acre-feet per year.

The Joint Projects Committee considered the effect of this amendment on the melded unit cost for stormwater recharge projects. A melded cost of \$612 per acre-foot was used as a threshold based on all the initial projects selected. In conjunction with the newly proposed East Declez project (subject of a separate Staff letter later in the Agenda), the melded unit cost would increase to \$666, though most of the increase would come from the East Declez project Capital costs. Without the East Declez project, and with the two other projects (Sierra and Lower San Sevaine projects) no longer viable from the original list of projects, the melded cost would actually fall below the original \$612 melded unit cost to \$493. (See Attachment 2.)

Approval of the recommendation would not require a budget amendment for fiscal year 2014/15 because the additional costs occur in future years. Task Order No. 8 under the Master Agreement between IEUA and CBWM is for the San Sevaine Project and would need to be amended to reflect the change in total project cost. (See Attachment 3 and 4.)

All project costs, including soft costs, associated with the San Sevaine Project are included in Task Order No. 8 in order to meet the accelerated schedule set by grant funding awarded to the project.

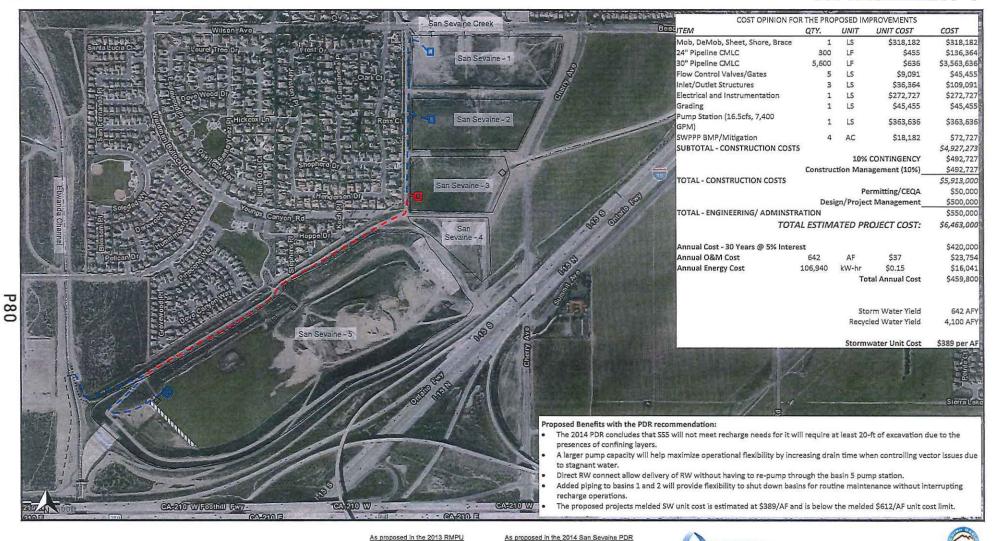
ATTACHMENTS

- Cost Opinion for the proposed San Sevaine Improvements
 Updated/Revised Table 8-2c
- 3. Draft Amended Task Order No. 8
- Task Order No. 8 (Approved August 28th, 2014)

THIS PAGE

HAS
INTENTIONALLY
BEEN LEFT
BLANK
FOR PAGINATION

ATTACHMENT 1





San Sevaine Basin

Stream/Flood Control Channel

Operating RW Piping Existing SD for RW conveyance



Added Pump Station

New Piping



Additional New Piping Larger Pump Station





JANUARY 15, 2015

ATTITUTE

Internal Berm

0

Storm Drain Basin Inlet

New Outlet Structure

Additional New Outlet Structure

PROJECT DEVELOPMENT REPORT (PDR) RECOMMENDED RECHARGE IMPROVEMENTS AT SAN SEVAINE BASIN

Table 8-2c
Updated as of March 2, 2015
Ranked Yield Enhancement Projects - East Declez and San Sevaine Projects Included

Project ID	Project	Yield	Recycled Water	Re Uni	rm Water echarge it Cost to /M Parties		apital Cost to BWM Parties		Total nnual Cost to MW Parties
Recommended MZ	3 Projects ¹						- March	17	
18a	CSI Storm Water Basin	81	0	\$	388	\$	440,000	\$	31,612
	2013 Proposed RP3 Improvements ²					\$	1,855,000	\$	432,014
23a	2013 RMPU Proposed Wineville PS to Jurupa,	3,166	2,905	\$	498	4	17.500.000		1 144 000
	Expanded Jurupa PS to RP3 Basin ²					\$	17,600,000	\$	1,144,900
	East Declez ³	913	0	\$	1,712	\$	23,470,000	\$	1,563,013
27	Declez Basin	241	0	\$	1,135	\$	4,070,000	\$	273,720
Total MZ3		4,402	2,905	\$	783	\$	47,435,000	\$	3,445,259
 Recommended MZ	2 Projects ³	CHARLES	CONTRACTOR S		Page 1		Merce Property		
11	Victoria Basin ⁴	43	120	\$	151	\$	75,000	\$	6,484
7	San Sevaine Basins ⁵	642	4,100	\$	389	\$	3,230,000	\$	249,895
12	Lower Day Basin (2010 RMPU)	789	0	\$	242	\$	2,480,000	\$	190,482
14	Turner Basin	66	0	\$	916	\$	890,000	\$	60,338
15a	Ely Basin	221	0	\$	981	\$	3,200,000	\$	216,362
Total MZ2		1,760	4,220	\$	411	\$	9,875,000	\$	723,561
Recommended MZ	1 Projects		PANALOTE SAN		i et et e				
2	Montclair Basins	248	0	\$	415	\$	1,440,000	\$	102,876
Total MZ1		248	0	\$	415	\$	1,440,000	\$	102,876
Total Recommended Projects		6,410	7,125	\$	666	\$	58,750,000	\$	4,271,696

^{1.} PID 25a (Sierra Basin) was deleted from the recommended project list.



^{2.} PID23a (2013 RMPU Proposed Wineville PS to Jurupa, Expanded Jurupa PS to RP3 Basin, and 2013 Proposed RP3 Improvements) was updated to specify the parts of the project shared between IEUA and CBWM. Total Capital Cost of PID 23a is about \$21,300,000.

^{3.} PID 12 (Lower San Sevaine Basin) was deleted from recommended project list and replaced with the East Declez Basin per the IEUA/CBWM Joint Recharge Improvement Projects Committee on January 15, 2015.

^{4.} PID 11's total capital cost is about \$150,000.

^{5.} PID 7 (San Sevaine Basins) project cost was updated based on the recently completed preliminary design report. Total capital cost for this project is about \$6,460,000.

FIRST AMENDMENT

to

TASK ORDER NO. 8

SAN SEVAINE BASIN RMPU IMPROVEMENT PROJECT

under the

MASTER AGREEMENT REGARDING THE

MANAGEMENT OF COLLABORATIVE RECHARGE PROJECTS

between

INLAND EMPIRE UTILITIES AGENCY

and

CHINO BASIN WATERMASTER

This First Amendment to Task Order No. 8 is made and entered into as of the _____ day of March, 2015 by and between the Inland Empire Utilities Agency (IEUA) and the Chino Basin Watermaster (Watermaster) (each a "Party" and collectively, the "Parties").

RECITALS

- A. Task Order No. 8 for the San Sevaine Basin RMPU Improvement Project (the "Task Order") was approved by IEUA on August 20, 2014, and by Watermaster on August 28, 2014.
- B. The recommended design approach for the San Sevaine Basin RMPU Improvement Project ("Project") necessitates a change to the Project's total budget from \$3.55 million to \$6.46 million.
- C. IEUA and Watermaster wish to amend that Task Order to reflect the necessary budget increase and to adjust the reimbursement schedule under which Watermaster provides its share of the costs to IEUA.

NOW THEREFORE IT IS AGREED TO AMEND THE TASK ORDER AS FOLLOWS:

1. Section 2 of the Task Order titled SCOPE shall be amended to read:

The activities to be undertaken pursuant to this Task Order include project development to properly establish project's scope and schedule, preliminary design evaluation to define the extent of the upgrades of each site, design for the preparation of the construction plans and specifications for the upgrades, permitting and CEQA review for each site proposed for upgrades, bid/award of the construction contract to the lowest responsible/responsive bidder, and the construction of the improvements. The following is projected cost breakdown and schedule for each of the project phases:

<u>Phase</u>	<u>Start</u>	<u>Finish</u>	Projected Cost
Pre-design	10/1/2012	5/21/2015	\$200,000
Environmental Impact	6/26/2013	6/24/2015	\$32,200
Design	5/22/2015	1/6/2016	\$206,200
Permits	6/26/2013	1/6/2016	\$100,000
Bid and Award	1/7/2016	3/22/2016	\$11,600
Construction	3/23/2016	6/26/2017	\$5,910,000
		Total	\$6,460,000

2. Section 5 of the Task Order titled BUDGET AND COST ALLOCATION shall be amended to read:

Unless the scope of work is changed and an increase is authorized by the Parties the budget for the activities to be undertaken pursuant to this Task Order is three million five hundred thousand dollars (\$6,460,000) ("Budget"), of which \$750,000 in grant funds are available for the Project. The Parties agree that Budget less the grant funds is shared 50-percent by both parties which is consistent with the methodology described in Section 8.1(b) of the Peace II Agreement. The Budget includes IEUA capital, administrative, and overhead expenses associated with IEUA's provision of the services described in Section 3, above. The Budget shall be allocated among the Parties as shown in the table below. The Parties shall budget, pursuant to their own budget mechanism, such that each is able to expend the amounts shown in the Fiscal Years shown in the table below.

San Sevaine Basin	Fiscal Year 2013/14	Fiscal Year 2014/15	Fiscal Year 2015/16	Fiscal Year 2016/17	Total
Watermaster	-	\$475,000	\$1,126,900	\$1,253,100	\$2,855,000
IEUA	\$63,000	\$412,000	\$1,126,900	\$1,253,100	\$2,855,000
Grant Funding	\$27,000	\$220,000	\$251,500	\$251,500	\$750,000
Total	\$90,000	\$1,107,000	\$2,505,300	\$2,757,700	\$6,460,000

3. Section 6 of the Task Order titled TOTAL BUDGETED COST shall be amended to read:

The Parties agree to pay their respective portion of the Budget, less the \$750,000 of available grant funding. The parties shall not be required to pay more than \$5,710,000 ("Total Budgeted Cost").

4. Section 7 of the Task Order titled MAXIMUM COSTS TO WATERMASTER shall be amended to read:

The costs to be required of Watermaster under this Task Order shall be the Total Budgeted Cost that is not paid with available \$750,000 grant money, or \$2,855,000.

5. Section 8 of the Task Order titled MAXIMUM COSTS TO IEUA shall be amended to read:

The costs to be required of IEUA under this Task Order shall be the Total Budgeted Cost that is not paid with available \$750,000 grant money, or \$2,855,000.

ALL OTHER PROVISIONS SHALL REMAIN UNCHANGED.

IN WITNESS WHEREOF, the parties hereby have caused this Amendment to be entered into as of the day and year written above.

INLAND EMPIRE UTILITIES AGENCY	:	
Joseph Grindstaff		
General Manager		
CHINO BASIN WATERMASTER:		
Peter Kavounas		
General Manager		

THIS PAGE

HAS
INTENTIONALLY
BEEN LEFT

BLANK
FOR PAGINATION

MASTER AGREEMENT BETWEEN CHINO BASIN WATERMASTER AND INLAND EMPIRE UTILITIES AGENCY REGARDING THE MANAGEMENT OF COLLABORATIVE RECHARGE PROJECTS

TASK ORDER NO. 8 SAN SEVAINE BASIN RMPU IMPROVEMENT PROJECT

This Task Order is made and entered into as of the Z8^{LD} day of August, 2014 by and between the Chino Basin Watermaster, hereinafter referred to as "Watermaster" and the Inland Empire Utilities Agency, hereinafter referred to as "IEUA" (each a "Party" and collectively, the "Parties").

In consideration of the mutual promises, covenants, and conditions as addressed in the Master Agreement dated July 24, 2014 and as specifically hereinafter set forth, the parties do hereby agree as follows:

1. PURPOSE

The purpose of this Task Order is to govern the project management, planning, permitting, bid/award of construction, design and the construction of the San Sevaine Basin RMPU Improvement Project (RMPU Project Identification - 7).

The purpose of the project is to evaluate and propose construction improvements, and to implement construction improvements needed to maximize infiltration and recharge at the San Sevaine Basins. Depending upon the evaluation, one or more of the following measures will be implemented: (1) construct a new stormwater/recycled water pump station and pipeline, (2) extend the existing RW pipeline, (3) re-grade and deepen basin, and (4) construct internal berms.

The basins consist of five, soft-bottomed basins along the San Sevaine Channel. The basins encompass approximately 93 acres with the potential to recharge up to 8,500 acre-feet per year (AFY) of recycled water (RW), storm water (SW) and imported water. The basins currently operate by delivering most flow to Basin No. 5, which has the lowest infiltration rate as compared to the other basins. This has limited current recharge to approximately 500 AFY.

SCOPE

The activities to be undertaken pursuant to this Task Order include project development to properly establish project's scope and schedule, preliminary design evaluation to define the extent of the upgrades of each site, design for the preparation of the construction plans and specifications for the upgrades, permitting and CEQA review for each site

1

proposed for upgrades, bid/award of the construction contract to the lowest responsible/responsive bidder, and the construction of the improvements. The following is projected cost breakdown and schedule for each of the project phases:

<u>Phase</u>	<u>Start</u>	<u>Finish</u>	Projected Cost
Pre-design	10/1/2012	7/24/2014	\$252,300
Environmental Impact	6/26/2013	9/26/2014	\$32,200
Design	9/10/2014	6/18/2015	\$216,200
Permits	5/15/2013	12/22/2015	\$107,300
Bid and Award	7/6/2015	. 9/18/2015	\$11,600
Construction	12/23/2015	4/3/2017	\$2,930,400
		Total	\$3,550,000

3. <u>IEUA RESPONSIBILITIES</u>

IEUA agrees to provide project management and contract administration services that include, but are not limited to:

- Engagement of consulting services as needed for:
 - Preliminary design and Design Engineering services;
 - California Environmental Quality Act (CEQA) compliance and Permitting;
 - Bid and award efforts; and
 - Engineering support during construction
- Management of consultants for the above;
- Approval of progress payments for consultants;
- Recommendation as to change orders for consultants; and
- Payment of consultant invoices

During construction IEUA agrees to provide construction management and contract administration services that include, but are not limited to:

- Engagement of Construction Contract services for:
 - Construction work to implement the upgrades
- Management of contractor for the above;
- Approval of progress payments for contractor;
- Recommendation as to change orders for contractor; and
- Payment of contractor invoices

IEUA will supply all personnel and equipment required to perform the assigned services.

4. <u>WATERMASTER RESPONSIBILITIES</u>

Watermaster agrees that it and its employees and consultants will cooperate with IEUA and its contractors in the performance of services under this Task Order and will provide any necessary documentation and information in Watermaster's possession.

5. BUDGET AND COST ALLOCATION

Unless the scope of work is changed and an increase is authorized by the Parties the budget for the activities to be undertaken pursuant to this Task Order is three million five hundred thousand dollars (\$3,550,000) ("Budget"), of which \$750,000 in grant funds are available for the Project. The Parties agree that Budget less the grant funds is shared 50-percent by both parties which is consistent with the methodology described in Section 8.1(b) of the Peace II Agreement. The Budget includes IEUA capital, administrative, and overhead expenses associated with IEUA's provision of the services described in Section 3, above. The Budget shall be allocated among the Parties as shown in the table below. The Parties shall budget, pursuant to their own budget mechanism, such that each is able to expend the amounts shown in the Fiscal Years shown in the table below.

-San Sevaine Basin	Fiscal Year 2013/14	Fiscal Year 2014/15	Fiscal Year 2015/16		Total
Watermaster	-	\$475,000	\$462,500	\$462,500	\$1,400,000
IEUA	\$63,000	\$412,000	\$462,500	\$462,500	\$1,400,000
Grant Funding	\$27,000	\$220,000	\$251,500	\$251,500	\$750,000
Total	\$90,000	\$1,107,000	\$1,176,500	\$1,176,500	\$3,550,000

6. TOTAL BUDGETED COST

The Parties agree to pay their respective portion of the Budget, less the \$750,000 of available grant funding. The parties shall not be required to pay more than \$2,800,000 ("Total Budgeted Cost").

7. MAXIMUM COSTS TO WATERMASTER

The costs to be required of Watermaster under this Agreement shall be the Total Budgeted Cost that is not paid with available \$750,000 grant money, or \$1,400,000.

8. MAXIMUM COSTS TO IEUA

The costs to be required of IEUA under this Agreement shall be the Total Budgeted Cost that is not paid with available \$750,000 grant money, or \$1,400,000.

9. TERM

Work to be undertaken pursuant to this Task order shall be initiated upon the Effective Date, as described in Section 11, below. The terms of this Task Order shall remain effective until IEUA's receipt of Watermaster's share of costs expended pursuant to the Budget shown above, so that IEUA may close out the activities.

10. REIMBURSEMENT

Watermaster's reimbursement of IEUA for work performed under this Task Order shall be as provided in Article 3 of the July 24, 2014 Master Agreement.

11. EFFECTIVE DATE

This Task Order No. 8 will become effective upon execution by both Parties.

IN WITNESS WHEREOF, the Parties have executed this Agreement on the day and year and at the place first above written.

CHINO BASIN WATERMASTER

BV

PETER KAVOUNAS

General Manager

INLAND EMPRE UTILITIES AGENCY

PLIOSEPH GRINDSTAFF

General Manager

II. BUSINESS ITEMS

B. FIRST AMENDMENT TO TASK ORDER NO. 1
(2013 RMPU AMENDMENT YIELD ENHANCEMENT
PROJECTS – PLANNING, PERMITTING, AND DESIGN)



9641 San Bernardino Road, Rancho Cucamonga, Ca 91730 Tel: 909.484.3888 Fax: 909.484.3890 www.cbwm.org

PETER KAVOUNAS, P.E. General Manager

STAFF REPORT

DATE:

March 26, 2015

TO:

Board Members

SUBJECT:

First Amendment to Task Order 1 (2013 RMPU Amendment Yield Enhancement Projects

Planning, Permitting and Design)

SUMMARY

<u>Issue</u>: Inclusion of East Declez Project in the Recharge Master Plan Amendment list of projects and removal of Sierra Basin and Lower San Sevaine projects, which are no longer viable options. Task Order No. 1, under the Master Agreement with Inland Empire Utilities Agency, should be updated to reflect these changes.

<u>Recommendation:</u> Approval to add East Declez Basin project and remove Sierra Basin and Lower San Sevaine projects from the project list; and to update Task Order No. 1 to reflect the change in projects, subject to any non-substantive changes.

<u>Financial Impact:</u> There will be a reduction in the overall soft costs for the projects. Replacing East Declez, which is a lower cost than Lower San Sevaine, along with the complete removal of the Sierra Basin project would reduce the cost from \$8.2 Million to \$7.49 Million. There is no impact to the budget this fiscal year. The reduction in cost will be reflected in future years.

Future Consideration

Watermaster Board: March 26, 2015; Approval

ACTIONS:

March 12, 2015 – Appropriative Pool – Recommended to the Advisory Committee to add East Declez Basin project and remove Sierra Basin and Lower San Sevaine projects from the project list; and to update Task Order No. 1 to reflect the change in projects, subject to any non-substantive changes. Also, as part of the Motion, the Pool requested that Watermaster, JCSD, and IEUA send a letter to the property owner expressing interest in the property.

March 12, 2015 – Non-Agricultural Pool – Recommended to the Advisory Committee to add East Declez Basin project and remove Sierra Basin and Lower San Sevaine projects from the project list; and to update Task Order No. 1 to reflect the change in projects, subject to any non-substantive changes, and direct Non-Ag Pool representatives to vote at the Advisory Committee and Board meetings subject to changes which they deem appropriate.

March 12, 2015 – Agricultural Pool – Recommended to the Advisory Committee to add East Declez Basin project and remove Sierra Basin and Lower San Sevaine projects from the project list; and to update Task Order No. 1 to reflect the change in projects, subject to any non-substantive changes.

March 19, 2015 – Advisory Committee – Recommended to the Watermaster Board to add East Declez Basin project and remove Sierra Basin and Lower San Sevaine projects from the project list; and to update Task Order No. 1 to reflect the change in projects, subject to any non-substantive changes.

March 26, 2015 - Watermaster Board -

BACKGROUND

Section 6 of the 2013 Amendment to the 2010 Recharge Master Plan Update (RMPU), which was approved on November 12, 2013, listed potential projects that could increase recharge to Chino Basin. Lower San Sevaine Project (PID 17a) was chosen by the RMPU Steering Committee as one of the projects to be evaluated. In October of 2014, the Joint Projects Committee was made aware that the property that was to be acquired for the Lower San Sevaine Basin was instead sold at auction to a home developer, consequently rendering the project impossible. The Sierra Basin project was eliminated from further consideration due to the City of Fontana's uncertainty for the land's future use. In an effort to replace Lower San Sevaine and its projected 1,221 acre-feet per year storm water capture, Appropriative Pool committee member Todd Corbin suggested the East Declez Basin Project as a potential substitute.

DISCUSSION

The proposed new East Declez Basin Project-Alternative 2b (see Attachments 1 and 2) potentially provides 913 acre-feet per year of stormwater capture from the San Sevaine and Declez channels. The initial phase of the project entails the project management, environmental review, project evaluation, and design for the construction of the following new facilities:

- New basin within a 70 acre lot
- New spillway, inlet/outlet structures and gate controls
- Diversion structure within Declez Channel
- Rubber dam system within San Sevaine Channel
- Pump expansion and new piping to convey flow to the new basin

East Declez Basin Project is projected with a total capital cost of \$23.5 million.

On January 15, 2015, the Joint Projects Committee Agricultural and Non-Agricultural representatives recommended seeking approval through the Watermaster process for the addition of East DeClez Alternative 2b and to drop Lower San Sevaine and Sierra from the projects list. They also recommend that the total soft cost be adjusted to reflect the changes made to the project list. The Appropriative Pool representatives requested that in light of the potential total project cost, the proposed project be considered by the full Appropriative Committee.

An amendment to Task Order No. 1 would also be necessary. (See Attachments 3 and 4.) The purpose of Task Order No. 1 is to govern the planning, permitting and design of the Yield Enhancement Projects recommended in the 2013 Amendment to the 2010 Recharge Master Plan Update. It also governs the cost allocation among Watermaster and Inland Empire Utilities Agency for those projects. The management and cost allocation for the construction, and construction bidding for the Yield Enhancement projects will be done in separate Task Order. With Sierra and Lower San Sevaine removed and the addition of East Declez Basin project, the total projected cost would reduce from \$8 Million to \$7.49 Million. Funds originally planned to be used for Lower San Sevaine will be used towards the project development of East Declez Basin Project.

There will be no impact to the budget for Fiscal Year 2014/2105. The reduction in cost will be reflected in future years.

ATTACHMENTS

- 1. East Declez Alternate 2b
- 2. Cost opinion for Alternate 2b
- 3. Draft Amended Task Order No. 1
- 4. Task Order No. 1 (Approved August 28th, 2014)

Manuta \$ Rubber dam to divert all flows up to 100 cfs Santa Arra Age Santa Ana Ay Increased capacity in pump station to 100 cfs total Jurupa 40 cfs Camalira Dr Chaperral Pargo RP3 Connection to existing 72" storm drain SD Southridge San Sevaine Channel withorday New 54" Pipe to the East Declez Basin Canyon thest & Drop inlet diverting Declez Channel East Decleza water to East Declez Basin Philoselphia 5th Latour Ln Declez

Planned Structures for the East Declez Basin Project

Rubber Dam

Drop Inlet

Piping Infrastructure

Jurupa Force Main

____ Wineville Recycled Water Pipeline

Proposed Pipe from Wineville Basin (PID 23a)

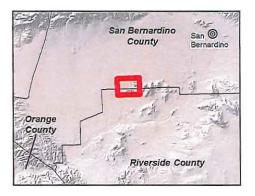
----- 54" Diversion Pipe

42" Pipe from Jurupa Basin to Existing Storm Drain

Basins

Existing

Proposed East Declez Basin

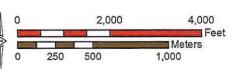


East Declez Basin Project Alternative 2b

Produced by:



Author: GAR Date: 11/19/2014 Name: EDeclez_Alt2b





AFI

Implementation of 2013 Amendment to the 2010 RMPU

ATTACHMENT 2

Cost Opinion for the East Declez Basin - Alternative 2b

	711705-114	A STATE OF THE STA		Total Cost			
Description	Quantity	Unit	Unit Cost	Full Excavation and Hauling Cost	10-Percent Excavation and Hauling Cost		
Direct Construction Costs							
1 Mobilization @ 5% Other Direct Construction Cost	1	Job	Lump Sum	\$1,454,000	\$1,454,000		
2 Spreading Basin Excavation							
Excavate & Haul Offsite	1,030,000	Cu. Yds.	\$18	\$18,715,100	\$1,871,510		
3 Diversion from Declez Channel and Basin Inlet Structure							
Drop Inlet Structure	80	Cu, Yds.	\$1,200	\$96,000	\$96,000		
Sluice Gate for 54" Pipe	54	india.	\$595	\$32,130	\$32,130		
54" RCP to Basin	2,700	Lin. Ft.	\$515	\$1,390,500	\$1,390,500		
Excavation	25,000	Cu. Yds.	\$5.60	\$140,121	\$140,121		
Replace Compacted Fill	24,000	Cu, Yds.	\$17	\$403,548	\$403,548		
Basin Inlet Structure	350	Cu. Yds.	\$1,345	\$470,806	\$470,806		
4 Basin Spillway Structure and Outlet to Declez Basin							
Concrete Spillway Structure (Accommodating up to 150 cfs)	150	Cu. Yds.	\$1,345	\$201,750	\$201,750		
Excavation for Outlet Pipe	450	Cu. Yds.	\$5.60	\$2,522	\$2,522		
Replace Compacted Fill	225	Cu. Yds.	\$16.81	\$3,783	\$3,783		
60" Dia. RCP Outlet	200	Lin. Ft.	\$673	\$134,600	\$134,600		
Gates and Controls	1	Job	\$50,000	\$50,000	\$50,000		
5 Land Acquisition Cost		1					
Land Costs	85	\$/acre	\$35,300	\$3,000,500	\$3,000,500		
6 Rubber Dam for San Sevaine Channel Diversion to Jurupa							
Rubber Dam Capturing up to 100 cfs	1	Job	\$100,000	\$100,000	\$100,000		
7 Pump expansion to 100 cfs							
60 cfs pump capacity increase	600	\$/HP	\$5,000	\$3,000,000	\$3,000,000		
8 Conveyance to Declez Channel							
42" Diameter CMLC to existing storm drain	2,800	Lin. Ft.	\$480	\$1,344,000	\$1,344,000		
Subtotal Direct Construction Costs				\$30,540,000	\$13,700,000		
Contingency > \$2 million@ 10%	1	LS	10%	\$3,054,000	\$3,054,000		
Construction Management > \$2 million@ 10%	1	LS	10%	\$3,054,000	\$3,054,000		
Total Construction Cost	, ,		8.5.05	\$36,648,000	\$19,808,000		
	1	LS	10%	\$3,665,000	\$3,665,000		
Engineering and Admin > \$2 million@ 10%	1 2	LS	10%	\$3,665,000	\$3,665,000		
Total Engineering and Administration Total Estimated Project Cost				\$40,310,000	\$23,470,000		
				\$2,622,400	\$1,527,000		
Annual Cost - 30 Years @ 5% Interest			100%	\$2,622,400	\$1,527,000		
CBWMs Share of Annual Project Cost	27/2024	1/20/200					
Annual Operations and Maintenance	913	AF	\$37	\$33,781	\$33,781		
Annual Energy Cost	14,880	kW-hr	\$0.15	\$2,232	\$2,232		
Total Operational Costs				\$36,013	\$36,013		
Total CBWMs Share of Annual Cost				\$2,658,413	\$1,563,013		
Total CBWMs Share of Annual Unit Cost				\$2,912	\$1,712		



FIRST AMENDMENT

to

TASK ORDER NO. 1

2013 RMPU AMENDMENT YIELD ENHANCEMENT PROJECTS PLANNING, PERMITTING AND DESIGN

under the

MASTER AGREEMENT REGARDING THE MANAGEMENT OF COLLABORATIVE RECHARGE PROJECTS

between

INLAND EMPIRE UTILITIES AGENCY

and

CHINO BASIN WATERMASTER

This First Amendment to Task Order No. 1 is made and entered into as of the _____ day of March, 2015 by and between the Inland Empire Utilities Agency (IEUA) and the Chino Basin Watermaster (Watermaster) (each a "Party" and collectively, the "Parties").

RECITALS

- A. Task Order No. 1 for the 2013 RMPU Amendment Yield Enhancement Projects Planning, Permitting and Design (the "Task Order") was approved by IEUA on April August 20, 2014, and by Watermaster on August 28, 2014.
- B. During the January 15, 2015 Joint Projects Committee Meeting, staff recommended the inclusion of a new project, the East Declez Project, within the Recharge Master Plan list of projects and the removal of Sierra Basin and Lower San Sevaine which are no longer viable RMPU project. The Sierra Basin was no longer an option due to the City of Fontana's desire to use the land for other purposes, while Lower San Sevaine is no longer an option due to the land where the project was to be located was sold to a home developer.
- C. IEUA and Watermaster wish to amend Task Order No. 1 to reflect these changes on the listed RMPU projects which are considered for design, decrease the total projected design cost, and to adjust the reimbursement schedule under which Watermaster provides its share of the costs to IEUA.

NOW THEREFORE IT IS AGREED TO AMEND THE TASK ORDER AS FOLLOWS:

1. Section 2 of the Task Order titled SCOPE shall be amended to read:

The activities to be undertaken pursuant to this Task Order include preliminary design, proof-of-concept analyses, completion of the CEQA process, permitting, and final design for the following 2013 RMPU Amendment Yield Enhancement Projects, as those projects are further described in the 2013 RMPU Amendment:

ID	Basin Projects
18a	CSI Storm Water Basin
23a	2013 RMPU Proposed Wineville PS to Jurupa, Expanded Jurupa PS to RP3 Basin, and 2013 Proposed RP3 Improvements
-	East Declez Basin
11	Victoria Basin
14	Turner Basin
15a	Ely Basin
2	Montclair Basins

Under this task order the following is an estimated scheduled and projected cost break down for each phase of work:

<u>Phases</u>	Start	<u>Finish</u>	Projected Cost
Project Development	07/01/14	04/15/15	\$53,547
Preliminary Design	04/16/15	08/26/16	\$1,360,328
Environmental	02/19/15	08/29/16	\$532,190
Design	08/29/16	12/29/17	\$5,169,055
Permits	08/29/16	12/29/17	\$375,380
		Total	\$7,490,500

2. Section 5 of the Task Order titled BUDGET AND COST ALLOCATION shall be amended to read:

The budget for the activities to be undertaken pursuant to this Task Order is five million four hundred sixty-nine thousand five hundred dollars (\$7,490,500) unless the scope of work is changed and an increase is authorized by the Parties ("Budget"). The Parties agree that these costs are shared consistent with the methodology described in Peace II Agreement Section 8.1(b), and that IEUA's share of the costs is based on a 50% allocation of the costs of those portions of the project for which there is a recycled water component. The Budget includes IEUA capital, administrative, and overhead expenses associated with IEUA's provision of the services described in Section 3, above. The fiscal year budget allocation is as follows:

Design - RMPU YE Design	Fiscal Year 2015/16	Fiscal Year 2016/17	Fiscal Year 2017/18	Total
Watermaster	\$569,750	\$3,100,000	\$3,570,500	\$7,240,250
IEUA	\$250,250	:-	-	\$250,250
Total	\$820,000	\$3,100,000	\$3,549,500	\$7,490,500

3. Section 6 of the Task Order titled TOTAL BUDGETED COST shall be amended to read:

The Parties agree to pay their respective portion of the total costs, and the parties shall not be required to pay more than \$7,490,500 ("Total Budgeted Cost").

Section 7 of the Task Order titled MAXIMUM COSTS TO WATERMASTER shall be amended to read:

The costs to be required of Watermaster under this Agreement shall not exceed its share of the Total Budgeted Cost, as shown in Section 5 above, or \$7,240,250.

ALL OTHER PROVISIONS SHALL REMAIN UNCHANGED.

IN WITNESS WHEREOF, the parties hereby have caused this Amendment to be entered into as of the day and year written above.

Joseph Grindstaff
General Manager

CHINO BASIN WATERMASTER:

Peter Kavounas General Manager THIS PAGE

HAS
INTENTIONALLY
BEEN LEFT
BLANK
FOR PAGINATION

MASTER AGREEMENT BETWEEN CHINO BASIN WATERMASTER AND INLAND EMPIRE UTILITIESAGENCY REGARDING THE MANAGEMENT OF COLLABORATIVE RECHARGE PROJECTS

TASK ORDER NO. 1 2013 RMPU AMENDMENT YIELD ENHANCEMENT PROJECTS – PLANNING, PERMITTING AND DESIGN

This Task Order is made and entered into as of the ______ day of August, 2014 by and between the Chino Basin Watermaster, hereinafter referred to as "Watermaster" and the Inland Empire Utilities Agency, hereinafter referred to as "IEUA" (each a "Party" and collectively, the "Parties").

In consideration of the mutual promises, covenants, and conditions as addressed in the Master Agreement dated July 24, 2014 and as specifically hereinafter set forth, the parties do hereby agree as follows:

PURPOSE

The purpose of this Task Order is to govern the planning, permitting and design of the Yield Enhancement Projects recommended in the 2013 Amendment to the 2010 Recharge Master Plan Update ("2013 RMPU Amendment"), and the cost allocations among Watermaster and IEUA for those Projects, pursuant to the Peace II Agreement. The management and cost allocation for construction of, and construction bidding for, the 2013 RMPU Amendment Yield Enhancement projects will be the subject of a separate Task Order.

SCOPE

The activities to be undertaken pursuant to this Task Order include preliminary design, proof-of-concept analyses, completion of the CEQA process, permitting, and final design for the following 2013 RMPU Amendment Yield Enhancement Projects, as those projects are further described in the 2013 RMPU Amendment:

EProject ID	Project
	MZS:Projects
18a	CSI Storm Water Basin
23a	2013 RMPU Proposed Wineville PS to Jurupa, Expanded Jurupa PS to
	RP3 Basin, and 2013 Proposed RP3 Improvements
25a	Sierra
27	Declez Basin
	MZ2 Projects
11	Victoria Basin
14	Turner Basin
1 5a	Ely Basin
17a	Lower San Sevaine Basin (2010 RMPU)
	MZ1 Projects
2	Montclair Basins

Under this task order the following is an estimated schedule and projected cost break down for each phases of the design:

Phase	Start	Finish	Projected Cost
Project Development	01/07/2014	02/18/2015	\$58,100
Preliminary Design	02/19/2015	06/30/2016	\$1,475,100
Environmental	02/19/2015	06/30/2016	\$577,100
Design	07/01/2016	12/29/2017	\$5,605,100
Permits	09/30/2016	12/29/2017	\$407,100
- Clean Company of March 2000 Co. See Lancasco Statistics at Long and Company of the Company of		Total	\$8,122,500

3. IEUA RESPONSIBILITIES

IEUA agrees to provide project management and contract administration services that include, but are not limited to:

- Engagement of consulting services as needed for:
 - Project design;
 - California Environmental Quality Act (CEQA) compliance;
 - Permitting;
- Management of consultants for the above;
- Approval of progress payments for consultants;

- Recommendation as to change orders for consultants;
- Payment of consultant invoices

IEUA will supply all personnel and equipment required to perform the assigned services.

4. WATERMASTER RESPONSIBILITIES

Watermaster agrees that it and its employees and consultants will cooperate with IEUA and its contractors in the performance of services under this Task Order and will provide any necessary documentation and information in Watermaster's possession.

5. BUDGET AND COST ALLOCATION

The budget for the activities to be undertaken pursuant to this Task Order is seven million eight hundred seventy-two thousand two hundred fifty dollars (\$7,872,250) unless the scope of work is changed and an increase is authorized by the Parties ("Budget"). The Parties agree that these costs are shared consistent with the methodology described in Peace II Agreement Section 8.1(b), and that IEUA's share of the costs is based on a 50% allocation of the costs of those portions of the project for which there is a recycled water component. The Budget includes IEUA capital, administrative, and overhead expenses associated with IEUA's provision of the services described in Section 3, above. The fiscal year budget allocation is as follows:

Design - RMPU YF Design	Fiscal Year 2014/15	Fiscal Year 2015/16	Fiscal Year 2016/17	Fiscal Year 2017/18	Total
Watermaster	-	\$1,800,000	\$3,500,000	\$2,572,250	\$7,872,250
IEUA	\$250,250	-	-	-	\$250,250
Total	\$250,250	\$1,800,000	\$3,500,000	\$2,572,250	\$8,122,500

TOTAL BUDGETED COST

The Parties agree to pay their respective portion of the total costs, and the parties shall not be required to pay more than \$8,122,500 ("Total Budgeted Cost").

7. MAXIMUM COSTS TO WATERMASTER

The costs to be required of Watermaster under this Agreement shall not exceed its share of the Total Budgeted Cost, as shown in Section 5 above, or \$7,872,250.

8. MAXIMUM COSTS TO IEUA

The costs to be required of IEUA under this Agreement shall not exceed its share of the Total Budgeted Cost, as shown in Section 5 above, or \$250,250.

9. TERM

Work to be undertaken pursuant to this Task order shall be initiated upon the Effective Date, as described in Section 11, below. The terms of this Task Order shall remain effective until IEUA's receipt of Watermaster's share of costs expended pursuant to the Budget shown above, so that IEUA may close out the activities.

10. REIMBURSEMENT

Watermaster's reimbursement of IEUA for work performed under this Task Order shall be as provided in Article 3 of the July 24, 2014 Master Agreement.

11. EFFECTIVE DATE

This Task Order No. 1 will become effective upon execution by both Parties.

IN WITNESS WHEREOF, the Parties have executed this Agreement on the day and year and at the place first above written.

CHINO BASIN WATERMASTER

By

PETER KAVOUNAS General Manager

INLAND EMPIRE UTILITIES AGENCY

JOSEPH GRINDSTAFF

GeneralManager

CHINO BASIN WATERMASTER

IV. <u>INFORMATION</u>

1. CASH DISBURSEMENTS FOR FEBRUARY 2015

	Туре	Date	Num	Name	Memo	Account	Paid Amount
	Bill Pmt -Check	02/09/2015	18397	APPLIED COMPUTER TECHNOLOGIES	2559	1012 · Bank of America Gen'l Ckg	
	Bill	01/30/2015	2559		Database Consulting - January 2015	6052.2 · Applied Computer Technol	4,044.40
TOTA	L						4,044.40
	Bill Pmt -Check	02/09/2015	18398	ARROWHEAD MOUNTAIN SPRING WATER	0023230253	1012 · Bank of America Gen'l Ckg	
	Bill	01/28/2015	0023230253		Office Water Bottle - January 2015	6031.7 · Other Office Supplies	95.71
TOTAL	L						95.71
	Bill Pmt -Check	02/09/2015	18399	CARPET CARE CONNECTION		1012 · Bank of America Gen'i Ckg	
	Bill	02/02/2015			Clean carpets in office on Saturday, Feb. 14th	6024 - Building Repair & Maintenance	659.70
TOTA	L						659.70
	Bill Pmt -Check	02/09/2015	18400	CHARTER COMMUNICATIONS	8245100651455350	1012 - Bank of America Gen'l Ckg	
	Bill	02/02/2015	8245100651455350		8245100651455350	6053 · Internet Expense	44.99
TOTA	L						44.99
P <u>1</u>	Bill Pmt -Check	02/09/2015	18401	NUVOTERA	N27688	1012 · Bank of America Gen'l Ckg	
0	Biil	02/02/2015	N27688		Semi annual billing February - July 2015	6054 - Computer Software	216.00
AFOT	L						216.00
	Bill Pmt -Check	02/09/2015	18402	OFFICE PRIDE	333340	1012 - Bank of America Gen'l Ckg	
	Bill	02/01/2015	333340		Janitorial Services - 333340	6024 · Building Repair & Maintenance	988,32
TOTA	L						988.32
	Bill Pmt -Check	02/09/2015	18403	PARK PLACE COMPUTER SOLUTIONS, INC.	495	4040 - Book of Amorico Confl Clea	
	Bill	01/31/2015	495	PARK PLACE COMPUTER SOLUTIONS, INC.	IT Consulting Services - January 2015	1012 · Bank of America Gen'l Ckg 6052.1 · Park Place Comp Solutn	3,375.00
TOTA		07/01/2010	400		To observation of the control of the	ooz. 1 Tark Hade domp domail	3,375.00
	Bill Pmt -Check	02/09/2015	18404	PREMIERE GLOBAL SERVICES	17906046	1012 · Bank of America Gen'l Ckg	
	Bill	01/31/2015	17906046		WM Coordination call on 12/29	6909.1 · OBMP Meetings	4.69
					Appropriative Pool Safe Yield call on 1/05	8312 · Meeting Expenses	12.24
					Non-Ag Pool call on 01/08	8512 · Meeting Expense	38,24
					Safe Yield meeting call on 01/09	6909.1 - OBMP Meetings	4.06
					Safe Yield meeting call on 01/09	6909.1 · OBMP Meetings	99.75
					WM Coordination call on 01/12	6909.1 · OBMP Meetings	30,68
					Special confidential call on 01/14	6312 · Meeting Expenses	28.73 116.41
					Special Board Meeting call on 01/15 Board agenda prep call on 01/15	6312 · Meeting Expenses 6312 · Meeting Expenses	4.06
					Doard agenda prep can on o mo	0012 Meething Exhauses	4,00

	Туре	Date	Num	Name	Memo_	Account	Paid Amount
					Court hearing call on 01/16	6909.1 · OBMP Meetings	5,47
					WM Coordination call on 01/19	6909.1 - OBMP Meetings	31.91
					Pool agendas prep call on 01/22	8312 · Meeting Expenses	29,94
					Pool agendas prep call on 01/22	8412 · Meeting Expenses	29.94
					Pool agendas prep call on 01/22	8512 · Meeting Expense	29.94
					WM Coordination call on 01/26	6909.1 - OBMP Meetings	25.24
					General - fee	6022 · Telephone	49.00
					Confidential - fee	6022 · Telephone	49.00
					Service fees	6022 - Telephone	13.89
ATOTA	L						603,19
	Bill Pmt -Check	02/09/2015	18405	PRINTING RESOURCES	61812	1012 · Валк of America Gen'l Ckg	
	Bill	01/28/2015	61812		Nameplate - Bowman, Leon, Poulsen	6031.7 · Other Office Supplies	92.02
TOTA	l.						92.02
	Bill Pmt -Check	02/09/2015	18406	STAPLES BUSINESS ADVANTAGE	8032900509	4042 Ponk of America Carll Clea	
	Bill	02/03/2015	8032900509	STAFLES BOSINESS ADVANTAGE	Miscellaneous office supplies	1012 · Bank of America Gen'l Ckg 6031.7 · Other Office Supplies	54.18
	OIII	01/1//2015	5002900003		Toner	6031.7 • Other Office Supplies	62.83
т <u>от</u> А	t				Tones	5051.7 Other Office Supplies	117.01
ý 03	i.						117.01
ω	Bill Pmt -Check	02/09/2015	18407	STATE COMPENSATION INSURANCE FUND	1970970-14	1012 - Bank of America Gen'l Ckg	
	Bill	02/02/2015	1970970-14		Premium ол account 1/26/15-2/26/15	60183 · Worker's Comp Insurance	724.75
TOTA	.L					·	724.75
	Bill Pmt -Check	02/09/2015	18408	VERIZON		1012 · Bank of America Gen'l Ckg	,
	Bill	01/20/2015	012519128144592510		012519128144592510	6022 · Telephone	141,47
	Bill	01/28/2015	012561121521714508		012561121521714508	7405 · PE4-Other Expense	190,30
TOTA	.L					·	331.77
	Bill Pmt -Check	02/09/2015	18409	VISION SERVICE PLAN	00-101789-0001	1012 · Bank of America Gen'l Ckg	
	Bill	01/29/2015	001017890001		Vision Insurance - February 2015	60182.2 - Dental & Vision Ins	99,02
TOTA	.L						99.02
	Bill Pmt -Check	02/06/2015	ACH-020615	PUBLIC EMPLOYEES' RETIREMENT SYSTEM	Payor #3493	1012 · Bank of America Gen'l Ckg	
	General Journal	01/31/2015	02/06/2015	PUBLIC EMPLOYEES' RETIREMENT SYSTEM	CalPERS Retirement for 01/18/15-01/31/15	2000 · Accounts Payable	8,018.23
TOTA	L						8,018.23
	Bill Pmt -Check	02/09/2015	ACH-020915	PUBLIC EMPLOYEES' RETIREMENT SYSTEM	Payor #3493	1012 · Bank of America Gen'i Ckg	
	General Journal	01/17/2015	02/09/2015	PUBLIC EMPLOYEES' RETIREMENT SYSTEM	CalPERS Retirement for 01/04/15-01/17/15	2000 · Accounts Payable	8,018.23
TOTA	, L						8,018.23

	Туре	Date	Num	Name	Memo	Account	Paid Amount
	General Journal	02/14/2015	02/14/2015	Payroll and Taxes for 02/01/15-02/14/15	Payroll and Taxes for 02/01/15-02/14/15	1012 · Bank of America Gen'l Ckg	
					Direct Deposits for 02/01/15-02/14/15	1012 · Bank of America Gen'l Ckg	22,562.26
					Employee Garnishments for 02/01/15-02/14/15	1012 · Валк of America Gen'i Скg	125.76
					Payroll and Taxes for 02/01/15-02/14/15	1012 · Bank of America Gen'l Ckg	8,609.49
					Payroll Checks for 02/01/15-02/14/15	1012 · Bank of America Gen'i Ckg	1,192.91
				ICMA-RC	457 Employee Deductions for 02/01/15-02/14/15	1012 · Bank of America Gen'l Ckg	3,425.07
				ICMA-RC	401(a) Employee Deductions for 02/01/15-02/14/1	5 1012 · Bank of America Gen'l Ckg	1,106.05
TOTA	L						37,021.54
	Bill Pmt -Check	02/17/2015	18410	MONTE VISTA WATER DIST		1012 · Bank of America Gen'! Ckg	
	Bill	01/15/2015	1/15 Advisory Comm		1/15/15 Advisory Committee Meeting	6311 · Board Member Compensation	125.00
	Bill	01/22/2015	1/22 Board Mtg		1/22/15 Boarrd Meeting	6311 · Board Member Compensation	125.00
	Bill	01/29/2015	1/29 Special Bd Mtg		1/29/15 Special Board Meeting	6311 · Board Member Compensation	125.00
TOTA	L_						375.00
	Bill Pmt -Check	02/17/2015	18411	ACWA JOINT POWERS INSURANCE AUTHORIT	7 0334998	1012 · Bank of America Gen'l Ckg	
	Bill	02/10/2015	0334998		Prepayment - March 2015	1409 · Prepaid Life, BAD&D & LTD	125.31
					February 2015	60191 · Life & Disab.Ins Benefits	127.10
<u>†</u> 304							252.41
-	Bill Pmt -Check	02/17/2015	18412	BOWCOCK, ROBERT		1012 · Bank of America Gen'l Ckg	
	Bill	01/15/2015	1/15 Special Bd Mtg		1/15/15 Special Board Meeting	6311 - Board Member Compensation	125.00
	Bill	01/27/2015	1/27 Admin Mtg		1/27/15 Administrative Meeting	6311 · Board Member Compensation	125.00
	Bill	01/29/2015	1/29 Special Bd Mtg		1/29/15 Special Board Meeting	6311 · Board Member Compensation	125.00
TOTA	,L						375.00
	Bill Pmt -Check	02/17/2015	18413	BOWMAN, JIM		1012 · Bank of America Gen'l Ckg	
	Bill	01/22/2015	1/22 Board Mtg		1/22/15 Board Meeting	6311 - Board Member Compensation	125.00
	Bill	01/29/2015	1/29 Special Bd Mtg		1/29/15 Special Board Meeting	6311 · Board Member Compensation	125.00
TOTA	L.						250,00
	Bill Pmt -Check	02/17/2015	18414	CORELOGIC INFORMATION SOLUTIONS	81400647	1012 · Bank of America Gen'l Ckg	
	Bill	01/31/2015	81400647		81400647	7103.7 · Grdwtr Qual-Computer Svc	62.50
					81400647	7101.4 - Prod Monitor-Computer	62.50
TOTA	AL.						125.00
	Bill Pmt -Check	02/17/2015	18415	COSTCO WHOLESALE	7003-7309-1000-2744	1012 · Bank of America Gen'l Ckg	
	Bill	01/31/2015	7003730910002744		Miscellaneous office supplies	6031.7 · Other Office Supplies	263.49
TOTA	AL						263.49

	Туре	Date	Num	Name	Memo	Account	Paid Amount
	Bill Pmt -Check	02/17/2015	18416	DE BOOM, NATHAN		1012 · Bank of America Gen'l Ckg	
	Bill	01/08/2015	1/08 Ag Pool Mtg		1/08/15 Ag Pool Meeting	8411 · Compensation	25.00
					Ag Pool Member Compensation	8470 · Ag Meeting Attend -Special	100.00
	Bill	01/20/2015	1/20 Special Ag Mtg		1/20/15 Special Ag Pool Meeting	8411 · Compensation	25.00
					Ag Pool Member Compensation	8470 - Ag Meeting Attend -Special	100.00
TOTA	L						250.00
	Bill Pmt -Check	02/17/2015	18417	DE HAAN, HENRY		1012 · Bank of America Gen'i Ckg	
	Bill	01/22/2015	1/20 Special Ag Mtg		1/20/15 Special Ag Pool Meeting	8411 - Compensation	25.00
					Ag Pool Member Compensation	8470 · Ag Meeting Attend -Special	100.00
TOTA	L						125.00
	Bill Pmt -Check	02/17/2015	18418	DURRINGTON, GLEN		1012 · Bank of America Gen'l Ckg	
	Bill	01/08/2015	1/08 Ag Pool Mtg		1/08/15 Ag Pool Meeting	8411 · Compensation	25.00
					Ag Pool Member Compensation	8470 · Ag Meeting Attend -Special	100.00
	Bill	01/20/2015	1/20 Special Ag Mtg		1/20/15 Special Ag Pool Meeting	8411 · Compensation	25.00
					Ag Pool Member Compensation	8470 · Ag Meeting Attend -Special	100.00
TOTA	L						250.00
0	Bill Pmt -Check	02/17/2015	18419	EGOSCUE LAW GROUP	10862	1012 · Bank of America Gen'l Ckg	
G	Bill	01/31/2015	10862		Ag Pool Legal Services - January 2015	8467 · Ag Legal & Technical Services	21,650.00
TOTA	L						21,650.00
	Bill Pmt -Check	02/17/2015	18420	ELIE, STEVEN		1012 · Bank of America Gen'l Ckg	
	Bill	01/09/2015	1/09 SY Recalc		1/09/15 Safe Yield Recalculation/Reset Mtg	6311 · Board Member Compensation	125.00
	Bill	01/15/2015	1/15 Special Bd Mtg		1/15/15 Special Board Meeting	6311 · Board Member Compensation	125.00
	Bill	01/21/2015	1/21 Bd Mtg Prep		1/21/15 Board Meeting Prep	6311 · Board Member Compensation	125.00
	Bill	01/22/2015	1/22 Board Mtg		1/22/15 Board Meeting	6311 · Board Member Compensation	125.00
	Bill	01/29/2015	1/29 Special Bd Mtg		1/29/15 Special Board Meeting	6311 · Board Member Compensation	125.00
TOTA	AL .						625.00
	Bill Pmt -Check	02/17/2015	18421	FEENSTRA, BOB		1012 · Bank of America Gen'l Ckg	
	Bill	01/08/2015	1/08 Ag Pool Mtg		Ag Pool Member Compensation	8411 · Compensation	25.00
					1/08/15 Ag Pool Meeting	8470 · Ag Meeting Attend -Special	100.00
	Bill	01/15/2015	1/15 Advisory Comm		Ag Pool Member Compensation	8411 · Compensation	25.00
					1/15/15 Advisory Committee Meeting	8470 · Ag Meeting Attend -Special	100.00
	Bill	01/20/2015	1/20 Special Ag Mtg		Ag Pool Member Compensation	8411 · Compensation	25,00
					1/20/15 Special Ag Pool Meeting	8470 · Ag Meeting AttendSpecial	100.00
	Bill	01/22/2015	1/22 Board Mtg		Ag Pool Member Compensation	8411 · Compensation	25.00
					1/22/15 Board Meeting	8470 · Ag Meeting Attend -Special	100.00

	Туре	Date	Num	Name	Memo	Account	Paid Amount
	Bill	01/23/2015	1/23 Ag Mtg		Ag Pool Member Compensation	8411 - Compensation	25.00
					1/23/15 Ag Meeting with Appro Pool	8470 · Ag Meeting Attend -Special	100.00
TOTAL	L						625.00
	Bill Pmt -Check	02/17/2015	18422	HALL, PETE*		1012 · Bank of America Gen'l Ckg	
	Bill	01/08/2015	1/08 Appro Pool Mtg	a action and a trace and	1/08/15 Appropriative Pool Meeting	8411 · Compensation	25.00
	5	0 1700/2010	1120149610100111119		Ag Pool Member Compensation	8470 · Ag Meeting Attend -Special	100.00
	Bill	01/08/2015	1/08 Ag Pool Mtg		1/08/15 Ag Pool Meeting	8411 · Compensation	25.00
					Ag Pool Member Compensation	8470 - Ag Meeting Attend -Special	100.00
	Bill	01/09/2015	1/09 SY Recalc Mtg		1/09/15 Safe Yield Recalculation/Reset Mtg.	8411 · Compensation	25.00
			_		Ag Pool Member Compensation	8470 · Ag Meeting Attend -Special	100.00
	Bill	01/15/2015	1/15 Joint Projects		1/15/15 Joint IEUA/CBWM Projects Update Mtg.	8411 · Compensation	25.00
			-		Ag Pool Member Compensation	8470 · Ag Meeting Attend -Special	100.00
	Bill	01/15/2015	1/15 Advisory Comm		1/15/15 Advisory Committee Meeting	8411 · Compensation	25.00
					Ag Pool Member Compensation	8470 · Ag Meeting Attend -Special	100.00
	Bill	01/20/2015	1/20 Special Ag Mtg		1/20/15 Special Ag Pool Meeting	8411 · Compensation	25.00
					Ag Pool Member Compensation	8470 · Ag Meeting Attend -Special	100.00
	Bill	01/22/2015	1/22 Board Mtg		1/22/15 Board Meeting	8411 - Compensation	25.00
그					Ag Pool Member Compensation	8470 - Ag Meeting Attend -Special	100.00
T O A	L						875.00
	Bill Pmt -Check	02/17/2015	18423	HOGAN LOVELLS	285198	1012 · Bank of America Gen'l Ckg	
	Bili	01/31/2015	2875198		Non-Ag Pool Legal Services - December 2014	8567 · Non-Ag Legal Service	3,480.51
TOTA	L						3,480.51
	Bill Pmt -Check	02/17/2015	18424	HUITSING, JOHN		1012 · Bank of America Gen'l Ckg	
	Bill	01/08/2015	1/08 Ag Pool Mtg		1/08/15 Ag Pool Meeting	8411 · Compensation	25.00
					Ag Pool Member Compensation	8470 · Ag Meeting Attend -Special	100.00
	Bill	01/20/2015	1/20 Special Ag Mtg		1/20/15 Special Ag Pool Meeting	8411 · Compensation	25.00
					Ag Pool Member Compensation	8470 - Ag Meeting Attend -Special	100.00
TOTA	L						250.00
	Bill Pmt -Check	02/17/2015	1842 5	JESKE, KEN	Board Member Compensation	1012 · Bank of America Gen'l Ckg	
	Bill	01/22/2015	1/22 Board Mtg		1/22/15 Board Meeting	6311 - Board Member Compensation	125.00
TOTA	L					#	125.00
	Bill Pmt -Check	02/17/2015	18426	KOOPMAN, GENE		1012 ⋅ Bank of America Gen'i Ckg	
	Bill	01/08/2015	1/08 Ag Pool Mtg		1/08/15 Ag Pool Meeting	8411 · Compensation	25.00
					Ag Pool Member Meeting Compensation	8470 · Ag Meeting Attend -Special	100.00
	Bill	01/20/2015	1/20 Special Ag Mtg		1/20/15 Special Ag Pool Mtg	8411 · Compensation	25.00

	Type	Date	Num	Name	Memo	Account	Paid Amount
					Ag Pool Member Meeting Compensation	8470 · Ag Meeting Attend -Special	100.00
TOTAL	-						250.00
	Bill Pmt -Check	02/17/2015	18427	кини, вов		1012 · Bank of America Gen'i Ckg	
	Bill	01/08/2015	1/08 Appro Pool	Kom, bob	1/08/15 Appropriative Pool Meeting	6311 · Board Member Compensation	125.00
	Bill	01/05/2015	1/15 Special Bd Mtg		1/15/15 Special Board Meeting	6311 - Board Member Compensation	125.00
	Bill	01/22/2015	1/22 Board Mtg		1/22/15 Board Meeting	6311 · Board Member Compensation	125.00
	Bill	01/29/2015	1/29 Special Bd Mtg		1/29/15 Special Board Meeting	6311 · Board Member Compensation	125.00
TOTAL							500,00
101712	_						000.00
	Bill Pmt -Check	02/17/2015	18428	LEON, PAUL		1012 · Bank of America Gen'l Ckg	
	Bill	01/15/2015	1/15 Special Bd Mtg		1/15/15 Special Board Meeting	6311 · Board Member Compensation	125.00
TOTAL	L						125.00
	Bill Pmt -Check	02/17/2015	18429	PAYCHEX	2015012900	1012 · Bank of America Gen'i Ckg	
	Bill	01/31/2015	2015012900	CATORIEA	January 2015	6012 · Payroll Services	408.88
TOTAL		01/01/2010	2010012000		candary 2010	oo iz i ayion oo waqo	408.88
, 0 , , ,	_						400.00
	Bill Pmt -Check	02/17/2015	18430	PIERSON, JEFFREY		1012 ⋅ Bank of America Gen'l Ckg	
107	Bill	01/08/2015	1/08 Ag Pool Mtg		Ag Pool Member Compensation	8411 · Compensation	25.00
7					1/08/15 Ag Pool Meeting	8470 · Ag Meeting Attend Special	100.00
	Bill	01/15/2015	1/15 Joint Mtg		Ag Pool Member Compensation	8411 · Compensation	25.00
					1/15/15 Joint IEUA/CBWM Projects Update Mtg.	8470 · Ag Meeting Attend -Special	100.00
	Bill	01/15/2015	1/15 Advisory Comm		Ag Pool Member Compensation	8411 · Compensation	25.00
					1/15/15 Advisory Committee Meeting	8470 - Ag Meeting Attend -Special	100.00
	Bill	01/15/2015	1/15 Special Bd Mtg		Ag Pool Member Compensation	8411 - Compensation	25.00
					1/15/15 Special Board Meeting	8470 · Ag Meeting Attend -Special	100.00
	Bill	01/20/2015	1/20 Special Ag Mtg		Ag Pool Member Compensation	8411 · Compensation	25.00
					1/20/15 Special Ag Pool Mtg	8470 · Ag Meeting Attend -Special	100.00
	Bill	01/22/2015	1/22 Board Mtg		Ag Pool Member Compensation	8411 · Compensation	25.00
					1/22/15 Board Meeting	8470 · Ag Meeting Attend -Special	100.00
	Bill	01/29/2015	1/29 Special Bd Mtg		Ag Pool Member Compensation	8411 - Compensation	25.00
					1/29/15 Special Board Meeting	8470 · Ag Meeting Attend Special	100.00
TOTA	L						875.00
	Bill Pmt -Check	02/17/2015	18431	RODRIGUEZ, ARNOLD		1012 ⋅ Bank of America Gen'l Ckg	
	Bill	01/08/2015	1/08 Appro Pool Mtg		1/08/15 Appropriative Pool Meeting	6311 - Board Member Compensation	125.00
	Bill	01/15/2015	1/15 Special Bd Mtg		1/15/15 Special Board Meeting	6311 - Board Member Compensation	125,00
	Bill	01/19/2015	1/19 Admin Mtg		1/19/15 Administrative Meeting	6311 - Board Member Compensation	125.00
	Bill	01/22/2015	1/22 Spec Appro Pool		1/22/15 Special Appropriative Pool Meeting	6311 · Board Member Compensation	125.00

	Туре	Date	Num	Name	Memo	Account	Paid Amount
	Bill	01/29/2015	1/29 Special Bd Mtg		1/29/15 Special Board Meeting	6311 · Board Member Compensation	125.00
TOTAL	-						625,00
				ATTEN TO BUOMITOO ADVIANTAGE			
	Bill Pmt -Check	02/17/2015	18432	STAPLES BUSINESS ADVANTAGE		1012 · Bank of America Gen'l Ckg	
	Bill	01/31/2015	8032989425		Miscellaneous office supplies	6031.7 - Other Office Supplies	21,03
	Bill	01/31/2015	8033100217		Miscellaneous office supplies	6031.7 · Other Office Supplies	298.71
					Toner	6031.7 · Other Office Supplies	760.26
					Toner-Printheads	6031.7 · Other Office Supplies	160.36
TOTAL	-						1,240.36
	Bill Pmt -Check	02/17/2015	18433	UNION 76	7076-2245-3035-5049	1012 · Bank of America Gen'i Ckg	
	Bill	01/31/2015	7076224530355049		Fuel - January 2015	6175 · Vehicle Fuel	267.58
TOTAL	L						267.58
	DW Dw Colored	A0147/0040	40.40.4	VANDEN VIEW CLOSEREY	2011	dada D. J. Shurada G. H.Ol	
	Bill Pmt -Check	02/17/2015	18434	VANDEN HEUVEL, GEOFFREY	6311	1012 · Bank of America Gen'l Ckg	
	Bill	01/15/2015	1/15 Special Bd Mtg		1/15/15 Special Board Meeting	6311 · Board Member Compensation	125.00
	Bill	01/20/2015	1/20 Special Ag Mtg		1/20/15 Special Ag Pool Meeting	6311 · Board Member Compensation	125.00
_	Bill	01/22/2015	1/22 Board Mtg		1/22/15 Board Meeting	6311 · Board Member Compensation	125,00
P 1 (5) A	Bill L	01/29/2015	1/29 Special Bd Mtg		1/29/15 Special Board Meeting	6311 · Board Member Compensation	125.00 500.00
-	Bill Pmt -Check	02/17/2015	18435	VANDEN HEUVEL, ROB		1012 · Bank of America Gen'l Ckg	
	Bill	01/08/2015	1/08 Ag Pool Mtg	·	1/08/15 Ag Pool Meeting	8411 · Compensation	25.00
					Ag Pool Member Compensation	8470 · Ag Meeting Attend -Special	100,00
	Bill	01/20/2015	1/20 Special Ag Mtg		1/20/15 Special Ag Pool Meeting	8411 · Compensation	25.00
			.		Ag Pool Member Compensation	8470 - Ag Meeting Attend -Special	100.00
TOTA	L.						250.00
	Bill Pmt -Check	02/17/2015	18436	WESTERN DENTAL SERVICES, INC.	11882	1012 · Bank of America Gen'l Ckg	
	Bill	02/10/2015	11882		Dental Insurance - February 2015	60182.2 · Dental & Vision Ins	15.00
TOTA	L						15.00
	Bill Pmt -Check	02/17/2015	18437	WESTERN MUNICIPAL WATER DISTRICT		1012 · Bank of America Gen'l Ckg	
	Biil	01/15/2015	1/15 Special Bd Mtg		1/15/15 Special Board Meeting - Don Galleano	6311 - Board Member Compensation	125.00
	Bill	01/22/2015	1/22 Board Mtg		1/22/15 Board Meeting - Don Galleano	6311 · Board Member Compensation	125.00
TOTA	L						250.00
	Bill Pmt -Check	02/23/2015	18438	BANK OF AMERICA	XXXX-XXXX-XXXX-9341	1012 · Bank of America Gen'l Ckg	
	Bill	02/23/2015	XXXX-XXXX-XXXX-9341	DARK OF AMERICA	Extra coffee maker for office	6031.7 · Other Office Supplies	34,30
	IIIQ	01/31/2015	^^^^-^^^^-		Coffee filters for office	6031.7 · Other Office Supplies	34,30 5,99
					Confee litters for office	6051.7 · Other Office Supplies	5,99

_	Туре	Date	Num	Name	Memo	Account	Paid Amount
_	_		, , , , , ,		Sreen protector for Assist GM phone	6031.7 · Other Office Supplies	19.95
					Extra insulated airpots for office	6031.7 · Other Office Supplies	93.48
					1099-MISC forms and envelopes	6031.7 · Other Office Supplies	68.01
					Quickbooks upgrade and support	6054 · Computer Software	1,695.50
					Software to search for corporate EIN numbers	6054 · Computer Software	89.99
					Uniforms for field and office staff	6154 · Uniforms	286,25
					Blank notecards for office	6031.7 · Other Office Supplies	107.98
					Book-Secrets from Dynamic Executive Assistants	6031.7 · Other Office Supplies	21.54
					Janitorial supplies for office	6031.7 - Other Office Supplies	29,99
					Supplies-01/07 Dr. Mathis/WE INC/CBWM mtg.	6141.3 · Admin Meetings	189.80
					Supplies for Ag Pool prep meeting	8412 · Meeting Expenses	70.11
					Supplies-01/09/15 SY meeting @ Frontier Project	6909.1 · OBMP Meetings	136,08
					Fastrack replenishment	6174 · Public Transportation	30.00
					PK meeting w/B. Mortavcazi	6909.1 · OBMP Meetings	37.91
					Book - Dividing the Waters: Governing Groundwate	e 6031,7 · Other Office Supplies	503.99
					PK meeting w/Civic Spark	6909.1 · OBMP Meetings	42.68
					Purchase flowers for B. Ruiz baby	6141.1 · Meeting Supplies	77.95
					PK meeting w/R. Hoerning	8312 · Meeting Expenses	28,94
70					PK flight to Sacramento	6191 · Conferences - General	326.20
10					PK flight to Sacramento early bird check in	6191 · Conferences - General	25.00
9					PK meeting w/Bob Bowcock	6312 - Meeting Expenses	27.89
					Registration-PK attend 2015 AGWA-AGWT Conf.	6193.2 · Conference - Registration Fee	610.00
					Supplies for Appropriative Pool Special Meeting	8312 - Meeting Expenses	70.05
					Travel expense - taxi for PK	6191 · Conferences - General	46.70
					Travel expense - shuttle for PK	6191 · Conferences ~ General	17.00
					Registration-PK-attend ACWA Spring Conference	6193.2 · Conference - Registration Fee	695,00
					Travel expense - PK parking at airport	6191 · Conferences - General	31.00
					Registration-Truong-attend Admin Assistants Conf	. 6192 · Training & Seminars	199.00
					Handbook for A, Truong for above conference	6192 · Training & Seminars	33.90
TOTAL							5,652.18
E	Bill Pmt -Check	02/23/2015	18439	CALPERS	1394905143	1012 · Bank of America Gen'i Ckg	
E	Bill	02/18/2015	1394905143		Medical Insurance - March 2015	60182.1 · Medical Insurance	7,598.11
TOTAL							7,598.11
E	Bill Pmt -Check	02/23/2015	18440	CUCAMONGA VALLEY WATER DISTRICT	Lease due March 1, 2015	1012 · Bank of America Gen'l Ckg	
Đ	Bill	02/13/2015			Lease due March 1, 2015	1422 · Prepaid Rent	6,283.20
TOTAL							6,283.20
							. ,
I	Bill Pmt -Check	02/23/2015	18441	LEGAL SHIELD	0111802	1012 · Bank of America Gen'i Ckg	

	Туре	Date	Num	Name	Memo	Account	Paid Amount
	Bill	02/18/2015	0111802		Employee deductions - February 2015	60194 · Other Employee Insurance	51.80
TOTA	L						51.80
	Bill Pmt -Check	02/23/2015	18442	STANDARD INSURANCE CO.	Policy # 00-649299-0009	1012 · Bank of America Gen'l Ckg	
	Bill	02/18/2015	006492990009		Policy # 00-649299-0009	60191 · Life & Disab,Ins Benefits	707.74
TOTA	L						707.74
	Bill Pmt -Check	02/23/2015	18443	STAULA, MARY L	Retiree Medical	1012 · Bank of America Gen'l Ckg	
	Bill	02/28/2015				60182.4 · Retiree Medical	25.76
TOTA	L.						25.76
~~~	Bill Pmt -Check	02/23/2015	18 <del>444</del>	TW TELECOM	VOID: 06823737	1012 · Bank of America Gen'l Ckg	0.00
TOTA	L						
	Bill Pmt -Check	02/23/2015	18445	VERIZON WIRELESS	9740016947	1012 ⋅ Bank of America Gen'l Ckg	
	Bill	02/18/2015	9740016947	VERTICAL VIII.LELOO	Monthly service	6022 · Telephone	296,59
TOTA		02/10/2010	3740010347		Monthly 36, vice	ODZZ Telephone	296.59
1017	<b>-</b>						290.59
7	Bill Pmt -Check	02/23/2015	18446	WILDERMUTH ENVIRONMENTAL INC		1012 · Bank of America Gen'i Ckg	
_	Bill	01/31/2015	2015000		2015000	6906.31 · OBMP-Pool, Adv. Board Mtgs	4,103.95
0	Bill	01/31/2015	2015001		2015001	6906.32 · OBMP-Other General Meetings	1,746.17
	Bill	01/31/2015	2015002		2015002	6906.71 · OBMP-Data ReqCBWM Staff	2,577.50
	Bill	01/31/2015	2015003		2015003	6906 · OBMP Engineering Services	6,566.50
	Biil	01/31/2015	2015004		2015004	6906.73 · OBMP-Safe Yield Recalculation	7,497.15
	Bill	01/31/2015	2015005		2015005	6906.21 · State of the Basin Report	12,481.00
	Bill	01/31/2015	2015006		2015006	7103.3 · Grdwtr Qual-Engineering	4,823.75
	Bill	01/31/2015	2015007		2015007	7104.3 · Grdwtr Level-Engineering	15,647.15
	Bill	01/31/2015	2015008		2015008	7107.61 · Grd Level-Chino Hills ASR	2,557.50
	Bill	01/31/2015	2015009		Neva Ridge	7107.3 · Grd Level-SAR Imagery	20,000.00
	Bill	01/31/2015	2015010		2015010	7107.2 · Grd Level-Engineering	4,179.15
	Bill	01/31/2015	2015011		2015011	7108.3 · Hydraulic Control-Engineering	556.25
	Bill	01/31/2015	2015012		2015012	7108.3 · Hydraulic Control-Engineering	978.55
	Bill	01/31/2015	2015013		2015013	7108.3 · Hydraulic Control-Engineering	2,701.25
	Bill	01/31/2015	2015014		2015014	7108,7 · Hydraulic Control - Prado Basin	18,772.56
	Bill	01/31/2015	2015015		2015015	7202.2 · Engineering Svc	7,897.61
	Bill	01/31/2015	2015016		2015016	7402 · PE4-Engineering	7,013.75
	Bill	01/31/2015	2015017		2015017	7502 · PE6&7-Engineering	2,298.75
	Biil	01/31/2015	2015018		2015018	7108.7 · Hydraulic Control - Prado Basin	1,775.00
ATOT	.L						124,173.54

Туре	Date	Num	Name	Memo	Account	Paid Amount
Bill Pmt -Check	02/24/2015	18447	TW TELECOM	06823737	1012 · Bank of America Gen'l Ckg	
Bill	02/18/2015	06823737		2/10/15~3/09/15	6053 · Internet Expense	1,042.86
TOTAL						1,042.86
Bill Pmt -Check	02/25/2015	18448	BROWNSTEIN HYATT FARBER SCHRECK		1012 · Bank of America Gen'l Ckg	
Bill	01/31/2015	592735		Alvarez-CalPERS	6073 · BHFS Legal - Personnel Matters	19,473.81
Bill	01/31/2015	592736		592736	6907.36 · Santa Ana River Habitat	2,040.00
Bill	01/31/2015	592737		592737	6275 · BHFS Legal - Advisory Committee	875.00
Bill	01/31/2015	592738		592738	6375 · BHFS Legal - Board Meeting	5,522.95
Bill	01/31/2015	592739		592739	8375 · BHFS Legal - Appropriative Pool	1,260.00
Bill	01/31/2015	592740		592740	8475 · BHFS Legal ~ Agricultural Pool	1,260.00
Bill	01/31/2015	592741		592741	8575 · BHFS Legal - Non-Ag Pool	1,260.00
Bill	01/31/2015	592742		592742	6077 · BHFS Legal - Party Status Maint	1,400.00
Bill	01/31/2015	592743		592743	6907.39 · Recharge Master Plan	5,957.00
Bill	01/31/2015	592744		592744	6907.42 - Safe Yield Recalculation	57,138.27
Bill	01/31/2015	592745		592745	6078.12 - CCG Motion	385,00
Bill	01/31/2015	592746		592746	6078 - BHFS Legal - Miscellaneous	5,047.00
				Expenses	6375 · BHFS Legal - Board Meeting	150.00
P1				Expenses	8375 · BHFS Legal - Appropriative Pool	55.58
<b>-</b> }				Expenses	8475 · BHFS Legal - Agricultural Pool	55.58
				Expenses	8575 - BHFS Legal - Non-Ag Pool	55.59
				Expenses	6907.42 · Safe Yield Recalculation	975.00
				Expenses	6275 · BHFS Legal - Advisory Committee	155.72
				Expenses	6073 · BHFS Legal - Personnel Matters	155.70
TOTAL						103,222.20
TOTAL						100,222.20
Bill Pmt -Check	02/26/2015	18449	DIRECTV	019447404	1012 · Bank of America Gen'l Ckg	
Bill	02/24/2015	019447404		Lunch Room for 2/19/15 - 3/18/15	6031.7 · Other Office Supplies	115.98
TOTAL.						115.98
Bill Pmt -Check	02/26/2015	18450	EUROFINS EATON ANALYTICAL		1012 ⋅ Bank of America Gen'l Ckg	
Bill	02/02/2015	L0203051		L0203051	7108.4 · Hydraulic Control-Lab Svcs	440.00
Bill	02/02/2015	L0203176		L0203176	7108.4 · Hydraulic Control-Lab Svcs	1,592.00
TOTAL						2,032.00
Bill Pmt -Check	02/26/2015	18451	GOLDEN METERS SERVICE	593	1012 · Bank of America Gen'l Ckg	
Bill	02/10/2015	593		593	7102.8 · In-line Meter-Calib & Test	875.00
TOTAL	J., 10/2010	200			TODAY THE MOON CAND A COU	875.00
						2.2.00
Bill Pmt -Check	02/26/2015	18452	GREAT AMERICA LEASING CORP.	16556983	1012 · Bank of America Gen'l Ckg	
					-	

	Туре	Date	Num	Name	Memo	Account	Paid Amount
	Bill	02/13/2015	16556983		Invoice	6043.1 · Ricoh Lease Fee	3,252.70
TOTAL	-						3,252.70
	Bill Pmt -Check	02/26/2015	18453	STATE COMPENSATION INSURANCE FUND	1970970-14	1012 · Bank of America Gen'l Ckg	
	Bill	03/01/2015	1970970-14		Premium on account 2/26/15-3/26/15	60183 · Worker's Comp Insurance	724.75
TOTAL	-						724.75
			.=				
	Bill Pmt -Check	02/26/2015	18454	UNITED HEALTHCARE	0036991989	1012 · Bank of America Gen'l Ckg	
	Bill	02/24/2015	0036991989		Dental Insurance - March 2015	60182.2 · Dental & Vision Ins	726,63
TOTAL	-						726,63
	Bill Pmt -Check	02/26/2015	18455	VERIZON	012519128144592510	1012 · Bank of America Gen'i Ckg	
	Bill	02/24/2015	012519128144592510		012519128144592510	6022 · Telephone	139,69
TOTAL		72011	01201012011100		• / <b></b> - / - / <b></b> - / - / - / - / - / - / - / - / - / -		139.69
, 0 , 7 ,	-						,
	Bill Pmt -Check	02/23/2015	ACH-022315	PUBLIC EMPLOYEES' RETIREMENT SYSTEM	Payor #3493	1012 · Bank of America Gen'l Ckg	
	General Journal	02/14/2015	02/14/2015	PUBLIC EMPLOYEES' RETIREMENT SYSTEM	CalPERS Retirement for 02/01/15-02/14/15	2000 · Accounts Payable	8,018.23
TOTAL	_						8,018.23
						Total Dinbyroomente.	264 502 27
2						Total Disbursements:	364,592.07