CHINO BASIN WATERMASTER



NOTICE OF ANNUAL MEETINGS

Thursday, January 8, 2015

9:00 a.m. – Annual Appropriative Pool Meeting 11:00 a.m. – Annual Non-Ag Pool Conference Call Meeting 1:30 p.m. – Annual Agricultural Pool Meeting

AT THE CHINO BASIN WATERMASTER OFFICES
9641 San Bernardino Road
Rancho Cucamonga, CA 91730
(909) 484-3888

CHINO BASIN WATERMASTER

Thursday, January 8, 2015

9:00 a.m. – Annual Appropriative Pool Meeting 11:00 a.m. – Annual Non-Ag Pool Conference Call Meeting 1:30 p.m. – Annual Agricultural Pool Meeting

POOL AGENDAS

CHINO BASIN WATERMASTER ANNUAL APPROPRIATIVE POOL MEETING

9:00 a.m. – January 8, 2015 **WITH**

Mr. Marty Zvirbulis, 2014 Chair

Mr. Scott Burton, 2014 Vice-Chair
At The Offices Of

Chino Basin Watermaster

9641 San Bernardino Road Rancho Cucamonga, CA 91730

AGENDA

CALL TO ORDER

1.

AGENDA - ADDITIONS/REORDER

		year 2015 Officers of the Pool: Chair, Vice-Chair, Secretary, etaries and Treasurers as may be appropriate.
	Chair	
	Vice-Chair	
	Secretary/Treasurer	Watermaster General Manager
B.	Committee According to the Appropriati representative on the Advisor representatives to serve on Arrowhead Mountain Spring Golden State Water Company, Niagara Bottling Company, West	ve Pool Pooling Plan, each major Appropriator is entitled to one ary Committee. In addition, the minor Appropriators shall elect two at the Advisory Committee. The minor producers for 2015 are: Water, City of Fontana, City of Norco, County of San Bernardino, Pany, Marygold Mutual Water Company, Monte Vista Irrigation Company, Nicholson Trust, San Antonio Water Company, Santa Ana End Consolidated Water Company, and West Valley Water District.
	Minor Rep #1	
	Minor Rep #2	
C.	Officer According to the rotation sequ	riative Pool Member Appointed to Serve as Advisory Committee uence established among the Pools, the Appropriators will be asked esentative to serve as Vice-Chair on the Advisory Committee during
	calendar year 2015.	
	Appropriative Pool Officer (Vid	ce-Chair) Appointment to the Advisory Committee:

D. Calendar Year 2015 Pool Appropriative Pool Representation on the Watermaster Board (Information Only)

According to the Board rotation schedule filed with the Court in 2000, the Appropriators listed below are to each appoint a representative and alternate to serve on the Board for the calendar year.

City of Ontario New Member: TBA

Alternate: <u>TBA</u>

Monte Vista Water District Current Member: Mark Kinsey

Alternate: Manny Martinez

Minor Representative Current Member: Arnold Rodriguez

Alternate: <u>Vicki Rupe</u>

II. CONSENT CALENDAR

Note: All matters listed under the Consent Calendar are considered to be routine and non-controversial and will be acted upon by one motion in the form listed below. There will be no separate discussion on these items prior to voting unless any members, staff, or the public requests specific items be discussed and/or removed from the Consent Calendar for separate action.

A. MINUTES

- 1. Minutes of the Appropriative Pool Meeting held November 13, 2014 (Page 1)
- 2. Minutes of the Appropriative Pool Special Meeting held on December 11, 2014 (Page 7)

B. FINANCIAL REPORTS

- 1. Cash Disbursements for the month of October 2014 (Page 23)
- 2. Watermaster VISA Check Detail for the month of October 2014 (Page 37)
- 3. Combining Schedule for the Period July 1, 2014 through October 31, 2014 (Page 41)
- 4. Treasurer's Report of Financial Affairs for the Period October 1, 2014 through October 31, 2014 (Page 45)
- 5. Budget vs. Actual Report for the Period July 1, 2014 through October 31, 2014 (Page 49)
- 6. Cash Disbursements for the month of November 2014 (Page 63)
- 7. Watermaster VISA Check Detail for the month of November 2014 (Page 75)
- 8. Combining Schedule for the Period July 1, 2014 through November 30, 2014 (Page 79)
- 9. Treasurer's Report of Financial Affairs for the Period November 1, 2014 through November 30, 2014 (Page 83)
- 10. Budget vs. Actual Report for the Period July 1, 2014 through November 30, 2014 (Page 87)

C. CHINO BASIN WATERMASTER INVESTMENT POLICY (Page 101)

Recommend that the Advisory Committee recommends approval of Resolution 2015-01 – Resolution of the Chino Basin Watermaster, San Bernardino County, California, Re-Authorizing the Watermaster's Investment Policy

D. LOCAL AGENCY INVESTMENT FUND (Page 107)

Recommend that the Advisory Committee recommends approval of Resolution 2015-02 – Resolution Authorizing Investment of Monies in the Local Agency Investment Fund (LAIF)

III. BUSINESS ITEMS

- A. NOTICE OF OVERLYING (NON-AGRICULTURAL) POOL AVAILABLE WATER PER JUDGMENT EXHIBIT "G" (Information Only) (Page 109)
- B. SAFE YIELD RECALCULATION AND RESET (Discussion Only)

IV. REPORTS/UPDATES

A. LEGAL COUNSEL REPORT

- 1. December 12, 2014 Hearing
- 2. Alvarez CalPERS Appeal
- 3. Sustainable Groundwater Management Act (SGMA) Update

B. CFO REPORT

1. Assessment Invoicing

C. ADMINISTRATIVE REPORT

Watermaster Website Tutorial

D. GM REPORT

1. Joint Projects Committee Membership

V. INFORMATION

- 1. Annual Filing of Notice of Intent Regarding the Determination of Operating Safe Yield (Page 121)
- 2. Cash Disbursements for December 2014 (Page 123)
- 3. Joint IEUA/CBWM Recharge Improvement Projects (Page 135)
- 4. RMPU Status Report (Page 167)

VI. POOL MEMBER COMMENTS

VII. OTHER BUSINESS

VIII. CONFIDENTIAL SESSION - POSSIBLE ACTION

Pursuant to the Appropriative Pool Rules & Regulations, a Confidential Session may be held during the Watermaster Pool meeting for the purpose of discussion and possible action.

1. Safe Yield Recalculation and Reset

IX. FUTURE MEETINGS AT WATERMASTER

1/8/15	Thu	9:00 a.m.	Annual & Election Appropriative Pool
1/8/15	Thu	11:00 a.m.	Annual & Election Non-Agricultural Pool
1/8/15	Thu	1:30 p.m.	Annual & Election Agricultural Pool
1/9/15	Fri	11:00 a.m.	Safe Yield Recalculation and Reset - Facilitated Discussion
1/15/15	Thu	8:00 a.m.	Joint IEUA/CBWM Recharge Improvement Projects Committee
1/15/15	Thu	9:00 a.m.	Annual Advisory Committee
1/22/15	Thu	11:00 a.m.	Annual & Election Watermaster Board

ADJOURNMENT

CHINO BASIN WATERMASTER ANNUAL NON-AGRICULTURAL POOL CONFERENCE CALL MEETING

11:00 a.m. - January 8, 2015

WITH

Mr. Brian Geye, 2014 Chair
Mr. Bob Bowcock, 2014 Vice-Chair
1-800-930-9525 PASS CODE: 917924
Call can be taken at
Chino Basin Watermaster
9641 San Bernardino Road
Rancho Cucamonga, CA 91730

AGENDA

CALL TO ORDER

ROLL CALL

I.

AGENDA - ADDITIONS/REORDER

	NUAL ELECTIONS – Action Elect the following Calendar Year 2015 Officers of the Pool: Chair, Vice-Chair, Secretary, Treasurer, and Assistant Secretaries and Treasurers as may be appropriate.
	Chair
	Vice-Chair
	Secretary
	Treasurer
B.	Election of Calendar Year 2015 Advisory Committee Members According to the Non-Agricultural Pool Pooling Plan, the Pool shall designate at least three members of the Pool Committee, and their alternates, to serve on the Advisory Committee. Member: Alternate:
	Member:Alternate:
	Member:Alternate:
C.	Calendar Year 2015 Non-Agricultural Pool Member Appointed to Serve as Advisory Committee Officer Based on the rotation sequence established among the Pools, the members of the Non-Agricultural Pool will be asked to appoint a designated representative to serve as 2 nd Vice-Chair of the Advisory Committee during calendar year 2015. Non-Agricultural Pool Officer (2 nd Vice-Chair) Appointment to the Advisory Committee:

D.	Appointment of Calenda	r Year 2015	5 Non-Agricultural	Pool Repre	sentation on	Watermaster
	Board					

According to the Board rotation schedule filed with the Court in 2000, the Non-Agricultural Pool is to appoint one representative and alternate to serve on the Board for the calendar year.

Member:	Alternate:	

II. BUSINESS ITEMS - ROUTINE

A. MINUTES

1. Minutes of the Non-Agricultural Pool Meeting held November 13, 2014 (Page 9)

B. FINANCIAL REPORTS

- 1. Cash Disbursements for the month of October 2014 (Page 23)
- 2. Watermaster VISA Check Detail for the month of October 2014 (Page 37)
- 3. Combining Schedule for the Period July 1, 2014 through October 31, 2014 (Page 41)
- 4. Treasurer's Report of Financial Affairs for the Period October 1, 2014 through October 31, 2014 (Page 45)
- 5. Budget vs. Actual Report for the Period July 1, 2014 through October 31, 2014 (Page 49)
- 6. Cash Disbursements for the month of November 2014 (Page 63)
- 7. Watermaster VISA Check Detail for the month of November 2014 (Page 75)
- 8. Combining Schedule for the Period July 1, 2014 through November 30, 2014 (Page 79)
- 9. Treasurer's Report of Financial Affairs for the Period November 1, 2014 through November 30, 2014 (Page 83)
- 10. Budget vs. Actual Report for the Period July 1, 2014 through November 30, 2014 (Page 87)

C. CHINO BASIN WATERMASTER INVESTMENT POLICY (Page 101)

Recommend that the Advisory Committee recommends approval of Resolution 2015-01 – Resolution of the Chino Basin Watermaster, San Bernardino County, California, Re-Authorizing the Watermaster's Investment Policy

D. LOCAL AGENCY INVESTMENT FUND (Page 107)

Recommend that the Advisory Committee recommends approval of Resolution 2015-02 – Resolution Authorizing Investment of Monies in the Local Agency Investment Fund (LAIF)

III. BUSINESS ITEMS

- A. NOTICE OF OVERLYING (NON-AGRICULTURAL) POOL AVAILABLE WATER PER JUDGMENT EXHIBIT "G" (Information Only) (Page 109)
- B. SAFE YIELD RECALCULATION AND RESET (Discussion Only)
- C. MEMBER STATUS CHANGES (For Discussion and Possible Action)

IV. REPORTS/UPDATES

A. LEGAL COUNSEL REPORT

- 1. December 12, 2014 Hearing
- 2. Alvarez CalPERS Appeal
- 3. Sustainable Groundwater Management Act (SGMA) Update

B. CFO REPORT

- 1. Assessment Invoicing
- C. ADMINISTRATIVE REPORT

1. Watermaster Website Tutorial

D. GM REPORT

1. Joint Projects Committee Membership

V. <u>INFORMATION</u>

- 1. Annual Filing of Notice of Intent Regarding the Determination of Operating Safe Yield (Page 121)
- 2. Cash Disbursements for December 2014 (Page 123)
- 3. Joint IEUA/CBWM Recharge Improvement Projects (Page 135)
- 4. RMPU Status Report (Page 167)

VI. POOL MEMBER COMMENTS

VII. OTHER BUSINESS

VIII. CONFIDENTIAL SESSION - POSSIBLE ACTION

Pursuant to the Non-Agricultural Pool Rules & Regulations, a Confidential Session may be held during the Watermaster Pool meeting for the purpose of discussion and possible action.

- 1. Safe Yield Recalculation and Reset
- 2. West Venture

IX. FUTURE MEETINGS AT WATERMASTER

1/8/15	Thu	9:00 a.m.	Annual & Election Appropriative Pool
1/8/15	Thu	11:00 a.m.	Annual & Election Non-Agricultural Pool
1/8/15	Thu	1:30 p.m.	Annual & Election Agricultural Pool
1/9/15	Fri	11:00 a.m.	Safe Yield Recalculation and Reset – Facilitated Discussion
1/15/15	Thu	8:00 a.m.	Joint IEUA/CBWM Recharge Improvement Projects Committee
1/15/15	Thu	9:00 a.m.	Annual Advisory Committee
1/22/15	Thu	11:00 a.m.	Annual & Election Watermaster Board

ADJOURNMENT

CHINO BASIN WATERMASTER ANNUAL AGRICULTURAL POOL MEETING

1:30 p.m. – January 8, 2015 **WITH**

Mr. Bob Feenstra, 2014 Chair Mr. Jeff Pierson, 2014 Vice-Chair

At The Offices Of Chino Basin Watermaster 9641 San Bernardino Road Rancho Cucamonga, CA 91730

AGENDA

CALL TO ORDER

AGENDA - ADDITIONS/REORDER

I. ANNUAL ELECTIONS - ACTION

A. Calendar Year 2015 Agricultural Pool Members

According to the Overlying (Agricultural) Pool Rules and Regulations the Agricultural Pool membership shall consist of not less than nine (9) representatives selected at large by members of the Pool. Pool members will be asked to make any necessary changes to the following list in order to establish pool membership and alternates during calendar year 2015:

2014 Ag	ricultural Pool <u>Members</u>	<u>2015 Ag</u> i	ricultural Pool Members
Dairy:	Robert Feenstra Gene Koopman Nathan deBoom John Huitsing Rob Vanden Heuvel	Dairy:	
Crops:	Glen Durrington Jeff Pierson	Crops:	
State:	Carol Boyd Pete Hall	State:	
County:	Bob Page	County:	
2014 ΔΙ	ternates	2015 Ait	ernates
	Henry DeHaan		
Crops:	Dan Hostetler	Crops:	
State:	Marilyn Levin Larry Dimock	State:	
County:	None	County:	

B. Annual Elections

	Chair	
	Vice-Chair	
	Secretary/Treasurer	Watermaster General Manager
C.	According to the Agricultural F	O15 Advisory Committee Members Pool Pooling Plan, the Pool shall designate up to 10 members of the ernates, to serve on the Advisory Committee.
D.		tural Pool Member Appointed to Serve as Advisory Committee
		nce established among the Pools, the members of the Agricultural nt a designated representative to serve as Chair of the Advisory ar 2015.
	Agricultural Pool Officer (Cha	ir) Appointment to the Advisory Committee:
	- Tightanara Tool Omool (Ona	_
E.	Appointment of Calendar Ye According to the Board rotatio	ear 2015 Pool Representation on Watermaster Board n schedule filed with the Court in 2000, the Agricultural Pool is to nd alternates, as shown below, to serve on the Board for the
E.	Appointment of Calendar Ye According to the Board rotatio appoint two representatives as calendar year.	ear 2015 Pool Representation on Watermaster Board n schedule filed with the Court in 2000, the Agricultural Pool is to

II. CONSENT CALENDAR

Note: All matters listed under the Consent Calendar are considered to be routine and non-controversial and will be acted upon by one motion in the form listed below. There will be no separate discussion on these items prior to voting unless any members, staff, or the public requests specific items be discussed and/or removed from the Consent Calendar for separate action.

A. MINUTES

- 1. Minutes of the Agricultural Pool Meeting held November 13, 2014 (Page 17)
- 2. Minutes of the Agricultural Pool Special Meeting held December 11, 2014 (Page 21)

B. FINANCIAL REPORTS

- 1. Cash Disbursements for the month of October 2014 (Page 23)
- 2. Watermaster VISA Check Detail for the month of October 2014 (Page 37)
- 3. Combining Schedule for the Period July 1, 2014 through October 31, 2014 (Page 41)
- 4. Treasurer's Report of Financial Affairs for the Period October 1, 2014 through October 31, 2014 (Page 45)
- 5. Budget vs. Actual Report for the Period July 1, 2014 through October 31, 2014 (Page 49)

- 6. Cash Disbursements for the month of November 2014 (Page 63)
- 7. Watermaster VISA Check Detail for the month of November 2014 (Page 75)
- 8. Combining Schedule for the Period July 1, 2014 through November 30, 2014 (Page 79)
- 9. Treasurer's Report of Financial Affairs for the Period November 1, 2014 through November 30, 2014 (Page 83)
- 10. Budget vs. Actual Report for the Period July 1, 2014 through November 30, 2014 (Page 87)

C. CHINO BASIN WATERMASTER INVESTMENT POLICY (Page 101)

Recommend that the Advisory Committee recommends approval of Resolution 2015-01 – Resolution of the Chino Basin Watermaster, San Bernardino County, California, Re Authorizing the Watermaster's Investment Policy

D. LOCAL AGENCY INVESTMENT FUND (Page 107)

Recommend that the Advisory Committee recommends approval of Resolution 2015-02 - Resolution Authorizing Investment of Monies in the Local Agency Investment Fund (LAIF)

III. BUSINESS ITEMS

- A. NOTICE OF OVERLYING (NON-AGRICULTURAL) POOL AVAILABLE WATER PER JUDGMENT EXHIBIT "G" (Information Only) (Page 109)
- B. SAFE YIELD RECALCULATION AND RESET (Discussion Only)
- C. OLD BUSINESS

IV. REPORTS/UPDATES

A. LEGAL COUNSEL REPORT

- 1. December 12, 2014 Hearing
- 2. Alvarez CalPERS Appeal
- 3. Sustainable Groundwater Management Act (SGMA) Update

B. CFO REPORT

1. Assessment Invoicing

C. ADMINISTRATIVE REPORT

1. Watermaster Website Tutorial

D. GM REPORT

1. Joint Projects Committee Membership

E. AGRICULTURAL POOL LEGAL COUNSEL REPORT

V. INFORMATION

- 1. Annual Filing of Notice of Intent Regarding the Determination of Operating Safe Yield (Page 121)
- 2. Cash Disbursements for December 2014 (Page 123)
- 3. Joint IEUA/CBWM Recharge Improvement Projects (Page 135)
- 4. RMPU Status Report (Page 167)

VI. POOL MEMBER COMMENTS

VII. OTHER BUSINESS

VIII. CONFIDENTIAL SESSION - POSSIBLE ACTION

Pursuant to the Agricultural Pool Rules & Regulations, a Confidential Session may be held during the Watermaster Pool meeting for the purpose of discussion and possible action.

1. Safe Yield Recalculation and Reset

IX. FUTURE MEETINGS AT WATERMASTER

1/8/15	Thu	9:00 a.m.	Annual & Election Appropriative Pool
1/8/15	Thu	11:00 a.m.	Annual & Election Non-Agricultural Pool
1/8/15	Thu	1:30 p.m.	Annual & Election Agricultural Pool
1/9/15	Fri	11:00 a.m.	Safe Yield Recalculation and Reset – Facilitated Discussion
1/15/15	Thu	8:00 a.m.	Joint IEUA/CBWM Recharge Improvement Projects Committee
1/15/15	Thu	9:00 a.m.	Annual Advisory Committee
1/22/15	Thu	11:00 a.m.	Annual & Election Watermaster Board

ADJOURNMENT

CHINO BASIN WATERMASTER

II. CONSENT CALENDAR

- A. MINUTES
 - 1. Appropriative Pool Meeting held on November 13, 2014
 - 2. Appropriative Pool Special Meeting held on December 11, 2014

DRAFT MINUTES CHINO BASIN WATERMASTER APPROPRIATIVE POOL MEETING

November 13, 2014

The Appropriative Pool meeting was held at the offices of Chino Basin Watermaster located at 9641 San Bernardino Road, Rancho Cucamonga, CA on November 13, 2014.

APPROPRIATIVE POOL MEMBERS PRESENT

Marty Zvirbulis, Chair Scott Burton, Vice-Chair

Van Jew John Lopez Ron Craig

Rosemary Hoerning Justin Scott-Coe

Teri Layton, for Charles Moorrees

Seth Zielke Robert Young Todd Corbin Ben Lewis Dave Crosley Thomas Crowley

Darron Poulsen, for Rene Salas

Bob Page

City of Ontario
Monte Vista Irrigation Company

Cucamonga Valley Water District

Monte Vista Irrigation Company Santa Ana River Water Company

City of Chino Hills City of Upland

Monte Vista Water District
San Antonio Water Company
Fontana Water Company
Fontana Union Water Company
Jurupa Community Services District
Golden State Water Company

City of Chino

West Valley Water District

City of Pomona

County of San Bernardino

WATERMASTER BOARD MEMBERS PRESENT

Robert "Bob" Craig J. Arnold Rodriguez

Bob Kuhn

Jurupa Community Services District Santa Ana River Water Company Three Valleys Municipal Water District

WATERMASTER STAFF PRESENT

Peter Kavounas Danielle Maurizio Joseph Joswiak

Anna Truong

General Manager

Assistant General Manager Chief Financial Officer Recording Secretary

WATERMASTER CONSULTANTS PRESENT

Brad Herrema Mark Wildermuth Brownstein Hyatt Farber Schreck, LLP Wildermuth Environmental, Inc.

OTHERS PRESENT WHO SIGNED IN

Pete Hall Tom Harder Ryan Shaw Marsha Westropp

John Bosler Eunice Ulloa Curtis Paxton Sheri Rojo State of California – CIM Thomas Harder & Company

City of Ontario

Orange County Water District
Cucamonga Valley Water District
Chino Basin Water Conservation District

Chino Basin Desalter Authority

Fontana Water Company

Nadeem Majaj

Jo Lynne Russo-Pereyra

Art Kidman

Tracy Egoscue

Andy Campbell

Manny Martinez

Bob Feenstra

Paula Lantz

Marilyn Levin

Jimmy Gutierrez

Ken Jeske

City of Chino Hills

Cucamonga Valley Water District

Kidman Law, LLP

Egoscue Law Group

Inland Empire Utilities Agency Monte Vista Water District Agricultural Pool – Dairy

City of Pomona

State of California, DOJ

Law Offices of Jimmy Gutierrez

California Steel Industries

CALL TO ORDER

Chair Zvirbulis called the Appropriative Pool meeting to order at 9:00 a.m.

AGENDA - ADDITIONS/REORDER

None.

I. CONSENT CALENDAR

A. MINUTES

- 1. Minutes of the Appropriative Pool Special Meeting held October 2, 2014
- 2. Minutes of the Appropriative Pool Meeting held October 9, 2014
- 3. Minutes of the Appropriative Pool Special Meeting held October 16, 2014

B. FINANCIAL REPORTS

- Cash Disbursements for the month of September 2014
- 2. Watermaster VISA Check Detail for the month of September 2014
- 3. Combining Schedule for the Period July 1, 2014 through September 30, 2014
- 4. Treasurer's Report of Financial Affairs for the Period September 1, 2014 through September 30, 2014
- 5. Budget vs. Actual Report for the Period July 1, 2014 through September 30, 2014

C. ANNUAL FINDING OF SUBSTANTIAL COMPLIANCE WITH THE RECHARGE MASTER PLAN

Recommend that the Advisory Committee recommend to the Watermaster Board to adopt the finding in the Wildermuth Report that Watermaster is in substantial compliance with the Recharge Master Plan.

D. BUDGET TRANSFER FORM T-14-10-01

Recommend that the Advisory Committee approves Budget Transfer Form T-14-10-01 for FY 2014/15 as presented and authorizes the Watermaster General Manager to amend the Task Order(s) between IEUA and CBWM as required.

(0:00:27)

Motion by Mr. Darron Poulsen, second by Mr. Robert Young and by unanimous vote Moved to approve Consent Calendar as presented.

II. BUSINESS ITEMS

A. CHINO BASIN WATERMASTER 2014/2015 ASSESSMENT PACKAGE

Recommend to the Advisory Committee to approve the Fiscal Year 2014/2015 Assessment Package as presented, including no credit for Stormwater New Yield and postponing the assessment of desalter replenishment.

(0:00:43) Mr. Kavounas gave an introduction and handed the presentation off to Ms. Maurizio.

(0:01:24) Ms. Maurizio gave a presentation. A discussion ensued.

(0:05:25) Mr. Scott Burton joined the meeting.

(0:10:17) Mr. Dave Crosley joined the meeting.

(0:17:10)

Motion by Mr. Justin Scott-Coe, second by Ms. Teri Layton and by unanimous vote Moved to approve Business Item II.A. as presented

B. LEVYING REPLENISHMENT AND ADMINISTRATIVE ASSESSMENTS

Review Resolution 2014-05 as presented, and offer advice to Watermaster.

(0:17:49) Mr. Kavounas gave a report.

(0:18:39)

Motion by Mr. Scott Burton, second by Mr. Ron Craig and by unanimous vote

Moved to approve Business Item II.B. as presented

C. APPROPRIATIVE POOL VOLUME VOTE

Approve the Calendar Year 2015 Appropriative Pool Volume Vote as presented, contingent on Watermaster Board approval of the Assessment Package.

(0:18:58) Mr. Kavounas gave a report.

(0:20:16)

Motion by Mr. Robert Young, second by Mr. Scott Burton and by unanimous vote Moved to approve Business Item II.C. as presented

D. SAFE YIELD RECALCULATION AND RESET - WATERMASTER MOTION

Review and provide advice and assistance on the draft motion prepared at the Board's direction for possible action.

(0:21:50) Mr. Kavounas gave an introduction and passed the item to Mr. Herrema who walked the Pool through the Watermaster pleading. A discussion ensued.

E. SAFE YIELD RECALCULATION AND RESET – APPROPRIATIVE POOL REQUEST Consider the Appropriative Pool's request.

Item deferred until after Closed Session.

III. REPORTS/UPDATES

A. LEGAL COUNSEL REPORT

- 1. Motion for Approval of Physical Solution Transfer Rate Substitution
- 2. City of Ontario Request
- 3. West Venture
- 4. Waters of the United States Rulemaking

(1:29:20) Mr. Herrema gave a report.

B. CFO REPORT

1. Assessment Invoicing

(1:33:00) Mr. Joswiak gave a report.

C. ENGINEER REPORT

None

D. GNI REPORT

- 1. RMPU Amendment DWR Grant Application
- 2. Vulcan Materials Company Recharge Application
- 3. December Meeting Schedule and Holiday Office Closure

(1:35:46) Mr. Kavounas gave a report. A brief discussion ensued.

IV. INFORMATION

- 1. Cash Disbursements for October 2014
- 2. Joint IEUA/CBWM Recharge Improvement Projects

V. POOL MEMBER COMMENTS

(1:40:58) Mr. Todd Corbin raised a question on Consent Calendar Item I.C., the Annual Finding of Substantial Compliance with the Recharge Master Plan and asked Mr. Tom Harder to articulate the point for the Pool.

(1:41:25) Mr. Tom Harder raised a question on the Wildermuth Report of Consent Calendar Item I.C. A discussion ensued. Mr. Corbin suggested the Pool send a memo to Mr. Mark Wildermuth for a response at the next RMPU meeting.

VI. OTHER BUSINESS

None

VII. CONFIDENTIAL SESSION - POSSIBLE ACTION

Chair Zvirbulis called for a closed session at 10:55 a.m. to discuss the following:

1. Safe Yield Recalculation and Reset

Closed session concluded at 1:25 p.m. with the following reportable action:

Chair Zvirbulis asked Mr. Justin Scott-Coe to read the action.

Motion made during closed session:

(1:46:08)

Motion by Mr. Justin Scott-Coe, second by Mr. Ryan Shaw, and by unanimous vote

Moved to approve the motion for the Safe Yield Recalculation and Reset as stated: "The Appropriative Pool withdraws its Safe Yield Reset proposal. The Appropriative Pool recommends that the Advisory Committee direct Watermaster to revise the draft motion, with assistance from the parties and pools' counsels, into a progress report that provides the basis for the different Safe Yield Reset options that have been developed, with a suggested schedule for resolution. Such progress report would be subject to approval through the Watermaster committee advisory process. The Appropriative Pool directs the Appropriative Pool Chair and Legal Counsel immediately to approach the Agricultural Pool to seek resolution of the competing approaches, and bring such resolution to the Advisory Committee."

VIII. FUTURE MEETINGS AT WATERMASTER

NOVEMBER 2014:	
11/13/14 Thu 9:00 a.m.	Appropriative Pool
11/13/14 Thu 11:00 a.m.	Non-Agricultural Pool
11/13/14 Thu 1:30 p.m.	Agricultural Pool
11/20/14 Thu 8:00 a.m.	Joint IEUA/CBWM Recharge Improvement Projects
11/20/14 Thu 9:00 a.m.	Advisory Committee
11/20/14 Thu 10:00 a.m.*	Safe Yield Recalculation and Related Matters
11/25/14 Tue 11:00 a.m.	Watermaster Board
11/27/14 Thu 11:00 a.m.	Watermaster Board (Rescheduled to 11/25/14)
DECEMBER 2014:	
12/04/14 Thu 10:00 a.m.	Safe Yield Recalculation and Related Matters (Cancelled)
12/11/14 Thu 9:00 a.m.	Appropriative Pool (Cancelled)
12/11/14 Thu 11:00 a.m.	Non-Agricultural Pool (Cancelled)
12/11/14 Thu 1:30 p.m.	Agricultural Pool (Cancelled)
12/18/14 Thu 8:00 a.m.	Joint IEUA/CBWM Recharge Improvement Projects
(Cancelled)	
	Advisory Committee (Cancelled)
12/18/14 Thu 10:00 a.m.*	Safe Yield Recalculation and Related Matters (Cancelled)
12/25/14 Thu 11:00 a.m.	Watermaster-Board (Cancelled)
DJOURNMENT	
oair Zuirbulia adiournad tha An	avanuiativa Daal maating at 1:05 n m

AD.

Chair Zvirbulis adjourned the Appropriative Pool meeting at 1:25 p.m.

	Secretary:	 	
Approved:			

THIS PAGE
HAS
INTENTIONALLY
BEEN LEFT
BLANK
FOR PAGINATION

DRAFT MINUTES CHINO BASIN WATERMASTER APPROPRIATIVE POOL - SPECIAL MEETING

December 11, 2014

The Appropriative Pool special meeting was held at the offices of Chino Basin Watermaster located 9641 San Bernardino Road, Rancho Cucamonga, CA, on December 11, 2014.

APPROPRIATIVE POOL MEMBERS PRESENT

Jo Lynne Russo-Pereyra, for Marty Zvirbulis

Ryan Shaw, for Scott Burton

Teri Layton, for Charles Moorrees

Justin Scott-Coe

Josh Swift, for Robert Young

Seth Zielke Ron Craig Dave Crosley

John Lopez Todd Corbin

Darron Poulsen, for Rene Salas

Rosemary Hoerning

Thomas Crowlev

Cucamonga Valley Water District

City of Ontario

San Antonio Water Company Monte Vista Water District Fontana Union Water Company

Fontana Water Company

City of Chino Hills City of Chino

Santa Ana River Water Company Jurupa Community Services District

City of Pomona City of Upland

West Valley Water District

WATERMASTER BOARD MEMBERS PRESENT

Robert "Bob" Craig J. Arnold Rodriguez

Mark Kinsey

Jurupa Community Services District Santa Ana River Water Company

Monte Vista Water District

WATERMASTER STAFF PRESENT

Peter Kavounas

Danielle Maurizio Joseph Joswiak

Anna Truong

General Manager

Assistant General Manager Chief Financial Officer Recording Secretary

State of California, CIM

OTHERS PRESENT WHO SIGNED IN

Pete Hall

Richard Rees AMEC

Paeter Garcia Best Best & Krieger, LLP

Raul Garibay City of Pomona

CALL TO ORDER

Ms. Russo-Pereyra, alternate to Chair Zvirbulis, called the Appropriative Pool special meeting to order at 9:05 a.m.

AGENDA - ADDITIONS/REORDER

None

I. BUSINESS ITEMS

A. SAFE YIELD RECALCULATION - FACILITATOR/MEDIATOR CONSIDERATION

Consider the selection of an acceptable facilitator/mediator for the Safe Yield Recalculation process.

(0:00:15) Mr. Kavounas gave a report. A discussion ensued.

II. CONFIDENTIAL SESSION - POSSIBLE ACTION

Ms. Russo-Pereyra called for a closed session at 9:15 a.m. to discuss the following:

1. Safe Yield Recalculation – Facilitator/Mediator Consideration

Closed session concluded at 10:31 a.m. with the following reportable action:

Motion by Mr. Dave Crosley, second by Mr. Ron Craig, approved by unanimous vote of the Pool.

Moved to approve to following: "Consistent with its December 9, 2014 letter, the
Appropriative Pool reaffirms the selection of Scott Slater as the facilitator of the Safe
Yield process. The Appropriative Pool requests Watermaster to initiate the process by
gathering the goals and objectives from Parties so that we can begin the facilitated
process meetings in January 2015. The Appropriative Pool will work collaboratively
with the overlying pools to identify one or more potential mediators, if necessary, by the
end of January 2015."

Ms. Teri Layton of San Antonio Water Company abstained.

III. FUTURE MEETINGS AT WATERMASTER

1/8/15	Thu	9:00 a.m.	Annual & Election Appropriative Pool
1/8/15	Thu	11:00 a.m.	Annual & Election Non-Agricultural Pool
1/8/15	Thu	1:30 p.m.	Annual & Election Agricultural Pool
1/15/15	Thu	8:00 a.m.	Joint IEUA/CBWM Recharge Improvement Projects
1/15/15	Thu	9:00 a.m.	Annual Advisory Committee Meeting
1/22/15	Thu	11:00 a.m.	Annual & Election Watermaster Board

ADJOURNMENT

Ms. Russo-Pereyra adjourned the special Appropriative Pool meeting at 10:34 a.m.

	Secretary:	-hower	 	
Approved:				

CHINO BASIN WATERMASTER

II. BUSINESS ITEM ROUTINE A. MINUTES

1. Non-Agricultural Pool Conference Call Meeting held on November 13, 2014

DRAFT MINUTES CHINO BASIN WATERMASTER NON-AGRICULTURAL POOL MEETING

November 13, 2014

The Non-Agricultural Pool conference call meeting was held via conference call using the Chino Basin Watermaster conference call number on November 13, 2014.

NON-AGRICULTURAL POOL MEMBERS PRESENT AT WATERMASTER

Brian Geye, Chair

Auto Club Speedway

Ken Jeske

California Steel Industries

Bob Page

County of San Bernardino

Charles Linder, for Richard Darnell

NRG California South, LP

NON-AGRICULTURAL POOL MEMBERS PRESENT ON CALL

Bob Bowcock, Vice-Chair

Calmat Company

David Penrice Tom O'Neill Aqua Capital Management, LP

City of Ontario

BOARD MEMBER PRESENT AT WATERMASTER

Robert "Bob" Craig

Jurupa Community Services District

WATERMASTER STAFF PRESENT AT WATERMASTER

Peter Kayounas

General Manager

Danielle Maurizio

Assistant General Manager

Joseph Joswiak

Chief Financial Officer

Anna Truong

Recording Secretary

WATERMASTER CONSULTANTS PRESENT AT WATERMASTER

Brad Herrema

Brownstein Hyatt Farber Schreck, LLP

Mark Wildermuth

Wildermuth Environmental, Inc.

Andy Malone

Wildermuth Environmental, Inc.

NON-AGRICULTURAL POOL COUNSEL PRESENT ON CALL

Allen Hubsch

Hogan Lovells US, LLP

OTHERS PRESENT AT WATERMASTER WHO SIGNED IN

Pete Hall

State of California - CIM

Marilyn Levin

State of California - DOJ

Tarren Torres

Egoscue Law Group

Bob Feenstra

Agricultural Pool - Dairy

Andy Campbell

Inland Empire Utilities Agency

CALL TO ORDER

Chair Geye called the Non-Agricultural Pool meeting to order at 11:04 a.m.

ROLL CALL

Ms. Truong conducted the roll call.

AGENDA - ADDITIONS/REORDER

None

I. BUSINESS ITEMS - ROUTINE

A. MINUTES

1. Minutes of the Non-Agricultural Pool meeting held October 9, 2014

(0:01:47)

Motion by Mr. Ken Jeske, second by Mr. Tom O'Neill. The Chair called for dissent and, none being noted, the motion was deemed passed by unanimous vote of those present.

Moved to receive and file Business Item I.A. as presented.

B. FINANCIAL REPORTS

- 1. Cash Disbursements for the month of September 2014
- 2. Watermaster VISA Check Detail for the month of September 2014
- 3. Combining Schedule for the Period July 1, 2014 through September 30, 2014
- 4. Treasurer's Report of Financial Affairs for the Period September 1, 2014 through September 30, 2014
- 5. Budget vs. Actual Report for the Period July 1, 2014 through September 30, 2014

(0:03:12)

Motion by Mr. Ken Jeske, second by Mr. Bob Page. The Chair called for dissent and, none being noted, the motion was deemed passed by unanimous vote of those present.

Moved to receive and file Business Item I.B. without approval as presented.

C. ANNUAL FINDING OF SUBSTANTIAL COMPLIANCE WITH THE RECHARGE MASTER PLAN

Recommend that the Advisory Committee recommend to the Watermaster Board to adopt the finding in the Wildermuth Report that Watermaster is in substantial compliance with the Recharge Master Plan.

(0:03;46) Mr. Kavounas gave a report. A brief discussion ensued.

(0:05:27)

Motion by Mr. Ken Jeske, second by Mr. Bob Page. The Chair called for dissent and, none being noted, the motion was deemed passed by unanimous vote of those present.

Moved to approve staff recommendation of Business Item I.C. as presented and to direct the Pool representatives to support at the Advisory Committee and Watermaster Board meetings subject to changes which they deem appropriate.

D. BUDGET TRANSFER FORM T-14-10-01

Recommend that the Advisory Committee approves Budget Transfer Form T-14-10-01 for FY 2014/15 as presented and authorizes the Watermaster General Manager to amend the Task Order(s) between IEUA and CBWM as required.

(0:05:56) Mr. Joswiak gave a report. A discussion ensued.

(0:08:01)

Motion by Mr. Ken Jeske, second by Mr. Bob Page. The Chair called for dissent and, none being noted, the motion was deemed passed by unanimous vote of those present.

Moved to approve staff recommendation of Business Item I.D. as presented and to direct the Pool representatives to support at the Advisory Committee and Watermaster Board meetings subject to changes which they deem appropriate.

II. BUSINESS ITEMS

A. CHINO BASIN WATERMASTER 2014/2015 ASSESSMENT PACKAGE

Recommend to the Advisory Committee to approve the Fiscal Year 2014/2015 Assessment Package as presented, including no credit for Stormwater New Yield and postponing the assessment of desalter replenishment.

(0:08:36) Mr. Kavounas provided introductory remarks asking if the Pool wished to hear the full version of the presentation or short version; the Pool opted for the short version.

(0:09:24) Mr. Maurizio gave a presentation. A discussion ensued.

(0:18:14)

Motion by Mr. Ken Jeske, second by Mr. Bob Page. The Chair called for dissent and, none being noted, the motion was deemed passed by unanimous vote of those present.

Moved to approve staff recommendation of Business Item II.A. and direct the Pool representatives to support at the Advisory Committee and Watermaster Board meetings subject to changes which they deem appropriate. In making and adopting the action, the Pool directed that the minutes reflect that the Pool may not be obligated under the Judgment to pay assessments for some of the costs included, that approval of the assessment for these costs (and any other costs which the Pool is not obligated to pay) is and has been voluntary, and that the members of the Pool reserve the right not to approve or pay such assessments in the future.

B. LEVYING REPLENISHMENT AND ADMINISTRATIVE ASSESSMENTS

Review Resolution 2014-05 as presented, and offer advice to Watermaster.

(0:18:57) Mr. Kavounas gave a report. A discussion ensued. No action was needed.

C. NON-AGRICULTURAL POOL VOLUME VOTE

Approve the Calendar Year 2015 Overlying (Non-Agricultural) Pool Volume Vote as presented, contingent on Watermaster Board approval of the Assessment Package.

(0:20:51) Mr. Kavounas gave a report. A discussion ensued.

(0:23:30)

Motion by Mr. Ken Jeske, second by Mr. Bob Page. The Chair called for dissent and, none being noted, the motion was deemed passed by unanimous vote of those present.

Moved to approve Business Item II.C. with removal of Kaiser Ventures, KCO/
The Koll Company, Loving Savior of the Hills, and Sunkist Growers.

D. SAFE YIELD RECALCULATION AND RESET - WATERMASTER MOTION

Review and provide advice and assistance on the draft motion prepared at the Board's direction for possible action.

(0:23:54) Mr. Kavounas gave introductory remarks mentioning that there would be changes to the wording on the pleading and handed the item over to Mr. Herrema to walk the Pool through the pleading.

(0:25:01) Mr. Herrema gave a report. A discussion ensued about this as well as Business Item II.E. below, after which the Non-Agricultural Pool stated it would take both items into its closed session for further discussion.

E. SAFE YIELD RECALCULATION AND RESET – APPROPRIATIVE POOL REQUEST Consider the Appropriative Pool's request.

This item was combined with Business Item D above.

III. REPORTS/UPDATES

A. LEGAL COUNSEL REPORT

- 1. Motion for Approval of Physical Solution Transfer Rate Substitution
- 2. City of Ontario Request
- 3. West Venture
- 4. Waters of the United States Rulemaking

(0:40:46) Mr. Herrema gave a report. A discussion ensued.

B. CFO REPORT

Assessment Invoicing

(0:44:43) Mr. Joswiak gave a report. A discussion ensued.

C. ENGINEER REPORT

None

D. GM REPORT

- 1. RMPU Amendment DWR Grant Application
- 2. Vulcan Materials Company Recharge Application
- 3. December Meeting Schedule and Holiday Office Closure

(0:48:09) Mr. Kavounas gave a report. A discussion ensued.

IV. INFORMATION

- 1. Cash Disbursements for October 2014
- 2. Joint IEUA/CBWM Recharge Improvement Projects

V. POOL MEMBER COMMENTS

None

VI. OTHER BUSINESS

None

VII. CONFIDENTIAL SESSION - POSSIBLE ACTION

Chair Geye called for a closed session at 11:55 a.m. to discuss the following:

- 1. West Venture
- 2. Legal Assessment
- 3. Membership/Representative Roster

Closed session concluded at 1:05 p.m. with the following reportable actions:

Following motion and second, the Chair called for dissent and, none being noted, the motion was deemed passed by unanimous vote of those present.

Moved to approve the following:

Legal Assessment: The Non-Agricultural Pool legal assessment will be \$60,000 based on production as has been done historically.

Membership/Representative Roster: The Non-Agricultural Pool Committee has considered the membership list and representative roster prepared by pool counsel.

To the current knowledge of the Members present, without any independent investigation, the list and roster is accurate as of the date hereof. The Members direct Watermaster staff to use the list as the current list of members and representatives.

The Committee desires to have staff provide more consistent reports about Member Status Changes (as hereafter defined). The Committee directs Watermaster staff to add an agenda item to the agenda for meetings of the Committee. The agenda item should be entitled "Member Status Changes." If a Member Status Change has occurred, and has not previously been reported by staff or the affected Member at a meeting of the Committee, then staff is directed to report the Member Status Change in writing at the next meeting of the Committee. Any Member may report a Member Status Change affecting such Member at a meeting of the Committee. The minutes of the meeting prepared by staff shall include a report of any Member Status Change, whether reported at the meeting by staff or by a Member.

For the purposes hereof, a Member Status Change means:

- (1) Any proposed transfer of Safe Yield by a Member.
- (2) Any transfer of Safe Yield that has actually closed or been completed.
- (3) Any change in name or corporate identity of a Member (such as results from a merger or filing of a change of name certificate).
- (4) Any change in the name of a representative or alternate representative of a Member, or a change in e-mail address for either such person.

Safe Yield Recalculation: The Non-Agricultural Pool does not support the Appropriative Pool position or the Watermaster Board position but does support a negotiated solution between the Parties and the April 2015 deadline to complete the Safe Yield Recalculation and Reset.

VIII. <u>FUTURE MEETINGS AT WATERMASTER</u> NOVEMBER 2014:

11/13/14 Thu 9:00 a.m. Appropriative Pool

11/13/14 Thu 11:00 a.m.	Non-Agricultural Pool
11/13/14 Thu 1:30 p.m.	Agricultural Pool
11/20/14 Thu 8:00 a.m.	Joint IEUA/CBWM Recharge Improvement Projects
11/20/14 Thu 9:00 a.m.	Advisory Committee
11/20/14 Thu 10:00 a.m.*	Safe Yield Recalculation and Related Matters
11/25/14 Tue 11:00 a.m.	Watermaster Board
11/27/14 Thu 11:00 a.m.	Watermaster Board (Rescheduled to 11/25/14)
DECEMBER 2014:	,
12/04/14 Thu 10:00 a.m.	Safe Yield Recalculation and Related Matters (Cancelled)
12/11/14 Thu 9:00 a.m.	Appropriative Pool (Cancelled)
12/11/14 Thu 11:00 a.m.	Non-Agricultural Pool (Cancelled)
12/11/14 Thu 1:30 p.m.	Agricultural Poel (Cancelled)
12/18/14 Thu 8:00 a.m.	Joint IEUA/CBWM Recharge Improvement Projects
(Cancelled)	
12/18/14 Thu 9:00 a.m.	Advisory Committee (Cancelled)
12/18/14-Thu 10:00 a.m.*	Safe Yield Recalculation and Related Matters (Cancelled)
12/25/14 Thu 11:00 a.m.	-Watermaster-Board (Cancelled)

ADJOURNMENT

Chair Geye adjourned the Non-Agricultural Pool meeting at 1:09 p.m.

	Secretary:	
A		
Approved:	_	

Attachment: Non-Agricultural Pool Membership List and Representative Roster

Non-Agricultural Pool of the Chino Basin Watermaster Membership List Representative Roster August 19, 2014

		No representation is made as to the accuracy or completeness of any information expressed herein. No person should rely hereon,	- Fartering mo of			30,,00			
Full Legal Names	Also Known As (Names that CBWM Staff Has Used)	Ownership Status	Intervention	Safe Yield	%	Representative	Representative E-mail	Alternate	Alternate E-mail
meron Steel Producers, Inc.	Ameron International Corporation or Ameron Inc.	Ameron Steel Producers, Inc. was awarded 97.858 AF by the Judgment. According to a pool committee agenda, on or about July 17, 2013, WM received a Form 5 naming Ameron International Corporation, as transferor, and TAMCO, a California corporation, as transfere in respect of 15.00 AF. According to a pool committee agenda, on or about April 7, 2014, WM received a Form 5 naming Ameron International Corporation, as transferor, and TAMCO, a California corporation, as transfere in respect of 82.858 AF. As of August 1, 2014, this transaction is reportedly pending.	Original party	82.858	1 12%	Mark Ward	mark,ward@nov.com		
iqua Capital Management LP, a Delaware limited artnership		1) According to a pool committee agenda, on or about November 7, 2008, WM received a Form 5 naming CCG Ontario LLC as transferor and Aqua Capital Management LP as transferee in respect of 630.274 AF 2) See Calmat Co. below. According to a pool committee meeting agenda, on or about June 1, 2009, WM received a Form 5 naming Calmat Co. as transferor and Aqua Capital Management LP as transferee in respect of 317.844 AF. 3) See Item 1 above. According to a judgment lodged in the WM case on or about February 27, 2013, Aqual Capital Management LP and California Steel Industries, Inc. agreed that they each would separately own one-half of the 630.274 AF previously transferred by CCG Ontario LLC to Aqua Capital Management LP. 4) According to a pool committee agenda, on or about June 3, 2014, WM received a Form 5 naming Aqua as transferor and Ontario as transferee in respect of 300.000 AF. At the November 13, 2014 committee meeting, at which both Aqua and Ontario were present, Aqua reported that this transaction closed.	Notice of Ruling dated February 23, 2009 relating to ruling at hearing on February 2, 2009	332.981			_		
alifornia Speedway Corporation, a Delaware orporation	Auto Club Speedway	1) Kaiser Steel Corporation was awarded 2,390.274 AF by the Judgment. 2) On or about November 21, 1995, Kaiser Ventures, Inc. conveyed an unidivied right in 475 AF to Speedway Development Corporation, with SDC having the right of first use, and Kaiser having the right of second use. 3) According to public reports, in or about November 1995, SDC, through a series of transactions, merged into California Speedway Corporation.							
California Steel Industries, Inc., a Delaware orporation		4) On or about October 16, 2001, CCG Ontario, LLC transferred 525 AF to California Speedway. Kaiser Steel Corporation was awarded 2,390.274 AF by the Judgment. According to an order entered in the WM case on or about December 20, 1995, Kaiser Ventures Inc. and California Steel Industries, Inc. stipulated that (a) CSI would own 1,300 AF; (b) Kaiser would own 1,000 AF; and (c) they would jointly own 630.274 AF. According to a judgment todged in the WM case on or about Pebruary 27, 2013, Aqual Capital Management LP and California Steel Industries, Inc. agreed that they each would separately own one-half of the 530.274 AF previously transferred by CCG Ontario LLC to Aqua. 	Order dated March 31, 1999 Order dated June 25, 1992	1,615.137		Brian Geye	bgeye@autoclubspeedway.com		rwilkings@autoclubspeedway.c
Calmat Co., a Delaware corporation	Vulcan Materials Company	Conrock Company was awarded 317.844 AF by the Judgment. According to public reports, in 1984, Conrock Co. merged with California Portland Cement Co., and the merged entity was re-named Calmat Co. According to pool committee meeting minutes, on or about June 1, 2009, WM received a Form 5 naming Calmat Co. as transferor and Aqua Capital Management LP as transferee with respect to 317.844 AF. 1) Sunkist Growers, Inc. was awarded 1,873.402 AF by the Judgment. According to a pool committee meeting agenda, on or about August 19, 2008, WM received a Form 5 naming	Original party	0.000	0.00%	Bob Bowcock	bbowcock@irmwler.com	Kevin Sage	ksage@irmwaler.com
City of Ontario, a California municipal corporation		Sunkist Growers, Inc. as transferor and City of Ontario as transferee in respect of 1,851.402 AF 2) According to a WM board meeting agenda, on or about March 4, 2008, WM received a Form 5 naming Sunkist Growers, Inc. as transferor and KCO, LLC as transferor in respect of 2.2.00 AF. 3) According to a pool committee meeting agenda, on or about March 9, 2009, WM received a Form 5 naming KCO, LLC as transferor and City of Ontario as transferoe in respect of 22.00 AF. 3) According to a pool committee meeting agenda, on or about March 31, 2010, WM received a Form 5 naming Praxair Inc. as transferor and City of Ontario as transferoe in respect of 426.446 AF. 4) According to a pool committee meeting agenda, on or about January 20, 2011, WM received a Form 5 naming Southern California Edison as transferor and City of Ontario as transferoe with respect to 27,959 AF. 5) According to a pool committee agenda, on or about June 3, 2014, WM received a Form 5 naming Agua as transferor and Ontario as transferoe in respect of 300.000 AF. At the November 13, 2014 committee meeting, at which both Agua and Ontario were present. Agua reported that this transaction closed.	Notice of Ruling dated October 16, 2008 relating to ruling at hearing on October 16, 2008	2,627,807	35.67%	Tom O'Neill	toneil@ci.ontario.ca.us	Michael Sigsbee	msigsbee@ci.ontario.ca.us
County of San Bernardino, a California municipal	San Bernardino Airports	County of San Bernardino (Airport) was awarded 133,870 AF by the Judgment.	Original party	133,870		Bob Page	bpage@cao.sbcounty.gov		
orporation Seneral Electric Company, a New York orporation		By order dated April 25, 1996, General Electric Company was confirmed as a party to the Judgment, assigned a Safe Yield of 0 AF, and assigned to the Appropriative Pool, Regardless of initial assignment to the Appropriative Pool, General Electric Company participated after its intervention as a member of the Non-Agricultural Pool. On November 1, 2011, WM Counsel served a Notice of Ruling stating that, on October 28, 2011, the Court "amended its April 25, 1996 Order to reflect placement of General Electric in the Overlying (Non-Agricultural) Pool."	Orders dated April 25, 1996 and October 28, 2011.	0,000		Step opti (Sak	lisa.hamilton@ge.com	Roger Florio	roger,florio@ge.com
Hamner Park Associates, a California limited partnership, dba Swan Lake Mobilehome Park	Swan Lake or Mobile Community Management (see notes under Ownership Status)	Carlsberg Mobile Home Properties, Ltd '73 was awarded 464,240 AF by the Judgment. In CBVVM annual reports, Mobile Community Management has generally been identified as a member since at least 1991-1992. According to David Starnes, (a) Hamner Park Associates, Ltd. acquired the mobile home park from Carlsberg in the 80s; (b) Mobile Community Management Co, is the property management company for Hamner Park Associates, According to the Riverside County Recorder, by Deed recorded October 14, 1987, Carlsberg Mobile Home Properties, Ltd'73 conveyed certain property described therein to Hamner Park Associates, a California limited partnership. Per Michael Adler, Hamner Park Associates is doing business as "Swan Lake Mobilehome Park", and is managed by "Mobile Community Management Co."	Unknown	464,240			david.starnes@mcmcnet.net	Michael Adler	michael,adler@mcmcnet.net
NRG California South LP, a Delaware limited partnership		According to WM annual reports, on or about May 27, 1998, Southern California Edison Co. transferred 954.540 AF to Mountain Vista Power Company. A review of real estate records and records maintained by the California and Delaware Secretariesy of State indicates that (a) by Grant Deed recorded on 04/07/1998, Southern California Edison Company, a California corporation, conveyed real property to Mountain Vista Power Generation, LLC, a Delaware limited liability company, formerly known as Mountain Vista Power Generation, LLC, a Delaware limited liability company, formerly known as Mountain Vista Power Generation, LLC, a Delaware limited liability company, formerly known as Mountain Vista Power Generation, LLC, a Delaware limited liability company, conveyed the same property to itself; (c) by Certificate of Amendment filed with the Delaware Secretary of State on May 1, 2009, Reliant Energy Etiwanda, Inc., a Delaware Corporation, and the Delaware Secretary of State on April 23, 2010, RRI Energy Crmond Beach, Inc., a Delaware corporation; (e) by Certificate of Amendment filed with the Secretary of State of the State of Delaware on April 29, 2010, RRI Energy Ormond Beach, Inc., a Delaware corporation, thanged its name to RRI Energy West, Inc.; (f) by Certificate of Merger filed with Secretary of State of the State of Delaware on December 31, 2010, RRI Energy West, Inc., a Delaware corporation, merged with and into Genon West, LP, a Delaware imited partnership; (b) by Certificate of Amendment filed with the Delaware Secretary of State on May 28, 2013, Genon West, LP, a Delaware limited partnership; (b) by Certificate of Amendment filed with the Delaware Secretary of State on May 28, 2013, Genon West, LP, a Delaware limited partnership; (c) by Certificate of Amendment filed with the Delaware Secretary of State on May 28, 2013, Genon West, LP, a Delaware limited partnership; (c) and the properties of the State of Delaware on December 31, 2010, RRI Energy of State on May 28, 2013, Genon West, LP, a Delaware limited partn							
raxair, Inc., a Delaware corporation		its name to NRG California South LP. Union Carbide Corporation was awarded 427.446 AF by the Judgment. According to public records, in 1992, Praxair, Inc. was formed by Union Carbide Corporation and spun off as an independent company. According to pool committee minutes, on or about March 31, 2010, WM received a Form 5 naming Praxair Inc. as transferor and City of Onlario as transferoe in respect of 426.446 AF.	Order dated March 31, 1999 Original party	954.540		Richard Dannell	Richard, Darnell@nrgenergy.com roger_han@praxair.com	Charles Linder Jose Galindo	Charles.Linder@nrgenergy.com
Riboli Family and San Antonio Winery, Inc., a California corporation		On or about August 18, 2008, Watermaster filed a motion requesting, among other things, approval by the Court of intervention by "Riboli Family/San Antonio Winery, Inc." with an adjudicated production right of 0 AF. The Notice of Ruling dated October 16, 2008 states that the court approved intervention of "Riboli Family/San Antonio Winery" into the Non-Anricultural Pool.	Notice of Ruling dated October 16, 2008 relating to ruling at hearing on October 16, 2008	0.000	20.000	Steve Riboli	steve@sanantoniowinery.com		
Southern California Edison Company, a California orporation		Southern California Edison Co. was awarded 982.499 AF by the Judgment. According to WM annual reports, on or about May 27, 1998, Southern California Edison Co. transferred 954,540 SF to Mountain Vista Power Company. According to pool committee meeting minutes, on or about January 20, 2011, WM received a Form 5 naming Southern California Edison as transferor and City of Ontario as transferee with respect to 27,959 AF. On or about May 22, 2014, pool counsel sent a Non-Producing Member Notice to Southern California Edison. On or about June 18, 2014. Southern California Edison sent a Member Continuation Notice to pool counsel.		0.000	0.0004	Jorge Rosa	lorge.rosa@sce.com		
outhern Service Company, a California orporation	Angelica Textile or Angelica Rental Service	Southern Service Co. dba Bue Seal Linen was awarded 18.789 AF by the Judgment. Watermaster refers to this member as Angelica Textile Service or Angelica Rental Service. However, according to the California Secretary of State, the entity currently known as Southern Service Company was first formed in 1985, changed its name to Southern Service Company on or about January 25, 1979, and remains in existence under this name today. On August 8, 2014, Dennis Dooley sent an e-mail to Pool Counsel following review of a yersion of this spreadsheet, stating in part that "On row #16 Southern Service Company the address should read -300 E Commercial Street - Pomona, California 91766."	Original party Original party	18.789			ddooley@angelica.com		
pace Center Mira Loma, Inc., a Minnesota orporation AMCO, a California corporation		Space Center, Mira Loma was awarded 104.121 AF by the Judgment.	Original party	104.121			tcruikshank@spacecenterinc.com	Patty Jett Giannina	pjett@spacecenterinc.com
/est Venture Development Company, a California prporation		See Ameron above. Red Star Fertilizer was awarded 15.667 AF by the Judgment. Anaheim Citrus Products intervened in 1981-1982. According to WM annual reports, "Red Star Fertilizer became Anaheim Citrus then was acquired by West Venture Development. West Venture went out of business in 91-92 and abandoned its rights to production in FY 90-91." On or about July 30, 1991, West Venture and Chino Basin Watermaster agreed that 15.667 AF formerly held by West Venture Development would be reallocated to the other members of the Non-Agricultural Pool in proportion to their decreed rights. In November 2011, WM staff recommended in writing that 15.667 AF formerly held by WVD be reallocated to the then- current members of the Pool. In August 2014, this pool adopted a motion directing WM staff to reallocate 15.667 AF formerly held by WVD to the current members of the Pool. As	Order dated December 13, 2013	15.000		Jeff Dambrun	jeff.dambrun@gerdau.com	Espinoza	gia.espinoza@gerdau.com
OTEO									
OTES formation in column entitled "Full Legal Names" erived from online record searches, such as alifornia Secretary of Stale, but not verified formation in column entitled "Safe Yield" is		Tota		7,366.000	100.000%				
erived from the most recent assessment ackage, in form provided by CBVVM Board counsel to Pool Counsel on 04/14/14. djustments made based on those transfers of which Pool Counsel is aware as of the date set orth above.		3	8					. 25	:1

THIS PAGE
HAS
INTENTIONALLY
BEEN LEFT
BLANK
FOR PAGINATION

CHINO BASIN WATERMASTER

II. CONSENT CALENDAR

- A. MINUTES
 - 1. Agricultural Pool Meeting held on November 13, 2014
 - 2. Agricultural Pool Special Meeting held on December 11, 2014

DRAFT MINUTES CHINO BASIN WATERMASTER AGRICULTURAL POOL MEETING

November 13, 2014

The Agricultural Pool meeting was held at the offices of Chino Basin Watermaster located at 9641 San Bernardino Road, Rancho Cucamonga, CA on November 13, 2014.

AGRICULTURAL POOL MEMBERS PRESENT

Bob Feenstra, Chair Dairy
Jeff Pierson, Vice-Chair Crops
Glen Durrington Crops

Pete Hall State of California, CIM

John HuitsingDairyGene KoopmanDairyRob Vanden HeuvelDairy

Bob Page County of San Bernardino Marilyn Levin, for Carol Boyd State of California, DOJ

Henry DeHaan, for Nathan deBoom Dairy

WATERMASTER BOARD MEMBERS PRESENT

Robert "Bob" Craig Jurupa Community Services District

Geoffrey Vanden Heuvel Agricultural Pool – Dairy
Paul Hofer Agricultural Pool – Crops

WATERMASTER STAFF PRESENT

Peter Kavounas General Manager
Danielle Maurizio Assistant General Manager

Joseph Joswiak Chief Financial Officer
Anna Truong Recording Secretary

WATERMASTER CONSULTANTS PRESENT

Brad Herrema Brownstein Hyatt Farber Schreck, LLP Wildermuth Wildermuth Environmental, Inc.

OTHERS PRESENT WHO SIGNED IN

Richard Rees
Larry Dimock
Tracy Egoscue
Tarren Torres
Seth Zielke

AMEC
State of California, CIM
Egoscue Law Group
Egoscue Law Group
Fontana Water Company

Dave Crosley
City of Chino
Scott Burton
City of Ontario
Ryan Shaw
City of Ontario

CALL TO ORDER

Chair Feenstra called the Agricultural Pool meeting to order at 1:38 p.m.

AGENDA - ADDITIONS/REORDER

None

I. CONSENT CALENDAR

A. MINUTES

1. Minutes of the Agricultural Pool meeting held October 9, 2014

B. FINANCIAL REPORTS

- 1. Cash Disbursements for the month of September 2014
- 2. Watermaster VISA Check Detail for the month of September 2014
- 3. Combining Schedule for the Period July 1, 2014 through September 30, 2014
- 4. Treasurer's Report of Financial Affairs for the Period September 1, 2014 through September 30, 2014
- 5. Budget vs. Actual Report for the Period July 1, 2014 through September 30, 2014

C. ANNUAL FINDING OF SUBSTANTIAL COMPLIANCE WITH THE RECHARGE MASTER PLAN

Recommend that the Advisory Committee recommend to the Watermaster Board to adopt the finding in the Wildermuth Report that Watermaster is in substantial compliance with the Recharge Master Plan.

D. BUDGET TRANSFER FORM T-14-10-01

Recommend that the Advisory Committee approves Budget Transfer Form T-14-10-01 for FY 2014/15 as presented and authorizes the Watermaster General Manager to amend the Task Order(s) between IEUA and CBWM as required.

(0:00:41)

Motion by Mr. Glen Durrington, second by Mr. Gene Koopman, and by unanimous vote **Woved to approve Consent Calendar as presented.**

II. BUSINESS ITEMS

A. CHINO BASIN WATERMASTER 2014/2015 ASSESSMENT PACKAGE

Recommend to the Advisory Committee to approve the Fiscal Year 2014/2015 Assessment Package as presented, including no credit for Stormwater New Yield and postponing the assessment of desalter replenishment.

(0:01:26) Mr. Kavounas gave an introduction and asked if the Pool would like to view the item again. The Pool declined to hear the presentation again.

(0:01:51)

Motion by Mr. Jeff Pierson, second by Mr. Glen Durrington, and by unanimous vote Moved to approve Business Item II.A. as presented.

B. LEVYING REPLENISHMENT AND ADMINISTRATIVE ASSESSMENTS

Review Resolution 2014-05 as presented, and offer advice to Watermaster.

(0:02:07) Mr. Kavounas gave a brief report and indicated that no action was needed from the Pool.

C. SAFE YIELD RECALCULATION AND RESET - WATERMASTER MOTION

Review and provide advice and assistance on the draft motion prepared at the Board's direction for possible action.

(0:03:05) Mr. Kavounas gave a report and handed the item off to Mr. Herrema to walk the Pool through the pleading.

(0:04:34) Mr. Herrema gave a report.

(0.08:46)

Motion by Mr. Jeff Pierson, second by Mr. Gene Koopman, and by unanimous vote

Moved to approve Business Item II.C. with revisions to the pleading as presented.

D. SAFE YIELD RECALCULATION AND RESET – APPROPRIATIVE POOL REQUEST Consider the Appropriative Pool's request.

This item was discussed as part of Item C above. No action was taken.

E. OLD BUSINESS (DISCUSSION ONLY)

None

III. REPORTS/UPDATES

A. LEGAL COUNSEL REPORT

- 1. Motion for Approval of Physical Solution Transfer Rate Substitution
- 2. City of Ontario Request
- 3. West Venture
- 4. Waters of the United States Rulemaking

(0:11:55) Mr. Herrema gave a report. A discussion ensued.

B. CFO REPORT

Assessment Invoicing

(0:17:37) Mr. Joswiak gave a report.

C. ENGINEER REPORT

None

D. GM REPORT

- 1. RMPU Amendment DWR Grant Application
- 2. Vulcan Materials Company Recharge Application
- 3. 2015 Volume Vote
- 4. December Meeting Schedule and Holiday Office Closure

(0:20:11) Mr. Kavounas gave a report. A discussion ensued.

E. AGRICULTURAL POOL LEGAL COUNSEL REPORT

None

IV. INFORMATION

- 1. Cash Disbursements for October 2014
- 2. Joint IEUA/CBWM Recharge Improvement Projects

V. POOL MEMBER COMMENTS

(0:28:32) Mr. Hofer raised a question about the Vulcan Pit project. A brief discussion ensued.

VI. OTHER BUSINESS

Chair Feenstra called for a brief recess at 2:08 p.m. and reconvened at 2:14 p.m.

VII. CONFIDENTIAL SESSION - POSSIBLE ACTION

None

VIII. FUTURE MEETINGS AT WATERMASTER

NOVEMBER 2014:		
11/13/14 Thu 9:00	a.m. A	Appropriative Pool
11/13/14 Thu 11:00	a.m.	Non-Agricultural Pool
11/13/14 Thu 1:30	p.m. A	Agricultural Pool
11/20/14 Thu 8:00	a.m.	Joint IEUA/CBWM Recharge Improvement Projects
11/20/14 Thu 9:00	a.m. A	Advisory Committee
11/20/14 Thu 10:00	a.m.* S	Safe Yield Recalculation and Related Matters
11/25/14 Tue 11:00	a.m. \	Natermaster Board
11/27/14 Thu 11:00	a.m. ∖	Watermaster Board (Rescheduled to 11/25/14)
DECEMBER 2014:		
12/04/14 Thu 10:00	a.m. S	Safe Yield Recalculation and Related Matters (Cancelled)
12/11/14 Thu 9:00	a.m. /	Appropriative Pool (Cancelled)
12/11/14 Thu 11:00	a.m. 1	Non-Agricultural Pool (Cancelled)
12/11/14 Thu 1:30	p.m. /	Agricultural Pool (Cancelled)
12/18/14 Thu 8:00	a.m. J	Joint IEUA/CBWM Recharge Improvement Projects
(Cancelled)		
12/18/14 Thu 9:00	a.m. /	Advisory Committee (Cancelled)
12/18/14 Thu 10:00	a.m.* - 8	Safe Yield Recalculation and Related Matters (Cancelled)
12/25/14 Thu 11:00	a.m. V	Watermaster Board (Cancelled)

ADJOURNMENT

Chair Feenstra adjourned the Agricultural Pool meeting at 2:14 p.m.

	Secretary:	Secretary:		
Approved:				

DRAFT MINUTES CHINO BASIN WATERMASTER AGRICULTURAL POOL – SPECIAL MEETING

December 11, 2014

The Agricultural Pool special meeting was held at the offices of Chino Basin Watermaster located at 9641 San Bernardino Road, Rancho Cucamonga, CA and also held via conference call using the Chino Basin Watermaster conference call number on December 11, 2014.

AGRICULTURAL POOL MEMBERS PRESENT

Bob Feenstra, Chair Dairy
Jeff Pierson, Vice-Chair Crops

Pete Hall State of California – CIM

Rob Vanden Heuvel Dairy

Bob Page San Bernardino County

Gene Koopman Dairy

AGRICULTURAL POOL MEMBERS PRESENT ON CALL

Nathan deBoom
Carol Boyd
Dairy
State of California – CIM

WATERMASTER BOARD MEMBER PRESENT

Paul Hofer Crops

WATERMASTER BOARD MEMBER PRESENT ON CALL

Geoffrey Vanden Heuvel Dairy

WATERMASTER STAFF PRESENT

Peter Kavounas General Manager

Danielle Maurizio Assistant General Manager
Joseph Joswiak Chief Financial Officer
Anna Truong Recording Secretary

OTHERS PRESENT WHO SIGNED IN

Larry Dimock State of California – CIM

Jo Lynne Russo-Pereyra Cucamonga Valley Water District

Dave Crosley City of Chino

Andy Campbell Inland Empire Utilities Agency

Richard Rees AMEC

Todd Corbin Jurupa Community Services District

John Schatz John J. Schatz, Attorney at Law

Henry DeHaan Dairy

OTHERS PRESENT ON CALL

Tracy Egoscue Egoscue Law Group
Marilyn Levin State of California – DOJ

Ryan Shaw City of Ontario

CALL TO ORDER

Chair Feenstra called the Agricultural Pool special meeting to order at 12:04 p.m.

AGENDA - ADDITIONS/REORDER

None

(0:00:08) Mr. Kavounas announced the Agricultural Pool members on the phone and asked members to identify themselves for the record.

(0:01:05) Chair Feenstra asked Ms. Egoscue to confirm the rules as to when a Pool member votes via conference call, whether or not that counts as a legal vote. Ms. Egoscue responded that there is no language in the Rules and Regulations prohibiting the meeting by phone and other meeting requirements could easily be satisfied by a phone meeting.

I. BUSINESS ITEMS

A. SAFE YIELD RECALCULATION – FACILITATOR/MEDIATOR CONSIDERATION

Consider the selection of an acceptable facilitator/mediator for the Safe Yield Recalculation process.

(0:03:23) Mr. Kavounas gave a report. A discussion ensued.

II. CONFIDENTIAL SESSION - POSSIBLE ACTION

Chair Feenstra called for a closed session at 12:20 p.m. to discuss the following:

1. Safe Yield Recalculation - Facilitator/Mediator Consideration

Closed session concluded at 1:33 p.m. with the following reportable action:

Motion by Mr. Rob Vanden Heuvel, second by Mr. Gene Koopman, and by unanimous vote Moved to approve the following: "Consistent with the direction given by the Watermaster Board in the November 2014 meeting, the Agricultural Pool recommends Scott Slater to act as mediator in the Safe Yield Recalculation process."

III. FUTURE MEETINGS AT WATERMASTER

1/8/15 Th	u 9;00 a.m.	Annual & Election Appropriative Pool
1/8/15 Th	u 11:00 a.m.	Annual & Election Non-Agricultural Pool
1/8/15 Th	u 1:30 p.m.	Annual & Election Agricultural Pool
1/15/15 Th	u 8:00 a.m.	Joint IEUA/CBWM Recharge Improvement Projects
1/15/15 Th	u 9:00 a.m.	Annual Advisory Committee Meeting
1/22/15 Th	u 11:00 a.m.	Annual & Election Watermaster Board

ADJOURNMENT

Chair Feenstra adjourned the Agricultural Pool special meeting at 1:35 p.m.

	Secretary:						
Approved:							

CHINO BASIN WATERMASTER

II. CONSENT CALENDAR (App & Ag Pool)

B. FINANCIAL REPORTS

- 1. Cash Disbursements for the month of October 2014
- 2. Watermaster VISA Check Detail for the month of October 2014
- 3. Combining Schedule for the Period July 1, 2014 through October 31, 2014
- 4. Treasurer's Report of Financial Affairs for the Period October 1, 2014 through October 31, 2014
- 5. Budget vs. Actual Report for the Period July 1, 2014 through October 31, 2014
- 6. Cash Disbursements for the month of November 2014
- 7. Watermaster VISA Check Detail for the month of November 2014
- 8. Combining Schedule for the Period July 1, 2014 through November 30, 2014
- 9. Treasurer's Report of Financial Affairs for the Period November 1, 2014 through November 30, 2014
- 10. Budget vs. Actual Report for the Period July 1, 2014 through November 30, 2014

II. <u>BUSINESS ITEMS – ROUTINE</u> (Non-Ag Pool)

B. FINANCIAL REPORTS

- 1. Cash Disbursements for the month of October 2014
- 2. Watermaster VISA Check Detail for the month of October 2014
- 3. Combining Schedule for the Period July 1, 2014 through October 31, 2014
- 4. Treasurer's Report of Financial Affairs for the Period October 1, 2014 through October 31, 2014
- 5. Budget vs. Actual Report for the Period July 1, 2014 through October 31, 2014
- 6. Cash Disbursements for the month of November 2014
- 7. Watermaster VISA Check Detail for the month of November 2014
- 8. Combining Schedule for the Period July 1, 2014 through November 30, 2014
- 9. Treasurer's Report of Financial Affairs for the Period November 1, 2014 through November 30, 2014
- 10. Budget vs. Actual Report for the Period July 1, 2014 through November 30, 2014



CHINO BASIN WATERMASTER

9641 San Bernardino Road, Rancho Cucamonga, Ca 91730 Tel: 909.484.3888 Fax: 909.484.3890 www.cbwm.org

PETER KAVOUNAS, P.E. General Manager

STAFF REPORT

DATE:

January 8, 2015

TO:

Pool Committee Members

SUBJECT:

Cash Disbursement Report - Financial Report B1 (October 31, 2014)

SUMMARY

Issue: Record of cash disbursements for the month of October 31, 2014.

Recommendation: Receive and file Cash Disbursements for October 31, 2014 as presented.

Financial Impact: Funds disbursed were included in the FY 2014/15 "Amended" Watermaster

Budget.

Future Consideration

Appropriative Pool: January 8, 2015; Receive and File Non-Agricultural Pool: January 8, 2015; Receive and File Agricultural Pool: January 8, 2015; Receive and File Advisory Committee: January 15, 2015; Receive and File

Watermaster Board: January 22, 2015; Receive and File (Normal Course of Business)

ACTIONS: January 8, 2015 – Appropriative Pool – January 8, 2015 - Non-Agricultural Pool -January 8, 2015 - Agricultural Pool -January 15, 2015 – Advisory Committee – January 22, 2015 – Watermaster Board –

BACKGROUND

A monthly cash disbursement report is provided to keep all members apprised of Watermaster expenditures.

DISCUSSION

Total cash disbursements during the month of October 2014 were \$405,675.26.

The most significant expenditures during the month were to Brownstein Hyatt Farber Schreck in the amounts of \$65,801.28 and \$72,989.95 (check number 18120 dated October 7, 2014 and check number 18181 dated October 29, 2014); and to Wildermuth Environmental, Inc. in the amount of \$105,463.74 (check number 18121 dated October 7, 2014).

ATTACHMENTS

1. Financial Report - B1

	Туре	Date	Num	Name	Memo	Account	Paid Amount
	Bill Pmt -Check	10/07/2014	18120	BROWNSTEIN HYATT FARBER SCHRECK		1012 · Bank of America Gen'l Ckg	
	Bill	08/31/2014	578151		Alvarez-CalPERS	6073 · BHFS Legal - Personnel Matters	2,146.50
					457(f) Deferred Comp	6073 · BHFS Legal - Personnel Matters	1,505.25
					Personnel	6073 · BHFS Legal - Personnel Matters	1,410.75
	Bill	08/31/2014	578152		578152	6907,34 · Santa Ana River Water Rights	672.75
	Bill	08/31/2014	578153		578153	6275 · BHFS Legal - Advisory Committee	535,50
	Bill	08/31/2014	578154		578154	6375 · BHFS Legal - Board Meeting	4,047.75
	Bill	08/31/2014	578155		578155	8375 · BHFS Legal - Appropriative Pool	1,449.00
	Bill	08/31/2014	578156		578156	8475 · BHFS Legal - Agricultural Pool	1,323.00
	Bill	08/31/2014	578157		578157	8575 · BHFS Legal - Non-Ag Pool	2,236.50
	Bill	08/31/2014	578158		578158	6071 · BHFS Legal - Court Coordination	126.00
	Bill	08/31/2014	578159		578159	6077 · BHFS Legal - Party Status Maint	2,766.60
	Bill	08/31/2014	578160		578160	6907.39 · Recharge Master Plan	2,233.80
					Misc. Expenses	6907.39 · Recharge Master Plan	482.86
	Bill	08/31/2014	578161		578161	6907.42 · Safe Yield Recalculation	33,264.90
	Bîll	08/31/2014	578162		578162	6078.12 · CCG Motion	3,260.25
					Misc. Expenses	6078.12 - CCG Motion	1,180.73
P	Bill	08/31/2014	578150		578150	6078 · BHFS Legal - Miscellaneous	5,975.06
25					Misc. Expenses	8375 · BHFS Legal - Appropriative Pool	43,69
O.					Misc. Expenses	8575 · BHFS Legal - Non-Ag Pool	43.69
					Misc. Expenses	8475 · BHFS Legal - Agricultural Pool	43.70
					578150	6907.42 · Safe Yield Recalculation	1,053.00
ТОТА	AL.						65,801.28
	Bill Pmt -Check	10/07/2014	18121	WILDERMUTH ENVIRONMENTAL INC		1012 · Bank of America Gen'l Ckg	
	Bill	08/31/2014	2014262		2014262	6906.31 · OBMP-Pool, Adv. Board Mtgs	4,338.98
	Bill	08/31/2014	2014263 .		2014263	6906.32 - OBMP-Other General Meetings	1,656.76
	Bill	08/31/2014	2014264		2014264	6906.71 · OBMP-Data ReqCBWM Staff	5,888.94
	Bill	08/31/2014	2014265		2014265	6906.72 · OBMP-Data ReqNon CBWM Staff	430.00
	Bill	08/31/2014	2014266		2014266	6906.22 · Water Rights Compliance Rprting	16,208.00
	Bili	08/31/2014	2014267		2014267	6906 - OBMP Engineering Services	2,802.50
	Bill	08/31/2014	2014268		2014268	6906.1 · OBMP-Watermaster Model Update	5,668.00
	Bill	08/31/2014	2014269		2014269	6906,73 · OBMP-Safe Yield Recalculation	6,333.18
	Bill	08/31/2014	2014270		2014270	6906.21 · State of the Basin Report	807.50
	Bill	08/31/2014	2014271		2014271	7103.3 · Grdwtr Qual-Engineering	8,205.25
	Bîll	08/31/2014	2014272		2014272	7104.3 · Grdwtr Level-Engineering	9,945.66
	Bill	08/31/2014	2014273		2014273	7107.61 · Grd Level-Chino Hills ASR	2,202.75
	Bill	08/31/2014	2014274		2014274	7107.2 · Grd Level-Engineering	1,730.80
	Bill	08/31/2014	2014275		2014275	7108.3 · Hydraulic Control-Engineering	62.50
	Bill	08/31/2014	2014276		2014276	7108.3 · Hydraulic Control-Engineering	518.50

	Type	Date	Num	Name	Memo	Account	Paid Amount
	Bill	08/31/2014	2014277		2014277	7109,3 · Recharge & Well - Engineering	4,173.75
	Bill	08/31/2014	2014278		2014278	7108.7 · Hydraulic Control - Prado Basin	3,082.80
	Bill	08/31/2014	2014279		2014279	7202.2 · Engineering Svc	11,753.11
	Bill	08/31/2014	2014280		2014280	7402 · PE4-Engineering	4,058.75
	Bill	08/31/2014	2014281		2014281	7502 · PE6&7-Engineering	2,373.75
	Bill	08/31/2014	2014282		2014282	7108.7 · Hydraulic Control - Prado Basin	13,222.26
TOTAL	-						105,463.74
	Bill Pmt -Check	10/08/2014	18122	ACWA JOINT POWERS INSURANCE AUTHOR	NT) 0313816	1012 · Bank of America Gen'l Ckg	
	Bîll	10/07/2014	0313816		Prepayment - November 2014	1409 · Prepaid Life, BAD&D & LTD	125.99
					October 2014	60191 · Life & Disab.Ins Benefits	117.51
TOTAL	-						243.50
	Bill Pmt -Check	10/08/2014	18123	APPLIED COMPUTER TECHNOLOGIES	2535	1012 · Bank of America Gen'l Ckg	
	Bill	09/26/2014	2535		Database Consulting Services - Sept. 2014	6052.2 - Applied Computer Technol	3,057.20
TOTAL	-						3,057.20
	Bill Pmt -Check	10/08/2014	18124	ARROWHEAD MOUNTAIN SPRING WATER	0023230253	1012 · Bank of America Gen'l Ckg	
70	Bill	09/26/2014	0023230253		Office Water Bottle - September 2014	6031.7 · Other Office Supplies	90.47
2 Al	•						90.47
	Bill Pmt -Check	10/08/2014	18125	CHARTER COMMUNICATIONS	8245700651455350	1012 · Bank of America Gen'l Ckg	
	Bill	10/02/2014	8245100651455350		8245700651455350	6053 · Internet Expense	48.49
TOTAL	-						48.49
	Bill Pmt -Check	10/08/2014	18126	CHEF DAVE'S CAFE & CATERING	5046	1012 · Bank of America Gen'l Ckg	
	Bîll	09/25/2014	5046		Lunch for 9/25/14 Board Meeting	6312 · Meeting Expenses	375.20
TOTAI	-						375.20
	Bill Pmt -Check	10/08/2014	18127	COSTCO WHOLESALE	7003-7309-1000-2744	1012 · Bank of America Gen'l Ckg	
	Bill	09/30/2014	7003730910002744		Miscellaneous office supplies	6031.7 - Other Office Supplies	1,504.63
					Copy paper	6031.1 · Copy Paper	226.74
TOTA	-						1,731.37
	Bill Pmt -Check	10/08/2014	18128	DC LAW	2678	1012 · Bank of America Gen'l Ckg	
	Bill	09/24/2014	2678		Ag Pool Legal - August 2014	8467 · Ag Legal & Technical Services	105.00
TOTA	-						105.00
	Bill Pmt -Check	10/08/2014	18129	DIRECTV	019447404	1012 · Bank of America Gen'l Ckg	

	Туре	Date	Num	Name	Memo	Account	Paid Amount
TOTAL		***************************************					105.98
Bili	i Pmt -Check	10/08/2014	18130	EGOSCUE LAW GROUP	10785	1012 · Bank of America Gen'l Ckg	
Bîll	ı	09/30/2014	10785		Ag Pool Legal - September 2014	8467 · Ag Legal & Technical Services	4,152.50
TOTAL							4,152.50
Bill	l Pmt -Check	10/08/2014	18131	JOHN J. SCHATZ		1012 · Bank of America Gen'i Ckg	
Bill	I	09/25/2014			Appropriative Pool Legal - July 2014	8367 · Legal Service	8,160.00
					Appropriative Pool Legal - August 2014	8367 · Legal Service	7,534.00
TOTAL							15,694.00
Bill	ll Pmt -Check	10/08/2014	18132	OFFICE PRIDE	320813	1012 · Bank of America Gen'l Ckg	
Bill	I	10/01/2014	320813		320813	6024 · Building Repair & Maintenance	988.32
TOTAL							988.32
Bill	il Pmt -Check	10/08/2014	18133	PARK PLACE COMPUTER SOLUTIONS, INC.	491	1012 · Bank of America Gen'l Ckg	
Bill	I	09/30/2014	491		IT Consulting Services - September 2014	6052.1 · Park Place Comp Solutn	2,400.00
TOTAL							2,400.00
N	II Pmt -Check	10/08/2014	18134	PAYCHEX	2014092500	1012 · Bank of America Gen'l Ckg	
Bill	I	09/30/2014	2014092500		September 2014	6012 · Payroll Services	282.05
TOTAL							282.05
Bîll	ll Pmt -Check	10/08/2014	18135	PRINTING RESOURCES	61441	1012 · Bank of America Gen'l Ckg	
Bill	1	09/24/2014	61441		Business cards - B. Ruiz	6031,7 · Other Office Supplies	146.13
TOTAL							146.13
Bill	II Pmt -Check	10/08/2014	18136	STANDARD INSURANCE CO.	Policy # 00-649299-0009	1012 · Bank of America Gen'l Ckg	
Bill	1	09/24/2014	006492990009		Policy # 00-649299-0009	60191 · Life & Disab.Ins Benefits	560.25
TOTAL							560.25
Bill	II Pmt -Check	10/08/2014	18137	STAPLES BUSINESS ADVANTAGE	2031512553	1012 · Bank of America Gen'l Ckg	
Bill	11	09/30/2014	8031512553		Miscellanous office supplies	6031.7 · Other Office Supplies	193.24
TOTAL							193.24
Bill	II Pmt -Check	10/08/2014	18138	STATE COMPENSATION INSURANCE FUND	1970970-14	1012 ⋅ Bank of America Gen'l Ckg	
Bill	11	10/01/2014	1970970-14		Premium on account 9/26/14-10/26/14	60183 · Worker's Comp Insurance	724.75
TOTAL							724.75
Bii	II Pmt -Check	10/08/2014	18139	THREE VALLEYS MUNICIPAL WATER DIST	October 30, 2014 Leadership Breakfast	1012 · Bank of America Gen'l Ckg	
Bji	il Pmt -Check	10/08/2014	18139	THREE VALLEYS MUNICIPAL WATER DIST	October 30, 2014 Leadership Breakfast	1012 · Bank of America Gen'l Ckg	

	Bill						
	D.II.	10/01/2014			October 30, 2014 Leadership Breakfast-Kavounas	6191 · Conferences - General	20.00
TOTA	L						20.00
	Bill Pmt -Check	10/08/2014	18140	UNION 76	7076-2245-3035-5049	1012 · Bank of America Gen'l Ckg	
	Bill	09/30/2014	7076224530355049		7076-2245-3035-5049	6175 · Vehicle Fuel	146.26
TOTA	L						146.26
	Bill Pmt -Check	10/08/2014	18141	UNITED HEALTHCARE	0035771856	1012 · Bank of America Gen'l Ckg	
	Bill	09/24/2014	0035771856	UNITED HEALTHGARE	Dental Insurance - October 2014	60182.2 · Dental & Vision Ins	791.50
TOTA		03/24/2014	0033777030		Delital Histiatibe - October 2014	OUTOZ.Z Dental & VISION IIIS	791.50
1017	<u>-</u>						791.50
	Bill Pmt -Check	10/08/2014	18142	VERIZON		1012 · Bank of America Gen'l Ckg	
	Bill	09/24/2014	012519128144592510		012519128144592510	6022 · Telephone	133.32
	Bill	09/30/2014	012561121521714508		012561121521714508	7405 · PE4-Other Expense	186.68
TOTA	L						320.00
	Bill Pmt -Check	10/08/2014	18143	VISION SERVICE PLAN	00-101789-0001	1012 · Bank of America Gen'i Ckg	
	Bill	09/30/2014	001017890001		Vision Insurance - October 2014	60182.2 · Dental & Vision Ins	112.18
191A 28	L						112.18
œ							
	Bill Pmt -Check	10/08/2014	18144	YUKON DISPOSAL SERVICE	08-K2 213849	1012 · Bank of America Gen'i Ckg	
	Bill	10/01/2014	08-k2 213849		Service for October 2014	6024 - Building Repair & Maintenance	106.53
TOTA	,L						106.53
	7.11	40/00/0044	40445	ODUO DODERT		4040 70-11-554 1 0 1/01-	
	Bill Pmt -Check	10/09/2014 09/11/2014	18145 9/11 RMPU Comm	CRAIG, ROBERT	0/44/44 Bh4Di I Standar Committee Marchine	1012 · Bank of America Gen'l Ckg	125.00
	Bill	09/16/2014	9/16 SY Recalc		9/11/14 RMPU Steering Committee Meeting 9/16/14 Safe Yield Recalculation/Board Workshop	6311 · Board Member Compensation 6311 · Board Member Compensation	125.00
	Bill	09/18/2014	9/18 Joint Projects		9/18/14 Joint IEUA/CBWM Recharge Imp. Mtg	6311 · Board Member Compensation	125.00
	Bill	09/23/2014	9/23 Land Subsidence		9/23/14 Land Subsidence Committee Meeting	6311 - Board Member Compensation	125.00
	Bill	09/25/2014	9/25 Board Mtg		9/25/14 Board Meeting	6311 - Board Member Compensation	125.00
TOTA	ıL.		-		-	· ·	625.00
	Bill Pmt -Check	10/10/2014	18146	SEVEN STAR PAINTING CO.		1012 · Bank of America Gen'l Ckg	
	Bîll	10/10/2014			Paint Executive Assistant area	6024 · Building Repair & Maintenance	250.00
TOTA	L.						250.00
	General Journal	10/11/2014	10/11/2014	Payroll and Taxes for 09/28/14-10/11/14	Payroll and Taxes for 09/28/14-10/11/14	1012 - Bank of America Gen'l Ckg	
	20,,0,0,000,000	12. 112014			Direct Deposits for 09/28/14-10/11/14	1012 · Bank of America Gen'i Ckg	22,637.56
					Employee Garnishments for 09/28/14-10/11/14	1012 · Bank of America Gen'l Ckg	358.18
					Payroll Taxes for 09/28/14-10/11/14	1012 · Bank of America Gen'l Ckg	7,339.61
							,

	Туре	Date	Num	Name	Memo	Account	Paid Amount
					Payroll Checks for 09/28/14-10/11/14	1012 · Bank of America Gen'l Ckg	906.77
				ICMA-RC	457 Employee Deductions for 09/28/14-10/11/14	1012 · Bank of America Gen'l Ckg	3,263.50
				ICMA-RC	401(a) Employee Deductions for 09/28/14-10/11/14	1012 · Bank of America Gen'l Ckg	1,093.36
TOTAL							35,598.98
	Bili Pmt -Check	10/13/2014	18147	BOWCOCK, ROBERT		1012 · Bank of America Gen'l Ckg	
	Bill	09/05/2014	9/05 Admin Mtg		9/05/14 Administrative Meeting	6311 · Board Member Compensation	125.00
	Bill	09/16/2014	9/16 SY Recalc		9/16/14 Safe Yield Recalculation/Board Workshop	6311 · Board Member Compensation	125.00
	Bill	09/18/2014	9/18 Advisory Comm		9/18/14 Advisory Committee Meeting	6311 - Board Member Compensation	125.00
TOTAL							375.00
	Bill Pmt -Check	10/13/2014	18148	DE BOOM, NATHAN	Ag Pool Member Compensation	1012 · Bank of America Gen'l Ckg	
	Bill	09/11/2014	9/11 Ag Pool Mtg	•	9/11/14 Ag Pool Meeting	8411 · Compensation	25.00
					Ag Pool Member Compensation	8470 · Ag Meeting Attend -Special	100.00
TOTAL							125.00
	Bill Pmt -Check	10/13/2014	18149	DURRINGTON, GLEN	Ag Pool Member Compensation	1012 · Bank of America Gen'l Ckg	
	Bill	09/11/2014	9/11 Ag Pool Mtg		9/11/14 Ag Pool Meeting	8411 · Compensation	25.00
T					Ag Pool Member Compensation	8470 · Ag Meeting Attend -Special	100.00
P 20 TAL	•						125.00
	Bill Pmt -Check	10/13/2014	18150	ELIE, STEVEN	Board Member Compensation	1012 · Bank of America Gen'l Ckg	
	Bill	09/16/2014	9/16 SY Recalc		9/16/14 Safe Yield Recalculation/Board Workshop	6311 · Board Member Compensation	125.00
TOTAL	-						125.00
	Bill Pmt -Check	10/13/2014	18151	FEENSTRA, BOB		1012 - Bank of America Gen'l Ckg	
	Billi	09/11/2014	9/11 Ag Pool Mtg		9/11/14 Ag Pool Meeting	8470 · Ag Meeting Attend -Special	125.00
	Bill	09/18/2014	9/18 Advisory Comm		9/18/14 Advisory Committee Meeting	8470 - Ag Meeting Attend -Special	125.00
	Bill	09/25/2014	9/25 Board Mtg		9/25/14 Board Meeting	8470 · Ag Meeting Attend -Special	125.00
TOTAL	-						375.00
	Bill Pmt -Check	10/13/2014	18152	GEYE, BRIAN	Board Member Compensation	1012 · Bank of America Gen'l Ckg	
	Bill	09/25/2014	9/25 Board Mtg		9/25/14 Board Meeting	6311 - Board Member Compensation	125.00
TOTAL	-						125.00
	Bill Pmt -Check	10/13/2014	18153	HALL, PETE*		1012 · Bank of America Gen'i Ckg	
	Bill	09/11/2014	9/11 RMPU Mtg		9/11/14 RMPU Steering Committee Meeting	8470 · Ag Meeting Attend -Special	125.00
	Bill	09/11/2014	9/11 Ag Pool Mtg		9/11/14 Ag Pool Meeting	8470 · Ag Meeting Attend -Special	125.00
	Bill	09/11/2014	9/11 Appro Pool Mtg		9/11/14 Appropriative Pool Meeting	8470 · Ag Meeting Attend -Special	125,00
	Bill	09/11/2014	9/11 Joint Projects		9/11/14 Joint IEUA/CBWM Recharge Imp. Mtg	8470 · Ag Meeting Attend -Special	125.00

	Туре	Date	Num	Name	Memo	Account	Paid Amount
	Bill	09/18/2014	9/18 Advisory Comm		9/18/14 Advisory Committee Meeting	8470 · Ag Meeting Attend -Special	125,00
	Bill	09/18/2014	9/18 SY Recalc		9/18/14 Safe Yield Recalculation Meeting	8470 · Ag Meeting Attend -Special	125.00
	Bill	09/23/2014	9/23 Land Subsidence		9/23/14 Land Subsidence Committee Meeting	8470 · Ag Meeting Attend -Special	125,00
	Bill	09/25/2014	9/25 Board Mtg		9/25/14 Board Meeting	8470 · Ag Meeting Attend -Special	125,00
TOTA	L						1,000.00
	Bill Pmt -Check	10/13/2014	18154	HUITSING, JOHN	Ag Pool Member Compensation	1012 · Bank of America Gen'l Ckg	
	Bill	09/11/2014	9/11 Ag Pool Mtg	,	9/11/14 Ag Pool Meeting	8411 · Compensation	25.00
	,				Ag Pool Member Compensation	8470 · Ag Meeting Attend -Special	100.00
TOTA	1.				3	The high manual openia.	125,00
1017							125,00
	Bill Pmt -Check	10/13/2014	18155	KOOPMAN, GENE		1012 - Bank of America Gen'i Ckg	
	Bill	09/04/2014	9/04 Form 9 Mtg		9/04/14 Form 9 Discussion Meeting	8411 · Compensation	25.00
					Ag Pool Member Meeting Compensation	8470 · Ag Meeting Attend -Special	100.00
	Bill	09/11/2014	9/11 Ag Pool Mtg		9/11/14 Ag Pool Meeting	8411 - Compensation	25.00
					Ag Pool Member Meeting Compensation	8470 · Ag Meeting Attend -Special	. 100.00
TOTA	L						250.00
-0	Bill Pmt -Check	10/13/2014	18156	KUHN, BOB		1012 · Bank of America Gen'l Ckg	
ယ	Bill	09/16/2014	9/16 SY Recalc	Korin, Bob	9/16/14 Safe Yield Recalculation/Board Workshop	6311 · Board Member Compensation	125.00
0	Bill	09/25/2014	9/25 Board Mtg		9/25/14 Board Meeting	6311 - Board Member Compensation	125.00
TOTA		00/20/2011	0,20 20d,d 111g		or 2011 17 Board Mooning	oo, i baara pieriba. Oo inperibation	250.00
1017	-						200.00
	Bîll Pmt -Check	10/13/2014	18157	MONTE VISTA WATER DIST		1012 · Bank of America Gen'l Ckg	
	Bill	09/16/2014	9/16 SY Recalc		9/16/14 Safe Yield Recalculation/Board Workshop	6311 · Board Member Compensation	125.00
	Bill	09/18/2014	9/18 Appro Pool Mtg		9/18/14 Appropriative Pool Special Meeting	6311 - Board Member Compensation	125.00
	Bill	09/25/2014	9/25 Board Mtg		9/25/14 Board Meeting	6311 · Board Member Compensation	125.00
TOTA	AL.						375.00
	Bill Pmt -Check	10/13/2014	18158	PIERSON, JEFFREY		1012 · Bank of America Gen'l Ckg	
	Bîji	09/04/2014	9/04 Form 9 Mtg		9/04/14 Form 9 Discussion	8470 · Ag Meeting Attend -Special	125.00
	Bijj	09/11/2014	9/11 RMPU Mtg		9/11/14 RMPU Steering Committee Meeting	8470 · Ag Meeting Attend -Special	125.00
	Bill	09/11/2014	9/11 Ag Pool Mtg		9/11/14 Ag Pool Meeting	8470 · Ag Meeting Attend -Special	125.00
	Bill	09/11/2014	9/11 Appro Pool Mtg		9/11/14 Appropriative Pool Meeting	8470 - Ag Meeting Attend -Special	125.00
	Bill	09/18/2014	9/18 Joint Projects		9/18/14 Joint Recharge Improvement Proj. Meeting	3 8470 · Ag Meeting Attend -Special	125.00
	Bill	09/18/2014	9/18 Advisory Comm		9/18/14 Advisory Committee Meeting	8470 · Ag Meeting Attend -Special	125.00
	Bill	09/18/2014	9/18 SY Recalc		9/18/14 Safe Yield Recalculation Meeting	8470 · Ag Meeting Attend -Special	125.00
	Bill	09/25/2014	9/25 Board Mtg		9/25/14 Board Meeting	6311 · Board Member Compensation	125.00
TOTA	AL.						1,000.00

	Туре	Date	Num	Name	Memo	Account	Paid Amount
	Bill Pmt -Check	10/13/2014	18159	PREMIERE GLOBAL SERVICES	17122134	1012 · Bank of America Gen'l Ckg	
	Bill	09/30/2014	17122134		WM Coordination call on 9/01	6909.1 · OBMP Meetings	4.05
					WM Coordination call on 9/03	6909.1 - OBMP Meetings	4.07
					Call to discuss City of Ontario call on 9/08	8512 · Meeting Expense	8.77
					Non-Ag meeting call on 9/11	8512 · Meeting Expense	20.13
					Court issues call on 9/17	6909.1 · OBMP Meetings	47.10
					WM Coordination call on 9/22	6909.1 · OBMP Meetings	19.47
					WM Coordination call on 9/22	6909,1 · OBMP Meetings	4.05
					Call with Rossi - WMWD on 9/23	8312 · Meeting Expenses	26.07
					Call re Board agenda on 9/23	6312 · Meeting Expenses	32.27
					Fee - General	6022 · Telephone	49.00
					Fee - Confidential	6022 · Telephone	49.00
TOTAL	L						263.98
	Bill Pmt -Check	10/13/2014	18160	PUBLIC EMPLOYEES' RETIREMENT SYSTEM	Payor #3493	1012 · Bank of America Gen'l Ckg	
	General Journal	09/27/2014	09/27/2014	PUBLIC EMPLOYEES' RETIREMENT SYSTEM	CalPERS Retirement for 09/14/14-09/27/14	2000 · Accounts Payable	7,899.15
TOTA							7,899.15
ס	Bill Pmt -Check	10/13/2014	18161	RODRIGUEZ, ARNOLD		1012 · Bank of America Gen'l Ckg	
ယ	Bill	09/11/2014	9/11 Appro Pool Mtg		9/11/14 Appropriative Pool Meeting	6311 - Board Member Compensation	125.00
	Bill	09/16/2014	9/16 SY Recalc		9/16/14 Safe Yield Recalculation/Board Workshop	6311 - Board Member Compensation	125.00
TOTA	L						250.00
	Bill Dark Charle	40/42/2044	49400	VANDEN HEIDEL OFOFFDEV	6311	4040. Domk of Benedica Coult Clar	
	Bill Pmt -Check Bill	10/13/2014	18162	VANDEN HEUVEL, GEOFFREY		1012 · Bank of America Gen'i Ckg	105.00
	Bill	09/11/2014 09/16/2014	9/11 Ag Pool Mtg 9/16 SY Recalc		9/11/14 Ag Pool Meeting	6311 · Board Member Compensation	125.00
TOT4:		09/16/2014	9/16 ST Recaid		9/16/14 Safe Yield Recalculation/Board Workshop	6311 · Board Member Compensation	125.00
TOTA	L						250.00
	Bill Pmt -Check	10/13/2014	18163	VANDEN HEUVEL, ROB	Ag Pool Member Compensation	1012 · Bank of America Gen'l Ckg	
	Bill	09/11/2014	9/11 Ag Pool Mtg		9/11/2014 Pool Meeting	8411 · Compensation	25.00
					Ag Pool Member Compensation	8470 · Ag Meeting Attend -Special	100.00
TOTA	L						125.00
	Bill Pmt -Check	10/13/2014	18164	WESTERN DENTAL SERVICES, INC.	11882	1012 · Bank of America Gen'l Ckg	
	Bill	10/08/2014	11882		Dental Insurance - October 2014	60182.2 · Dental & Vision Ins	15,00
TOTA	L.						15.00
	Bill Dark Objects	40/40/004 1	4940#	OFWEN STAD DAINTING GO		4040 Pauls of America Court Ct	
	Bill Pmt -Check	10/13/2014	18165	SEVEN STAR PAINTING CO.	Paint autoido of Evacutivo Assistante area	1012 · Bank of America Gen'l Ckg	90.00
		10/13/2014			Paint outside of Executive Assistant's area	6024 - Building Repair & Maintenance	80.00
TOTA	L						80.08

	Туре	Date	Num	Name	Memo	Account	Paid Amount
	Check	10/15/2014	10/15/2014	Service Charge	Service Charge	1012 · Bank of America Gen'i Ckg	
					Service Charge	6039.1 · Banking Service Charges	416.27
TOTAL	L						416.27
	Bill Pmt -Check	10/21/2014	18166	CORELOGIC INFORMATION SOLUTIONS	81287692	1012 · Bank of America Gen'l Ckg	
	Bill	09/30/2014	81287692		81287692	7103.7 · Grdwtr Qual-Computer Svc	62.50
					81287692	7101.4 · Prod Monitor-Computer	62.50
TOTA	L						125.00
	Bill Pmt -Check	10/21/2014	18167	HOGAN LOVELLS	2845034	1012 · Bank of America Gen'l Ckg	
	Bill	09/30/2014	2845034		Non-Ag Pool Legal Services - August 2014	8567 · Non-Ag Legal Service	9,996.92
TOTA	L						9,996.92
	Bill Pmt -Check	10/21/2014	18168	THOMAS HARDER & CO	8	1012 · Bank of America Gen'l Ckg	
	Bill	09/30/2014	8		September 2014	8306 · Consulting/Engineering Services	2,867.56
TOTA	L						2,867.56
Р3	Bill Pmt -Check	10/21/2014	18169	VERIZON WIRELESS	9733190574	1012 · Bank of America Gen'i Ckg	
2	Bill	10/15/2014	9733190574		Monthly service	6022 · Telephone	295.75
TOTA	L						295.75
	Bill Pmt -Check	10/23/2014	18170	ZANGWILL, BRADLEY		1012 · Bank of America Gen'l Ckg	
	Bill	10/22/2014			Holiday card pictures, website pictures	6147 · Other Admin Expenses	300.00
TOTA	L						300.00
	General Journal	10/25/2014	10/25/14	Payroll and Taxes for 10/12/14-10/25/14	Payroll and Taxes for 10/12/14-10/25/14	1012 · Bank of America Gen'l Ckg	
					Direct Deposits for 10/12/14-10/25/14	1012 · Bank of America Gen'l Ckg	21,043.34
					Employee Garnishments for 10/12/14-10/25/14	1012 · Bank of America Gen'l Ckg	379.03
					Payroll Taxes for 10/12/14-10/25/14	1012 · Bank of America Gen'l Ckg	6,640,39
					Payroll Checks for 10/12/14-10/25/14	1014 · Bank of America P/R Ckg	972.74
				ICMA-RC	457 Employee Deductions for 10/12/14-10/25/14	1012 · Bank of America Gen'l Ckg	3,263.50
				ICMA-RC	401(a) Employee Deductions for 10/12/14-10/25/14	4 1012 · Bank of America Gen'l Ckg	1,093,36
TOTA	L						33,392.36
	Bill Pmt -Check	10/29/2014	18171	BANK OF AMERICA	XXXX-XXXX-XXXX-9341	1012 · Bank of America Gen'l Ckg	
	Bill	09/30/2014	XXXX-XXXX-XXXX-9341		Purchase half size tabs for Guidance Docs	6031.7 · Other Office Supplies	116.96
					Subscription for Chino Champion newspaper	6112 · Subscriptions/Publications	35.00
					Supples for 9/12/14 pre-Ag Pool meeting	8412 - Meeting Expenses	112.69
					Registration fee for Joswiak-CalPERS Forum	6192 · Training & Seminars	350.00

	Туре	Date	Num	Name	Memo	Account	Paid Amount
					Supplies for Board Workshop on 9/16/14	6312 · Meeting Expenses	40,37
					Order paper towel rolls for office restrooms	6031,7 · Other Office Supplies	103.22
					PK meeting w/Bob Bowcock	6312 · Meeting Expenses	66.52
					PK meeting w/Rick Hansen	8312 · Meeting Expenses	21.95
					Fastrack replenishment	6174 · Public Transportation	30.00
					Registration fee-Nakano-GRA Course at UC Davis	6193.2 · Conference - Registration Fee	405.00
					Registration fee-Truong-GRA Course at UC Davis	6193.2 - Conference - Registration Fee	405.00
					Gas-rental car-PK-GRA Land Subsidence	6191 · Conferences - General	6.75
					Rental car-PK-GRA Land Subsidence Symposium	6191 · Conferences - General	110.24
					Airport parking-PK-GRA Land Subsidence Sympos	i 6191 · Conferences - General	36.00
					Hotel-Nakano-GRA Course at UC Davis	6191 · Conferences - General	341.26
					Hotel-Truong-GRA Course at UC Davis	6191 · Conferences - General	341.26
					Internet access/service for PK	6053 · Internet Expense	159,96
					PK meeting w/Mark Kinsey	6312 · Meeting Expenses	43.64
					Registration fee-Truong-Webinar re Minute Taking	6192 · Training & Seminars	49.00
					Airfare-Truong-GRA Course at UC Davis	6191 - Conferences - General	191.70
					Early bird check in for above flight	6191 · Conferences - General	25.00
					Airfare-Nakano-GRA Course at UC Davis	6191 · Conferences - General	191.70
שר					Early bird check in for above flight	6191 · Conferences - General	25.00
ယ					PK meeting w/Steve Elie, Terry Catlin	6312 · Meeting Expenses	61.78
-					Purchase "Robert's Rules Made Simple' for office	6031.7 · Other Office Supplies	139.58
					PK meeting w/Bob Kuhn	6312 · Meeting Expenses	11.64
TOTA	L.,						3,421.22
	Bill Pmt -Check	10/29/2014	18172	CALPERS	1394905143	1012 · Bank of America Gen'l Ckg	
	Bill	10/15/2014	1394905143		Medical Insurance - November 2014	60182.1 · Medical Insurance	6,683.72
TOTA	L						6,683.72
	Bill Pmt -Check	10/29/2014	18173	CUCAMONGA VALLEY WATER DISTRICT	Lease due November 1, 2014	1012 · Bank of America Gen'l Ckg	
	Bili	10/21/2014			Lease due November 1, 2014	1422 · Prepaid Rent	6,283.20
TOTA	L						6,283.20
	Bill Pmt -Check	10/29/2014	18174	GREAT AMERICA LEASING CORP.	15998038	1012 - Bank of America Gen'l Ckg	
	Bill	10/21/2014	15998038		Invoice	6043.1 · Ricoh Lease Fee	3,252.70
					Usage for Color Copies	6043.2 · Ricoh Usage & Maintenance Fee	552.69
TOTA	L						3,805.39
					•		
	Bill Pmt -Check	10/29/2014	18175	LEGAL SHIELD	0111802	1012 · Bank of America Gen'l Ckg	
	Bill	10/21/2014	0111802		Employee deductions - October 2014	60194 - Other Employee Insurance	51.80
TOTA	l						51.80

	Туре	Date	Num	Name	Memo	Account	Paid Amount
	Bili Pmt -Check	10/29/2014 10/21/2014	18176 6684246	PITNEY BOWES CREDIT CORPORATION	6684246 Postage meter lease	1012 - Bank of America Gen'l Ckg	548.66
TOTA		10/21/2014			r Ostage Meter lease	0044 - Losidde Merel Tease	548.66
1017.	_						340.00
	Bill Pmt -Check	10/29/2014	18177	PUBLIC EMPLOYEES' RETIREMENT SYSTEM	Payor #3493	1012 · Bank of America Gen'l Ckg	
	General Journal	10/11/2014	10/11/2014	PUBLIC EMPLOYEES' RETIREMENT SYSTEM	CalPERS Retirement for 09/28/14-10/11/14	2000 - Accounts Payable	7,899.15
TOTA	L						7,899.15
	Bill Pmt -Check	10/29/2014	18178	STAULA, MARY L	Retiree Medical	1012 - Bank of America Gen'l Ckg	
	Bill	10/31/2014				60182.4 · Retiree Medical	28.49
TOTA	L						28,49
	Bill Pmt -Check	10/29/2014	18179	THREE VALLEYS MUNICIPAL WATER DIST	October 30, 2014 Leadership Breakfast	1012 · Bank of America Gen'i Ckg	
	Bill	10/22/2014			October 30, 2014 Leadership Breakfast-Maurizio	6192 · Training & Seminars	20.00
TOTA	L						20.00
	Bill Pmt -Check	10/29/2014	18180	TW TELECOM	06552906	1012 · Bank of America Gen'l Ckg	
ס	Rill	10/29/2014	06552906	1 An LECECOLAL	06552906	6053 · Internet Expense	1,033.64
ώ Ατ έ ΤΑ	1	1012112011	0000000		50002000	OCCO THE EXPENSE	1,033.64
	_						1,000.0
	Bili Pmt -Check	10/29/2014	18181	BROWNSTEIN HYATT FARBER SCHRECK		1012 · Bank of America Gen'l Ckg	
	Bill	09/30/2014	580106		580106	6078 · BHFS Legal - Miscellaneous	7,860.60
					Misc. Expenses	6375 · BHFS Legal - Board Meeting	563.25
					Misc. Expenses	6907.42 · Safe Yield Recalculation	290.40
					Misc. Expenses	8375 · BHFS Legal - Appropriative Pool	274.65
					Misc. Expenses	8475 · BHFS Legal - Agricultural Pool	124.65
					Misc. Expenses	8575 · BHFS Legal - Non-Ag Pool	124.66
	Bill	09/30/2014	580107		Personnel	6073 · BHFS Legal - Personnel Matters	1,473.30
					Alvarez-CalPERS	6073 · BHFS Legal - Personnel Matters	3,505.95
					Molino	6073 · BHFS Legal - Personnel Matters	40.50
	Bill	09/30/2014	580108		Audit Letter	6078 · BHFS Legal - Miscellaneous	721.80
	Bill	09/30/2014	580109		580109	6907.34 · Santa Ana River Water Rights	3,484.80
	Bill	09/30/2014	580110		580110	6907.33 · Desalter/Hydraulic Control	63.00
	Bill	09/30/2014	580111		580111	6275 · BHFS Legal - Advisory Committee	848,68
	Bill	09/30/2014	580112		580112	6375 · BHFS Legal - Board Meeting	3,335.85
	Bill	09/30/2014	580113		580113	8375 · BHFS Legal - Appropriative Pool	1,764.00
	Bill Bill	09/30/2014 09/30/2014	580114 580115		580114 580115	8475 - BHFS Legal - Agricultural Pool	1,764.00
	Bill	09/30/2014	580115		580116	8575 · BHFS Legal - Non-Ag Pool 6074 · BHFS Legal - Interagency Issues	. 1,890.00 105.30
	- m	00/00/2014	300110		000110	COV- DITTO LEGISI - Interagericy issues	100.00

	Туре	Date	Num	Name	Memo	Account	Paid Amount
	Bill	09/30/2014	580117		580117	6077 · BHFS Legal - Party Status Maint	1,310.40
	Bill	09/30/2014	580118		580118	6907.39 · Recharge Master Plan	4,638,60
	Bill	09/30/2014	580119		580119	6907.42 · Safe Yield Recalculation	37,766.96
	Bill	09/30/2014	580120		580120	6078.12 · CCG Motion	1,038.60
TOTA	L						72,989.95
	Bill Pmt -Check	10/30/2014	18182	MCLAUGHLIN, WILLIAM		1012 · Bank of America Gen'l Ckg	
	Bill	10/30/2014			Manual payroll check for OT left off payroll	6011 · WM Staff Salaries	158.83
TOTA	l.						158.83
	General Journal	10/31/2014	10/31/2014	Wage Works FSA Direct Debits - Oct 2014	Wage Works FSA Direct Debits - Oct 2014	1012 · Bank of America Gen'l Ckg	
					Wage Works FSA Direct Debits - Oct 2014	1012 · Bank of America Gen'l Ckg	669,60
					Wage Works FSA Direct Debits - Oct 2014	1012 · Bank of America Gen'i Ckg	669.60
					Wage Works FSA Direct Debits - Oct 2014	1012 · Bank of America Gen'l Ckg	669.60
					Wage Works FSA Direct Debits - Oct 2014	1012 - Bank of America Gen'i Ckg	81,50
TOTA	L						2,090.30
						Total Disbursements:	405,675.26

THIS PAGE

HAS

INTENTIONALLY

BEEN LEFT

BLANK

FOR PAGINATION



CHINO BASIN WATERMASTER

9641 San Bernardino Road, Rancho Cucamonga, Ca 91730 Tel: 909.484.3888 Fax: 909.484.3890 www.cbwm.org

PETER KAVOUNAS, P.E. General Manager

STAFF REPORT

DATE:

January 8, 2015

TO:

Pool Committee Members

SUBJECT:

VISA Check Detail Report - Financial Report B2 (October 31, 2014)

SUMMARY

Issue: Record of VISA credit card payment disbursed for the month of October 31, 2014.

Recommendation: Receive and file VISA Check Detail Report for October 31, 2014 as presented.

Financial Impact: Funds disbursed were included in the FY 2014/15 "Amended" Watermaster Budget.

Future Consideration

Appropriative Pool: January 8, 2015; Receive and File Non-Agricultural Pool: January 8, 2015; Receive and File Agricultural Pool: January 8, 2015; Receive and File Advisory Committee: January 15, 2015; Receive and File

Watermaster Board: January 22, 2015; Receive and File (Normal Course of Business)

ACTIONS: January 8, 2015 – Appropriative Pool – January 8, 2015 – Non-Agricultural Pool – January 8, 2015 – Agricultural Pool – January 15, 2015 – Advisory Committee – January 22, 2015 – Watermaster Board –

BACKGROUND

A monthly VISA Check Detail report is provided to keep all members apprised of Watermaster expenditures charged against the General Manager, Assistant General Manager and Chief Financial Officer's Bank of America VISA card.

DISCUSSION

The total cash disbursement during the month of October 2014 was \$3,421.22. The payment was processed by check number 18171 dated October 29, 2014. The monthly charges for October 2014 of \$3,421.22 were for routine and customary expenditures and properly documented with receipts.

ATTACHMENTS

1. Financial Report - B2

Туре	Num	Date	Name	Memo	Account	Paid Amount
Bill Pmt -Check	10/29/2014	18171	BANK OF AMERICA	XXXX-XXXX-XXXX-9341	1012 ⋅ Bank of America Gen'l Ckg	
Bill	09/30/2014	xxxx-xxxx-xx	XX-9341	Purchase half size tabs for Guidance Docs	6031.7 · Other Office Supplies	116.96
				Subscription for Chino Champion newspaper	6112 - Subscriptions/Publications	35.00
				Supples for 9/12/14 pre-Ag Pool meeting	8412 · Meeting Expenses	112.69
				Registration fee for Joswiak-CalPERS Forum	6192 · Training & Seminars	350.00
				Supplies for Board Workshop on 9/16/14	6312 · Meeting Expenses	40.37
				Order paper towel rolls for office restrooms	6031.7 · Other Office Supplies	103.22
				PK meeting w/Bob Bowcock	6312 · Meeting Expenses	66,52 .
				PK meeting w/Rick Hansen	8312 · Meeting Expenses	21,95
				Fastrack replenishment	6174 · Public Transportation	30.00
				Registration fee-Nakano-GRA Course at UC Davis	6193.2 · Conference - Registration Fee	405.00
				Registration fee-Truong-GRA Course at UC Davis	6193.2 · Conference - Registration Fee	405.00
				Gas-rental car-PK-GRA Land Subsidence	6191 - Conferences - General	6.75
				Rental car-PK-GRA Land Subsidence Symposium	6191 · Conferences - General	110.24
				Airport parking-PK-GRA Land Subsidence Symposium	6191 · Conferences - General	36.00
				Hotel-Nakano-GRA Course at UC Davis	6191 - Conferences - General	341.26
				Hotel-Truong-GRA Course at UC Davis	6191 · Conferences - General	341.26
				Internet access/service for PK	6053 - Internet Expense	159,96
70				PK meeting w/Mark Kinsey	6312 · Meeting Expenses	43,64
ω				Registration fee-Truong-Webinar re Minute Taking	6192 · Training & Seminars	49.00
				Airfare-Truong-GRA Course at UC Davis	6191 · Conferences - General	191.70
				Early bird check in for above flight	6191 · Conferences - General	25.00
				Airfare-Nakano-GRA Course at UC Davis	6191 · Conferences - General	191.70
				Early bird check in for above flight	6191 · Conferences - General	25.00
				PK meeting w/Steve Elie, Terry Catlin	6312 · Meeting Expenses	61.78
				Purchase "Robert's Rules Made Simple' for office	6031.7 - Other Office Supplies	139.58
				PK meeting w/Bob Kuhn	6312 - Meeting Expenses	11.64
TOTAL					Total Disbursements:	3,421.22

THIS PAGE

HAS
INTENTIONALLY
BEEN LEFT
BLANK
FOR PAGINATION



CHINO BASIN WATERMASTER

9641 San Bernardino Road, Rancho Cucamonga, Ca 91730 Tel: 909.484.3888 Fax: 909.484.3890 www.cbwm.org

PETER KAVOUNAS, P.E. General Manager

STAFF REPORT

DATE:

January 8, 2015

TO:

Pool Committee Members

SUBJECT:

Combining Schedule of Revenue, Expenses and Changes in Working Capital for the

Period July 1, 2014 through October 31, 2014 - Financial Report B3 (October 31,

2014)

SUMMARY

<u>Issue</u>: Record of Revenue, Expenses and Changes in Working Capital for the Period July 1, 2014 through October 31, 2014.

Recommendation: Receive and file Combining Schedule of Revenue, Expenses and Changes in Working Capital for the Period July 1, 2014 through October 31, 2014 as presented.

<u>Financial Impact</u>: Funds disbursed were included in the FY 2014/15 "Amended" Watermaster Budget.

Future Consideration

Appropriative Pool: January 8, 2015; Receive and File Non-Agricultural Pool: January 8, 2015; Receive and File Agricultural Pool: January 8, 2015; Receive and File Advisory Committee: January 15, 2015; Receive and File

Watermaster Board: January 22, 2015; Receive and File (Normal Course of Business)

ACTIONS:

January 8, 2015 – Appropriative Pool – January 8, 2015 – Non-Agricultural Pool – January 8, 2015 – Agricultural Pool – January 15, 2015 – Advisory Committee – January 22, 2015 – Watermaster Board –

BACKGROUND

A Combining Schedule of Revenue, Expenses and Changes in Working Capital for the period July 1, 2014 through October 31, 2014 is provided to keep all members apprised of the FY 2014/15 cumulative Watermaster revenues, expenditures and changes in working capital for the period listed.

DISCUSSION

The Combining Schedule of Revenue, Expenses and Changes in Working Capital has been created from various financial reports and statements created from QuickBooks Enterprise Solutions 15.0, the Watermaster accounting system. The Combining Schedule provided balances to the supporting documentation in the Watermaster accounting system as presented.

ATTACHMENTS:

1. Financial Report - B3

CHINO BASIN WATERMASTER COMBINING SCHEDULE OF REVENUE, EXPENSES AND CHANGES IN WORKING CAPITAL FOR THE PERIOD JULY 1, 2014 THROUGH OCTOBER 31, 2014

		OPTIMUM	POOL ADMINISTRA	TION & SPECIA	L PROJECTS	GROUNDWATER O	PERATIONS	; <u> </u>	······································	AMENDED
	WATERMASTER	BASIN	APPROPRIATIVE	AG	NON-AG	GROUNDWATER	SB222	LAIF	GRAND	BUDGET
	ADMINISTRATION	MANAGEMENT	POOL	POOL	POOL	REPLENISHMENT	FUNDS	VALUE ADJ.	TOTALS	2014-2015
Administrative Revenues:			<u></u>							
Administrative Assessments										7,459,250
Interest Revenue	4EE 007		2,857	291	53				3,200	25,800
Mutual Agency Project Revenue Grant Income	155,607								155,607	155,331
Miscellaneous Income									-	0
Total Revenues	155,607		2,857	291	53				158,807	7,640,381
, otal (1010), 000	,,,,,,,,,,,,,,,,,,,,,,,,,,,,,,,,,,,,,,,		2,007	201					100,001	1,040,001
Administrative & Project Expenditures:										
Watermaster Administration	394,982								394,982	1,137,511
Watermaster Board-Advisory Committee	59,483								59,483	228,826
Ag Pool Misc. Expense - Ag Fund									-	400
Pool Administration		405 504	54,273	55,370	33,969				143,611	601,185
Optimum Basin Mgmt Administration OBMP Project Costs		495,531 681,614							495,531	1,333,696
Debt Service		415,978							681,614	3,427,282
Basin Recharge Improvements		410,870							415,978	431,740 1,674,877
Education Funds Use									-	1,074,077
Mutual Agency Project Costs									_	10,000
Total Administrative/OBMP Expenses	454,465	1,593,124	54,273	55,370	33,969	-	-		2,191,200	8,845,517
Net Administrative/OBMP Expenses	(298,859)	(1,593,124)	<u> </u>		·					
Allocate Net Admin Expenses To Pools	298,859	-	216,372	72,665	9,822				-	
Allocate Net OBMP Expenses To Pools	***************************************	1,177,146	852,246	286,212	38,687				-	
Allocate Debt Service to App Pool		415,978	415,978						-	
			414,247	(414,247)					-	
Total Expenses			1,953,115	-	82,479	_	-	Re	2,191,200	8,845,517
Net Administrative Income			(1,950,258)	291	(82,426)	-	-	-	(2,032,393)	(1,205,136)
Other Income/(Expense)										
Replenishment Water Assessments									-	0
Non-Ag Stored Water Purchases									-	0
Exhibit "G" Non-Ag Pool Water									-	0
Interest Revenue						381			381	0
MWD Water Purchases									-	0
Non-Ag Stored Water Purchases									-	0
Exhibit "G" Non-Ag Pool Water									-	0
MWD Water Purchases Groundwater Replenishment							-		-	0
LAIF - Fair Market Value Adjustment									-	0
Refund-Excess Reserves									_	0
Refund-Recharge Debt									_	0
Net Other Income/(Expense)						381	-		381	0
Net Transfers To/(From) Reserves		(2,032,012)	(1,950,258)	291	(82,426)	381		be.	(2,032,012)	(1,205,136)
Modeling Conital July 4, 2044			F 070 000	470.004	400.544	600.005	450.054	0.400	6 707 000	
Working Capital, July 1, 2014			5,373,896	479,894 480,184	120,514 38,088	633,295 633,676	158,251	2,120	6,767,969	4 70 F 0 F 7
Working Capital, End Of Period			3,423,637	400,104	30,088	033,676	158,251	2,120	4,735,957	4,735,957
13/14 Assessable Production			100,165,551	33,638,883	4,546.972				138.351.406	
13/14 Production Percentages			72.399%	24.314%	3.287%				100.000%	

^{*}Fund balance transfer as agreed to in the Peace Agreement.

CHINO BASIN WATERMASTER COMBINING SCHEDULE OF REVENUE, EXPENSES AND CHANGES IN WORKING CAPITAL FOR THE PERIOD JULY 1, 2014 THROUGH OCTOBER 31, 2014

	OPTIMUM	POOL ADMINIST	RATION & SPECI	AL PROJECTS	GROUNDWATER C	PERATIONS			AMENDED
WATERMASTER	BASIN	APPROPRIATIVE	AG	NON-AG	GROUNDWATER	\$B222	LAIF	GRAND	BUDGET
ADMINISTRATION	MANAGEMENT	POOL.	POOL	POOL	REPLENISHMENT	FUNDS	VALUE ADJ.	TOTALS	2014-2015

N:\Administration\Meetings - Agendas & Minutes\2015\Staff Letters\(20150108 - 83 Combining Schedule (Oct 2014),xis\)Jui2014-Oct2014



CHINO BASIN WATERMASTER

9641 San Bemardino Road, Rancho Cucamonga, Ca 91730 Tel: 909.484.3888 Fax: 909.484.3890 www.cbwm.org

PETER KAVOUNAS, P.E. General Manager

STAFF REPORT

DATE:

January 8, 2015

TO:

Pool Committee Members

SUBJECT:

Treasurer's Report of Financial Affairs for the Period October 1, 2014 through October

31, 2014 - Financial Report B4 (October 31, 2014)

SUMMARY

Issue: Record of increases or decreases in the cash position, assets and liabilities of Watermaster for the Period of October 1, 2014 through October 31, 2014.

Recommendation: Receive and file Treasurer's Report of Financial Affairs for the Period October 1, 2014 through October 31, 2014 as presented.

Financial Impact: Funds disbursed were included in the FY 2014/15 "Amended" Watermaster Budget.

Future Consideration

Appropriative Pool: January 8, 2015; Receive and File Non-Agricultural Pool: January 8, 2015; Receive and File Agricultural Pool: January 8, 2015; Receive and File Advisory Committee: January 15, 2015; Receive and File

Watermaster Board: January 22, 2015; Receive and File (Normal Course of Business)

<u>ACTIONS:</u> January 8, 2015 – Appropriative Pool – January 8, 2015 – Non-Agricultural Pool – January 8, 2015 – Agricultural Pool – January 15, 2015 - Advisory Committee - January 22, 2015 - Watermaster Board -

BACKGROUND

A Treasurer's Report of Financial Affairs for the Period October 1, 2014 through October 31, 2014 is provided to keep all members apprised of the total cash in banks (Bank of America, LAIF, and CalTRUST) and on hand at the Watermaster office (petty cash) at the end of the period stated. The Treasurer's Report details the change (increase or decrease) in the overall cash position of Watermaster, as well as the changes (increase or decrease) to the assets and liabilities section of the balance sheet. The report also provides a detailed listing of all deposits and/or withdrawals in the California State Treasurer's Local Agency Investment Fund (LAIF) and/or CalTRUST, the most current effective yield as of the last quarter, and the ending balance in LAIF as of the reporting date.

DISCUSSION

The Treasurer's Report of Financial Affairs has been created from various financial reports and statements created from QuickBooks Enterprise Solutions 15.0, the Watermaster accounting system. The Treasurer's Report provided, balances to the supporting documentation in the Watermaster accounting system, as well as the supporting bank statements.

ATTACHMENTS

1. Financial Report - B4

CHANGE IN CASH POSITION DUE TO:

CHINO BASIN WATERMASTER TREASURER'S REPORT OF FINANCIAL AFFAIRS FOR THE PERIOD OCTOBER 1, 2014 THROUGH OCTOBER 31, 2014

	DEPOSITORIES: Cash on Hand - Petty Cash Bank of America Governmental Checking-Demand Deposits Zero Balance Account - Payroll Local Agency Investment Fund - Sacramento		\$ \$	420,176	\$	500 420,176 5,056,678
	TOTAL CASH IN BANKS AND ON HAND TOTAL CASH IN BANKS AND ON HAND	10/31/2014 9/30/2014			\$	5,477,354 5,723,841
	PERIOD INCREASE (DECREASE)				_\$	(246,487)
CASH POSITION DUE TO:						
Decrease/(Increase) in Assets:	Accounts Receivable Assessments Receivable				\$	159,188 -
(Decrease)/Increase in Liabilities	Prepaid Expenses, Deposits & Other Current Assets Accounts Payable Accrued Payroli, Payroli Taxes & Other Current Liabilities Transfer to/(from) Reserves				-	(14,386) (630) 12,773 (403,432)
	PERIOD INCREASE (DECREASE)				_\$_	(246,487)

	Petty Cash	G	ovt'l Checking Demand	Z	ero Balance Account Payroll	Local Agency vestment Funds	Totals
SUMMARY OF FINANCIAL TRANSACTIONS: Balances as of 9/30/2014 Deposits Transfers Withdrawals/Checks	\$ 500 - -	\$	670,244 155,607 (90,730) (314,945)	\$	(90,730) 90,730	\$ 5,053,097 3,581 - -	\$ 5,723,841 159,188 (181,460) (224,215)
Balances as of 10/31/2014	\$ 500	\$	420,176	\$	-	\$ 5,056,678	\$ 5,477,354
PERIOD INCREASE OR (DECREASE)	\$ ***	\$	(250,069)	\$		\$ 3,581	\$ (246,487)

CHINO BASIN WATERMASTER TREASURER'S REPORT OF FINANCIAL AFFAIRS FOR THE PERIOD OCTOBER 1, 2014 THROUGH OCTOBER 31, 2014

INVESTMENT TRANSACTIONS

Effective Date	Transaction	Depository	,	Activity	Redeemed	Days to Maturity	Interest Rate(*)	Maturity Yield
10/15/2014	Interest		\$	3,581				
TOTAL INVEST	MENT TRANSAC	CTIONS	\$	3,581	-	- >		

^{*} The earnings rate for L.A.I.F. is a daily variable rate; 0.24% was the effective yield rate at the Quarter ended September 30, 2014.

INVESTMENT STATUS October 31, 2014

Financial Institution	Principal Amount	Number of Days	Interest Rate	Maturity Date
Local Agency Investment Fund	\$ 5,056,678			
TOTAL INVESTMENTS	\$ 5,056,678			

Funds on hand are sufficient to meet all foreseen and planned Administrative and project expenditures during the next six months.

All investment transactions have been executed in accordance with the criteria stated in Chino Basin Watermaster's Investment Policy.

Respectfully submitted,

Joseph S. Joswiak Chief Financial Officer

Chino Basin Watermaster

N:\Administration\Meetings - Agendas & Minutes\2015\Staff Letters\[20150108 - B4 Treasurers Report (Oct 2014).xls]Oct2014



CHINO BASIN WATERMASTER

9641 San Bernardino Road, Rancho Cucamonga, Ca 91730 Tel: 909.484.3888 Fax: 909.484.3890 www.cbwm.org

PETER KAVOUNAS, P.E. General Manager

STAFF REPORT

DATE:

January 8, 2015

TO:

Pool Committee Members

SUBJECT:

Budget vs. Actual Report for the Period July 1, 2014 through October 31, 2014 -

Financial Report B5 (October 31, 2014)

SUMMARY

<u>Issue</u>: Record of revenues and expenses of Watermaster for the Period of July 1, 2014 through October 31, 2014.

Recommendation: Receive and file Budget vs. Actual Report for the Period July 1, 2014 through October 31, 2014 as presented.

<u>Financial Impact</u>: Funds disbursed were included in the FY 2014/15 "Amended" Watermaster Budget.

Future Consideration

Appropriative Pool: January 8, 2015; Receive and File Non-Agricultural Pool: January 8, 2015; Receive and File Agricultural Pool: January 8, 2015; Receive and File Advisory Committee: January 15, 2015; Receive and File

Watermaster Board: January 22, 2015; Receive and File (Normal Course of Business)

ACTIONS:

January 8, 2015 – Appropriative Pool – January 8, 2015 – Non-Agricultural Pool – January 8, 2015 – Agricultural Pool – January 15, 2015 – Advisory Committee – January 22, 2015 – Watermaster Board –

BACKGROUND

A Budget vs. Actual Report for the period July 1, 2014 through October 31, 2014 is provided to keep all members apprised of the total revenues and expenses for the current fiscal year. The expense section is categorized into four distinct sections. Those sections are: General and Administrative Expenses; Optimum Basin Management Program Expenses; Project Expenses; and Other Income/Expenses. The Budget vs. Actual report has been created from QuickBooks Enterprise Solutions 15.0, the Watermaster accounting system. The Budget vs. Actual report provided, balances to the supporting documentation in the Watermaster accounting system, as well as the supporting bank statements.

DISCUSSION

PREVIOUSLY REPORTED ACTIONS

The first Budget Amendment was approved during the August 2014 meetings as a result of the adoption of Task Order No. 2 for the Lower Day Basin RMPU Improvement Project of \$49,000 and Task Order No. 8 for the San Sevaine Basin RMPU Improvement Project of \$175,000. The Watermaster Board approved Budget Amendment Form (A-14-07-01) on August 28, 2014. Budget Amendment Form (A-14-07-01) in the amount of \$224,000 increased the FY 2014/15 budget from \$7,316,381 to \$7,540,381. Budget Amendment Form (A-14-07-01) was recorded to the accounting records for the accounting period ending July 31, 2014, and is included in this financial report. The amount of \$49,000 was included in account (7690.8) Lower Day Basin RMPU (Task Order #2) and the amount of \$175,000 was included in account (7690.4) San Sevaine Recharge Improvement (Task Order #8).

During the creation and development of the FY 2014/15 budget, the Land Subsidence Committee recommended specific projects and activities to be included as part of the Engineering Services. During this development period, it was not anticipated that an update to the Subsidence Management Plan for the Chino Basin (MZ1) would be needed. In July 2014, the Land Subsidence Committee recommended an update to the Subsidence Management Plan for the Chino Basin (MZ1) be completed and requested a scope, budget, and project of work be developed and presented to the Pools, Advisory and Board by Wildermuth Environmental, Inc., which was subsequently completed during the month of September. The second Budget Amendment (A-14-08-01) in the amount of \$100,000 was approved by the Watermaster Board on September 25, 2014 for the specific purpose of updating the Subsidence Management Plan for the Chino Basin MZ1 area. The Budget Amendment Form (A-14-08-01) in the amount of \$100,000 increased the FY 2014/15 budget from \$7,540,381 to \$7,640,381. The Budget Amendment Form (A-14-08-01) was recorded to the accounting records for the accounting period ending August 31, 2014. The amount of \$100,000 was added to an existing account (7402) Mgmt Zone Strategies-Engineering.

During the month of July 2014, the "Carry Over" funding was calculated. The Total "Carry Over" funding amount of \$1,205,135.82 has been posted to the general ledger accounts. The total amount of \$1,205,135.82 consisted of \$609,855.82 "Carried Over" from FY 2011/12 and FY 2012/13 and \$595,280 "Carried Over" from FY 2013/14. More detailed information is provided regarding this issue under the "Carry Over" Funding section.

CURRENT MONTH

Year-To-Date (YTD) for the four months ending October 31, 2014, all but two categories were at or below the projected budget. The two categories over budget were the Watermaster Legal Services (6070's) which were over budget by \$13,691 or 17.6% as a result of continued legal interaction between CalPERS and BHFS staff regarding the upcoming Alvarez administrative hearing. The Appropriative Pool Administrative Expenses (8300's) were over budget by \$6,254 or 13.0% as a result of ongoing consulting expenses related to the Safe Yield Recalculation project not budgeted for in the FY 2014/15 budget. Overall, the (YTD) Actual Expenses were \$2,032,393 or 60.3% below the (YTD) Budgeted Expenses of \$5,116,376.

There was a Budget Transfer (T-14-10-01) presented and approved for the accounting period of October 2014. During the IEUA/CBVM Joint Recharge Improvement Projects Committee Meeting held on October 16, 2014, the committee recommended to use the projected budget savings of approximately \$100,000 from the Jurupa Pump Station HVAC Improvements (Task Order No. 5) to fund the GWR SCADA Upgrades (Task Order No. 4) of \$45,700 (\$91,400 x 50% = \$45,700) and the Hickory Basin Arizona Crossing settlement of \$27,500 (\$55,000 x 50% = \$27,500). The total Budget Transfer amounts were \$73,200 (\$45,700 + \$27,500 = \$73,200). Budget Transfer Form T-14-10-01 was approved by the Board on November 25, 2014. There was no change to the overall budget of \$7,640,381 as a result of Budget Transfer Form T-14-10-01 and no new funds or assessments were required.

SALARIES EXPENSE

As of October 31, 2014, the total (YTD) Watermaster salary expenses are \$8,166 or 1.6% below the (YTD) budgeted amount of \$502,767. The budget was developed with a staffing level of nine Full-Time Equivalents (FTE's). As of October 31, 2014, the actual staffing level was nine Full-Time Equivalents (FTE's).

Watermaster utilizes an in-house database time and attendance system to allocate staff's actual hours worked and also allocates the hours to a specific project or activity. When the FY 2014/15 budget was developed, basic assumptions were used in allocating how staff's time would be spent and on which projects or activities. The staffing dollars were then allocated into those specific areas and budgeted on a 1/12 monthly budget. When actual staffing activities vary from the budgeted assumptions, a positive or negative variance can be created. Currently, the allocations are tracking within budget.

The table summarizes the Year-To-Date (YTD) Actual Watermaster salary costs compared to the Year-To-Date (YTD) Budget as of October 31, 2014. Please be advised that the "\$ Over Budget" and the "% of Budget" columns are a comparison of the (YTD) Actual to the (YTD) Budget, not the 12-month Annual Budget. The 12-month Annual Budget column is presented only to provide the data in a full and complete format. The following details are provided:

	Jul '14 - Oct '14 Actual	Jul '14 - Oct '14 Budget	\$ Over Budget	% of Budget	FY 2014/15 Annual Budget
WM Salary Expense					
6011 · WM Staff Salaries	275,982.12	275,794.36	187.76	100.07%	814,847.00
6017.2 · Temp Services · Office Specialist Services	0.00	0.00	0.00	0.0%	21,000.00
6201 · Advisory Committee - WM Staff Salaries	6,072.37	7,096.85	-1,024.48	85.56%	20,968.00
6301 - Watermaster Board - WM Staff Salaries	12,121.43	11,784.56	336.87	102.86%	34,818.00
8301 · Appropriative Pool - WM Staff Salaries	17,869.71	9,568.97	8,300.74	186.75%	28,272.00
8401 · Agricultural Pool - WM Staff Salaries	8,704.84	8,372.85	331.99	103.97%	24,738.00
8501 · Non-Agricultural Pool - WM Staff Salaries	6,075.79	4,950.00	1,125.79	122.74%	14,625.00
6901 · OBMP - WM Staff Salaries	53,125.36	40,743.65	12,381.71	130.39%	120,379.00
7101.1 · Production Monitor - WM Staff Salaries	30,629.25	34,103.96	-3,474.71	89.81%	53,489.00
7102.1 · In-line Meter - WM Staff Salaries	1,326.23	2,935.15	-1,608.92	45.18%	8,672.00
7103.1 · Grdwater Quality - WM Staff Salaries	16,983.62	17,439.24	-455.62	97.39%	51,525.00
7104.1 · Grdwater Level - WM Staff Salaries	15,614.18	13,450.12	2,164.06	116.09%	39,739.00
7108.1 · Hydraulic Control - WM Staff Salaries	735.39	808,57	-73.18	90.95%	2,389.00
7108.11 · Prado Basin - WM Staff Salaries	0.00	2,700.57	-2,700.57	0.0%	7,979.00
7201 · Comp Recharge - WM Staff Salaries	16,317.74	14,379.88	1,937.86	113.48%	42,486.00
7301 · PE3&5 - WM Staff Salaries	0.00	4,944.92	-4,944.92	0,0%	14,610.00
7401 · PE4 - WM Staff Salaries	1,513.94	3,002.50	-1,488.56	50.42%	8,871.00
7501.1 · PE 6&7 - WM Staff Salaries (Plume)	0.00	2,168.85	-2,168.85	0.0%	6,408.00
7501 - PE6&7 - WM Staff Salaries	0,00	1,430.00	-1,430.00	0.0%	4,225.00
7601 · PE8&9 - WM Staff Salaries	241.62	4,058.84	-3,817.22	5.95%	11,992.00
Subtotal WM Staff Costs	463,313.59	459,733.84	3,579.75	100.78%	1,332,032.00
60185 · Vacation	18,705,12	21,021.00	-2,315.88	88.98%	63,063.00
60186 · Sick Leave	6,891.74	14,675.00	-7,783.26	46.96%	44,025.00
60187 · Holidays	5,690.50	7,337.50	-1,647.00	77.55%	44,025.00
Subtotal WM Paid Leaves	31,287.36	43,033.50	-11,746.14	72.71%	151,113.00
Total WM Salary Costs	494,600.95	502,767.34	-8,166.39	98.38%	1,483,145.00

BROWNSTEIN HYATT FARBER SCHRECK EXPENSES

The Watermaster Legal Services budget was developed jointly by the Watermaster staff and Brownstein Hyatt Farber Schreck staff with specific assumptions regarding the tasks and legal activities that would occur during FY 2014/15. The "Approved" budget amount was adopted for the amount of \$875,515. The total budget was developed by multiplying the number of hours that would be required to complete the specific tasks by the hourly rate.

Reviewing in total the BHFS legal expenses (consolidating the three categories of Watermaster Administrative Legal Services, Pool/Advisory/Board Meeting legal expenses, and OBMP legal expenses) for the four month period ending October 31, 2014, the actual expenses of \$307,761 was under the budgeted amount of \$329,538 by \$21,777 or 6.6%.

Overall, the Watermaster Administrative Legal Services expense (6070's), as of October 31, 2014, was \$13,691 or 17.6% below the budgeted amount of \$77,900. The specific items within the Administrative Legal Services expenses (6070's) which were under budget were the expenses for Court Coordination (6071) under budget by \$9,189 or 73.5%; Annotated Judgment (6072) under budget by \$12,117 or 100.0%; Interagency Issues (6074) under budget by \$15,079 or 89.8%; and the CCG Motion (6078.12) under budget by \$1,363 or 19.5%. The specific items within the Administrative Legal Services expenses (6070's) which were over budget were the expenses for Personnel Matters (6073) over budget by \$21,805 or 218.1%; Party Status Maintenance (6077) over budget by \$4,497 or 52.5%; and Miscellaneous (6078) over budget by \$25,137 or 230.4%.

Personnel Matters: As reported during the previous monthly meetings, Watermaster's legal counsel filed an appeal with CalPERS regarding CalPERS original determination (from February 2013) which rejected the base salary of the former CEO, Desi Alvarez, with regards to his retirement pension benefit. There have been several filings of appeal and we are awaiting CalPERS determination. On December 9, 2013 CalPERS notified the attorneys of record that the CalPERS Legal Office received the case on November 22, 2013 and we would be notified when the case has been assigned to an attorney who will represent CalPERS regarding the appeal. On February 27, 2014 the case was assigned to Wesley E. Kennedy, Senior Staff Attorney for CalPERS. On July 17, 2014 a document request from CalPERS was received by Watermaster related to the pending case. On August 22, 2014 the specific documents were provided to CalPERS. On September 9, 2014 Watermaster received the Notice of Hearing from CalPERS and the hearing has been scheduled for March 11-13, 2015 at the Glendale CalPERS Regional office. On October 1, 2014 Watermaster received from CalPERS a discovery request for Case No. 2013-1113. On October 31, 2014 Brownstein Hyatt Farber Schreck provided the information to Mr. Kennedy of CalPERS as requested on October 1, 2014.

The Pools, Advisory Committee and the Board meeting legal expenses from BHFS are captured by month within the accounts (6275, 6375, 8375, 8475 and 8575). Overall, this category of legal expenses as of October 31, 2014 was \$27,411 or 34.4% below the budgeted amount of \$79,697.

The OBMP legal expenses (accounts 6907.30 through 6907.90) were also below the budget for the month. As of October 31, 2014 the category of OBMP legal expenses was \$8,057 or 4.7% below the budgeted amount of \$171,942. The majority of expenses within this OBMP category were under budget for the first four months, however, the BHFS Safe Yield Recalculation legal expenses (6907.42) continue to increase and exceed the monthly budget. As of October 31, 2014, the Safe Yield Recalculation legal expenses are \$68,818 or 93.8% above the 4-month budgeted amount of \$73,400. The 12-month annual budget for the Safe Yield Recalculation was approved at an amount of \$110,100.

The table listed below summarizes the Brownstein Hyatt Farber Schreck (BHFS) expenses as of October 31, 2014 compared to the Year-To-Date (YTD) budget. Please be advised that the "\$ Over Budget" and the "% of Budget" columns are a comparison of the (YTD) Actual to the (YTD) Budget, not the 12-month Annual Budget. The 12-month Annual Budget column is presented only to provide the data in a full and complete format. The following details are provided:

	Jul '14 - Oct '14	Jul '14 - Oct '14			FY 2014/15
	Actual	Budget	\$ Over Budget	% of Budget	Annual Budget
6070 · Watermaster Legal Services					
6071 · BHFS Legal - Court Coordination	3,319.08	12,508.34	-9,189.26	26.54%	37,525.00
6072 · BHFS Legal - Annotated Judgment	0.00	12,116.66	-12,116.66	0.0%	36,350,00
6073 · BHFS Legal - Personnel Matters	31,805.32	10,000.00	21,805.32	318,05%	41,000.00
6074 · BHFS Legal - Interagency Issues	1,720.80	16,800.00	-15,079.20	10.24%	50,400.00
6076 · BHFS Legal - Storage Issues	0,00	0.00	0.00	0.0%	0.00
6077 · BHFS Legal - Party Status Maintenance	13,063.50	8,566.66	4,496.84	152.49%	25,700.00
6078 · BHFS Legal - Miscellaneous (Note 1)	36,044.96	10,908.34	25,136,62	330,44%	32,725.00
6078.12 · BHFS Legal - CCG Motion	5,637.08	7,000.00	-1,362,92	80,53%	7,000.00
6078.20 · BHFS Legal - Approp. Pool Issue Resolution	0.00	0.00	0,00	0,0%	0,00
Total 6070 · Watermaster Legal Services	91,590.74	77,900.00	13,690.74	117.58%	230,700.00
6275 ⋅ BHFS Legal - Advisory Committee	4,441.66	11,200.00	-6,758.34	39,66%	33,600.00
6375 · BHFS Legal - Board Meeting	23,278.95	34,896.66	-11,617.71	66.71%	104,690.00
8375 · BHFS Legal - Appropriative Pool	8,288.57	11,200.00	-2,911,43	74.01%	33,600.00
8475 · BHFS Legal - Agricultural Pool	7,508.13	11,200.00	-3,691.87	67.04%	33,600.00
8575 · BHFS Legal - Non-Ag Pool	8,768.15	11,200.00	-2,431.85	78.29%	33,600.00
Total BHFS Legal Services	52,285.46	79,696.66	-27,411.20	65.61%	239,090.00
6907.3 · WM Legal Counsel		0.0-			
6907.30 · Peace II - CEQA	0.00	0,00	0.00	0.0%	0,00
6907.31 · Archibald South Plume	0.00	9,491,64	-9,491.64	0.0%	28,475.00
6907.32 · Chino Airport Plume	0.00	9,491.64	-9,491.64	0.0%	28,475.00
6907.33 · Desalter/Hydraulic Control	1,228.95	18,700.00	-17,471.05	6,57%	56,100.00
6907.34 · Santa Ana River Water Rights	5,779.80	9,466.64	-3,686,84	61.05%	28,400.00
6907.36 · Santa Ana River Habitat	0.00	7,500.00	-7,500.00	0.0%	22,500,00
6907.38 · Reg. Water Quality Cntrl Board	0.00	4,283.36	-4,283.36	0.0%	12,850,00
6907.39 · Recharge Master Plan	14,595.76	16,433.36	-1,837,60	88,82%	49,300.00
6907.40 · Storage Agreements	0.00	8,566.64	-8,566,64	0.0%	25,700.00
6907.41 · Prado Basin Habitat Sustainability	0.00	6,233,36	-6,233.36	0.0%	18,700.00
6907.42 · Safe Yield Recalculation	142,217.51	73,400.00	68,817.51	193.76%	110,100.00
6907.43 · RMPU - City of Fontana Motion	63.00	0.00	63.00	100.0%	0.00
6907.90 · WM Legal Counsel - Unanticipated	00,0	8,375.00	-8,375.00	0.0%	25,125.00
Total 6907 · WM Legal Counsel	163,885.02	171,941.64	-8,056.62	95.31%	405,725.00
Total December 1 hott Dechas Ochoods Code	207 704 22	000 F00 00	04 777 00	02.0001	075 545 00
Total Brownstein, Hyatt, Farber, Schreck Costs	307,761.22	329,538.30	-21,777.08	93.39%	875,515.00

Note 1: The types of legal activities that have been charged against the "Miscellaneous" legal category account 6078 are as follows: (1) Correspondence and discussions with Watermaster staff regarding current issues/topics; (2) Correspondence with Watermaster staff regarding special projects (assessment package, annual report, audit report, business plan, etc.); (3) Brownstein's status review of ongoing Watermaster projects and issues; (4) Brownstein's update of the outstanding issues list; (5) Coordination of ongoing Watermaster projects; (6) Review of draft documents; (7) Review application of 85/15 rule; (8) Review transfer documents; (9) Land Subsidence Committee reports/meetings; (10) West Venture background reviews; and (11) Miscellaneous legal research on current and pending issues.

OBMP ENGINEERING SERVICES AND LEGAL COSTS

For October 31, 2014, the accounts 6901-6903 (Optimum Basin Mgmt Program) section was above the Year-To-Date (YTD) budget by \$21,032 or 39.5%. Watermaster utilizes an in-house database time and attendance system to allocate staff's actual hours worked and also allocates the hours to a specific project or activity. Watermaster staff time could be charged to Administrative, OBMP, or Implementation Project categories. Recently, Watermaster staff spent more time on specific OBMP related areas and less time on administrative related tasks. As a result, Watermaster staff allocated more actual time to the OBMP project as budgeted, which resulted in an over budget variance of \$12,382 or 30.4%. The remaining expense was the Santa Ana Watershed Project Authority (SAWPA) FY 2014/15 Basin Monitoring Program Task Force Contribution which was budgeted at \$12,500 but actual expenses were billed at \$21,150 which was above the budget by \$8,650 or 69.2% as of October 31, 2014.

For October 31, 2014, the accounts 6906 (Optimum Basin Mgmt Program Engineering Services) section was below the Year-To-Date (YTD) budget by \$76,208 or 25.5%. The OBMP-Watermaster Model Update

and the State of the Basin Report expenses had a budget provided for the month, but there was little to no activity or Engineering expenses recorded for this period. These two expenses were the majority of why this expense category was under budget for the month.

Within the category 6907 (Optimum Basin Mgmt Program Legal Fees) are the remaining Brownstein Hyatt Farber Schreck (BHFS) Watermaster's legal expenses. Within the legal expense category, some individual line item activities were above the budget by \$68,881 while some other line item activities were below the budget by \$76,938. Above the budget line items were the Safe Yield Recalculation of \$68,818; and the RMPU-City of Fontana Motion of \$63. The individual legal projects/activities that were below budget for the Year-To-Date (YTD) period were the Archibald South Plume of \$9,492; the Chino Airport Plume of \$9,492; the Desalter/Hydraulic Control of \$17,471; the Santa Ana River Water Rights of \$3,687; the Santa Ana River Habitat of \$7,500; the Regional Water Quality Control Board of \$4,283; the Recharge Master Plan of \$1,838; Storage Agreements of \$8,567; the Prado Basin Habitat Sustainability of \$6,233; and the WM Unanticipated of \$8,375. For the four months ended October 31, 2014, the overall cumulative (YTD) budget was \$171,942 and the actual (BHFS) legal expenses totaled \$163,885 which resulted in an under budget variance of \$8,057 or 4.7%.

The OBMP Other Expenses (6909's) were below the budget for the month. These expenses are typically conference calls, meeting expenses, supplies, annual inspection fees, and other miscellaneous type expenses. As of October 31, 2014 this category of expenses was \$3,270 or 81.8% below the budgeted amount of \$4,000.

Overall, the Optimum Basin Management Program (OBMP) category was \$462,054 compared to a (YTD) budget of \$528,557 for an under budget of \$66,503 or 12.6% as of October 31, 2014.

The table listed below summarizes the Optimum Basin Management Program (OBMP) expenses as of June 30, 2014 compared to the Year-To-Date (YTD) budget. Please be advised that the "\$ Over Budget" and the "% of Budget" columns are a comparison of the (YTD) Actual to the (YTD) Budget, not the 12-month Annual Budget. The 12-month Annual Budget column is presented only to provide the data in a full and complete format. The following details are provided:

	Jul '14 - Oct '14	Jul '14 - Oct '14	£ Over Budget	% of Budget	FY 2014/15
6900 · Optimum Basin Momt Plan	Actual	Budget	\$ Over Budget	% Of Budget	Annual Budget
6901 · WM Staff Salaries	53,125.36	40,743.65	12,381.71	130,39%	120,379.00
6903 · OBMP SAWPA Group	21,150.00	12,500.00	8,650,00	169.2%	12,500.00
Total 6901-6903 · OBMP WM Staff/SAWPA	74,275.36	53,243.65	21,031.71	139,5%	132,879.00
6906 · OBMP Engineering Services	71,270.00	00,210.00	21,001.71	100,070	102,010.00
6906.1 • OBMP - Watermaster Model Update	30,673.00	63, 546, 66	-32,873,66	48.27%	95,320.00
6906.21 · State of the Basin Report	18,474.25	66,755.00	-48,280.75	27.68%	133,510.00
6906.22 · Water Rights Compliance Reporting	24,228.50	8,088.00	16,140.50	299.56%	24,264.00
6906.31 · OBMP - Pool, Advisory, Board Mtgs.	24,955.60	22,713.00	2,242.60	109.87%	68,139.00
6906.32 · OBMP - Other General Meetings	4,294.94	10,959.00	-6,664.06	39,19%	32,877.00
6906.33 · OBMP - App. Pool Issue Resolution	0.00	11,441.36	-11,441.36	0,0%	34,324.00
6906.71 · OBMP - Data Requests - CBWM Staff	23,463.69	21,375.64	2,088.05	109.77%	64,127.00
6906.72 · OBMP - Data Requests - Non CBWM	2,864.25	9,448.00	-6,583.75	30.32%	28,344.00
6906.73 · OBMP - Safe Yield Recalculation	66,430.64	53,000.00	13,430,64	125.34%	79,500.00
6906.74 · OBMP - Mat'l Phy. Injury Requests	18,645.00	24,461.36	-5,816.36	76,22%	73,384,00
6906 · OBMP Engineering Services - Other	9,133.75	7,584.00	1,549.75	120,43%	22,752.00
Total 6906 · OBMP Engineering Services	223,163.62	299,372.02	-76,208.40	74,54%	656,541.00
6907 · OBMP Legal Fees					
6907.3 · WM Legal Counsel					
6907.30 · Peace II - CEQA	0.00	0.00	0.00	0.0%	0.00
6907.31 · Archibald South Plume	0.00	9,491,64	-9,491.64	0.0%	28,475.00
6907.32 · Chino Airport Plume	. 0.00	9,491.64	-9,491,64	0.0%	28,475.00
6907.33 · Desalter/Hydraulic Control	1,228.95	18,700.00	-17,471.05	6,57%	56,100.00
6907,34 · Santa Ana River Water Rights	5,779.80	9,466.64	-3,686.84	61,05%	28,400.00
6907,36 · Santa Ana River Habitat	0.00	7,500.00	-7,500.00	0.0%	22,500,00
6907.38 · Reg. Water Quality Cntrl Board	0.00	4,283.36	-4,283.36	0.0%	12,850.00
6907.39 · Recharge Master Plan	14,595,76	16,433.36	-1,837.60	88.82%	49,300.00
6907.40 · Storage Agreements	0.00	8,566,64	-8,566.64	0.0%	25,700.00
6907.41 · Prado Basin Habitat Sustainability	0.00	6,233.36	-6,233.36	0.0%	18,700,00
6907,42 · Safe Yield Recalculation	142,217.51	73,400.00	68,817.51	193.76%	110,100.00
6907.43 · RMPU - City of Fontana Motion	63.00	0.00	63,00	100.0%	0.00
6907.90 · WM Legal Counsel - Unanticipated	0.00	8,375.00	-8,375.00	0.0%	25,125.00
Total 6907 · WM Legal Counsel	163,885.02	171,941.64	-8,056.62	95,31%	405,725.00
Total 6907 · OBMP Legal Fees	163,885.02	171,941.64	-8,056.62	95,31%	405,725.00
6909 · OBMP Other Expenses		•	·		
6909.1 · OBMP Meetings	691.00	0.00	691.00	100.0%	0,00
6909.2 · OBMP Mailing Expense	38.75	0.00	38.75	100.0%	0.00
6909.3 · Other OBMP Expenses	0.00	666,64	-666,64	0.0%	2,000.00
6909.4 · Printing	0.00	0.00	0,00	0.0%	0.00
6909.5 · Ad Hoc Litigation Committee	0.00	0.00	0,00	0.0%	0.00
6909.6 · OBMP Expenses - Miscellaneous	0.00	3,333.36	-3,333.36	0.0%	10,000.00
Total 6909 · OBMP Other Expenses	729.75	4,000.00	-3,270.25	18.24%	12,000.00
Total 6900 · Optimum Basin Mgmt Plan	462,053.75	528,557.31	-66,503.56	87.42%	1,207,145.00

OBMP IMPLEMENTATION PROJECTS COSTS

The approved "Original" Engineering Services budget of \$1,716,760 was increased by "Carry Over" funding in the amount of \$288,119 to the "Amended" amount of \$2,004,879 for FY 2014/15 as provided in the Engineering Services Task Order. The "Carry Over" amount of \$288,119 is comprised of \$76,796 from FY 2012/13 account (7108.7); and the following amounts from FY 2013/14 of \$30,938 from account (7107.2); \$16,351 from account (7107.6); \$56,175 from account (7108.31); \$48,260 from account (7108.41); \$31,599 from account (7108.7); \$18,000 from account (7108.7); and \$10,000 from account (7502). All of the "Carry Over" funding is for projects or activities that have bridged previous fiscal years and are expected to be completed in the FY 2014/15 timeframe. The breakdown of the total Task Order amount of \$2,004,879 includes direct labor costs for Wildermuth Environmental, Inc. (75%) along with other direct charges such as equipment rental, laboratory fees, travel costs, reproduction costs, and outside professional services (25%).

During the creation and development of the FY 2014/15 budget, the Land Subsidence Committee recommended specific projects and activities to be included as part of the Engineering Services. During this development period, it was not anticipated that an update to the Subsidence Management Plan for the Chino Basin (MZ1) would be needed. The Land Subsidence Committee has since recommended that the plan be updated. Budget Amendment Form (A-14-08-01) for FY 2014/15 in the amount of \$100,000 was approved by the Watermaster Board on September 25, 2014 for the increased costs associated with the updated Subsidence Management Plan for the Chino Basin (MZ1). The Engineering Services budget was amended from \$2,004,879 to \$2,104,879.

As of October 31, 2014, the total (YTD) Engineering Services expenses were \$460,488 or 46.0% below the (YTD) budget amount of \$1,001,012. The OBMP Implementation Projects (accounts 7100's – 7700's) were all (Under) budget as of October 31, 2014.

The table listed below summarized the Year-To-Date (YTD) Actual Wildermuth Environmental, Inc., (WEI) and other Engineering costs compared to the Year-To-Date (YTD) Budget as of June 30, 2014. Please be advised that the "\$ Over Budget" and the "% of Budget" columns are a comparison of the (YTD) Actual to the (YTD) Budget, not the 12-month Annual Budget. The 12-month Annual Budget column is presented only to provide the data in a full and complete format. The following details are provided:

	Jul '14 - Oct '14	Jul '14 - Oct '14			FY 2014/15
	Actual	Budget	\$ Over Budget	% of Budget	Annual Budget
6906 · OBMP Engineering Services - Other	9,133.75	7,584.00	1,549.75	120.43%	22,752.00
6906.1 · OBMP - Watermaster Model Update	30.673.00	63,546.66	-32,873,66	48.27%	95,320.00
6906.21 - State of the Basin Report	18,474.25	66,755.00	-48,280,75	27.68%	133,510.00
6906.22 · Water Rights Compliance Reporting	24,228.50	8,088.00	16,140.50	299.56%	24,264.00
6906.31 · OBMP - Pool, Advisory, Board Mtgs.	24,225.50	22,713.00	2,242.60	109.87%	68,139.00
6906.32 · OBMP - Other General Meetings	4,294.94	10,959.00	-6,664.06	39.19%	32,877.00
6906.33 · OBMP - App. Pool Issue Resolution	0.00	11,441.36	-11,441.36	0,0%	34,324.00
6906.71 · OBMP - Data Requests - CBWM Staff	23,463.69	21,375.64	2.088.05	109.77%	64,127.00
6906.72 · OBMP - Data Requests - Non CBWM	2,864.25	9,448,00	-6,583.75	30.32%	28,344.00
6906.73 · OBMP - Safe Yield Recalculation	66,430.64	53,000.00	13,430.64	125.34%	79,500.00
6906.74 · OBMP - Mat'l Physical Injury Requests	18,645.00	24,461.36	-5,816.36	76.22%	73,384.00
7103.3 · Grdwtr Qual-Engineering	26,772.50	27,374.00	-601.50	97.8%	82,122.00
7103.5 · Grdwtr Qual-Lab Svcs	5,936.00	13,190,36	-7,254.36	45.0%	39,571.00
7104.3 · Grdwtr Level-Engineering	39,750,36	55,955.36	-16,205.00	71.04%	167,866.00
7104.8 · Grdwtr Level-Contracted Services	0,00	3,333,36	-3,333,36	0.0%	10,000.00
7104.9 · Grdwtr Level-Capital Equipment	0.00	2,333.36	-2,333.36	0.0%	7,000.00
7107.2 · Grd Level-Engineering	29,951.02	55,645.64	-25,694.62	53.83%	105,061.00
7107.3 · Grd Level-SAR Imagery	14,000.00	22,500,00	-8,500.00	62.22%	90,000.00
7107.6 · Grd Level-Contract Svcs	11,727,29	64,671.36	-52,944,07	18.13%	161,312.00
7107.61 · Grd Level-Chino Hills ASR	8,384.16	0.00	8,384.16	100.0%	0.00
7107.8 · Grd Level-Cap Equip Exte	0.00	5,378.36	-5,378.36	0.0%	16,135.00
7108.3 · Hydraulic Control-Engineering	6.495.35	16,643.64	-10.148.29	39.03%	49,931.00
7108.31 · Hydraulic Control-PBHSP	0.00	56,175,00	-56 175.00	0.0%	56,175.00
7108.4 · Hydraulic Control-Lab Svcs	18,023.00	8,427.00	9,596.00	213.87%	25,281.00
7108.41 · Hydraulic Control-PBHSP	0.00	48,260,00	-48,260.00	0.0%	48,260.00
7108.7 · Hydraulic Control-Prado Basin Habitat	40,203.73	126,395.00	-86 191.27	31.81%	126,395.00
7109.3 · Recharge & Well - Engineering	4,173,75	8,000.00	-3,826,25	0,0%	21,000.00
7202.2 · Comp Recharge-Engineering Services	50,468.97	41,229.34	9,239.63	122.41%	79,844.00
7202.3 · Comp Recharge-Implementation	1,709.50	8,268.00	-6,558,50	20.68%	24,804.00
7303 · PE3&5-Engineering - Other	0.00	12,954.64	-12,954.64	0.0%	38,864.00
7402 · PE4-Engineering	46,896.31	77,599.00	-30,702.69	60.43%	176,797.00
7403 · PE4-Contract Svcs	0.00	6,666,64	-6,666,64	0.0%	20,000.00
7502 · PE6&7-Engineering	12,868.25	33,560.00	-20,691.75	38.34%	80,680.00
7602 · PE8&9-Engineering	0.00	7,080.00	-7,080.00	0.0%	21,240.00
Total Engineering Services Costs	540,523.81	1,001,012.08	-460,488.27	54.0%	2,104,879.00 *
-			EV		

^{*} Wildermuth and Subcontractor Engineering Budget of \$1,716,760 plus Carryover Funds from Prior and FY 2013/14 of \$288,119 = \$2,004,879 Wildermuth and Subcontractor Engineering Budget of \$2,004,879 plus Budget Amendment (A-14-08-01) of \$100,000 = \$2,104,879 Carryover Funds FY 2012/13 = \$76,796 (7108.7); FY 2013/14 = \$30,938 (7107.2); \$16,351 (7107.6); \$56,175 (7108.31); \$48,260 (7108.41); \$31,599 (7108.7); \$18,000 (7108.7); and \$10,000 (7502) = \$288,119

PRADO BASIN HABITAT SUSTAINABILITY PROGRAM

The Prado Basin Habitat Sustainability Program came about as a result of the Peace II Agreement SEIR mitigation measure 4.4-3 and was adopted by IEUA's Board in October, 2010. The purpose of the mitigation measure is to ensure that the Prado Basin riparian habitat will not be impacted by Hydraulic Control. The basic program tasks are to convene a committee that will develop this adaptive management plan, to install necessary monitoring wells, to complete vegetation and aerial surveys, and to implement photo station monitoring. In terms of the financial aspects of this program, there is a cost sharing agreement, which was approved by the Watermaster Board in September, 2012 for a total budget of \$440,000. The cost sharing agreement between IEUA and Watermaster was increased from \$220,000 to \$300,000 effective August 22, 2013 with the approval of the Board. This is a 50/50 cost sharing agreement between Watermaster and IEUA with a not to exceed amount of \$300,000 for each party. Included in that cost is hiring a consultant to develop the adaptive management plan, WEI performing the project management tasks related to the monitoring well installation, hiring a contractor to construct and install up to seventeen monitoring wells at nine separate sites, and United States Bureau of Reclamation performing vegetation monitoring every three years. Grants have been applied for to offset the cost of this program; however, the Grants were not approved.

The process of invoicing IEUA for their 50% portion of the (WEI) invoices will be completed by Watermaster staff at the end of every quarter. The information listed below is provided for the period of May 1, 2012 through October 31, 2014:

	Wildermuth nvironmental, Inc.	"TO" "FI		"ERON" :		Costs For /atermaster	Watermaster Staff "Hours"		Watermaster Staff "Costs"	
May 2012 - Jun. 2012	\$ 11,143.75	\$ (5,571.88)	\$		\$	5,571.88	4.00	\$	411.38	
Jul. 2012 - Jun. 2013	\$ 120,945.28	\$ (60,472.64)	\$	6,275.92	\$	66,748.56	73.00	\$	7,837.27	
Jul. 2013 - Jun. 2014	\$ 21,722.09	\$ (10,861.05)	\$	474.09	\$	11,335.14	56.00	\$	5,719.30	
Jul. 2014 - Oct. 2014	\$ 40,203.73	\$ (20,101.87)	\$	-	\$	20,101.87		\$		
Totals	\$ 194,014.85	\$ (97,007.43)	\$	6,750.01	\$	103,757.44	133.00	\$	13,967.95	
	7108.7	7108.71, 7108.72		7108.75					7108.11	

OTHER INCOME AND EXPENSE

Per section VI.D.3 of the Groundwater Storage Program Funding Agreement No. 49960 in the Chino Basin with The Metropolitan Water District of Southern California, the FY 2014/15 annual administrative fee invoice was issued on September 19, 2014 in the amount of \$155,606.67 under invoice number DYY 14-01. On October 23, 2014 payment in the amount of \$155,606.67 was received from The Metropolitan Water District of Southern California.

There were no other significant items to report within the category of Other Income and Expenses for the month ending October 31, 2014.

"CARRY OVER" FUNDING

Once the FY 2013/14 period as of June 30, 2014 was closed, the amount of unfinished capital projects and related engineering costs was calculated and the "Carry Over" funding amount was added to the current FY 2014/15 budget. The Total "Carry Over" funding amount of \$1,205,135.82 was posted to the accounts as of July 31, 2014. The total amount of \$1,205,135.82 consisted of \$595,280 "Carried Over" from the FY 2013/14 expense funding and \$609,855.82 "Carried Over" from FY 2012/13 and prior expense funding.

Unspent funds related to ongoing projects and associated activities from the Engineering Services budget from FY 2013/14 in several accounts totaling \$288,119 were "Carried Over" into the current FY 2014/15 budget. These funds were from the Hydraulic Control Monitoring-Prado Basin (7108.7) in the amount of

\$76,796; Ground Level Monitoring-Engineering (7107.2) in the amount of \$30,938; Ground Level Monitoring-Contracted Services (7107.6) in the amount of \$16,351; Hydraulic Control Monitoring-Engineering-PBHSP (7108.31) in the amount of \$56,175; Hydraulic Control Monitoring-Lab Services-PBHSP (7108.41) in the amount of \$48,260; Hydraulic Control Monitoring Well Installation-PBHSP (7108.7) in the amount of \$31,599; Hydraulic Control Monitoring-Adaptive Management Plan (7108.7) in the amount of \$18,000; and Cooperative Efforts/Salt Management Engineering Services (7502) in the amount of \$10,000.

The ongoing Chino Hills ASR Project continues into FY 2014/15 and previous years funding of \$203,322 has been carried over into account (7107.62).

Several Recharge Improvement Projects (Hickory Basin and the CB 20 Turnout) along with the Jurupa Pumping Station and Wineville Proof of Concept have been continued into FY 2014/15. The Hickory Basin project has a remaining funded budget balance of \$3,877 in account (7690.3); the CB 20 Turnout project has a remaining funded budget balance of \$80,000 in account (7690.5) which is comprised of \$58,193 from FY 2012/13 and \$21,807 from FY 2013/14; the Jurupa Pumping Station (Task Order # 5) has a remaining funded budget balance of \$150,000 in account (7209.1); the Wineville Basin Proof of Concept project (Task Order # 6) has a remaining funded budget balance of \$179,817.82 in account (7209.2) which is comprised of \$117,667.82 from FY 2012/13 and \$62,150 from FY 2013/14; and the San Sevaine Recharge Improvement Project (Task Order # 8) has a remaining funded budget balance of \$300,000 in account (7690.4) from FY 2013/14.

"Carried Over" Expenses At June 30, 2014

				GL Account	
Chino Hills ASR Project	\$	203,322.00	Α	7107.62	Prior Years
Hydraulic Control - Prado Basin - Other	\$	76,796.00	В	7108.7	Prior Years
Recharge Improvement Project - Hickory Basin	\$	3,877.00	С	7690.3	Prior Years
Recharge Improvement Project - CB20 Turnout	\$	58,193.00	D	7690.5	Prior Years
Jurupa Pumping Station	\$	150,000.00	Е	7209.1	Prior Years
Wineville Basin Proof of Concept	\$	117,667.82	F	7209.2	Prior Years
Subtotal FY 2011/12, FY 2012/13 "CarryOver"	\$	609,855.82			
Ground Level - Engineering	\$	30,938.00	G	7107.2	FY 2013/14
Ground Level - Contracted Services	\$	16,351.00	Н	7107.6	FY 2013/14
Hydraulic Control Engineering - PBHSP	\$	56,175.00]	7108.31	FY 2013/14
Hydraulic Control Monitoring Lab Services - PBHSP	\$	48,260.00	J	7108.41	FY 2013/14
Hydraulic Control Monitoring Well Installation - PBHSP	\$	31,599.00	В	7108.7	FY 2013/14
Hydraulic Control Monitoring - Adaptive Mgmt Plan	\$	18,000.00	K	7108.7	FY 2013/14
PE 6&7 - Engineering Services	\$	10,000.00	L	7502	FY 2013/14
Subtotal FY 2013/14 Engineering Services "CarryOver"	\$	211,323.00			
Wineville Basin Proof of Concept	\$	62,150.00	F	7209.2	FY 2013/14
Recharge Improvement Project - San Sevaine	\$	300,000.00	M	7690.4	FY 2013/14
Recharge Improvement Project - CB20 Turnout	\$	21,807.00	Đ	7690.5	FY 2013/14
Subtotal Recharge Improvements/Projects :CarryOver"	\$	383,957.00			
Total Balance, June 30, 2014	_\$	1,205,135.82			

As invoices are received from the vendors and booked against these items listed above, the "Carried Over" balance will be reduced throughout the current fiscal year. At June 30, 2015, any remaining balances of the FY 2013/14 and prior years funding (if any), along with any new FY 2014/15 expenses, will then be "Carried Over" into the FY 2015/16 budget.

As of October 31, 2014, the total (YTD) amount remaining of the "Carried Over" funding is \$1,205,135.82 (\$1,205,135.82 - \$89,526.16 = \$1,115,609.66). The following details are provided:

"Carried Over" Expenses At June 30, 2014					
Chino Hills ASR Project	\$	203,322.00	Α	7107.62	
Ground Level Monitoring - Engineering	\$	30,938.00	G	7107.21	
Ground Level - Contracted Services	\$	16,351.00	Н	7107.6 ²	
Hydraulic Control Engineering - PBHSP	\$	56,175.00	1	7108.31 ³	
Hydraulic Control Monitoring Lab Services - PBHSP	\$	48,260.00	J	7108.41 4	
Hydraulic Control Monitoring Well Installation - PBHSP	\$	108,395.00	В	7108.7 5	
Hydraulic Control Monitoring - Adaptive Mgmt Plan	\$	18,000.00	K	7108.7 6	
PE 6&7 - Engineering Services	\$	10,000.00	L	7502 7	
Jurupa Pumping Station	\$	150,000.00	Ε	7209.1	Task Order #5
Wineville Basin Proof of Concept	\$	179,817.82	F	7209.2	Task Order #6
Recharge Improvement Project - San Sevaine	\$	300,000.00	М	7690.4	Task Order #8
Recharge Improvement Project - Hickory Basin	\$	3,877.00	С	7690.3	
Recharge Improvement Project - CB20 Turnout	\$	80,000.00	D	7690,5	
Total Balance, June 30, 2013	\$	1,205,135.82			
NO anticed Overall Delegans high 4, 0044	d	4 005 405 00			
"Carried Over" Balance, July 1, 2014	\$	1,205,135.82			
Less: (Invoices Received To Date FY 2014/15)		(0.00 ()			
Chino Hills ASR Project	\$	(8,384.16)	Α	7107.62	
Ground Level Monitoring - Engineering	\$	(30,938.00)	G	7107.2 1	
Hydraulic Control Monitoring Well Installation - PBHSP	\$	(24,080.00)	В	7108.7 5	
Hydraulic Control Monitoring - Adaptive Mgmt Plan	\$	(16,124.00)	K	7108.7 6	
PE 6&7 - Engineering Services	\$	(10,000.00)	L	7502 7	
Updated Balance as of October 31, 2014	\$	1,115,609.66			

¹ Tasks include quarterly reports and final grant report to the DWR and project administration. The CH-16 ASR project is a multi-year project and is expected to be completed during FY2015/16.

² The spring ground-level survey in Managed Area was postponed in 2014 because the Long-Term Pumping Test was not performed. The test and associated surveys are now planned for FY2014/15.

³ Tasks include groundwater level and water-quality data collection, analysis, and reporting from the future PBHSP monitoring wells. The installation of the PBHSP monitoring wells was delayed by property acquisition issues for IEUA.

⁴ Task includes laboratory costs associated with water-quality sample analysis from PBHSP wells. The installation of the PBHSP monitoring wells was delayed by property acquisition issues for IEUA.

⁵ Tasks include well site CPT tests, well design, well installation oversight, and reporting. The installation of the PBHSP monitoring wells was delayed by property acquisition issues for IEUA.

[•] Tasks include contribution of monitoring information and review of the draft and final Adaptive Management Plan. The draft AMP was started in FY2013/14.

⁷ Task includes a catalog and summary of all relevant GeoTracker and EnviroStor sites and recommendations for future site monitoring. The effort began in FY2013/14 and will be completed in FY2014/15.

AUDIT FIELD WORK

FY 2013/14

Auditors from the audit firm of Charles Z. Fedak & Company were onsite at the Watermaster offices on May 12, 2014 to conduct scheduled field work for the FY 2013/14 financial audit. The final field work was completed on August 6 and August 7, 2014. The presentation of the "Draft" Annual Financial and Audit Reports to the Watermaster Board by the Senior Manager of Charles Z. Fedak & Company was completed on November 25, 2014. The "Final" Annual Financial and Audit Reports for FY 2013/14 are planned to be posted to the Watermaster website no later than December 23, 2014.

ASSESSMENT INVOICING

The Watermaster Board approved the FY 2014/15 Assessment Package at the November 25, 2014 meeting. Watermaster staff also created and emailed the Assessment invoices on Tuesday, November 25, 2014. The Assessment invoices are due 30 days from invoice date, so payment should be received by Watermaster on or before Friday, December 26, 2014. The Watermaster office will be closed during the holidays until Friday, January 2, 2015. All checks received by the postal service during the office closure period will be delivered to the Watermaster office on January 2, 2015. All checks will be deposited on that day.

This year's Assessment invoicing included the standard Assessment amounts per the Assessment Package, along with any Special Assessments and the "Excess Cash Reserve" refund credits. The Appropriative Pool had a Special Assessment of \$75,000 as approved during the budgeting process. The \$75,000 was allocated to the Appropriative Pool members based upon prorated actual production numbers from 2013/14. The Non-Agricultural Pool had a Special Assessment of \$60,000 as approved during a Confidential Session on November 13, 2014. The \$60,000 was allocated to the Non-Agricultural Pool members based upon prorated actual production numbers from 2013/14. The Excess Cash Reserves refunds were \$6,456 to the Appropriative Pool members and \$1,841 to the Non-Agricultural Pool members. The refunds were applied as credits on the Assessment invoices and allocated based upon last year's percentage of assessments paid.

ATTACHMENTS

1. Financial Report - B5

CHINO BASIN WATERMASTER Budget vs. Actual Current Month, Year-To-Date and Fiscal Year-End

1/12th (8.33%) of the Total Budget

4/12th (33%) of the Total Budget

100% of the Total Budget

1	Fe	or The Month o	f October 2014		Year	r-To-Date as of	October 31, 201	4	Fis	cal Year End as	of June 30, 2015	
Ĭ	Actual	Budget	\$ Over(Under)	% of Budget	Actual	Budget	\$ Over(Under)	% of Budget	Projected	Budget	\$ Over(Under)	% of Budget
Income												
4010 - Local Agency Subsidies	0.00	0.00	0.00	0.0%	155,606.67	155,331.00	275.67	100.18%	155,606.67	155,331.00	275.67	100.18%
4110 - Admin Asmnts-Approp Pool	0.00	0.00	0.00	0.0%	0.00	0.00	0.00	0.0%	7,215,399.13	7,215,154.00	245.13	100.0%
4120 - Admin Asmnts-Non-Agri Pool	0.00	0.00	0.00	0.0%	0.00	0.00	0.00	0.0%	244,106.89	244,096.00	10.89	100.0%
4700 - Non Operating Revenues	0.00	0.00	0.00	0.0%	0.00	0.00	0.00	0.0%	20,200.23	25,800.00	-5,599.77	78.3%
4900 · Miscellaneous Income	0.00	0.00	0.00	0.0%	3,200.23	4,170.00	-969.77	76.74%	0.00	0.00	0.00	0.0%
Total Income	0.00	0.00	0.00	0.0%	158,806.90	159,501.00	-694.10	99.57%	7,635,312.92	7,640,381.00	-5,068.08	99.93%
Gross Profit	0.00	0.00	0.00	0.0%	158,806.90	159,501.00	-694.10	99.57%	7,635,312.92	7,640,381.00	-5,068.08	99.93%
Expense												
6010 · Admin. Salary/Benefit Costs	60,200.62	72,432.62	-12,232.00	83,11%	229,265.63	280,194.36	-50,928.73	81.82%	846,547.00	846,547.00	0.00	100.0%
6020 · Office Building Expense	8,392.24	8,384.00	8.24	100.1%	36,511.25	36,546.00	-34.75	99.91%	103,724.00	103,724.00	0.00	100.0%
6030 · Office Supplies & Equip.	2,640.77	2,625.00	15.77	100.6%	11,461.95	11,540.00	-78.05	99.32%	28,740.00	28,740.00	0.00	100.0%
6040 - Postage & Printing Costs	4,354.05	4,033.33	320.72	107.95%	19,647.72	23,733.36	-4,085.64	82.79%	56,900.00	56,900.00	0.00	100.0%
6050 · Information Services	8,300.33	9,556.67	-1,256.34	86.85%	35,290.26	44,143.31	-8,853.05	79.95%	132,680.00	132,680.00	0.00	100.0%
6060 · Contract Services	2,213.75	3,000.00	-786.25	73.79%	6,628.75	20,000.00	-13,371.25	33.14%	40,200.00	40,200.00	0.00	100.0%
6070 · Watermaster Legal Services	31,737.82	15,225.00	16,512.82	208.46%	91,590.74	77,900.00	13,690.74	117.58%	230,700.00	230,700.00	0.00	100.0%
6080 - Insurance	0.00	0.00	0.00	0.0%	25,276.03	25,776.00	-499.97	98.06%	27,312.00	27,312.00	0.00	100.0%
6110 · Dues and Subscriptions	25.00	0.00	25.00	100.0%	10,395.00	10,765.00	-370.00	96.56%	20,325.00	20,325.00	0.00	100.0%
6140 · WM Admin Expenses	357.95	200.00	157.95	178.98%	466.65	937.50	-470.85	49.78%	2,950.00	2,950.00	0.00	100.0%
→ 6150 · Field Supplies	10.79	0.00	10.79	100.0%	99.36	825.00	-725.64	12.04%	1,450.00	1,450.00	0.00	100.0%
6170 - Travel & Transportation	1,365,74	1,650.00	-284.26	82.77%	6,705.77	7,790.00	-1,084.23	86.08%	22,860.00	22,860.00	0.00	100.0%
6190 - Conferences & Seminars	1,663.42	1,300.00	363.42	127.96%	7,779.47	7,800.00	-20.53	99.74%	15,000.00	15,000.00	0.00	100.0%
6200 - Advisory Comm - WM Board	3,094.93	4,738.20	-1,643.27	65.32%	10,552.20	18,630.19	-8,077.99	56,64%	55,568.00	55,568.00	0.00	100.0%
6300 · Watermaster Board Expenses	15,175.83	14,616.71	559.12	103.83%	48,930.96	57,931.22	-9,000.26	84.46%	173,258.00	173,258.00	0.00	100.0%
8300 · Appr PI-WM & Pool Admin	7,079.39	11,363.48	-4,284.09	62.3%	54,272.54	48,018.97	6,253.57	113.02%	137,622.00	137,622.00	0.00	100.0%
8400 - Agri Pool-WM & Pool Admin	3,908.79	5,238.36	-1,329.57	74.62%	17,137.08	20,572.85	-3,435.77	83.3%	61,338.00	61,338.00	0.00	100.0%
8467 · Ag Legal & Technical Services	7,795.00	32,083.34	-24,288.34	24.3%	27,407.50	83,333.34	-55,925.84	32.89%	205,000.00	205,000.00	0.00	100.0%
8470 - Ag Meeting Attend -Special	2,750.00	1,850.00	900.00	148,65%	10,825.00	7,400.00	3,425.00	146.28%	22,200.00	22,200.00	0.00	100.0%
8471 · Ag Pool Expense	0.00	16,250.00	-16,250.00	0.0%	0.00	32,500.00	-32,500.00	0.0%	65,000.00	65,000.00	0.00	100.0%
8485 - Ag Pool - Misc. Exp Ag Fund	0.00	0.00	0.00	0.0%	0.00	100.00	-100.00	0.0%	400,00	400.00	0.00	100.0%
8500 - Non-Ag PI-WM & Pool Admin	5,162.37	9,243.75	-4,081.38	55.85%	33,969.20	36,750.00	-2,780.80	92.43%	110,025.00	110,025.00	0.00	100.0%
9400 - Depreciation Expense	0.00	0.00	0.00	0.0%	0.00	0.00	0.00	0.0%	0.00	0.00	0,00	0.0%
9500 · Allocated G&A Expenditures	-20,996.37	-32,723.21	11,726.84	64.16%	-86,136.33	-134,942.35	48,806.02	63.83%	-391,877.00	-391,877.00	0.00	100.0%
6900 · Optimum Basin Mgmt Plan	131,862.34	129,477.33	2,385.01	101.84%	462,053.75	528,557.31	-66,503.56	87.42%	1,207,145.00	1,207,145.00	0.00	100.0%
6950 · Mutual Agency Projects	0.00	0.00	0.00	0.0%	0.00	10,000.00	-10,000.00	0.0%	10,000.00	10,000.00	0.00	100.0%
9501 · G&A Expenses Allocated-OBMP	9,022.37	10,567.49	-1,545.12	85.38%	33,477.54	43,577.66	-10,100.12	76.82%	126,551.00	126,551.00	0.00	100.0%
7101 - Production Monitoring	6,627.22	2,794.22	3,833.00	237.18%	30,879.25	34,353.96	-3,474.71	89.89%	54,239.00	54,239.00	0.00	100.0%
7102 · In-line Meter Installation	103.51	8,496.30	-8,392.79	1.22%	4,386.35	33,851.87	-29,465.52	12.96%	101,422.00	101,422.00	0.00	100.0%
7103 - Grdwtr Quality Monitoring	5,182.94	15,349.06	-10,166.12	33.77%	49,942.12	60,603.60	-10,661.48	82.41%	181,018.00	181,018.00	0.00	100.0%
7104 · Gdwtr Level Monitoring	20,204.64	19,900.03	304.61	101.53%	55,364.54	78,988.84	-23,624.30	70.09%	236,355.00	236,355.00	0.00	100.0%
7105 · Sur Wtr Qual Monitoring	0.00	0.00	0.00	0.0%	0.00	0.00	0.00	0.0%	0.00	0.00	0.00	0.0%
7107 · Ground Level Monitoring	25,000.38	19,601,58	5,398.80	127.54%	64,062.47	351,517.36	-287,454.89	18.23%	575,830.00	575,830.00	0.00	100,0%

CHINO BASIN WATERMASTER Budget vs. Actual Current Month, Year-To-Date and Fiscal Year-End

1/12th (8.33%) of the Total Budget

4/12th (33%) of the Total Budget

100% of the Total Budget

	Fo	For The Month of October 2014			Yea	r-To-Date as of	October 31, 201	4	Fis	cal Year End as	of June 30, 2015	
	Actual	Budget	\$ Over(Under)	% of Budget	Actual	Budget	\$ Over(Under)	% of Budget	Projected	Budget	\$ Over(Under)	% of Budget
7108 - Hydraulic Control Monitoring	13,834.20	7,476.50	6,357.70	185.04%	65,457.47	260,576.42	-195,118.95	25.12%	319,910.00	319,910.00	0.00	100.0%
7109 · Recharge & Well Monitoring Prog	0.00	1,750.00	-1,750.00	0.0%	4,173.75	8,000.00	-3,826.25	52.17%	21,000.00	21,000.00	0.00	100.0%
7200 · PE2- Comp Recharge Pgm	12,017.07	141,647.61	-129,630.54	8.48%	292,422.39	719,508.18	-427,085.79	40.64%	1,204,944.82	1,204,944.82	0.00	100.0%
7300 · PE3&5-Water Supply/Desalte	0.00	5,114.42	-5,114.42	0.0%	0.00	20,232.92	-20,232.92	0.0%	60,474.00	60,474.00	0.00	100.0%
7400 - PE4- Mgmt Plan	19,976.61	29,059.49	-9,082.88	68.74%	49,157.26	88,101.50	-38,944.24	55.8%	208,168.00	208,168.00	0.00	100.0%
7500 · PE6&7-CoopEfforts/SaltMgmt	2,201.25	6,830.61	-4,629.36	32.23%	12,868.25	37,158.85	-24,290.60	34.63%	91,313.00	91,313.00	0.00	100.0%
7600 · PE8&9-StorageMgmt/Conj Use	193.30	2,860.00	-2,666.70	6.76%	241.62	11,255.48	-11,013.86	2.15%	33,582.00	33,582.00	0.00	100.0%
7690 · Recharge Improvement Debt Pymt	0.00	73,200.00	-73,200.00	0.0%	415,978.00	2,179,817.00	-1,763,839.00	19.08%	2,179,817.00	2,179,817.00	0.00	100.0%
7700 · Inactive Well Protection Prgm	0.00	41.67	-41.67	0.0%	0.00	166.64	-166.64	0.0%	500.00	500.00	0.00	100.0%
9502 · G&A Expenses Allocated-Projects	11,974.00	22,155.72	-10,181.72	54.05%	52,658.79	91,364.69	-38,705.90	57.64%	265,326.00	265,326.00	0.00	100.0%
Total Expense	403,432.25	677,389.28	-273,957.03	59.56%	2,191,200.28	5,275,877.03	-3,084,676.75	41.53%	8,845,516.82	8,845,516.82	0.00	100.0%
Net Ordinary Income	-403,432.25	-677,389.28	273,957.03	59.56%	-2,032,393.38	-5,116,376.03	3,083,982.65	39.72%	-1,210,203.90	-1,205,135.82	-5,068.08	100.42%
Other Income												-
4210 - Approp Pool-Replenishment	0.00	0.00	0.00	0.0%	0.00	0.00	0.00	0.0%	696,210.53	0.00	696,210.53	100.0%
4220 - Non-Ag Pool-Replenishment	0.00	0.00	0.00	0.0%	0.00	0.00	0,00	0.0%	55,772.41	0.00	55,772.41	100.0%
4225 - Interest Income	0.00	0.00	0.00	0.0%	380.92	0.00	380.92	100.0%	1,500.00	0.00	1,500.00	100.0%
4226 - LAIF Fair Market Value	0.00	0.00	0.00	0.0%	0.00	0.00	0.00	0.0%	0.00	0.00	0.00	0.0%
4600 - Groundwater Sales	0.00	0.00	0.00	0.0%	0.00	0.00	0.00	0.0%	0.00	0.00	0.00	0.0%
Notal Other Income	0.00	0.00	0.00	0.0%	380.92	0.00	380.92	100.0%	753,482.94	0.00	753,482.94	100.0%
Other Expense				- 1				1				
5010 - Groundwater Replenishment	0.00	0.00	0.00	0.0%	0.00	0.00	0.00	0.0%	0.00	0.00	0.00	0.0%
5100 - Other Water Purchases	0.00	0.00	0.00	0.0%	0.00	0.00	0.00	0.0%	0.00	0.00	0.00	0.0%
9200 - Interest Expense	0.00	0.00	0.00	0.0%	0.00	0.00	0.00	0.0%	0.00	0.00	0.00	0.0%
9996 · Refund-Excess Reserves-Approp.	0.00	0.00	0.00	0.0%	0.00	. 0.00	0.00	0.0%	6,456.00	0.00	6,456.00	100.0%
9997 - Refund-Excess Reserves-NonAg	0.00	0.00	0.00	0.0%	0.00	0.00	0.00	0.0%	1,841.00	0.00	1,841.00	100.0%
9998 - Refund-Recharge Debt-Approp.	0.00	0.00	0.00	0.0%	0.00	0.00	0.00	0.0%	0.00	0.00	0.00	0.0%
9999 - To/(From) Reserves	0.00	0.00	0.00	0.0%	0.00	0.00	0.00	0.0%	0.00	0.00	0.00	0.0%
Total Other Expense	0.00	0.00	0.00	0.0%	0.00	0.00	0.00	0.0%	8,297.00	0.00	8,297.00	100.0%
Net Other Income	0.00	0.00	0.00	0.0%	380.92	0.00	380.92	100.0%	745,185.94	0.00	745,185.94	100.0%
Net Income	-403,432.25	-677,389.28	273,957.03	59.56%	-2,032,012.46	-5,116,376.03	3,084,363.57	39.72%	-465,017.96	-1,205,135.82	740,117.86	38.59%

Note: Please see the staff report (Financial Report-B5) for additional detailed information on the account categories.



CHINO BASIN WATERMASTER

9641 San Bemardino Road, Rancho Cucamonga, Ca 91730 Tel: 909.484.3888 Fax: 909.484.3890 www.cbwm.org

PETER KAVOUNAS, P.E. General Manager

STAFF REPORT

DATE:

January 8, 2015

TO:

Pool Committee Members

SUBJECT:

Cash Disbursement Report - Financial Report B6 (November 30, 2014)

SUMMARY

Issue: Record of cash disbursements for the month of November 30, 2014.

Recommendation: Receive and file Cash Disbursements for November 30, 2014 as presented.

Financial Impact: Funds disbursed were included in the FY 2014/15 "Amended" Watermaster Budget.

Future Consideration

Appropriative Pool: January 8, 2015; Receive and File Non-Agricultural Pool: January 8, 2015; Receive and File Agricultural Pool: January 8, 2015; Receive and File Advisory Committee: January 15, 2015; Receive and File

Watermaster Board: January 22, 2015; Receive and File (Normal Course of Business)

ACTIONS: January 8, 2015 – Appropriative Pool – January 8, 2015 – Non-Agricultural Pool – January 8, 2015 – Agricultural Pool – January 15, 2015 – Advisory Committee – January 22, 2015 – Watermaster Board –

BACKGROUND

A monthly cash disbursement report is provided to keep all members apprised of Watermaster expenditures.

DISCUSSION

Total cash disbursements during the month of November 2014 were \$365,426.42.

The most significant expenditures during the month were to Wildermuth Environmental, Inc. in the amount of \$145,993.29 (check number 18193 dated November 4, 2014).

ATTACHMENTS

1. Financial Report – B6

	Туре	Date	Num	Name	Мето	Account	Paid Amount
	Bill Pmt -Check	11/03/2014	18183	WESTERN MUNICIPAL WATER DISTRICT		1012 · Bank of America Gen'l Ckg	
	Bill	09/16/2014	9/16 SY Recalc		9/16/14 Safe Yield Recalculation/Board Workshop	6311 · Board Member Compensation	125.00
	Bill	09/25/2014	9/25 Board Mtg		9/25/14 Board Meeting	6311 · Board Member Compensation	125.00
TOTA	L						250.00
	Bill Pmt -Check	11/04/2014	18184	ARROWHEAD MOUNTAIN SPRING WATER	0023230253	1012 · Bank of America Gen'l Ckg	
	Bill	10/29/2014	0023230253		Office Water Bottle - October 2014	6031.7 · Other Office Supplies	86.91
TOTA	L						86,91
	Bill Pmt -Check	11/04/2014	18185	DC LAW	3117	1012 · Bank of America Gen'l Ckg	
	Bill	10/29/2014	3117		Ag Pool Legal Services - September 2014	8467 · Ag Legal & Technical Services	315.00
TOTA	L						315.00
	Biil Pmt -Check	11/04/2014	18186	DIRECTV	019447404	1012 · Bank of America Gen'l Ckg	
	Bill	10/29/2014	019447404		10/19/14 - 11/18/14	6031.7 - Other Office Supplies	105.98
TOTA	L						105.98
70	Bill Pmt -Check	11/04/2014	18187	EUROFINS EATON ANALYTICAL		1012 · Bank of America Gen'l Ckg	
65	Bill	09/20/2014	L0184683		L0184583	7108.4 · Hydraulic Control-Lab Svcs	4,208.00
٥.	Bill	09/20/2014	L0184684		L0184684	7108.4 - Hydraulic Control-Lab Svcs	1,486.00
	Bill	09/20/2014	L0185458		L0185458	7108.4 · Hydraulic Control-Lab Svcs	4,140.00
	Bill	09/20/2014	L0185459		L0185459	7108.4 · Hydraulic Control-Lab Svcs	4,023.00
	Bill	09/20/2014	L0185253		L0185253	7108.4 - Hydraulic Control-Lab Svcs	2,134.00
	Bill	09/20/2014	L0187888		L0187888	7103.5 · Grdwtr Qual-Lab Svcs	1,036.00
	Bill	09/20/2014	L0185576		L0185576	7103.5 - Grdwtr Qual-Lab Svcs	1,004.00
	Bill	09/20/2014	L0185836		L0185836	7103.5 - Grdwtr Qual-Lab Svcs	1,004.00
	Bill	09/20/2014	L0184624		L0184624	7103.5 · Grdwtr Qual-Lab Svcs	1,054.00
	Bill	09/20/2014	L0184117		L0184117	7103.5 · Grdwtr Qual-Lab Svcs	1,838.00
TOTA	ıL						21,927.00
	Bill Pmt -Check	11/04/2014	18188	PRINTING RESOURCES	61505	1012 · Bank of America Gen'l Ckg	
	Bill	10/29/2014	61505		New titleplates (15), new nameplates (9)	6031.7 · Other Office Supplies	414.48
TOTA	AL.						414.48
	Bill Pmt -Check	11/04/2014	18189	SANTA ANA WATERSHED PROJECT AUTHORI	Т 9130	1012 ⋅ Bank of America Gen'l Ckg	
	Bill	10/15/2014	9130		FY 2014-15 Basin Monitoring Program Task Force	6903 - OBMP SAWPA Group	21,150.00
TOTA	AL						21,150.00
	Bill Pmt -Check	11/04/2014	18190	STATE COMPENSATION INSURANCE FUND	1970970-14	1012 · Bank of America Gen'l Ckg	
	Bili	11/01/2014	1970970-14		Premium on account 10/26/14-11/26/14	60183 - Worker's Comp Insurance	724.75

	Type	Date	Num	Name	Memo	Account	Paid Amount
TOTA	L.						724.75
	Bill Pmt -Check	11/04/2014	18191	VERIZON		1012 · Bank of America Gen'l Ckg	
	Bill	10/21/2014	012519128144592510		012519128144592510	6022 · Telephone	134.44
	Bill	10/29/2014	012561121521714508		012561121521714508	7405 · PE4-Other Expense	187.30
TOTA	L						321.74
	Bill Pmt -Check	11/04/2014	18192	VISION SERVICE PLAN	00-101789-0001	1012 · Bank of America Gen'l Ckg	
	Bill	10/29/2014	001017890001	VISION SERVICE I EAN	Vision insurance - November 2014	60182.2 · Dental & Vision Ins	112.18
*O**		10/29/2014	001017490001		Algiott mediatice - Movember 50 14	ou roz.z · Demai & Vision his	112.18
TOTA	1.						112.16
	Bill Pmt -Check	11/04/2014	18193	WILDERMUTH ENVIRONMENTAL INC		1012 · Bank of America Gen'l Ckg	
	Bill	09/30/2014	2014298		2014298	6906.31 · OBMP-Pool, Adv. Board Mtgs	4,640.24
	Bill	09/30/2014	2014299		2014299	6906.32 · OBMP-Other General Meetings	957.50
	Bill	09/30/2014	2014300		2014300	6906.74 · OBMP-Mat'l Phy. Injury Requests	7,130,00
	Bill	09/30/2014	2014301		2014301	6906.72 · OBMP-Data ReqNon CBWM Staff	1,076.25
	Bill	09/30/2014	2014302		2014302	6906.22 · Water Rights Compliance Rprting	5,917.00
	Bill	09/30/2014	2014303		2014303	6906 · OBMP Engineering Services	1,113.75
70	Bill	09/30/2014	2014304		2014304	6906.1 · OBMP-Watermaster Model Update	12,917.00
6	Bill	09/30/2014	2014305		2014305	6906.1 · OBMP-Watermaster Model Update	3,560.00
6	Bill	09/30/2014	2014306		2014306	6906.73 · OBMP-Safe Yield Recalculation	35,920.53
	Bill	09/30/2014	2014307		2014307	6906.21 · State of the Basin Report	2,387.00
	Bill	09/30/2014	2014308		2014308	7103.3 - Grdwtr Qual-Engineering	15,631.00
	Bill	09/30/2014	2014309		2014309	7104.3 · Grdwtr Level-Engineering	5,686.45
	Bill	09/30/2014	2014310		2014310	7107.61 · Grd Level-Chino Hills ASR	3,706.41
	Bill	09/30/2014	2014311		2014311	7107.2 · Grd Level-Engineering	7,369.08
	Bill	09/30/2014	2014312		2014312	7108.3 · Hydraulic Control-Engineering	3,572.10
	Bill	09/30/2014	2014313		2014313	7108.7 · Hydraulic Control - Prado Basin	6,893.01
	Bill	09/30/2014	2014314		2014314	7202.2 Engineering Svc	2,423,60
	Bill	09/30/2014	2014315		2014315	7202.2 · Engineering Svc	7,117.25
	Bill	09/30/2014	2014316		2014316	7402 · PE4-Engineering	13,782.62
	Bill	09/30/2014	2014317		2014317	7502 · PE6&7-Engineering	4,192.50
TOTA	AL.						145,993.29
	Bill Pmt -Check	11/04/2014	18194	YUKON DISPOSAL SERVICE	08-K2 213849	1012 - Bank of America Gen'l Ckg	
	Bill	11/01/2014	08-k2 213849		Service for Novembr 2014	6024 · Building Repair & Maintenance	106.53
TOTA	AL.						106.53
	Dill Desk Objects	4410410044	4940F	APPLIED COMPUTER TECHNOLOGIES	2530	1012 ⋅ Bank of America Gen'l Ckg	
	Bill Pmt -Check	11/04/2014	18195 2530	APPLIED COMPOTER TECHNOLOGIES	Database Consulting Services - October 2014	6052.2 · Applied Computer Technol	3,747.20
		10/31/2014	∠530		Database Consulting Services - October 2014	6002.2 · Applied Computer Technol	
TOTA	AL.						3,747.20

	Туре	Date	Num	Name	Memo	Account	Paid Amount
	Bill Pmt -Check	11/04/2014	18196	CHARLES Z. FEDAK & COMPANY		1012 - Bank of America Gen'l Ckg	
	Bill	10/31/2014			Progress billing - October 2014	6062 - Audit Services	500.00
ATOT	L						500.00
	Bill Pmt -Check	11/04/2014	18197	CHARTER COMMUNICATIONS	824510065145535D	1012 ⋅ Bank of America Gen'l Ckg	
	Bill	11/03/2014	8245100651455350		8245100651455350	6053 - Internet Expense	44.99
TOTA	,L						44.99
	Bill Pmt -Check	11/04/2014	18198	CHEF DAVE'S CAFE & CATERING	5111	1012 ⋅ Bank of America Gen'l Ckg	
	Bìll	10/23/2014	5111		Lunch for 10/23/14 Board Meeting	6312 · Meeting Expenses	375.20
TOTA	dL						375.20
	Bill Pmt -Check	11/04/2014	18199	COSTCO WHOLESALE	7003-7309-1000-2744	1012 · Bank of America Gen'l Ckg	
	Bill	10/31/2014	7003730910002744		Miscellaneous office supplies	6031.7 · Other Office Supplies	369.71
					Copy paper	6031.1 · Copy Paper	226.74
					Toner	6031.7 · Other Office Supplies	103.56
TOTA	AL .						700.01
တ	Bill Pmt -Check	11/04/2014	18200	HOGAN LOVELLS	2852927	1012 · Bank of America Gen'l Ckg	
7	Bill	10/31/2014	2852927		Non-Ag Pool Legal Services - September 2014	8567 · Non-Ag Legal Service	1,809.60
TOTA	AL.				g		1,809.60
	Bill Pmt -Check	11/04/2014	18201	OFFICE PRIDE	323929	1012 · Bank of America Gen'l Ckg	
	Bill	11/03/2014	323929		Janitorial services	6024 · Building Repair & Maintenance	988.32
TOTA	\L						988.32
	Bill Pmt -Check	11/04/2014	18202	PARK PLACE COMPUTER SOLUTIONS, INC.	492	1012 - Bank of America Gen'l Ckg	
	Bill	10/31/2014	492		IT Consulting Services - October 2014	6052.1 - Park Place Comp Solutn	2,175.00
TOTA	AL.						2,175.00
	Bill Pmt -Check	11/04/2014	18203	PAYCHEX	2014103000	1012 · Bank of America Gen'l Ckg	
	Bili	10/31/2014	2014103000		October 2014	6012 · Payroll Services	423,47
TOTA	AL.						423.47
	Bill Pmt -Check	11/04/2014	18204	PETTY CASH	2488-2505	1012 - Bank of America Gen'l Ckg	
	Bill	10/31/2014			Purchase keys, kitchen cleaning supplies, ice	6031.7 - Other Office Supplies	53.78
					Purchase wiper blades for expedtion	6177 · Vehicle Repairs & Maintenance	28.05
					Gas for field truck	6175 · Vehicle Fuel	60.00
					Purchase supplies for admin meetings	6141.3 - Admin Meetings	57.95
					Purchase supplies for pool meetings	8312 · Meeting Expenses	6.58
							Page 3 of 10

	Type	Date	Num	Name	Memo	Account	Paid Amount
					Purchase work boots for river walk - B.M.	6154 · Uniforms	10.79
					Mileage reimbursement-Truong	6173 · Airfare/Mileage	59.67
					Purchase supplies for 9/16 Board Workshop	6312 · Meeting Expenses	12.97
					Parking for conferences - PK and JJ	6191 · Conferences - General	24.00
TOTA	L						313.79
	Bill Pmt -Check	11/04/2014	18205	PREMIERE GLOBAL SERVICES	17335439	1012 · Bank of America Gen'l Ckg	
	Bill	10/31/2014	17335439		WM Coordination call on 9/29	6909.1 · OBMP Meetings	32.47
					Pool agenda prep call on 9/30	8312 Meeting Expenses	1.35
					Pool agenda prep call on 9/30	8412 - Meeting Expenses	1.35
					Pool agenda prep call on 9/30	8512 - Meeting Expense	1.36
					Safe Yield discussion call on 10/01	6909.1 · OBMP Meetings	26.60
					WM Coordination call on 10/06	6909.1 - OBMP Meetings	24.43
					Non-Ag Pool meeting call on 10/09	8512 · Meeting Expense	53,42
					WM Coordination call on 10/13	6909.1 · OBMP Meetings	39.23
					Debrief of Advisory Committee mtg. call on 10/16	6212 · Meeting Expense	4.06
					Debrief of Advisory Committee mtg. call on 10/16	6212 · Meeting Expense	34.11
					WM Coordination call on 10/20	6909.1 · OBMP Meetings	24.97
T					Review data request call on 10/21	6909.1 - OBMP Meetings	16.29
9					Call w/John Rossi on 10/22	8312 · Meeting Expenses	4.51
∞					Call w/John Rossi on 10/22	8312 Meeting Expenses	13.79
					Monthly fee - General	6022 · Telephone	49.00
					Monthly fee - Confidential	6022 · Telephone	49.00
TOTA	L.						375.94
	5W 5 4 64 4	44/04/0044	4000	PURI IO EMPLOYEESI DETIREMENT SVOTEN	Day on #9.400	4040 Bank of America Carll Obs	
	Bill Pmt -Check	11/04/2014	18206	PUBLIC EMPLOYEES' RETIREMENT SYSTEM	Payor #3493	1012 · Bank of America Gen'l Ckg	7.040.05
	General Journal	10/25/2014	10/25/2014	PUBLIC EMPLOYEES' RETIREMENT SYSTEM	CalPERS Retirement for 10/12/14-10/25/14	2000 · Accounts Payable	7,910.05
TOTA	L						7,910.05
	Bill Pmt -Check	11/04/2014	18207	RAUCH COMMUNICATION CONSULTANTS, LLC	C Oct-1404	1012 - Bank of America Gen'l Ckg	
	Bill	10/31/2014	Oct-1404		Progress Billing - Annual Report	6061.3 · Rauch	1,713.75
TOTA	L						1,713.75
	Bill Pmt -Check	11/04/2014	18208	STANDARD INSURANCE CO.	Policy # 00-649299-0009	1012 · Bank of America Gen'l Ckg	
	Bill	11/03/2014	006492990009		Policy # 00-649299-0009	60191 - Life & Disab.Ins Benefits	561.21
TOTA	L.						561.21
	Bill Pmt -Check	11/04/2014	18209	UNION 76	7076-2245-3035-5049	1012 · Bank of America Gen'l Ckg	
	Bill	10/31/2014	7076224530355049		October 2014	6175 · Vehicle Fuel	308.02
TOTA		/ 1 1					308.02
1017	·						555.52

Туре	Date	Num	Name	Memo	Account	Paid Amount
Bill Pmt -Check	11/04/2014	18210	UNITED HEALTHCARE	0036057571	1012 · Bank of America Gen'l Ckg	
Bill	10/16/2014	0036057571		Dental Insurance - November 2014	60182.2 · Dental & Vision Ins	791.50
TAL						791.50
General Journal	11/08/2014	11/08/2014	Payroll and Taxes for 10/26/14-11/08/14	Payroll and Taxes for 10/26/14-11/08/14	1012 · Bank of America Gen'l Ckg	
			,	Direct Deposits for 10/26/14-11/08/14	1012 · Bank of America Gen'i Ckg	21,903.96
				Employee Garnishments for 10/26/14-11/08/14	1012 · Bank of America Gen'i Ckg	365.88
				Payroll Taxes for 10/26/14-11/08/14	1012 · Bank of America Gen'l Ckg	7,296.70
				Checks for 10/26/14-11/08/14	1014 · Bank of America P/R Ckg	952.81
			ICMA-RC	457 Employee Deductions for 10/26/14-11/08/14	1012 · Bank of America Gen'l Ckg	3,263.50
			ICMA-RC	401(a) Employee Deductions for 10/26/14-11/08/14	1012 · Bank of America Gen'l Ckg	1,093.36
TAL						34,876.21
Bill Pmt -Check	11/12/2014	18211	ACWA		1012 · Bank of America Gen'l Ckg	
Bill Fill Check	10/23/2014	643	AGNA	2015 Annual Agency Dues	1433 · Prepaid Membership Dues	14,370.00
	10/20/2014	0-3		2010 Milital Agency Ducs	1700 Tropala Montante Baco	14,370.00
TAL	•					14,370.00
Bill Pmt -Check	11/13/2014	18212	CRAIG, ROBERT		1012 · Bank of America Gen'l Ckg	
Bill	10/09/2014	10/09 Appro Pool Mtg		10/09/14 Appropriative Pool Meeting	6311 · Board Member Compensation	125.00
Bill	10/16/2014	10/16 Advisory Comm		10/16/14 Advisory Committee Meeting	6311 · Board Member Compensation	125.00
Bill	10/21/2014	10/21 Assess Pckg		10/21/14 Assessment Package Workshop	6311 · Board Member Compensation	125.00
Bill	10/23/2014	10/23 Land Subsidenc		10/23/14 Land Subsidence Committee Meeting	6311 - Board Member Compensation	125.00
Bill	10/30/2014	10/30 Admin Mtg		10/30/14 Administrative Meeting	6311 · Board Member Compensation	125.00
TAL						625.00
Check	11/17/2014	11/17/2014	Service Charge	Service Charge	1012 · Bank of America Gen'l Ckg	
				Service Charge	6039.1 · Banking Service Charges	378.79
TAL						378.79
Dill Book Charle	44/47/2044	18213	BONGOOK BOREDT	Paged Mambar Campagagian	1012 . Bank of America Con'l Cha	
Bill Pmt -Check	11/17/2014 10/28/2014	10/28 GRCC Mtg	BOWCOCK, ROBERT	Board Member Compensation 10/28/14 GRCC Meeting	1012 · Bank of America Gen'l Ckg 6311 · Board Member Compensation	125.00
)TAL	10/20/2014	10/26 GRGC Wilg		10/20/14 GROC Meeting	65 11 - Board Member Compensation	125.00
,1AL						120.00
Bill Pmt -Check	11/17/2014	18214	DE BOOM, NATHAN	Ag Pool Member Compensation	1012 · Bank of America Gen'l Ckg	
Bill	10/09/2014	10/09 Ag Pool Mtg		10/09/14 Ag Pool Meeting	8411 · Compensation	25.00
				Ag Pool Member Compensation	8470 - Ag Meeting Attend -Special	100.00
TAL						125.00
Bill Pmt -Check	11/17/2014	18215	DURRINGTON, GLEN	Ag Pool Member Compensation	1012 · Bank of America Gen'l Ckg	
Bill	10/09/2014	10/09 Ag Pool Mtg	·	10/09/14 Ag Pool Meeting	8411 - Compensation	25.00
				Ag Pool Member Compensation	8470 - Ag Meeting Attend -Special	100.00
				- ·		W-473 W-4-27
						Page 5

	Туре	Date	Num	Name	Memo	Account	Paid Amount
TOTA	L						125.00
	Bill Pmt -Check	11/17/2014	18216	ELIE, STEVEN	planter Advice N. L. C. A. L. C.	1012 - Bank of America Gen'i Ckg	
	Bill	10/01/2014	9/29 Admin Mtg		9/29/14 Administrative Meeting	6311 - Board Member Compensation	125.00
	Bill	10/09/2014	10/09 Appro Pool Mtg		10/09/14 Appropriative Pool Meeting	6311 - Board Member Compensation	125.00
	Bill	10/23/2014	10/23 Board Mtg		10/23/14 Board Meeting	6311 · Board Member Compensation	125,00
TOTA	,L						375,00
	Bill Pmt -Check	11/17/2014	18217	FEENSTRA, BOB		1012 · Bank of America Gen'l Ckg	
	Bill	10/02/2014	10/02 Admin Mtg		10/02/14 Administrative Meeting	8470 · Ag Meeting Attend -Special	125.00
	Bill	10/07/2014	10/07 SY Discussion		10/07/145 SY Discussion w/City of Ontario	8470 · Ag Meeting Attend -Special	125.00
	Bill	10/09/2014	10/09 Ag Pool Mtg		10/09/14 Ag Pool Meeting	8470 - Ag Meeting Attend -Special	125.00
	Bill	10/16/2014	10/16 Advisory Comm		10/16/14 Advisory Committee Meeting	8470 · Ag Meeting Attend -Special	125.00
	Bill	10/23/2014	10/23 Board Mtg		10/23/14 Board Meeting	8470 · Ag Meeting Attend -Special	125.00
TOTA	L						625.00
	Bill Pmt -Check	11/17/2014	18218	HALL, PETE*		1012 · Bank of America Gen'i Ckg	
	Bill	10/09/2014	10/09 Appro Pool Mtg		10/09/14 Appropriative Pool Meeting	8470 · Ag Meeting Attend -Special	125.00
ס	Bìl!	10/09/2014	10/09 Ag Pool Mtg		10/09/14 Ag Pool Meeting	8470 · Ag Meeting Attend -Special	125.00
7	Bill	10/16/2014	10/16 Joint Projects		10/16/14 Joint IEUA/CBWM Recharge Improv. Mtg.	8470 · Ag Meeting Attend -Special	125.00
0	Bill	10/16/2014	10/16 Advis Comm		10/16/14 Advisory Committee Meeting	8470 · Ag Meeting Attend -Special	125,00
	Bill	10/23/2014	10/23 Land Subs		10/23/14 Land Subsidence Committee Meeting	8470 · Ag Meeting Attend -Special	125.00
	Bill	10/23/2014	10/23 Board Mtg		10/23/14 Board Meeting	8470 · Ag Meeting Attend -Special	125.00
TOTA	AL,						750.00
	Bill Pmt -Check	11/17/2014	18219	HUITSING, JOHN	Ag Pool Member Compensation	1012 · Bank of America Gen'l Ckg	
	Bill	10/09/2014	10/09 Ag Pool Mtg	nono, com	10/09/14 Ag Pool Meeting	8411 · Compensation	25.00
	S.II	10/00/2014	10,00 , ig ; 00, inig		Ag Pool Member Compensation	8470 · Ag Meeting Attend -Special	100.00
TOTA	A.I					o, o , g mosang, mena operati	125.00
	Bill Pmt -Check	11/17/2014	18220	JESKE, KEN'	Board Member Compensation	1012 · Bank of America Gen'i Ckg	
	Bill	10/23/2014	10/23 Board Mtg		10/23/14 Board Meeting	6311 · Board Member Compensation	125.00
TOTA	AL.						125.00
	Bill Pmt -Check	11/17/2014	18221	KOOPMAN, GENE	Ag Pool Member Meeting Compensation	1012 · Bank of America Gen'l Ckg	
	Bill	10/09/2014	10/09 Ag Pool Mtg		10/09/14 Ag Pool Meeting	8470 · Ag Meeting Attend -Special	125.00
TOTA	AL						125.00
	Biil Pmt -Check	11/17/2014	18222	KUHN, BOB		1012 · Bank of America Gen'l Ckg	
				Notin, DOD	10/01/14 Administrative Meeting	6311 · Board Member Compensation	125.00
	Bill	10/01/2014	10/01 Admin Mtg		· · · · · · · · · · · · · · · · · · ·	6311 · Board Member Compensation	
	Bill	10/09/2014	10/09 Appro Pool Mtg		10/09/14 Appropriative Pool Meeting	0011 - Dosid Member Combensation	125.00
							Page 6 of 10

Page 7 of 10

	Туре	Date	Num	Name	Memo	Account	Paid Amount
	Bill	10/23/2014	10/23 Board Mtg		10/23/14 Board Meeting	6311 · Board Member Compensation	125.00
TOTAL	-						375.00
	Bill Pmt -Check	11/17/2014	18223	MONTE VISTA WATER DIST		1012 · Bank of America Gen'l Ckg	
	Bill	10/16/2014	10/16 Advis Comm Mtg		10/16/14 Advisory Committee Meeting	6311 - Board Member Compensation	125.00
	Bill	10/23/2014	10/23 Board Mtg		10/23/14 Board Meeting	6311 · Board Member Compensation	125.00
TOTAL							250.00
	Bill Pmt -Check	11/17/2014	18224	PIERSON, JEFFREY		1012 · Bank of America Gen'l Ckg	
	Bill	10/02/2014	10/02 Admin Mtg		10/02/14 Administrative Meeting	8470 · Ag Meeting Attend -Special	125.00
	Bill	10/07/2014	10/07 SY Discussion		10/07/14 SY Discussion w/City of Ontario	8470 - Ag Meeting Attend -Special	125.00
	Bill	10/09/2014	10/09 Ag Pool Mtg		10/09/14 Ag Pool Meeting	8470 - Ag Meeting Attend -Special	125.00
	Bill	10/16/2014	10/16 Joint Projects		10/16/14 Joint IEUA/CBWM Recharge Improv. Mtg.	8470 - Ag Meeting Attend -Special	125.00
	Bill	10/16/2014	10/16 Advis Comm		10/16/14 Advisory Committee Meeting	8470 · Ag Meeting Attend -Special	125.00
	Bill	10/23/2014	10/23 Board Mtg		10/23/14 Board Meeting	8470 · Ag Meeting Attend -Special	125.00
TOTAL							750.00
	Bill Pmt -Check	11/17/2014	18225	R&D PEST SERVICES	0183279	1012 · Bank of America Gen'i Ckg	
70	Biil	11/06/2014	0183279		Pest control	6024 · Building Repair & Maintenance	100.00
TOTAL	-						100,00
	Bill Pmt -Check	11/17/2014	18226	RODRIGUEZ, ARNOLD		1012 · Bank of America Gen'l Ckg	
	Bill	10/09/2014	10/09 Appro Pool Mtg		10/09/14 Appropriative Pool Meeting	6311 · Board Member Compensation	125.00
	Bill	10/16/2014	10/16 Spec Appro Mtg		10/16/14 Special Appropriative Pool Meeting	6311 - Board Member Compensation	125.00
	Bill	10/23/2014	10/23 Board Mtg		10/23/14 Board Meeting	6311 · Board Member Compensation	125.00
TÖTAL	-						375.00
	Bill Pmt -Check	11/17/2014	18227	VANDEN HEUVEL, GEOFFREY	6311	1012 · Bank of America Gen'l Ckg	
	Bill	10/07/2014	10/07 SY Discussion		10/07/14 SY Discussion w/City of Ontario	6311 · Board Member Compensation	125.00
	Bill	10/23/2014	10/23 Board Mtg		10/23/14 Board Meeting	6311 - Board Member Compensation	125.00
TOTAL							250.00
	Bill Pmt -Check	11/17/2014	18228	VANDEN HEUVEL, ROB		1012 · Bank of America Gen'l Ckg	
	Bill	10/09/2014	10/09 Ag Pool Mtg		10/09/14 Ag Pool Meeting	8411 · Compensation	25,00
					Ag Pool Member Compensation	8470 · Ag Meeting Attend -Special	100.00
	Bill	10/23/2014	10/23 Board Mtg		10/23/14 Board Meeting	8411 · Compensation	25.00
					Ag Pool Member Compensation	8470 · Ag Meeting Attend -Special	100.00
TOTAL	L						250.00
	Bill Pmt -Check	11/18/2014	18229	CORELOGIC INFORMATION SOLUTIONS	81313149	1012 · Bank of America Gen'l Ckg	
	Bill	10/31/2014	81313149		81313149	7103.7 - Grdwtr Qual-Computer Svc	62.50
						•	

	Туре	Date	Num	Name	Memo	Account	Paid Amount
	Annahara and the Control of Control		Charles and a second a second and a second a		81313149	7101.4 · Prod Monitor-Computer	62.50
TOTAL							125.00
	Bill Pmt -Check	11/18/2014	18230	IAAP	93902097	1012 · Bank of America Gen'i Ckg	
	Bill	11/07/2014	9390207		Annual dues for J. Wilson IAAP membership	6111 · Membership Dues	166.00
TOTAL	•						166.00
	Bill Pmt -Check	11/18/2014	18231	STATE WATER RESOURCES CONTROL BD		1012 - Bank of America Gen'i Ckg	
	Bill	11/04/2014	094-014458		Water Rights Fee	7205 · Comp Recharge-Other Expense	4,122.42
	Bill	11/06/2014	094-014940		Water Rights Fee	7205 - Comp Recharge-Other Expense	1,019.42
	Bill	11/06/2014	094-014939		Water Rights Fee	7205 · Comp Recharge-Other Expense	1,715.42
TOTAL	-						6,857.26
	General Journal	11/22/2014	11/22/2014	Payroll and Taxes for 11/09/14-11/22/14	Payroll and Taxes for 11/09/14-11/22/14	1012 · Bank of America Geл'i Ckg	
					Direct Deposits for 11/09/14-11/22/14	1012 · Bank of America Gen'l Ckg	21,874.56
					Employee Garnishments for 11/09/14-11/22/14	1012 · Bank of America Gen'l Ckg	125.76
					Payroll Taxes for 11/09/14-11/22/14	1012 · Bank of America Gen'l Ckg	7,256.27
					Checks for 11/09/14-11/22/14	1014 · Bank of America P/R Ckg	1,192.93
Р				ICMA-RC	457 Employee Deductions for 11/09/14-11/22/14	1012 · Bank of America Gen'i Ckg	3,263.50
72				ICMA-RC	401(a) Employee Deductions for 11/09/14-11/22/14	1012 - Bank of America Gen'l Ckg	1,093.36
TOTAL	-						34,806.38
	Bill Pmt -Check	11/24/2014	18232	BANK OF AMERICA	XXXX-XXXX-XXXX-9341	1012 · Bank of America Gen'l Ckg	
	Bill	10/31/2014	XXXX-XXXX-XXXX-9341		Purchase Christmas tree for office	6031.7 - Other Office Supplies	203.25
					Membership fee for B. Ruíz in IAAP	6111 · Membership Dues	21.59
					Purchase picture for Executive office	6031.7 · Other Office Supplies	153.88
					Purchase picture for Executive office	6031.7 - Other Office Supplies	385.08
					Supplies for 10/09 pre Ag Pool meeting	8412 Meeting Expenses	79,24
					Parking-PK-10/16/14 23rd Annual GRA Conference		3.45
					Rental car-PK-10/16/14 23rd Annual GRA Conferen		87.41
					Airport parking-PK-10/16/14 23rd Annual GRA Cont	fe 6191 · Conferences - General	31.07
					Gas-rental car-PK-10/16/14 23rd Annual GRA Conf	e 6191 · Conferences - General	6.67
					Hotel-PK-10/16/14 23rd Annual GRA Conference	6191 · Conferences - General	252.07
					Reg. fee-PK-10/26-10/27/14 ACWA Regions 8, 9 at	n 6193.2 - Conference - Registration Fee	86,32
					Flight-PK-11/03/14 ACWA Water Policy Talk Force	№6191 · Conferences - General	232,82
					Early bird check in for PK	6191 · Conferences - General	21.58
					PK meeting w/B. Kuhn	6312 · Meeting Expenses	22.16
					Hotel-PK-10/27/14 ACWA Local Paths to Reliability		199.20
					Flight-PK-10/27/14 ACWA Local Paths to Reliability	: 6191 · Conferences - General	110.93
					PK meeting w/Hoerning - City of Upland	8312 · Meeting Expenses	18,64
					Purchase reference book for office	6031.7 · Other Office Supplies	16.00

	Туре	Date	Num	Name	Мето	Account	Paid Amount
					Reg. fee-Truong-IAAP OM Exam in spring of 2015	6192 · Training & Seminars	172.66
					PK meeting w/Zvirbulis - CVWD	8312 - Meeting Expenses	21.08
					Reg. fee-Truong-4/24/14 IAAP TEC15 CA Conferer	nα 6192 · Training & Seminars	483.42
					Transportation-PK-11/03/14 ACWA Water Policy Ta	a: 6191 · Conferences - General	14.68
					Parking-PK-11/03/14 ACWA Water Policy Task For	c 6191 · Conferences - General	19,86
					Lunch-PK-11/03/14 ACWA Water Policy Task Forc	e 6191 · Conferences - General	8.19
TOTA	L						2,651.25
	Bill Pmt -Check	11/24/2014	18233	CALPERS	1394905143	1012 · Bank of America Gen'l Ckg	
	Bill	11/17/2014	1394905143		Medical - December 2014	60182.1 · Medical Insurance	6,445.62
TOTA	L.						6,445.62
							-,
	Bill Pmt -Check	11/24/2014	18234	COMPUTER NETWORK	90795	1012 · Bank of America Gen'l Ckg	
	Bill	10/31/2014	90795		Replacement Workstation for IT room	6055 · Computer Hardware	1,296.00
TOTA	I						1,296,00
, -, , ,	_						,,,,,,,,,,,,,,,,,,,,,,,,,,,,,,,,,,,,,,,
	Biil Pmt -Check	11/24/2014	18235	CUCAMONGA VALLEY WATER DISTRICT	Lease due December 1, 2014	1012 - Bank of America Gen'l Ckg	
	Bill	11/17/2014			Lease due December 1, 2014	1422 - Prepaid Rent	6,283.20
TOTA	1						6,283.20
™ -	_						0,200.20
73	Bill Pmt -Check	11/24/2014	18236	EGOSCUE LAW GROUP	10804	1012 · Bank of America Gen'l Ckg	
	Bill	10/31/2014	10804		Ag Pool Legal Services - October 2014	8467 · Ag Legal & Technical Services	7,480,00
TOTA		10.0 1.2011	15001		, ig 1 - 1 . Logal (0) 1 1 1 00 0 0 1 1 1 1 1 1 1 1 1 1 1 1	o to the second	7,480.00
1017	_						7,400.00
	Bill Pmt -Check	11/24/2014	18237	LEGAL SHIELD	0111802	1012 · Bank of America Gen'l Ckg	
	Bill	11/17/2014	0111802		Employee deductions - November 2014	60194 · Other Employee Insurance	51.80
TOTA	 L						51.80
	_						41100
	Bill Pmt -Check	11/24/2014	18238	MATHIS GROUP	16729	1012 · Bank of America Gen'l Ckg	
	Bill	11/02/2014	16729		Progress Billing - Consulting Services	6013 - Human Resources Services	1,135.00
TOTA	1						1,135.00
							1,100.00
	Bill Pmt -Check	11/24/2014	18239	PUBLIC EMPLOYEES' RETIREMENT SYSTEM	Payor #3493	1012 · Bank of America Gen'l Ckg	
	General Journal	11/08/2014	11/08/2014	PUBLIC EMPLOYEES' RETIREMENT SYSTEM	CalPERS Retirement for 10/26/14-11/08/14	2000 · Accounts Payable	7,910.05
TOTA		11100/2011	, ,, ,,,,,,,,,,,,,,,,,,,,,,,,,,,,,,,,,,	, obelo civil do redo marinement o localista		Accounter ayable	7,910.05
1017							7,310.00
	Bill Pmt -Check	11/24/2014	18240	STAULA, MARY L	Retiree Medical	1912 ⋅ Bank of America Gen'l Ckg	
	Bill	11/30/2014		Caracher of any section		60182.4 · Retiree Medical	28.49
TOTA		. ,,,,,,,,,,,,,,,,,,,,,,,,,,,,,,,,,,,,,				Hawas Madion	28.49
1017	_						20.40
	Bill Pmt -Check	11/24/2014	18241	TW TELECOM	06628774	1012 ⋅ Bank of America Gen'l Ckg	
	-mr mit-oneck	I II E-II EO I -	19471	··· · · · · · · · · · · · · · · · · ·		, o , z = zam o , zamenoa oem i ong	
							Page 9 of 10

	Туре	Date	Num	Name	Memo	Account	Paid Amount
	Bill	11/17/2014	06628774		06628774	6053 · Internet Expense	1,033.64
TOTA	1_						1,033,64
	Bill Pmt -Check	11/24/2014	18242	VERIZON WIRELESS	9734894498	1012 · Bank of America Gen'l Ckg	
	Bill	11/17/2014	9734894498		Monthly service	6022 · Telephone	295.79
TOTA	L	•					295.79
	Bill Pmt -Check	11/24/2014	18243	WESTERN DENTAL SERVICES, INC.	11882	1012 · Bank of America Gen'i Ckg	
	Bill	11/17/2014	11882		Dental Insurance - November 2014	60182.2 · Dental & Vision Ins	15.00
TOTA	L						15.00
	Bill Pmt -Check	11/24/2014	18244	KAVOUNAS, PETER	VOID: Travel Expense Reimbursement	1012 · Bank of America Gen'l Ckg	
TOTA	Ŀ						
	Bill Pmt -Check	11/24/2014	18245	KAVOUNAS, PETER	Travel Expense Reimbursement	1012 · Bank of America Gen'l Ckg	
	Bill	11/24/2014			Travel expense reimbursement	6171.1 · GM - Reimbursement	170.06
TOTA	L						170.06
70	General Journal	11/25/2014	11/25/2014	Payroll and Taxes for 11/25/14	Payroll and Taxes for 11/25/14	1012 · Bank of America Gen'l Ckg	
74					Direct Deposits for 11/25/14	1012 - Bank of America Gen'l Ckg	12,394.07
-					Payroli Taxes for 11/25/14	1012 · Bank of America Gen'l Ckg	3,819.16
					Checks for 11/25/14	1014 · Bank of America P/R Ckg	1,166.65
				ICMA-RC	401(a) Employee Deductions for 11/25/14	1012 - Bank of America Gen'l Ckg	529.39
тот	AL.						17,909.27
	General Journal	11/30/2014	14/11/08	Wage Works FSA Direct Debits - Nov 2014	Wage Works FSA Direct Debits - Nov 2014	1012 · Bank of America Gen'l Ckg	
					Wage Works FSA Direct Debits - Nov 2014	1012 · Bank of America Gen'l Ckg	669.60
					Wage Works FSA Direct Debits - Nov 2014	1012 · Bank of America Gen'l Ckg	669.60
					Wage Works FSA Direct Debits - Nov 2014	1012 · Bank of America Gen'l Ckg	81.50
TOTA	AL.						1,420.70
						Total Disbursements:	365,426.42



CHINO BASIN WATERMASTER

9641 San Bernardino Road, Rancho Cucamonga, Ca 91730 Tel: 909.484.3888 Fax: 909.484.3890 www.cbwm.org

PETER KAVOUNAS, P.E. General Manager

STAFF REPORT

DATE:

January 8, 2015

TO:

Pool Committee Members

SUBJECT:

VISA Check Detail Report - Financial Report B7 (November 30, 2014)

SUMMARY

Issue: Record of VISA credit card payment disbursed for the month of November 30, 2014.

Recommendation: Receive and file VISA Check Detail Report for November 30, 2014 as presented.

<u>Financial Impact</u>: Funds disbursed were included in the FY 2014/15 "Amended" Watermaster Budget.

Future Consideration

Appropriative Pool: January 8, 2015; Receive and File Non-Agricultural Pool: January 8, 2015; Receive and File Agricultural Pool: January 8, 2015; Receive and File Advisory Committee: January 15, 2015; Receive and File

Watermaster Board: January 22, 2015; Receive and File (Normal Course of Business)

ACTIONS:

January 8, 2015 – Appropriative Pool – January 8, 2015 – Non-Agricultural Pool – January 8, 2015 – Agricultural Pool – January 15, 2015 – Advisory Committee – January 22, 2015 – Watermaster Board –

BACKGROUND

A monthly VISA Check Detail report is provided to keep all members apprised of Watermaster expenditures charged against the General Manager, Assistant General Manager and Chief Financial Officer's Bank of America VISA card.

DISCUSSION

The total cash disbursement during the month of November 2014 was \$2,651.25. The payment was processed by check number 18232 dated November 24, 2014. The monthly charges for November 2014 of \$2,651.25 were for routine and customary expenditures and properly documented with receipts.

ATTACHMENTS

1. Financial Report - B7

CHINO BASIN WATERMASTER VISA Check Detail Report November 2014

Туре	Num	Date	Name	Memo	Account	Paid Amount
Bill Pmt -Check	11/24/2014	18232	BANK OF AMERICA	XXXX-XXXX-XXXX-9341	1012 · Bank of America Gen'l Ckg	
Bill	10/31/2014	XXXX-XXXX-XXX	XX-9341	Purchase Christmas tree for office	6031.7 · Other Office Supplies	203.25
				Membership fee for B. Ruiz in IAAP	6111 · Membership Dues	21.59
				Purchase picture for Executive office	6031.7 · Other Office Supplies	153,88
				Purchase picture for Executive office	6031.7 - Other Office Supplies	385.08
				Supplies for 10/09 pre Ag Pool meeting	8412 · Meeting Expenses	79.24
				Parking-PK-10/16/14 23rd Annual GRA Conference	6191 · Conferences - General	3,45
				Rental car-PK-10/16/14 23rd Annual GRA Conference	6191 · Conferences - General	87.41
				Airport parking-PK-10/16/14 23rd Annual GRA Conference	6191 · Conferences - General	31.07
				Gas-rental car-PK-10/16/14 23rd Annual GRA Conference	6191 - Conferences - General	6.67
				Hotel-PK-10/16/14 23rd Annual GRA Conference	6191 · Conferences - General	252.07
				Reg. fee-PK-10/26-10/27/14 ACWA Regions 8, 9 and 10 Joint Program	1 6193.2 - Conference - Registration Fee	86.32
				Flight-PK-11/03/14 ACWA Water Policy Talk Force Meeting	6191 · Conferences - General	232.82
				Early bird check in for PK	6191 · Conferences - General	21.58
				PK meeting w/B. Kuhn	6312 · Meeting Expenses	22.16
				Hotel-PK-10/27/14 ACWA Local Paths to Reliability Conference	6191 - Conferences - General	199.20
				Flight-PK-10/27/14 ACWA Local Paths to Reliability Conference	6191 - Conferences - General	110.93
				PK meeting w/Hoeming - City of Upland	8312 · Meeting Expenses	18,64
				Purchase reference book for office	6031.7 · Other Office Supplies	16.00
				Reg. fee-Truong-IAAP OM Exam in spring of 2015	6192 · Training & Seminars	172.66
				PK meeting w/Zvirbulis - CVWD	8312 · Meeting Expenses	21.08
				Reg. fee-Truong-4/24/14 IAAP TEC15 CA Conference	6192 · Training & Seminars	483.42
				Transportation-PK-11/03/14 ACWA Water Policy Task Force Meeting	6191 · Conferences - General	14.68
				Parking-PK-11/03/14 ACWA Water Policy Task Force Meeting	6191 · Conferences - General	19.86
				Lunch-PK-11/03/14 ACWA Water Policy Task Force Meeting	6191 · Conferences - General	8.19
ΓAL					Total Disbursements:	2,651.25

TOTAL

THIS PAGE

HAS
INTENTIONALLY
BEEN LEFT
BLANK
FOR PAGINATION



CHINO BASIN WATERMASTER

9641 San Bernardino Road, Rancho Cucamonga, Ca 91730 Tel: 909.484.3888 Fax: 909.484.3890 www.cbwm.org

PETER KAVOUNAS, P.E. General Manager

STAFF REPORT

DATE:

January 8, 2015

TO:

Pool Committee Members

SUBJECT:

Combining Schedule of Revenue, Expenses and Changes in Working Capital for the

Period July 1, 2014 through November 30, 2014 - Financial Report B8 (November 30,

2014)

SUMMARY

<u>Issue</u>: Record of Revenue, Expenses and Changes in Working Capital for the Period July 1, 2014 through November 30, 2014.

<u>Recommendation</u>: Receive and file Combining Schedule of Revenue, Expenses and Changes in Working Capital for the Period July 1, 2014 through November 30, 2014 as presented.

<u>Financial Impact</u>: Funds disbursed were included in the FY 2014/15 "Amended" Watermaster Budget.

Future Consideration

Appropriative Pool: January 8, 2015; Receive and File Non-Agricultural Pool: January 8, 2015; Receive and File Agricultural Pool: January 8, 2015; Receive and File Advisory Committee: January 15, 2015; Receive and File

Watermaster Board: January 22, 2015; Receive and File (Normal Course of Business)

ACTIONS:

January 8, 2015 – Appropriative Pool – January 8, 2015 – Non-Agricultural Pool – January 8, 2015 – Agricultural Pool – January 15, 2015 – Advisory Committee – January 22, 2015 – Watermaster Board –

BACKGROUND

A Combining Schedule of Revenue, Expenses and Changes in Working Capital for the period July 1, 2014 through November 30, 2014 is provided to keep all members apprised of the FY 2014/15 cumulative Watermaster revenues, expenditures and changes in working capital for the period listed.

DISCUSSION

The Combining Schedule of Revenue, Expenses and Changes in Working Capital has been created from various financial reports and statements created from QuickBooks Enterprise Solutions 15.0, the Watermaster accounting system. The Combining Schedule provided balances to the supporting documentation in the Watermaster accounting system as presented.

ATTACHMENTS:

1. Financial Report - B8

CHINO BASIN WATERMASTER COMBINING SCHEDULE OF REVENUE, EXPENSES AND CHANGES IN WORKING CAPITAL FOR THE PERIOD JULY 1, 2014 THROUGH NOVEMBER 30, 2014

		OPTIMUM	I POOL ADMINISTRA	TION & SPECIA	L PROJECTS	GROUNDWATER C	PERATIONS			AMENDED
	WATERMASTER	BASIN	APPROPRIATIVE	AG	NON-AG	GROUNDWATER	SB222	LAIF	GRAND	BUDGET
A desirate to the still of the	ADMINISTRATION	MANAGEMENT	POOL	POOL	POOL	REPLENISHMENT	FUNDS	VALUE ADJ.	TOTALS	2014-2015
Administrative Revenues: Administrative Assessments			7,215,399		244,107				7,459,506	7,459,250
Interest Revenue			2.857	291	244, 107 53				3,200	25,800
Mutual Agency Project Revenue	155,607								155,607	155,331
Grant Income									-	0
Miscellaneous Income Total Revenues	155,607	- <u> </u>	7,218,256	291	244,160				7,618,313	7,640,381
Total Nevellues	133,007		7,210,200	291	244,100		-	-	7,010,313	7,040,361
Administrative & Project Expenditures:										
Watermaster Administration	493,259								493,259	1,137,511
Watermaster Board-Advisory Committee	73,399								73,399	228,826
Ag Pool Misc. Expense - Ag Fund Pool Administration			60,626	79,239	55,298				195,163	400 601,185
Optimum Basin Mgmt Administration		621,263	00,020	15,255	55,290				621,263	1,333,696
OBMP Project Costs		791,504							791,504	3,427,282
Debt Service		415,978							415,978	431,740
Basin Recharge Improvements									•	1,674,877
Education Funds Use Mutual Agency Project Costs									-	0 10,000
Total Administrative/OBMP Expenses	566.659	1.828.745	60,626	79,239	55,298		-		2,590,567	8,845,517
Net Administrative/OBMP Expenses	(411,052)	(1,828,745)	,	•					,	, ,
Allocate Net Admin Expenses To Pools	411,052	:	297,599	99,944	13,509				-	
-Allocate Net OBMP Expenses To Pools		1,412,767		343,501	46,431				-	
MIlocate Debt Service to App Pool		415,978	=	(500.004)					-	
 Agricultural Expense Transfer* Total Expenses 			522,684 2,319,722	(522,684)	115,239	-			2,590,567	8,845,517
Net Administrative Income			4,898,534	291	128,921				5,027,746	(1,205,136)
The state of the s			1,000,00		120,02.				0,02.,	(1,200,100)
Other Income/(Expense)										
Replenishment Water Assessments						751,983			751,983	0
Non-Ag Stored Water Purchases Exhibit "G" Non-Ag Pool Water									_	0
Interest Revenue						381			381	Ö
MWD Water Purchases									-	0
Non-Ag Stored Water Purchases									-	0
Exhibit "G" Non-Ag Pool Water MWD Water Purchases									**	0
Groundwater Replenishment									-	0
LAIF - Fair Market Value Adjustment									-	Ω Ω
Refund-Excess Reserves			(6,456)	(1,841)					(8,297)	0
Refund-Recharge Debt			(0.450)	(4.044)	_	750.504				0
Net Other Income/(Expense)			(6,456)	(1,841)	-	752,364	-		744,067	0
Net Transfers To/(From) Reserves		5,771,813	4,892,078	(1,550)	128,921	752,364			5,771,813	(1,205,136)
Working Capital, July 1, 2014		ber	5,373,896	479,894	120,514	633,295	158,251	2,120	6,767,969	
Working Capital, End Of Period			10,265,974	478,343	249,435	1,385,659	158,251	2,120	12,539,782	12,539,782
40/44 Appropriate Dundressian			100 405 551	00.000.000	4 5 40 670				400.054.400	
13/14 Assessable Production 13/14 Production Percentages			100,165.551 72.399%	33,638.883 24.314%	4,546.972 3.287%				138,351.406 100.000%	
io.i+i roduction refeelitages			12.500/0	24.01470	Q.ZQ770	•			100.00070	

^{*}Fund balance transfer as agreed to in the Peace Agreement.

CHINO BASIN WATERMASTER COMBINING SCHEDULE OF REVENUE, EXPENSES AND CHANGES IN WORKING CAPITAL FOR THE PERIOD JULY 1, 2014 THROUGH NOVEMBER 30, 2014

									T
	OPTIMUM	POOL ADMINIST	RATION & SPECI.	AL PROJECTS	GROUNDWATER	OPERATIONS			AMENDED
WATERMASTER	BASIN	APPROPRIATIVE	AG	NON-AG	GROUNDWATER	SB222	LAIF	GRAND	BUDGET
ADMINISTRATION	MANAGEMENT	POOL	POOL	POOL	REPLENISHMENT	FUNDS	VALUE ADJ.	TOTALS	2014-2015

C:\Users\ATruong\AppData\Local\Microsoft\Windows\Temporary Internet Files\Content.MSO\(Copy of 20150108 - B8 Combining Schedule (Nov 2014).xis\Jul2014-Nov2014



CHINO BASIN WATERMASTER

9641 San Bernardino Road, Rancho Cucamonga, Ca 91730 Tel: 909.484.3888 Fax: 909.484.3890 www.cbwm.org

PETER KAVOUNAS, P.E. General Manager

STAFF REPORT

DATE:

January 8, 2015

TO:

Pool Committee Members

SUBJECT:

Treasurer's Report of Financial Affairs for the Period November 1, 2014 through

November 30, 2014 - Financial Report B9 (November 30, 2014)

SUMMARY

<u>Issue</u>: Record of increases or decreases in the cash position, assets and liabilities of Watermaster for the Period of November 1, 2014 through November 30, 2014.

<u>Recommendation</u>: Receive and file Treasurer's Report of Financial Affairs for the Period November 1, 2014 through November 30, 2014 as presented.

<u>Financial Impact</u>: Funds disbursed were included in the FY 2014/15 "Amended" Watermaster Budget.

Future Consideration

Appropriative Pool: January 8, 2015; Receive and File Non-Agricultural Pool: January 8, 2015; Receive and File Agricultural Pool: January 8, 2015; Receive and File Advisory Committee: January 15, 2015; Receive and File

Watermaster Board: January 22, 2015; Receive and File (Normal Course of Business)

ACTIONS:

January 8, 2015 – Appropriative Pool – January 8, 2015 – Non-Agricultural Pool – January 8, 2015 – Agricultural Pool – January 15, 2015 – Advisory Committee – January 22, 2015 – Watermaster Board –

BACKGROUND

A Treasurer's Report of Financial Affairs for the Period November 1, 2014 through November 30, 2014 is provided to keep all members apprised of the total cash in banks (Bank of America, LAIF, and CalTRUST) and on hand at the Watermaster office (petty cash) at the end of the period stated. The Treasurer's Report details the change (increase or decrease) in the overall cash position of Watermaster, as well as the changes (increase or decrease) to the assets and liabilities section of the balance sheet. The report also provides a detailed listing of all deposits and/or withdrawals in the California State Treasurer's Local Agency Investment Fund (LAIF) and/or CalTRUST, the most current effective yield as of the last quarter, and the ending balance in LAIF as of the reporting date.

DISCUSSION

The Treasurer's Report of Financial Affairs has been created from various financial reports and statements created from QuickBooks Enterprise Solutions 15.0, the Watermaster accounting system. The Treasurer's Report provided, balances to the supporting documentation in the Watermaster accounting system, as well as the supporting bank statements.

ATTACHMENTS

1. Financial Report - B9

CHANGE IN CASH POSITION DUE TO:

CHINO BASIN WATERMASTER TREASURER'S REPORT OF FINANCIAL AFFAIRS FOR THE PERIOD NOVEMBER 1, 2014 THROUGH NOVEMBER 30, 2014

	DEPOSITORIES: Cash on Hand - Petty Cash Bank of America Governmental Checking-Demand Deposits		\$ 54,749	\$	500
	Zero Balance Account - Payroli Local Agency investment Fund - Sacramento		\$ -		54,749 5,056,678
	TOTAL CASH IN BANKS AND ON HAND TOTAL CASH IN BANKS AND ON HAND	11/30/2014 10/31/2014		\$	5,111,927 5,477,354
	PERIOD INCREASE (DECREASE)			\$	(365,426)
CASH POSITION DUE TO:					
Decrease/(Increase) in Assets:	Accounts Receivable			\$	_
	Assessments Receivable				(8,203,192)
	Prepaid Expenses, Deposits & Other Current Assets				-
(Decrease)/Increase in Liabilities					33,994
	Accrued Payroll, Payroll Taxes & Other Current Liabilities				(53)
	Transfer to/(from) Reserves				7,803,825
	PERIOD INCREASE (DECREASE)			_\$_	(365,426)

	 Petty Cash	G	ovt'l Checking Demand	Z	ero Balance Account Payroll	Local Agency vestment Funds	Totals
SUMMARY OF FINANCIAL TRANSACTIONS: Balances as of 10/31/2014	\$ 500	\$	420,176	\$		\$ 5,056,678	\$ 5,477,354
Deposits Transfers Withdrawais/Checks	-		(78,349) (287,078)		(78,349) 78,349	- -	(156,698) (208,729)
Balances as of 11/30/2014	\$ 500	\$	54,749	\$	•	\$ 5,056,678	\$ 5,111,927
PERIOD INCREASE OR (DECREASE)	\$ <u></u>	\$	(365,426)	\$		\$ <u></u>	\$ (365,426)

P86

CHINO BASIN WATERMASTER TREASURER'S REPORT OF FINANCIAL AFFAIRS FOR THE PERIOD NOVEMBER 1, 2014 THROUGH NOVEMBER 30, 2014

INVESTMENT TRANSACTIONS

Effective Date	Transaction	Depository	Ac	ctivity	Redeemed	Days to Maturity	Interest Rate(*)	Maturity Yield
			\$	=;				
TOTAL INVEST	TMENT TRANSAC	CTIONS	\$			_		

^{*} The earnings rate for L.A.I.F. is a daily variable rate; 0.24% was the effective yield rate at the Quarter ended September 30, 2014.

INVESTMENT STATUS November 30, 2014

Financial Institution	Principal Amount	Number of Days	Interest Rate	Maturity Date
Local Agency Investment Fund	\$ 5,056,678			
TOTAL INVESTMENTS	\$ 5,056,678			

Funds on hand are sufficient to meet all foreseen and planned Administrative and project expenditures during the next six months.

All investment transactions have been executed in accordance with the criteria stated in Chino Basin Watermaster's Investment Policy.

Respectfully submitted,

Joseph S. Joswiak Chief Financial Officer

Chino Basin Watermaster

C:\Users\ATruong\AppData\Local\Microsoft\Windows\Temporary Internet Files\Content.MSO\[Copy of 20150108 - B9 Treasurers Report (Nov 2014).xls]Nov2014



CHINO BASIN WATERMASTER

9641 San Bernardino Road, Rancho Cucamonga, Ca 91730 Tel: 909.484.3888 Fax: 909.484.3890 www.cbwm.org

PETER KAVOUNAS, P.E. General Manager

STAFF REPORT

DATE:

January 8, 2015

TO:

Pool Committee Members

SUBJECT:

Budget vs. Actual Report for the Period July 1, 2014 through November 30, 2014 -

Financial Report B10 (November 30, 2014)

SUMMARY

<u>Issue</u>: Record of revenues and expenses of Watermaster for the Period of July 1, 2014 through November 30, 2014.

Recommendation: Receive and file Budget vs. Actual Report for the Period July 1, 2014 through November 30, 2014 as presented.

<u>Financial Impact</u>: Funds disbursed were included in the FY 2014/15 "Amended" Watermaster Budget.

Future Consideration

Appropriative Pool: January 8, 2015; Receive and File Non-Agricultural Pool: January 8, 2015; Receive and File Agricultural Pool: January 8, 2015; Receive and File Advisory Committee: January 15, 2015; Receive and File

Watermaster Board: January 22, 2015; Receive and File (Normal Course of Business)

ACTIONS:

January 8, 2015 – Appropriative Pool – January 8, 2015 – Non-Agricultural Pool – January 8, 2015 – Agricultural Pool – January 15, 2015 – Advisory Committee – January 22, 2015 – Watermaster Board –

BACKGROUND

A Budget vs. Actual Report for the period July 1, 2014 through November 30, 2014 is provided to keep all members apprised of the total revenues and expenses for the current fiscal year. The expense section is categorized into four distinct sections. Those sections are: General and Administrative Expenses; Optimum Basin Management Program Expenses; Project Expenses; and Other Income/Expenses. The Budget vs. Actual report has been created from QuickBooks Enterprise Solutions 15.0, the Watermaster accounting system. The Budget vs. Actual report provided, balances to the supporting documentation in the Watermaster accounting system, as well as the supporting bank statements.

DISCUSSION

PREVIOUSLY REPORTED ACTIONS

The first Budget Amendment was approved during the August 2014 meetings as a result of the adoption of Task Order No. 2 for the Lower Day Basin RMPU Improvement Project of \$49,000 and Task Order No. 8 for the San Sevaine Basin RMPU Improvement Project of \$175,000. The Watermaster Board approved Budget Amendment Form (A-14-07-01) on August 28, 2014. Budget Amendment Form (A-14-07-01) in the amount of \$224,000 increased the FY 2014/15 budget from \$7,316,381 to \$7,540,381. Budget Amendment Form (A-14-07-01) was recorded to the accounting records for the accounting period ending July 31, 2014, and is included in this financial report. The amount of \$49,000 was included in account (7690.8) Lower Day Basin RMPU (Task Order #2) and the amount of \$175,000 was included in account (7690.4) San Sevaine Recharge Improvement (Task Order #8).

During the creation and development of the FY 2014/15 budget, the Land Subsidence Committee recommended specific projects and activities to be included as part of the Engineering Services. During this development period, it was not anticipated that an update to the Subsidence Management Plan for the Chino Basin (MZ1) would be needed. In July 2014, the Land Subsidence Committee recommended an update to the Subsidence Management Plan for the Chino Basin (MZ1) be completed and requested a scope, budget, and project of work be developed and presented to the Pools, Advisory and Board by Wildermuth Environmental, Inc., which was subsequently completed during the month of September. The second Budget Amendment (A-14-08-01) in the amount of \$100,000 was approved by the Watermaster Board on September 25, 2014 for the specific purpose of updating the Subsidence Management Plan for the Chino Basin MZ1 area. The Budget Amendment Form (A-14-08-01) in the amount of \$100,000 increased the FY 2014/15 budget from \$7,540,381 to \$7,640,381. The Budget Amendment Form (A-14-08-01) was recorded to the accounting records for the accounting period ending August 31, 2014. The amount of \$100,000 was added to an existing account (7402) Mgmt Zone Strategies-Engineering.

During the month of July 2014, the "Carry Over" funding was calculated. The Total "Carry Over" funding amount of \$1,205,135.82 has been posted to the general ledger accounts. The total amount of \$1,205,135.82 consisted of \$609,855.82 "Carried Over" from FY 2011/12 and FY 2012/13 and \$595,280 "Carried Over" from FY 2013/14. More detailed information is provided regarding this issue under the "Carry Over" Funding section.

CURRENT MONTH

Year-To-Date (YTD) for the five months ending November 30, 2014, all but three categories were at or below the projected budget. The three categories over budget were the Watermaster Legal Services (6070's) which were over budget by \$12,305 or 12.9% as a result of continued legal interaction between CalPERS and BHFS staff regarding the upcoming Alvarez administrative hearing. The Appropriative Pool Administrative Expenses (8300's) were over budget by \$1,461 or 2.5% as a result of ongoing consulting expenses related to the Safe Yield Recalculation project not budgeted for in the FY 2014/15 budget. The Non-Agricultural Pool Administrative Expenses (8500's) were over budget by \$9,417 or 20.5% as a result of ongoing legal projects which resulted in higher than budgeted legal expenses. Overall, the (YTD) Actual Expenses were \$3,106,955 or 54.5% below the (YTD) Budgeted Expenses of \$5,697,522.

There was a Budget Transfer (T-14-10-01) presented and approved during the month of November, 2014. During the IEUA/CBWM Joint Recharge Improvement Projects Committee Meeting held on October 16, 2014, the committee recommended to use the projected budget savings of approximately \$100,000 from the Jurupa Pump Station HVAC Improvements (Task Order No. 5) to fund the GWR SCADA Upgrades (Task Order No. 4) of \$45,700 (\$91,400 \times 50% = \$45,700) and the Hickory Basin Arizona Crossing settlement of \$27,500 (\$55,000 \times 50% = \$27,500). The total Budget Transfer amounts were \$73,200 (\$45,700 + \$27,500 = \$73,200). Budget Transfer Form T-14-10-01 was approved by the Board on November 25, 2014. There was no change to the overall budget of \$7,640,381 as a result of Budget Transfer Form T-14-10-01 and no new funds or assessments were required.

SALARIES EXPENSE

As of November 30, 2014, the total (YTD) Watermaster salary expenses were \$23,540 or 3.8% below the (YTD) budgeted amount of \$626,589. The budget was developed with a staffing level of nine Full-Time Equivalents (FTE's). As of November 30, 2014, the actual staffing level was nine Full-Time Equivalents (FTE's).

Watermaster utilizes an in-house database time and attendance system to allocate staff's actual hours worked and also allocates the hours to a specific project or activity. When the FY 2014/15 budget was developed, basic assumptions were used in allocating how staff's time would be spent and on which projects or activities. The staffing dollars were then allocated into those specific areas and budgeted on a 1/12 monthly budget. When actual staffing activities vary from the budgeted assumptions, a positive or negative variance can be created. Currently, the allocations are tracking within budget.

The table summarizes the Year-To-Date (YTD) Actual Watermaster salary costs compared to the Year-To-Date (YTD) Budget as of November 30, 2014. Please be advised that the "\$ Over Budget" and the "% of Budget" columns are a comparison of the (YTD) Actual to the (YTD) Budget, not the 12-month Annual Budget. The 12-month Annual Budget column is presented only to provide the data in a full and complete format. The following details are provided:

	Jul '14 - Nov '14 Actual	Jul '14 - Nov '14 Budget	\$ Over Budget	% of Budget	FY 2014/15 Annual Budget
WM Salary Expense					
6011 · WM Staff Salaries	328,660.33	341,608.93	-12,948.60	96.21%	814,847.00
6017.2 · Temp Services - Office Specialist Services	0.00	0.00	0.00	0.0%	21,000.00
6201 · Advisory Committee - WM Staff Salaries	7,807.99	8,790.42	-982.43	88.82%	20,968.00
6301 · Watermaster Board - WM Staff Salaries	14,312.64	14,596.78	-284,14	98.05%	34,818.00
8301 · Appropriative Pool - WM Staff Salaries	22,197.98	11,852.48	10,345.50	187.29%	28,272.00
8401 · Agricultural Pool - WM Staff Salaries	10,160.06	10,370.92	-210.86	97.97%	24,738.00
8501 · Non-Agricultural Pool - WM Staff Salaries	7,923.41	6,131.25	1,792.16	129,23%	14,625.00
6901 · OBMP - WM Staff Salaries	67,619.62	50,466.57	17,153.05	133.99%	120,379.00
7101.1 · Production Monitor - WM Staff Salaries	34,723.56	36,424.23	-1,700.67	95.33%	53,489.00
7102.1 · In-line Meter - WM Staff Salaries	1,326.23	3,635.58	-2,309.35	36.48%	8,672.00
7103.1 · Grdwater Quality - WM Staff Salaries	20,715.51	21,600.87	-885,36	95.9%	51,525,00
7104.1 · Grdwater Level - WM Staff Salaries	18,123.55	16,659,81	1,463.74	108.79%	39,739.00
7108.1 · Hydraulic Control - WM Staff Salaries	735.39	1,001.53	-266.14	73.43%	2,389.00
7108.11 · Prado Basin - WM Staff Salaries	0.00	3,345.03	-3,345,03	0.0%	7,979.00
7201 · Comp Recharge - WM Staff Salaries	20,677.77	17,811.44	2,866.33	116.09%	42,486.00
7301 · PE3&5 - WM Staff Salaries	0.00	6,124.96	-6,124.96	0.0%	14,610.00
7401 · PE4 - WM Staff Salaries	1,513.94	3,719.00	-2,205.06	40.71%	8,871.00
7501.1 · PE 6&7 - WM Staff Salaries (Plume)	0.00	2,686,42	-2,686.42	0.0%	6,408.00
7501 · PE6&7 - WM Staff Salaries	0.00	1,771.25	-1,771.25	0.0%	4,225.00
7601 · PE8&9 - WM Staff Salaries	241.62	5,027.42	-4,785.80	4.81%	11,992.00
Subtotal WM Staff Costs	556,739.60	563,624.89	-6,885.29	98.78%	1,332,032.00
60185 - Vacation	21,255.69	26,276.25	-5,020.56	80.89%	63,063.00
60186 · Sick Leave	8,759.42	18,343.75	-9,584.33	47.75%	44,025.00
60187 · Holidays	16,293,68	18,343.75	-2,050.07	88.82%	44,025,00
Subtotal WM Paid Leaves	46,308.79	62,963.75	-16,654.96	73.55%	151,113.00
Total WM Salary Costs	603,048.39	626,588.64	-23,540.25	96.24%	1,483,145.00

BROWNSTEIN HYATT FARBER SCHRECK EXPENSES

The Watermaster Legal Services budget was developed jointly by the Watermaster staff and Brownstein Hyatt Farber Schreck staff with specific assumptions regarding the tasks and legal activities that would occur during FY 2014/15. The "Approved" budget amount was adopted for the amount of \$875,515. The total budget was developed by multiplying the number of hours that would be required to complete the specific tasks by the hourly rate.

Reviewing in total the BHFS legal expenses (consolidating the three categories of Watermaster Administrative Legal Services, Pool/Advisory/Board Meeting legal expenses, and OBMP legal expenses) for the five month period ending November 30, 2014, the actual expenses of \$394,223 was under the budgeted amount of \$410,173 by \$15,950 or 3.9%.

Overall, the Watermaster Administrative Legal Services expense (6070's), as of November 30, 2014, was \$12,305 or 12.9% below the budgeted amount of \$95,625. The specific items within the Administrative Legal Services expenses (6070's) which were under budget were the expenses for Court Coordination (6071) under budget by \$11,805 or 75.5%; Annotated Judgment (6072) under budget by \$15,146 or 100.0%; Interagency Issues (6074) under budget by \$19,279 or 91.8%; and the CCG Motion (6078.12) under budget by \$386 or 5.5%. The specific items within the Administrative Legal Services expenses (6070's) which were over budget were the expenses for Personnel Matters (6073) over budget by \$26,243 or 209.9%; Party Status Maintenance (6077) over budget by \$2,418 or 22.6%; and Miscellaneous (6078) over budget by \$30,261 or 221.9%.

Personnel Matters: As reported during the previous monthly meetings, Watermaster's legal counsel filed an appeal with CalPERS regarding CalPERS original determination (from February 2013) which rejected the base salary of the former CEO, Desi Alvarez, with regards to his retirement pension benefit. There have been several filings of appeal and we are awaiting CalPERS determination. On December 9, 2013 CalPERS notified the attorneys of record that the CalPERS Legal Office received the case on November 22, 2013 and we would be notified when the case has been assigned to an attorney who will represent CalPERS regarding the appeal. On February 27, 2014 the case was assigned to Wesley E. Kennedy, Senior Staff Attorney for CalPERS. On July 17, 2014 a document request from CalPERS was received by Watermaster related to the pending case. On August 22, 2014 the specific documents were provided to CalPERS. On September 9, 2014 Watermaster received the Notice of Hearing from CalPERS and the hearing has been scheduled for March 11-13, 2015 at the Glendale CalPERS Regional office. On October 1, 2014 Watermaster received from CalPERS a discovery request for Case No. 2013-1113. On October 31, 2014 Brownstein Hyatt Farber Schreck provided the information to Mr. Kennedy of CalPERS as requested on October 1, 2014.

The Pools, Advisory Committee and the Board meeting legal expenses from BHFS are captured by month within the accounts (6275, 6375, 8375, 8475 and 8575). Overall, this category of legal expenses as of November 30, 2014 was \$35,374 or 35.5% below the budgeted amount of \$99,621.

The OBMP legal expenses (accounts 6907.30 through 6907.90) were also below the budget for the month. As of November 30, 2014 the category of OBMP legal expenses was \$7,119 or 3.3% below the budgeted amount of \$214,927. The majority of expenses within this OBMP category were under budget for the first four months, however, the BHFS Safe Yield Recalculation legal expenses (6907.42) continue to increase and exceed the monthly budget. As of November 30, 2014, the Safe Yield Recalculation legal expenses were \$100,953 or 110.0% above the 5-month budgeted amount of \$91,750. The 12-month annual budget for the Safe Yield Recalculation was approved at an amount of \$110,100.

The table listed below summarizes the Brownstein Hyatt Farber Schreck (BHFS) expenses as of November 30, 2014 compared to the Year-To-Date (YTD) budget. Please be advised that the "\$ Over Budget" and the "% of Budget" columns are a comparison of the (YTD) Actual to the (YTD) Budget, not the 12-month Annual Budget. The 12-month Annual Budget column is presented only to provide the data in a full and complete format. The following details are provided:

	Jul '14 - Nov '14 Actual	Jul '14 - Nov '14 Budget	\$ Over Budget	% of Budget	FY 2014/15 Annual Budget
6070 · Watermaster Legal Services					
6071 · BHFS Legal - Court Coordination	3,830.28	15,635.42	-11,805,14	24.5%	37,525.00
6072 · BHFS Legal - Annotated Judgment	0.00	15,145.83	-15,145.83	0.0%	36,350.00
6073 · BHFS Legal - Personnel Matters	38,742.52	12,500.00	26,242.52	309,94%	41,000.00
6074 · BHFS Legal - Interagency Issues	1,720.80	21,000.00	-19,279.20	8.19%	50,400.00
6076 · BHFS Legal - Storage Issues	0.00	0.00	0.00	0.0%	0.00
6077 · BHFS Legal - Party Status Maintenance	13,126.50	10,708,33	2,418.17	122.58%	25,700.00
6078 · BHFS Legal - Miscellaneous (Note 1)	43,896.56	13,635.42	30,261.14	321.93%	32,725.00
6078.12 · BHFS Legal - CCG Motion	6,613.58	7,000.00	-386.42	94.48%	7,000.00
6078.20 · BHFS Legal - Approp. Pool Issue Resolution	0.00	0,00	0.00	0.0%	0.00
Total 6070 · Watermaster Legal Services	107,930,24	95,625.00	12,305.24	112.87%	230,700.00
6275 · BHFS Legal - Advisory Committee	5,850.62	14,000.00	-8,149.38	41.79%	33,600.00
6375 · BHFS Legal - Board Meeting	27,916.95	43,620.83	-15,703.88	64.0%	104,690.00
8375 · BHFS Legal - Appropriative Pool	10, 260.00	14,000.00	-3,740.00	73.29%	33,600.00
8475 · BHFS Legal - Agricultural Pool	9,479.56	14,000.00	-4,520.44	67.71%	33,600.00
8575 · BHFS Legal - Non-Ag Pool	10,739.57	14,000.00	-3,260.43	76.71%	33,600,00
Total BHFS Legal Services	64,246.70	99,620,83	-35,374.13	64,49%	239,090.00
6907.3 · WM Legal Counsel					
6907.30 · Peace II - CEQA	0.00	0.00	0.00	0.0%	0.00
6907.31 · Archibald South Plume	0.00	11.864.56	-11,864,56	0.0%	28,475.00
6907.32 · Chino Airport Plume	0.00	11,864,56	-11,864.56	0.0%	28,475.00
6907.33 · Desalter/Hydraulic Control	1,228.95	23,375.00	-22,146.05	5.26%	56,100.00
6907.34 · Santa Ana River Water Rights	9,697,50	11,833.31	-2,135.81	81.95%	28,400.00
6907.36 · Santa Ana River Habitat	0.00	9,375.00	-9,375.00	0.0%	22,500.00
6907.38 ⋅ Reg. Water Quality Cntrl Board	0.00	5,354.19	-5,354.19	0.0%	12,850.00
6907.39 · Recharge Master Plan	18,353.26	20,541.69	-2,188.43	89.35%	49,300.00
6907.40 · Storage Agreements	0.00	10,708.31	-10,708.31	0.0%	25,700.00
6907.41 · Prado Basin Habitat Sustainability	0.00	7,791.69	-7,791.69	0.0%	18,700.00
6907.42 · Safe Yield Recalculation	192,703,01	91,750.00	100,953,01	210.03%	110,100.00
6907.43 · RMPU - City of Fontana Motion	63.00	0.00	63.00	100.0%	0.00
6907.90 · WM Legal Counsel - Unanticipated	00,0	10,468.75	-10,468.75	0.0%	25,125.00
Total 6907 · WM Legal Counsel	222,045.72	214,927.06	7,118.66	103.31%	405,725,00
Total Brownstein, Hyatt, Farber, Schreck Costs	394,222.66	410,172.89	-15,950.23	96.11%	875,515.00

Note 1: The types of legal activities that have been charged against the "Miscellaneous" legal category account 6078 are as follows: (1) Correspondence and discussions with Watermaster staff regarding current issues/topics; (2) Correspondence with Watermaster staff regarding special projects (assessment package, annual report, audit report, business plan, etc.); (3) Brownstein's status review of ongoing Watermaster projects and issues; (4) Brownstein's update of the outstanding issues list; (5) Coordination of ongoing Watermaster projects; (6) Review of draft documents; (7) Review application of 85/15 rule; (8) Review transfer documents; (9) Land Subsidence Committee reports/meetings; (10) West Venture background reviews; and (11) Miscellaneous legal research on current and pending issues.

OBMP ENGINEERING SERVICES AND LEGAL COSTS

For November 30, 2014, the accounts 6901-6903 (Optimum Basin Mgmt Program) section was above the Year-To-Date (YTD) budget by \$25,803 or 41.0%. Watermaster utilizes an in-house database time and attendance system to allocate staff's actual hours worked and also allocates the hours to a specific project or activity. Watermaster staff time could be charged to Administrative, OBMP, or Implementation Project categories. Recently, Watermaster staff spent more time on specific OBMP related areas and less time on administrative related tasks. As a result, Watermaster staff allocated more actual time to the OBMP project as budgeted, which resulted in an over budget variance of \$17,153 or 34.0%. The remaining expense was the Santa Ana Watershed Project Authority (SAWPA) FY 2014/15 Basin Monitoring Program Task Force Contribution which was budgeted at \$12,500 but actual expenses were billed at \$21,150 which was above the budget by \$8,650 or 69.2% as of November 30, 2014.

For November 30, 2014, the accounts 6906 (Optimum Basin Mgmt Program Engineering Services) section was below the Year-To-Date (YTD) budget by \$107,427 or 28.7%. The OBMP-Watermaster

Budget vs. Actual Report for the Period Page 6 of 12

Model Update and the State of the Basin Report expenses had a budget provided for the month, but there was a small amount of activity and Engineering expenses recorded for this period. These two expenses were the majority of why this expense category was under budget for the month.

Within the category 6907 (Optimum Basin Mgmt Program Legal Fees) are the remaining Brownstein Hyatt Farber Schreck (BHFS) Watermaster's legal expenses. Within the legal expense category, some individual line item activities were above the budget by \$101,016 while some other line item activities were below the budget by \$93,897. Above the budget line items were the Safe Yield Recalculation of \$100,953; and the RMPU-City of Fontana Motion of \$63. The individual legal projects/activities that were below budget for the Year-To-Date (YTD) period were the Archibald South Plume of \$11,865; the Chino Airport Plume of \$11,865; the Desalter/Hydraulic Control of \$22,146; the Santa Ana River Water Rights of \$2,136; the Santa Ana River Habitat of \$9,375; the Regional Water Quality Control Board of \$5,354; the Recharge Master Plan of \$2,188; Storage Agreements of \$10,708; the Prado Basin Habitat Sustainability of \$7,791; and the WM Unanticipated of \$10,469. For the five months ended November 30, 2014, the overall cumulative (YTD) budget was \$214,927 and the actual (BHFS) legal expenses totaled \$222,046 which resulted in an under budget variance of \$7,119 or 3.3%.

The OBMP Other Expenses (6909's) were below the budget for the month. These expenses are typically conference calls, meeting expenses, supplies, annual inspection fees, and other miscellaneous type expenses. As of November 30, 2014 this category of expenses was \$3,995 or 79.9% below the budgeted amount of \$5,000.

Overall, the Optimum Basin Management Program (OBMP) category was \$578,609 compared to a (YTD) budget of \$657,109 for an under budget of \$78,500 or 11.9% as of November 30, 2014.

The table listed below summarizes the Optimum Basin Management Program (OBMP) expenses as of June 30, 2014 compared to the Year-To-Date (YTD) budget. Please be advised that the "\$ Over Budget" and the "% of Budget" columns are a comparison of the (YTD) Actual to the (YTD) Budget, not the 12-month Annual Budget. The 12-month Annual Budget column is presented only to provide the data in a full and complete format. The following details are provided:

	1.114 A M 144	1.1144. 31144			EV/20/4145
	Jul '14 - Nov '14	Jul '14 - Nov '14	6 O Bud t	0/ -5 David	FY 2014/15
COOO Outlands Davis Manut Disc	Actual	Budget	\$ Over Budget	% of Budget	Annual Budget
6900 · Optimum Basin Mgmt Plan	07.040.00	FO 100 F7	47 450 05	400.000/	400.070.00
6901 · WM Staff Salaries	67,619.62	50,466.57	17,153.05	133.99%	120,379.00
6903 · OBMP SAWPA Group	21,150.00	12,500.00	8,650.00	169.2%	12,500.00
Total 6901-6903 · OBMP WM Staff/SAWPA	88,769.62	62,966.57	25,803,05	140.98%	132,879.00
6906 · OBMP Engineering Services		70.100.00		40	
6906.1 · OBMP - Watermaster Model Update	34,469.00	79,433,33	-44,964.33	43.39%	95,320.00
6906.21 · State of the Basin Report	30,118.00	83,443.75	-53,325,75	36.09%	133,510.00
6906.22 · Water Rights Compliance Reporting	24,228,50	10,110.00	14,118.50	239.65%	24,264.00
6906.31 · OBMP - Pool, Advisory, Board Mtgs.	31,878.46	28,391.25	3,487.21	112,28%	68, 139.00
6906.32 · OBMP - Other General Meetings	4,294.94	13,698.75	-9,403,81	31.35%	32,877.00
6906.33 · OBMP - App. Pool Issue Resolution	0.00	14,301.69	-14,301.69	0.0%	34,324.00
6906.71 · OBMP - Data Requests - CBWM Staff	26,586.19	26,719.56	-133.37	99.5%	64,127.00
6906,72 · OBMP - Data Requests - Non CBWM	3,893.00	11,810.00	-7,917.00	32.96%	28,344.00
6906.73 · OBMP - Safe Yield Recalculation	81,294.14	66,250.00	15,044.14	122.71%	79,500.00
6906.74 · OBMP - Mat'l Phy, Injury Requests	19,411.25	30,576.69	-11,165.44	63.48%	73,384.00
6906 · OBMP Engineering Services - Other	10,615.00	9,480.00	1,135.00	111.97%	22,752.00
Total 6906 · OBMP Engineering Services	266,788.48	374,215.02	-107,426,54	71.29%	656,541.00
6907 · OBMP Legal Fees					
6907.3 · WM Legal Counsel					
6907.30 · Peace II - CEQA	0.00	0.00	0.00	0.0%	0.00
6907.31 · Archibald South Plume	0.00	11,864.56	-11,864.56	0.0%	28,475.00
6907.32 · Chino Airport Plume	0.00	11,864.56	-11,864.56	0.0%	28,475.00
6907.33 · Desalter/Hydraulic Control	1,228.95	23,375.00	-22,146,05	5.26%	56, 100.00
6907.34 · Santa Ana River Water Rights	9,697.50	11,833.31	-2,135,81	81.95%	28,400.00
6907.36 · Santa Ana River Habitat	0,00	9,375.00	-9,375.00	0.0%	22,500.00
6907.38 Reg. Water Quality Cntrl Board	0.00	5,354.19	-5,354.19	0.0%	12,850.00
6907.39 Recharge Master Plan	18,353.26	20,541.69	-2,188,43	89.35%	49,300,00
6907.40 · Storage Agreements	0.00	10,708.31	-10,708,31	0,0%	25,700.00
6907.41 · Prado Basin Habitat Sustainability	0.00	7,791.69	-7,791.69	0.0%	18,700,00
6907.42 · Safe Yield Recalculation	192,703.01	91,750.00	100,953.01	210.03%	110,100,00
6907.43 · RMPU - City of Fontana Motion	63,00	0.00	63.00	100.0%	0.00
6907.90 · WM Legal Counsel - Unanticipated	0.00	10,468.75	-10,468.75	0.0%	25,125.00
Total 6907 · WM Legal Counsel	222,045.72	214,927.06	7,118.66	103.31%	405,725.00
Total 6907 · OBMP Legal Fees	222,045.72	214,927.06	7,118.66	103.31%	405,725.00
6909 · OBMP Other Expenses					
6909.1 · OBMP Meetings	966.03	0.00	966,03	100,0%	0,00
6909.2 · OBMP Mailing Expense	38,75	0.00	38,75	100.0%	0,00
6909.3 - Other OBMP Expenses	0.00	833,31	-833,31	0.0%	2,000.00
6909.4 · Printing	0.00	0.00	0.00	0.0%	0.00
6909.5 - Ad Hoc Litigation Committee	0.00	0.00	0,00	0.0%	0.00
6909.6 · OBMP Expenses - Miscellaneous	0.00	4,166,69	-4,166,69	0.0%	10,000.00
Total 6909 · OBMP Other Expenses	1,004.78	5,000.00	-3,995,22	20.1%	12,000,00
Total 6900 · Optimum Basin Mgmt Plan	578,608.60	657,108.65	-78,500.05	88.05%	1,207,145.00
• -					

OBMP IMPLEMENTATION PROJECTS COSTS

The approved "Original" Engineering Services budget of \$1,716,760 was increased by "Carry Over" funding in the amount of \$2,88,119 to the "Amended" amount of \$2,004,879 for FY 2014/15 as provided in the Engineering Services Task Order. The "Carry Over" amount of \$2,88,119 is comprised of \$76,796 from FY 2012/13 account (7108.7); and the following amounts from FY 2013/14 of \$30,938 from account (7107.2); \$16,351 from account (7107.6); \$56,175 from account (7108.31); \$48,260 from account (7108.41); \$31,599 from account (7108.7); \$18,000 from account (7108.7); and \$10,000 from account (7502). All of the "Carry Over" funding is for projects or activities that have bridged previous fiscal years and are expected to be completed in the FY 2014/15 timeframe. The breakdown of the total Task Order amount of \$2,004,879 includes direct labor costs for Wildermuth Environmental, Inc. (75%) along with other direct charges such as equipment rental, laboratory fees, travel costs, reproduction costs, and outside professional services (25%).

During the creation and development of the FY 2014/15 budget, the Land Subsidence Committee recommended specific projects and activities to be included as part of the Engineering Services. During this development period, it was not anticipated that an update to the Subsidence Management Plan for the Chino Basin (MZ1) would be needed. The Land Subsidence Committee has since recommended that the plan be updated. Budget Amendment Form (A-14-08-01) for FY 2014/15 in the amount of \$100,000 was approved by the Watermaster Board on September 25, 2014 for the increased costs associated with the updated Subsidence Management Plan for the Chino Basin (MZ1). The Engineering Services budget was amended from \$2,004,879 to \$2,104,879.

As of November 30, 2014, the total (YTD) Engineering Services expenses were \$506,546 or 43.3% below the (YTD) budget amount of \$1,169,360. The OBMP Implementation Projects (accounts 7100's – 7700's) were all (Under) budget as of November 30, 2014.

The table listed below summarized the Year-To-Date (YTD) Actual Wildermuth Environmental, Inc., (WEI) and other Engineering costs compared to the Year-To-Date (YTD) Budget as of June 30, 2014. Please be advised that the "\$ Over Budget" and the "% of Budget" columns are a comparison of the (YTD) Actual to the (YTD) Budget, not the 12-month Annual Budget. The 12-month Annual Budget column is presented only to provide the data in a full and complete format. The following details are provided:

	Jul '14 - Nov '14 Actual	Jul '14 - Nov '14 Budget	\$ Over Budget	% of Budget	FY 2014/15 Annual Budget
6906 · OBMP Engineering Services - Other	10,615.00	9,480.00	1,135.00	111.97%	22,752.00
6906.1 · OBMP - Watermaster Model Update	34,469.00	79,433,33	-44,964.33	43.39%	95,320.00
6906.21 · State of the Basin Report	30,118.00	83,443,75	-53,325,75	36,09%	133,510.00
6906.22 · Water Rights Compliance Reporting	24,228.50	10,110.00	14,118.50	239.65%	24,264,00
6906.31 · OBMP - Pool, Advisory, Board Mtgs.	31,878,46	28,391,25	3,487.21	112.28%	68,139.00
6906.32 · OBMP - Other General Meetings	4,294.94	13,698,75	-9,403.81	31.35%	32,877,00
6906.33 · OBMP - App. Pool Issue Resolution	0.00	14,301.69	-14,301.69	0.0%	34,324.00
6906.71 · OBMP - Data Requests - CBWM Staff	26,586,19	26,719.56	-133.37	99.5%	64,127.00
6906.72 · OBMP - Data Requests - Non CBWM	3,893.00	11,810.00	-7,917.00	32,96%	28,344.00
6906.73 · OBMP - Safe Yield Recalculation	81,294.14	66,250.00	15,044.14	122.71%	79,500.00
6906.74 · OBMP - Mat'l Physical Injury Requests	19,411.25	30,576.69	-11,165.44	63.48%	73,384.00
7103.3 · Grdwtr Qual-Engineering	30,997.50	34,217.50	-3,220.00	90.59%	82,122.00
7103.5 · Grdwtr Qual-Lab Svcs	5,936.00	16,487.94	-10,551.94	36.0%	39,571.00
7104.3 · Grdwtr Level-Engineering	50,664.49	69,944.19	-19,279.70	72.44%	167,866.00
7104.8 · Grdwtr Level-Contracted Services	0.00	4,166.69	-4,166.69	0.0%	10,000.00
7104.9 · Grdwtr Level-Capital Equipment	591.41	2,916.69	-2,325.28	20.28%	7,000.00
7107.2 · Grd Level-Engineering	31,532.16	61,822.56	-30,290.40	51.0%	105,061.00
7107.3 · Grd Level-SAR Imagery	14,000.00	22,500.00	-8,500.00	62.22%	90,000.00
7107.6 · Grd Level-Contract Svcs	11,727.29	76,751.44	-65,024.15	15.28%	161,312.00
7107.61 - Grd Level-Chino Hills ASR	8,714.16	0.00	8,714.16	100.0%	0.00
7107,8 · Grd Level-Cap Equip Exte	0.00	6,722.94	-6,722.94	0.0%	16,135.00
7108.3 · Hydraulic Control-Engineering	8,080.35	20,804.56	-12,724.21	38,84%	49,931.00
7108.31 · Hydraulic Control-PBHSP	0.00	56,175.00	-56,175.00	0.0%	56,175.00
7108.4 · Hydraulic Control-Lab Svcs	20,565.00	10,533.75	10,031.25	195.23%	25,281.00
7108.41 · Hydraulic Control-PBHSP	0,00	48,260.00	-48,260.00	0.0%	48,260.00
7108.7 · Hydraulic Control-Prado Basin Habitat	42,347.48	126,395.00	-84,047.52	33.5%	126,395.00
7109.3 · Recharge & Well - Engineering	5,991.25	9,750.00	-3,758.75	0.0%	21,000.00
7202.2 · Comp Recharge-Engineering Services	61,343.75	51,536.67	9,807.08	119.03%	79,844.00
7202.3 · Comp Recharge-Implementation	9,329.42	10,335.00	-1,005.58	90.27%	24,804.00
7303 · PE3&5-Engineering - Other	0.00	16,193.31	-16,193.31	0.0%	38,864.00
7402 · PE4-Engineering	78,586.31	92,998,75	-14,412.44	84.5%	176,797.00
7403 · PE4-Contract Svcs	0.00	8,333.31	-8,333.31	0.0%	20,000.00
7502 · PE6&7-Engineering	15,619.50	39,450.00	-23,830.50	39.59%	80,680.00
7602 · PE8&9-Engineering	0.00	8,850.00	-8,850.00	0.0%	21,240.00
Total Engineering Services Costs	662,814.55	1,169,360.32	-506,545.77	56.68%	2,104,879.00 *

^{*} Wildermuth and Subcontractor Engineering Budget of \$1,716,760 plus Carryover Funds from Prior and FY 2013/14 of \$288,119 = \$2,004,879 Wildermuth and Subcontractor Engineering Budget of \$2,004,879 plus Budget Amendment (A-14-08-01) of \$100,000 = \$2,104,879 Carryover Funds FY 2012/13 = \$76,796 (7108.7); FY 2013/14 = \$30,938 (7107.2); \$16,351 (7107.6); \$56,175 (7108.31); \$48,260 (7108.41); \$31,599 (7108.7); \$18,000 (7108.7); and \$10,000 (7502) = \$288,119

PRADO BASIN HABITAT SUSTAINABILITY PROGRAM

The Prado Basin Habitat Sustainability Program came about as a result of the Peace II Agreement SEIR mitigation measure 4.4-3 and was adopted by IEUA's Board in October, 2010. The purpose of the mitigation measure is to ensure that the Prado Basin riparian habitat will not be impacted by Hydraulic Control. The basic program tasks are to convene a committee that will develop this adaptive management plan, to install necessary monitoring wells, to complete vegetation and aerial surveys, and to implement photo station monitoring. In terms of the financial aspects of this program, there is a cost sharing agreement, which was approved by the Watermaster Board in September, 2012 for a total budget of \$440,000. The cost sharing agreement between IEUA and Watermaster was increased from \$220,000 to \$300,000 effective August 22, 2013 with the approval of the Board. This is a 50/50 cost sharing agreement between Watermaster and IEUA with a not to exceed amount of \$300,000 for each party. Included in that cost is hiring a consultant to develop the adaptive management plan, WEI performing the project management tasks related to the monitoring well installation, hiring a contractor to construct and install up to seventeen monitoring wells at nine separate sites, and United States Bureau of Reclamation performing vegetation monitoring every three years. Grants have been applied for to offset the cost of this program; however, the Grants were not approved.

The process of invoicing IEUA for their 50% portion of the (WEI) invoices will be completed by Watermaster staff at the end of every quarter. The information listed below is provided for the period of May 1, 2012 through November 30, 2014:

		Wildermuth nvironmental, Inc.	5	50% Billing "TO" IEUA	0% Billing 'FROM'' IEUA	Costs For Watermaster		Watermaster Staff "Hours"		Watermaster Staff "Costs"	
May 2012 - Jun. 2012	\$	11,143.75	\$	(5,571.88)	\$ 	\$	5,571.88		4.00	\$	411.38
Jul. 2012 - Jun. 2013	\$	120,945.28	\$	(60,472.64)	\$ 6,275.92	\$	66,748.56		73.00	\$	7,837.27
Jul. 2013 - Jun. 2014	\$	21,722.09	\$	(10,861.05)	\$ 474.09	\$	11,335.14		56.00	\$	5,719.30
Jul. 2014 - Nov. 2014	_\$_	42,347.48	\$	(21,173.74)	\$ 	\$	21,173.74			\$	<u> </u>
Totals	\$	196,158.60	\$	(98,079.30)	\$ 6,750.01	\$	104,829.31		133.00	\$	13,967.95
		7108.7	710	08.71, 7108.72	7108.75						7108.11

OTHER INCOME AND EXPENSE

Per section VI.D.3 of the Groundwater Storage Program Funding Agreement No. 49960 in the Chino Basin with The Metropolitan Water District of Southern California, the FY 2014/15 annual administrative fee invoice was issued on September 19, 2014 in the amount of \$155,606.67 under invoice number DYY 14-01. On October 23, 2014 payment in the amount of \$155,606.67 was received from The Metropolitan Water District of Southern California.

There were no other significant items to report within the category of Other Income and Expenses for the month ending November 30, 2014.

"CARRY OVER" FUNDING

Once the FY 2013/14 period as of June 30, 2014 was closed, the amount of unfinished capital projects and related engineering costs was calculated and the "Carry Over" funding amount was added to the current FY 2014/15 budget. The Total "Carry Over" funding amount of \$1,205,135.82 was posted to the accounts as of July 31, 2014. The total amount of \$1,205,135.82 consisted of \$595,280 "Carried Over" from the FY 2013/14 expense funding and \$609,855.82 "Carried Over" from FY 2012/13 and prior expense funding.

Unspent funds related to ongoing projects and associated activities from the Engineering Services budget from FY 2013/14 in several accounts totaling \$288,119 were "Carried Over" into the current FY 2014/15 budget. These funds were from the Hydraulic Control Monitoring-Prado Basin (7108.7) in the amount of

\$76,796; Ground Level Monitoring-Engineering (7107.2) in the amount of \$30,938; Ground Level Monitoring-Contracted Services (7107.6) in the amount of \$16,351; Hydraulic Control Monitoring-Engineering-PBHSP (7108.31) in the amount of \$56,175; Hydraulic Control Monitoring-Lab Services-PBHSP (7108.41) in the amount of \$48,260; Hydraulic Control Monitoring Well Installation-PBHSP (7108.7) in the amount of \$31,599; Hydraulic Control Monitoring-Adaptive Management Plan (7108.7) in the amount of \$18,000; and Cooperative Efforts/Salt Management Engineering Services (7502) in the amount of \$10,000.

The ongoing Chino Hills ASR Project continues into FY 2014/15 and previous years funding of \$203,322 has been carried over into account (7107.62).

Several Recharge Improvement Projects (Hickory Basin and the CB 20 Turnout) along with the Jurupa Pumping Station and Wineville Proof of Concept have been continued into FY 2014/15. The Hickory Basin project has a remaining funded budget balance of \$3,877 in account (7690.3); the CB 20 Turnout project has a remaining funded budget balance of \$80,000 in account (7690.5) which is comprised of \$58,193 from FY 2012/13 and \$21,807 from FY 2013/14; the Jurupa Pumping Station (Task Order # 5) has a remaining funded budget balance of \$150,000 in account (7209.1); the Wineville Basin Proof of Concept project (Task Order # 6) has a remaining funded budget balance of \$179,817.82 in account (7209.2) which is comprised of \$117,667.82 from FY 2012/13 and \$62,150 from FY 2013/14; and the San Sevaine Recharge Improvement Project (Task Order # 8) has a remaining funded budget balance of \$300,000 in account (7690.4) from FY 2013/14.

"Carried Over" Expenses At June 30, 2014

			GL Account	
Chino Hills ASR Project	\$ 203,322.00	Α	7107.62	Prior Years
Hydraulic Control - Prado Basin - Other	\$ 76,796.00	В	7108.7	Prior Years
Recharge Improvement Project - Hickory Basin	\$ 3,877.00	С	7690.3	Prior Years
Recharge Improvement Project - CB20 Turnout	\$ 58,193.00	D	7690.5	Prior Years
Jurupa Pumping Station	\$ 150,000.00	E	7209.1	Prior Years
Wineville Basin Proof of Concept	\$ 117,667.82	F	7209.2	Prior Years
Subtotal FY 2011/12, FY 2012/13 "CarryOver"	\$ 609,855.82			
Ground Level - Engineering	\$ 30,938.00	G	7107.2	FY 2013/14
Ground Level - Contracted Services	\$ 16,351.00	Н	7107.6	FY 2013/14
Hydraulic Control Engineering - PBHSP	\$ 56,175.00	[7108.31	FY 2013/14
Hydraulic Control Monitoring Lab Services - PBHSP	\$ 48,260.00	J	7108.41	FY 2013/14
Hydraulic Control Monitoring Well Installation - PBHSP	\$ 31,599.00	В	7108.7	FY 2013/14
Hydraulic Control Monitoring - Adaptive Mgmt Plan	\$ 18,000.00	Κ	7108.7	FY 2013/14
PE 6&7 - Engineering Services	\$ 10,000.00	L	7502	FY 2013/14
Subtotal FY 2013/14 Engineering Services "CarryOver"	\$ 211,323.00			
Wineville Basin Proof of Concept	\$ 62,150.00	F	7209.2	FY 2013/14
Recharge Improvement Project - San Sevaine	\$ 300,000.00	М	7690.4	FY 2013/14
Recharge Improvement Project - CB20 Turnout	\$ 21,807.00	D	7690.5	FY 2013/14
Subtotal Recharge Improvements/Projects :CarryOver"	\$ 383,957.00			
Total Balance, June 30, 2014	\$ 1,205,135.82			

As invoices are received from the vendors and booked against these items listed above, the "Carried Over" balance will be reduced throughout the current fiscal year. At June 30, 2015, any remaining balances of the FY 2013/14 and prior years funding (if any), along with any new FY 2014/15 expenses, will then be "Carried Over" into the FY 2015/16 budget.

As of November 30, 2014, the total (YTD) amount remaining of the "Carried Over" funding is \$1,205,135.82 (\$1,205,135.82 - \$92,000.16 = \$1,113,135.66). The following details are provided:

"Carried Over" Expenses At June 30, 2014				
Chino Hills ASR Project	\$ 203,322.00	Α	7107.62	
Ground Level Monitoring - Engineering	\$ 30,938.00	G	7107.21	
Ground Level - Contracted Services	\$ 16,351.00	Н	7107.6 ²	
Hydraulic Control Engineering - PBHSP	\$ 56,175.00	1	7108.31 ³	
Hydraulic Control Monitoring Lab Services - PBHSP	\$ 48,260.00	J	7108.41 4	
Hydraulic Control Monitoring Well Installation - PBHSP	\$ 108,395.00	В	7108.7 5	
Hydraulic Control Monitoring - Adaptive Mgmt Plan	\$ 18,000,00	K	7108.7 ⁶	
PE 6&7 - Engineering Services	\$ 10,000.00	L	7502 7	
Jurupa Pumping Station	\$ 150,000.00	Ε	7209.1	Task Order #5
Wineville Basin Proof of Concept	\$ 179,817.82	F	7209.2	Task Order #6
Recharge Improvement Project - San Sevaine	\$ 300,000,00	М	7690.4	Task Order #8
Recharge Improvement Project - Hickory Basin	\$ 3,877.00	С	7690.3	
Recharge Improvement Project - CB20 Turnout	\$ 80,000.00	D	7690.5	
Total Balance, June 30, 2013	\$ 1,205,135.82			
"Carried Over" Balance, July 1, 2014	\$ 1,205,135.82			
Less: (Invoices Received To Date FY 2014/15)				
Chino Hills ASR Project	\$ (8,714.16)	Α	7107.62	
Ground Level Monitoring - Engineering	\$ (30,938.00)	G	7107.21	
Hydraulic Control Monitoring Well Installation - PBHSP	\$ (26,224.00)	В	7108.7 5	
Hydraulic Control Monitoring - Adaptive Mgmt Plan	\$ (16,124.00)	K	7108.7 ⁶	
PE 6&7 - Engineering Services	\$ (10,000.00)	L	7502 7	
Updated Balance as of November 30, 2014	\$ 1,113,135.66			

¹ Tasks include quarterly reports and final grant report to the DWR and project administration. The CH-16 ASR project is a multi-year project and is expected to be completed during FY2015/16.

² The spring ground-level survey in Managed Area was postponed in 2014 because the Long-Term Pumping Test was not performed. The test and associated surveys are now planned for FY2014/15.

³ Tasks include groundwater level and water-quality data collection, analysis, and reporting from the future PBHSP monitoring wells. The installation of the PBHSP monitoring wells was delayed by property acquisition issues for IEUA.

⁴ Task includes laboratory costs associated with water-quality sample analysis from PBHSP wells. The installation of the PBHSP monitoring wells was delayed by properly acquisition issues for IEUA.

⁵ Tasks include well site CPT tests, well design, well installation oversight, and reporting. The installation of the PBHSP monitoring wells was delayed by properly acquisition issues for IEUA.

⁶ Tasks include contribution of monitoring information and review of the draft and final Adaptive Management Plan. The draft AMP was started in FY2013/14.

⁷ Task includes a catalog and summary of all relevant GeoTracker and EnviroStor sites and recommendations for future site monitoring. The effort began in FY2013/14 and will be completed in FY2014/15.

AUDIT FIELD WORK

FY 2013/14

Auditors from the audit firm of Charles Z. Fedak & Company were onsite at the Watermaster offices on May 12, 2014 to conduct scheduled field work for the FY 2013/14 financial audit. The final field work was completed on August 6 and August 7, 2014. The presentation of the "Draft" Annual Financial and Audit Reports to the Watermaster Board by the Senior Manager of Charles Z. Fedak & Company was completed on November 25, 2014. The "Final" Annual Financial and Audit Reports for FY 2013/14 were posted to the Watermaster website on December 10, 2014.

ASSESSMENT INVOICING

The Watermaster Board approved the FY 2014/15 Assessment Package at the November 25, 2014 meeting. Watermaster staff also created and emailed the Assessment invoices on Tuesday, November 25, 2014. The Assessment invoices are due 30 days from invoice date, so payment should be received by Watermaster on or before Friday, December 26, 2014. The Watermaster office will be closed during the holidays until Friday, January 2, 2015. All checks received by the postal service during the office closure period will be delivered to the Watermaster office on January 2, 2015. All checks will be deposited on that day.

This year's Assessment invoicing included the standard Assessment amounts per the Assessment Package, along with any Special Assessments and the "Excess Cash Reserve" refund credits. The Appropriative Pool had a Special Assessment of \$75,000 as approved during the budgeting process. The \$75,000 was allocated to the Appropriative Pool members based upon prorated actual production numbers from 2013/14. The Non-Agricultural Pool had a Special Assessment of \$60,000 as approved during a Confidential Session on November 13, 2014. The \$60,000 was allocated to the Non-Agricultural Pool members based upon prorated actual production numbers from 2013/14. The Excess Cash Reserves refunds were \$6,456 to the Appropriative Pool members and \$1,841 to the Non-Agricultural Pool members. The refunds were applied as credits on the Assessment invoices and allocated based upon last year's percentage of assessments paid.

ATTACHMENTS

1. Financial Report - B10

CHINO BASIN WATERMASTER Budget vs. Actual Current Month, Year-To-Date and Fiscal Year-End

1/12th (8.33%) of the Total Budget

5/12th (42%) of the Total Budget

100% of the Total Budget

ī	For The Month of November 2014				Year-To-Date as of November 30, 2014				Fiscal Year End as of June 30, 2015				
}				% of Budget	Actual	Budget	\$ Over(Under)	% of Budget	Projected	Budget	\$ Over(Under)	% of Budget	
	Actual	Budget	\$ Over(Under)	% of Budget	Actual	Budget	\$ Over(Unider)	% or Budget	Projected	Budget	3 Over(onder)	% of Budget	
Income													
4010 · Local Agency Subsidies	0.00	0.00	0.00	0.0%	155,606.67	155,331.00	275.67	100.18%	155,606.67	155,331.00	275.67	100.18%	
4110 · Admin Asmnts-Approp Pool	7,215,399.13	7,215,154.00	245.13	100.0%	7,215,399.13	7,215,154.00	245.13	100.0%	7,215,399.13	7,215,154.00	245.13	100.0%	
4120 · Admin Asmnts-Non-Agri Pool	244,106.89	244,096.00	10.89	100.0%	244,106.89	244,096.00	10.89	100.0%	244,106.89	244,096.00	10.89	100.0%	
4700 · Non Operating Revenues	0.00	0.00	0.00	0.0%	0.00	0.00	0.00	0.0%	20,200.23	25,800.00	-5,599.77	78.3%	
4900 · Miscellaneous Income	0.00	0.00	0.00	0.0%	3,200.23	4,170.00	-969.77	76.74%	0.00	0.00	0.00	0.0%	
Total Income	7,459,506.02	7,459,250.00	256.02	100.0%	7,618,312.92	7,618,751.00	-438.08	99.99%	7,635,312.92	7,640,381.00	-5,068.08	99.93%	
Gross Profit	7,459,506.02	7,459,250.00	256.02	100.0%	7,618,312.92	7,618,751.00	-438.08	99.99%	7,635,312.92	7,640,381.00	-5,068.08	99.93%	
Expense													
6010 · Admin. Salary/Benefit Costs	76,135.70	66,164.57	9,971.13	115.07%	305,401.33	346,358.93	-40,957.60	88.18%	846,547.00	846,547.00	0.00	100.0%	
6020 · Office Building Expense	8,636.17	8,669.00	-32.83	99.62%	45,147.42	45,215.00	-67.58	99.85%	103,974.00	103,974.00	0.00	100.0%	
6030 · Office Supplies & Equip.	1,979.20	1,975.00	4.20	100.21%	13,441.15	13,515.00	-73.85	99.45%	28,490.00	28,490.00	0.00	100.0%	
6040 · Postage & Printing Costs	3,252.70	3,358.33	-105.63	96.86%	22,900.42	27,091.69	-4,191.27	84.53%	56,900.00	56,900.00	0.00	100.0%	
6050 · Information Services	6,781.59	12,640.00	-5,858.41	53.65%	42,071.85	56,783.31	-14,711.46	74.09%	132,680.00	132,680.00	0.00	100.0%	
6060 · Contract Services	870.00	500.00	370.00	174.0%	7,498.75	20,500.00	-13,001.25	36.58%	40,200.00	40,200.00	0.00	100.0%	
6070 · Watermaster Legal Services	16,339.50	17,725.00	-1,385.50	92.18%	107,930.24	95,625.00	12,305.24	112.87%	230,700.00	230,700.00	0.00	100.0%	
6080 · Insurance	0.00	0.00	0.00	0.0%	25,276.03	25,776.00	-499.97	98.06%	27,312.00	27,312.00	0.00	100.0%	
6110 · Dues and Subscriptions	466,00	450.00	16.00	103.56%	10,861.00	11,215.00	-354.00	96.84%	20,325.00	20,325.00	0.00	100.0%	
6140 · WM Admin Expenses	184.60	200.00	-15.40	92.3%	651.25	1,137.50	-486.25	57.25%	2,950.00	2,950.00	0.00	100.0%	
©6150 · Field Supplies	0.00	0.00	0.00	0.0%	99.36	825,00	-725.64	12.04%	1,450.00	1,450.00	0.00	100.0%	
6170 · Travel & Transportation	1,631.47	1,920.00	-288.53	84.97%	8,337.24	9,710.00	-1,372.76	85.86%	22,860.00	22,860.00	0.00	100.0%	
6190 · Conferences & Seminars	480.76	550,00	-69.24	87.41%	8,260,23	8,350.00	-89.77	98.93%	15,000.00	15,000.00	0.00	100.0%	
6200 · Advisory Comm - WM Board	3,144.58	4,576,90	-1,432.32	68,71%	13,696.78	23,207.09	-9,510.31	59.02%	55,568.00	55,568.00	0.00	100.0%	
6300 · Watermaster Board Expenses	10,771.72	14,348.89	-3,577.17	75.07%	59,702.68	72,280.11	-12,577.43	82.6%	173,258.00	173,258.00	0.00	100.0%	
8300 · Appr PI-WM & Pool Admin	6,353.55	11,146.01	-4,792.46	57.0%	60,626.09	59,164.98	1,461.11	102.47%	137,622.00	137,622.00	0.00	100.0%	
8400 · Agri Pool-WM & Pool Admin	3,669.20	5,048.07	-1,378.87	72.69%	20,806.28	25,620.92	-4,814.64	81.21%	61,338.00	61,338.00	0.00	100.0%	
8467 · Ag Legal & Technical Services	17,275.00	9,583.33	7,691.67	180.26%	44,682.50	92,916.67	-48,234.17	48.09%	205,000.00	205,000.00	0.00	100.0%	
8470 · Ag Meeting Attend -Special	2,925.00	1,850.00	1,075.00	158.11%	13,750.00	9,250.00	4,500.00	148.65%	22,200.00	22,200.00	0.00	100.0%	
8471 · Ag Pool Expense	0.00	0.00	0.00	0.0%	0.00	32,500.00	-32,500.00	0.0%	65,000.00	65,000.00	0.00	100.0%	
8485 · Ag Pool - Misc. Exp Ag Fund	0.00	0.00	0.00	0.0%	0.00	100.00	-100.00	0.0%	400.00	400.00	0.00	100.0%	
8500 · Non-Ag PI-WM & Pool Admin	21,328.98	9,131.25	12,197.73	233.58%	55,298.18	45,881.25	9,416.93	120.53%	110,025.00	110,025.00	0.00	100.0%	
9400 · Depreciation Expense	0.00	0.00	0.00	0.0%	0.00	0.00	0.00	0.0%	0.00	0.00	0.00	0.0%	
9500 · Allocated G&A Expenditures	-18,480.69	-29,094.03	10,613.34	63.52%	-104,617.02	-164,036.38	59,419.36	63.78%	-391,877.00	-391,877.00	0.00	100.0%	
6900 · Optimum Basin Mgmt Plan	116,554,85	128,551.34	-11,996.49	90.67%	578,608.60	657,108.65	-78,500.05	88.05%	1,207,145.00	1,207,145.00	0.00	100.0%	
6950 · Mutual Agency Projects	0.00	0.00	0.00	0.0%	0.00	10,000.00	-10,000.00	0.0%	10,000.00	10,000.00	0.00	100.0%	
9501 · G&A Expenses Allocated-OBMP	9,176.61	9,395.50	-218.89	97.67%	42,654.15	52,973.16	-10,319.01	80.52%	126,551.00	126,551.00	0.00	100.0%	
7101 · Production Monitoring	4,156.81	2,382.77	1,774.04	174.45%	35,036.06	36,736.73	-1,700.67	95.37%	54,239.00	54,239.00	0.00	100.0%	
	O'SSAN SOLVA	8,429.59	-8,429.59	0.0%	4,386.35	42,281,46	-37,895.11	10.37%	101,422.00	101,422.00	0.00	100.0%	
7102 · In-line Meter Installation	0,00				57,961.51	75,556.31		76.71%	181,018.00	181,018.00	0.00	100.0%	
7103 · Grdwtr Quality Monitoring	8,019.39	14,952.71	-6,933.32	53.63%			-17,594.80	- 1	236,355.00	236,355.00	0.00	100.0%	
7104 · Gdwtr Level Monitoring	14,014.91	19,594.35	-5,579.44	71.53%	69,379.45	98,583.19	-29,203.74	70.38%			0.00	0.0%	
7105 - Sur Wtr Qual Monitoring	0.00	0.00	0.00	0.0%	0.00	0.00	0.00	0.0%	0.00	0.00		100.0%	
7107 - Ground Level Monitoring	1,911.14	19,601.58	-17,690.44	9.75%	65,973.61	371,118.94	-305,145.33	17.78%	575,830.00	575,830.00	0.00	100.0%	

1/12th (8.33%) of the Total Budget

5/12th (42%) of the Total Budget

100% of the Total Budget

	For The Month of November 2014				Year-	To-Date as of N	lovember 30, 20	14	Fiscal Year End as of June 30, 2015				
	Actual	Budget	\$ Over(Under)	% of Budget	Actual	Budget	\$ Over(Under)	% of Budget	Projected	Budget	\$ Over(Under)	% of Budget	
7108 · Hydraulic Control Monitoring	6,270.75	7,396.76	-1,126.01	84.78%	71,728.22	267,973.18	-196,244.96	26.77%	319,910.00	319,910.00	0.00	100.0%	
7109 · Recharge & Well Monitoring Prog	1,817.50	1,750.00	67.50	103,86%	5,991.25	9,750.00	-3,758.75	61.45%	21,000.00	21,000.00	0.00	100.0%	
7200 · PE2- Comp Recharge Pgm	29,711.99	16,597.56	13,114.43	179.01%	322,134.38	736,105.74	-413,971.36	43.76%	1,204,944.82	1,204,944.82	0.00	100.0%	
7300 · PE3&5-Water Supply/Desalte	53.16	5,002.04	-4,948.88	1.06%	53.16	25,234.96	-25,181.80	0.21%	60,474.00	60,474.00	0.00	100.0%	
7400 · PE4- Mgmt Plan	31,879.17	17,991.25	13,887.92	177.19%	81,036,43	106,092.75	-25,056.32	76.38%	208,168.00	208,168.00	0.00	100.0%	
7500 · PE6&7-CoopEfforts/SaltMgmt	2,751.25	6,748.82	-3,997.57	40.77%	15,619.50	43,907.67	-28,288.17	35.57%	91,313.00	91,313.00	0.00	100,0%	
7600 · PE8&9-StorageMgmt/Conj Use	0.00	2,767.75	-2,767.75	0.0%	241.62	14,023.23	-13,781.61	1.72%	33,582.00	33,582.00	0.00	100.0%	
7690 · Recharge Improvement Debt Pymt	0.00	0.00	0.00	0.0%	415,978.00	2,179,817.00	-1,763,839.00	19.08%	2,179,817.00	2,179,817.00	0.00	100.0%	
7700 · Inactive Well Protection Prgm	0.00	41.67	-41.67	0.0%	0.00	208.31	-208.31	0.0%	500.00	500.00	0.00	100.0%	
9502 · G&A Expenses Allocated-Projects	9,304.08	19,698.53	-10,394.45	47.23%	61,962.87	111,063.22	-49,100.35	55.79%	265,326.00	265,326.00	0.00	100.0%	
Total Expense	399,366.64	421,644.54	-22,277.90	94.72%	2,590,566.92	5,697,521.57	-3,106,954.65	45.47%	8,845,516.82	8,845,516.82	0.00	100.0%	
Net Ordinary Income	7,060,139.38	7,037,605.46	22,533,92	100.32%	5,027,746.00	1,921,229.43	3,106,516.57	261.69%	-1,210,203.90	-1,205,135.82	-5,068.08	100.42%	
			₩.										
Other Income								Ī				1	
4210 · Approp Pool-Replenishment	696,210.53	0.00	696,210.53	100.0%	696,210.53	0.00	696,210.53	100.0%	696,210.53	0.00	696,210.53	100.0%	
4220 · Non-Ag Pool-Replenishment	55,772.41	0.00	55,772.41	100.0%	55,772.41	0.00	55,772.41	100.0%	55,772.41	0.00	55,772.41	100.0%	
4225 · Interest Income	0.00	0.00	0.00	0.0%	380,92	0.00	380.92	100.0%	1,500.00	0.00	1,500.00	100.0%	
4226 - LAIF Fair Market Value	0.00	0.00	0.00	0.0%	0.00	0.00	0.00	0.0%	0.00	0.00	0.00	0.0%	
4600 · Groundwater Sales	0.00	0.00	0.00	0.0%	0.00	0.00	0.00	0.0%	0.00	0.00	0.00	0.0%	
Stal Other Income	751,982.94	0.00	751,982.94	100.0%	752,363.86	0.00	752,363.86	100.0%	753,482.94	0.00	753,482.94	100.0%	
Other Expense								1					
5010 · Groundwater Replenishment	0.00	0.00	0.00	0.0%	0.00	0.00	0.00	0.0%	0.00	0.00	0.00	0.0%	
5100 · Other Water Purchases	0.00	0.00	0.00	0.0%	0.00	0.00	0,00	0.0%	0.00	0.00	0.00	0.0%	
9200 · Interest Expense	0.00	0.00	0.00	0.0%	0.00	0.00	0.00	0.0%	0.00	0.00	0.00	0.0%	
9996 - Refund-Excess Reserves-Approp.	6,456.00	0.00	6,456.00	100.0%	6,456.00	0.00	6,456.00	100.0%	6,456.00	0.00	6,456.00	100.0%	
9997 · Refund-Excess Reserves-NonAg	1,841.00	0.00	1,841.00	100.0%	1,841.00	0.00	1,841.00	100.0%	1,841.00	0.00	1,841.00	100.0%	
9998 - Refund-Recharge Debt-Approp.	0.00	0.00	0.00	0.0%	0.00	0.00	0.00	0.0%	0.00	0.00	0.00	0.0%	
9999 - To/(From) Reserves	0,00	0.00	0.00	0.0%	0,00	0.00	0.00	0.0%	0.00	0.00	0.00	0.0%	
Total Other Expense	8,297.00	0.00	8,297.00	100.0%	8,297.00	0,00	8,297.00	100.0%	8,297.00	0.00	8,297.00	100.0%	
Net Other Income	743,685.94	0.00	743,685.94	100.0%	744,066.86	0.00	744,066.86	100.0%	745,185.94	0.00	745,185.94	100.0%	
Net Income	7,803,825.32	7,037,605.46	766,219.86	110.89%	5,771,812.86	1,921,229.43	3,850,583.43	300.42%	-465,017.96	-1,205,135.82	740,117.86	38.59%	

Note: Please see the staff report (Financial Report-B5) for additional detailed information on the account categories.

- II. CONSENT CALENDAR (App & Ag Pool)
 C. CHINO BASIN WATERMASTER INVESTMENT POLICY
- II. <u>BUSINESS ITEMS ROUTINE</u> (Non-Ag Pool)
 C. CHINO BASIN WATERMASTER INVESTMENT POLICY

INVESTMENT POLICY

1.0 POLICY

WHEREAS; the Legislature of the State of California has declared that the deposit and investment of public funds by local officials and local agencies is an issue of statewide concern; and

WHEREAS; the legislative body of a local agency may invest monies not required for the immediate necessities of the local agency in accordance with the provisions of California Government Code Sections 5922 and 53601 et seq.; and

WHEREAS; the General Manager ("GM") of the Chino Basin Watermaster ("Watermaster") shall annually prepare and submit a statement of investment policy and such policy, and any changes thereto, shall be considered by the Board of Directors at a public meeting;

NOW THEREFORE, it shall be the policy of the Watermaster to invest funds in a manner which will provide the highest investment return with the maximum security while meeting the daily cash flow demands of the Watermaster and conforming to all statutes and judgments governing the investment of Watermaster funds.

2.0 SCOPE

This investment policy applies to all financial assets of the Watermaster. These funds are accounted for in the annual Watermaster audit.

3.0 PRUDENCE

Investments shall be made with judgment and care, under circumstances then prevailing, including, but not limited to, the general economic conditions and the anticipated needs of the Watermaster, which persons of prudence, discretion and intelligence exercise in the management of their own affairs; not for speculation, but for investment, considering the probable safety of their capital as well as the probable income to be derived. The standard of prudence to be used by investment officials shall be the "prudent investor" standard California Government Code (53600.3) and shall be applied in the context of managing an overall portfolio. Investment officers (the GM and his/her designees) acting in accordance with written procedures and the investment policy and exercising due diligence shall be relieved of personal responsibility for an individual security's credit risk or market price changes, provided deviations from expectations are reported in a timely fashion and appropriate action is taken to control adverse developments.

4.0 OBJECTIVES

When investing, reinvesting, purchasing, acquiring, exchanging, selling and managing public funds, the primary objectives, in priority order, of the investment activities shall be:

- 1. Safety: Safety of principal is the foremost objective of the investment program. Investments of the Watermaster shall be undertaken in a manner that seeks to ensure the preservation of capital in the overall portfolio. To attain this objective, diversification is required in order that potential losses on individual securities do not exceed the income generated from the remainder of the portfolio.
- 2. Liquidity: The investment portfolio will remain sufficiently liquid to enable the Watermaster to meet all operating requirements which might be reasonably anticipated.
- 3. Return on Investments: The investment portfolio shall be designed with the objective of attaining a market rate of return throughout budgetary and economic cycles, taking into account the investment risk constraints and the cash flow characteristics of the portfolio.

5.0 DELEGATION OF AUTHORITY

Authority to manage the investment program is derived from the Judgment Paragraph 23, and from California Government Code 53600, et seq. Management responsibility for the investment program is hereby delegated to the Advisory Committee, who with the GM shall establish written procedures for the operation of the investment program consistent with this investment policy. Procedures should include references to: safekeeping, repurchase agreements, wire transfer agreements, collateral/depository agreements and banking service contracts, as appropriate. Such procedures shall include explicit delegation of authority to persons responsible for investment transactions, such as the Chief Financial Officer. No person may engage in an investment transaction except as provided under the terms of this policy and pursuant to Watermaster rules and regulations 2.16, derived from the Judgment, Paragraph 23. The Board shall be responsible for all transactions undertaken and shall establish a system of controls to regulate the activities of subordinate officials. Under the provisions of California Government Code 53600.3, the GM is a trustee and a fiduciary subject to the prudent investor standard.

6.0 ETHICS AND CONFLICTS OF INTEREST

Officers and employees involved in the investment process shall refrain from personal business activity that could conflict with the proper execution of the investment program, or which could impair their ability to make impartial investment decisions.

7.0 AUTHORIZED AND SUITABLE INVESTMENTS

The Watermaster is empowered by California Government Code 53601 et seq. to invest in the following:

- 1. Negotiable certificates of deposit issued by a nationally or state-chartered bank, a savings association or a federal association (as defined by Section 5102 of the Financial Code), or by a state-licensed branch of a foreign bank. Purchases of negotiable certificates of deposit may not exceed \$500,000 in any one Bank at a time.
- 2. Local Agency Investment Fund (LAIF) in Sacramento, CA.
- 3. Investment Trust of California (CalTRUST).

Such investments shall be limited to securities that at the time of the investment have a term remaining to maturity of five years or less, or as provided above.

8.0 <u>COLLATERALIZATION</u>

All certificates of deposit must be collateralized. Collateral must be held by a third party trustee and valued on a monthly basis.

9.0 DIVERSIFICATION

The Watermaster will diversify its investments by security type and institution. Assets shall be diversified to eliminate the risk of loss resulting from over concentration of assets in a specific maturity, a specific issuer or a specific class of securities.

10.0 REPORTING

The Watermaster Chief Financial Officer shall prepare Monthly Investment Reports which reflect investment transactions for review by the Pool Committees and the Advisory Committee prior to presentation to the Watermaster Board at their next regularly scheduled meeting.

Following formats used in prior years, said Investment Report will reflect the following information.

- a. Funds held in each Bank at the beginning and ending of the reporting period; and
- b. Investments deposited and/or redeemed by type and by Bank (including interest rates, days invested and maturity yield rates) during the reporting period; and
- c. Investments outstanding at the close of the reporting period (including interest rates, days invested and maturity date); and
- d. Elements effecting the change in Watermaster's cash position; and
- e. A statement signed by the Chief Financial Officer as to the ability of the cash on hand to meet foreseen expenditures during the next six months.

11.0 INVESTMENT POLICY ADOPTION

The Investment Policy shall be adopted by resolution of the Watermaster on an annual basis. The Policy Statement will be reviewed by each Pool Committee. Should any Pool Committee recommend revisions to the Policy Statement, it shall be amended prior to presentation to the Advisory Committee for their review and comment. If necessary the Policy Statement will be further amended to reflect the comments of the Advisory Committee. The final Policy Statement will then be presented to the Watermaster Board for adoption at the next regularly scheduled meeting.

RESOLUTION 2015-01

RESOLUTION OF THE CHINO BASIN WATERMASTER, SAN BERNARDINO COUNTY, CALIFORNIA, ESTABLISHING A WATERMASTER INVESTMENT POLICY

WHEREAS, the normal and prudent operation of the Watermaster's daily business generates cash balances, operating and fund reserves; and

WHEREAS, the cash management system is designed to accurately monitor and forecast expenditures and revenues on behalf of Watermaster, thus enabling the Watermaster to invest funds to the fullest extent possible; and

WHEREAS, the cash funds are to be placed in investments authorized for public agencies of the State of California (Judgment Paragraph 23); and

WHEREAS, Watermaster deems it to be in the best interests of the parties to the Judgment to delegate the authority to invest and reinvest the funds of Watermaster to the Watermaster General Manager subject to the provisions of its Investment Policy and the ongoing review and control of Watermaster and the Watermaster Advisory Committee.

WHEREAS, it is the Watermaster's policy to annually review, update, and adopt an investment policy;

NOW, THEREFORE, BE IT RESOLVED, by the Chino Basin Watermaster that:

- Section 1. The authority to invest and reinvest funds of Watermaster is hereby delegated to the Watermaster General Manager (and his/her designees) subject to the provisions of said Investment Policy and the ongoing review and control of Watermaster and the Watermaster Advisory Committee.
- Section 2. This resolution shall take effect from and after its date of adoption and Resolution 2014-01 is rescinded in its entirety.

ADOPTED by the Watermaster Board on this 22nd day of January 2015.

APPR	OVED:	
Ву:	Chair, Watermaster Board	
ATTE	ST:	
Ву:	Board Secretary/Treasurer Chino Basin Watermaster	

STATE OF CA	LIFORNIA)	
COUNTY OF S	AN BERNARDINO) ss)	
I, the foregoing I Watermaster B	Resolution being No. oard by the following v	2015-01, was adopted a	Vatermaster, DO HEREBY CERTIFY that t a regular meeting of the Chino Basin
AYES:	9		
NOES:	0		
ABSENT:	0		
ABSTAIN:	0		
		٠	CHINO BASIN WATERMASTER
			Watermaster Secretary
			•
Date:			

- II. CONSENT CALENDAR (App & Ag Pool)
 D. LOCAL AGENCY INVESTMENT FUND
- II. <u>BUSINESS ITEMS ROUTINE</u> (Non-Ag Pool)
 D. LOCAL AGENCY INVESTMENT FUND

RESOLUTION 2015-02 OF CHINO BASIN WATERMASTER

9641 San Bernardino Road, Rancho Cucamonga, CA 91730 PHONE: 909-484-3888

AUTHORIZING INVESTMENT OF MONIES IN THE LOCAL AGENCY INVESTMENT FUND

WHEREAS, Pursuant to Chapter 730 of the statutes of 1976 Section 16429.1 was added to the California Government Code to create a Local Agency Investment Fund in the State Treasury for the deposit of money of a local agency for purposes of investment by the State Treasurer; and

WHEREAS, the Chino Basin Watermaster was appointed on January 27, 1978, under San Bernardino Superior Court Case No. WCV51010 (formerly Case No. SCV164327) entitled <u>Chino Basin Municipal Water District</u> V. <u>City of Chino, et al.</u>, with powers to authorize the investment or deposit of surplus funds pursuant to the California Government Code, Section 53600; and

WHEREAS, upon filing of an appropriate resolution, local agencies are permitted to remit money to the State Treasurer for deposit in the fund for the purpose of investment; and pursuant to Section 16429.3 of said Government Code, such monies are not subject to impoundment of seizure by any state official or state agency.

NOW THEREFORE, BE IT RESOLVED, that the <u>Board of Directors</u> does hereby authorize the deposit and withdrawal of Chino Basin Watermaster monies in the Local Agency Investment Fund in the State Treasury in accordance with the provisions of Section 16429.1 of the Government Code for the purpose of investment as stated therein, and verification by the State Treasurer's Office of all banking information provided in that record.

BE IT FURTHER RESOLVED, that the following Chino Basin Watermaster officers and designated employees or their successors in office/position shall be authorized to order the deposit or withdrawal of monies in the Local Agency Investment Fund.

Insert Name Here	Board Chair	
(NAME)	(TITLE)	(SIGNATURE)
Insert Name Here	Board Vice-Chair	
(NAME)	(TITLE)	(SIGNATURE)
Insert Name Here	Board Secretary/Treasurer	
(NAME)	(TITLE)	(SIGNATURE)
Peter Kavounas	General Manager/Secretary	
(NAME)	(TITLE)	(SIGNATURE)
Danielle D. Maurizio	Assistant General Manager	
(NAME)	(TITLE)	(SIGNATURE)
Joseph S. Joswiak	Chief Financial Officer	
(NAME)	(TITLE)	(SIGNATURE)

APPROVE	D:	
By: Cha	air, Watermaster Board	
ATTEST:		
By: Boa Chi	ard Secretary/Treasurer no Basín Watermaster	
	CALIFORNIA OF SAN BERNARDINO) ss)
I, _ foregoing R by the follow	, Sec esolution being No. 2015 ving vote:	cretary of the Chino Basin Watermaster, DO HEREBY CERTIFY that the i-02, was adopted at a regular meeting of the Chino Basin Watermaster Board
AYES:	9	
NOES:	0	
ABSENT:	0	
ABSTAIN:	0	
		CHINO BASIN WATERMASTER
		Watermaster Secretary
Date:		

ADOPTED by the Watermaster Board on this 22nd day of January 2015

III. <u>Business Items</u>

A. NOTICE OF OVERLYING (NON-AGRICULTURAL) POOL AVAILABLE WATER PER JUDGMENT EXHIBIT "G"



9641 San Bernardino Road, Rancho Cucamonga, Ca 91730 Tel: 909.484.3888 Fax: 909.484.3890 www.cbwm.org

PETER KAVOUNAS, P.E. General Manager

STAFF REPORT

DATE:

January 8, 2015

TO:

Pool Committee Members

SUBJECT:

Notice of Available Overlying (Non-Ag) Pool Water per Restated Judgment Exhibit "G"

SUMMARY

<u>Issue:</u> Pursuant to the Restated Judgment, Exhibit "G," by December 31st of each year, the members of the Overlying (Non-Agricultural) Pool shall notify Watermaster of the amount of water each Party shall make available in its individual discretion for purchase by the Appropriators. Watermaster is required to provide a Notice of Availability of each Appropriator's pro-rata share of such water by January 31st of each year.

Recommendation: No action required, this item is for information only

Financial Impact: There is no financial impact as a result of this notice.

Future Consideration

Appropriative Pool: January 8, 2015 No action required, this is an informational item Non-Agricultural Pool: January 8, 2015 No action required, this is an informational item Agricultural Pool: January 8, 2015 No action required, this is an informational item Advisory Committee: January 15, 2015 No action required, this is an informational item Watermaster Board: January 22, 2015 No action required, this is an informational item

ACTIONS:

Date - Appropriative Pool -

Date - Non-Agricultural Pool -

Date - Agricultural Pool -

Date - Advisory Committee -

Date - Watermaster Board -

BACKGROUND

Pursuant to the Restated Judgment, Exhibit "G," by December 31st of each year, the members of the Overlying (Non-Agricultural) Pool shall notify Watermaster of the amount of water each Party shall make available in its individual discretion for purchase by the Appropriators.

Watermaster is required to provide a Notice of Availability of each Appropriator's pro-rata share of such water by January 31st of each year. The Notice of Availability attached to this staff report (Attachment 1) fulfills Watermaster's obligation.

DISCUSSION

Each Appropriative Pool member's pro-rata share of the available supply is based on each Producer's combined total share of Operating Safe Yield and the previous year's actual Production by each party. If any member of the Appropriative Pool fails to irrevocably commit to its allocated share by March 1st of each year, its share of the Overlying (Non-Agricultural) Pool water will be made available to all other members of the Appropriative Pool according to the same proportions.

Restated Judgment, Exhibit "G," Paragraph 9(d) provides that Watermaster will purchase the surplus water made available by the members of the Overlying (Non-Agricultural) Pool water on behalf of the members of the Appropriative Pool, at a rate of 92% of the then-prevailing Metropolitan Water District of Southern California ("MWD") Replenishment Rate. According to Watermaster's past practices, the MWD Replenishment Rate utilized is that applicable for the calendar year in which Watermaster's purchase takes place.

Watermaster and the members of the Appropriative and Overlying (Non-Agricultural) Pools are aware that the MWD will not publish a Replenishment Rate for 2015. In the absence of a Replenishment Rate for 2015, Watermaster, the Overlying (Non-Agricultural) Pool, and the Appropriative Pool have agreed that the temporary substitution of a rate of 86% of MWD's 2015 Tier 1 Untreated Rate for the rate of 92% of its Replenishment Rate for Physical Solution Transfers during Fiscal Year 2014/15 would be appropriate. On November 3, 2014, based on the approval of each of the Pool Committees, the Advisory Committee, and the Watermaster Board, Watermaster Legal Counsel moved the Court to approve the temporary rate substitution for 2015 Physical Solution Transfers. The temporary rate substitution was approved by the Court on December 12, 2014. The Court's approval of a substitute rate under Paragraph 9(d) of Exhibit "G" temporarily allows transfers to proceed without further issue, allowing the parties to discuss a long-term solution in the event that the MWD does not publish Replenishment Rates in the future.

The 2015 MWD Tier 1 Untreated Rate is \$582 per acre-foot and therefore the rate for 2015 Physical Solution Transfers will be \$500.52 per acre-foot.

On December 15, 2014, Auto Club Speedway notified Watermaster of the availability of 1,000 acre-feet of water for purchase (Attachment 2). On December 24, 2014, NRG California South LP notified Watermaster of the availability of 1,000 acre-feet of water for purchase (Attachment 3). On December 30, 2014, Aqua Capital Management notified Watermaster of the availability of 300 acre-feet of water for purchase (Attachment 4). Therefore, a total of 2,300 acre-feet of water is available for purchase by the Appropriators.

The attached Notice of Availability includes a table that allocates the amount of water available to each Appropriator and the associated cost. Appropriators have until March 1, 2015 to notify Watermaster if they are each interested in purchasing their allocation of the available water. Should some members of the Appropriative Pool not be interested in purchasing their share of the available water, that volume of water would be available for purchase by other Appropriators on a prorated basis. To facilitate such a redistribution Appropriators are also being asked to indicate, also by March 1, 2015, the maximum amount of water they are interested in purchasing.

ATTACHMENTS

- 1. Notice of Availability

- Auto Club Speedway letter dated December 15, 2014
 NRG California South LP letter dated December 24, 2014
 Aqua Capital Management LP letter dated December 30, 2014

THIS PAGE

HAS
INTENTIONALLY
BEEN LEFT
BLANK
FOR PAGINATION



9641 San Bernardino Road, Rancho Cucamonga, Ca 91730 Tel: 909.484.3888 Fax: 909.484.3890 www.cbwm.org

PETER KAVOUNAS, P.E. General Manager

NOTICE OF AVAILABILITY

January 8, 2015

Pursuant to the Restated Judgment, Exhibit "G," by December 31st of each year, the members of the Overlying (Non-Agricultural) Pool shall notify Watermaster of the amount of water each member shall make available in their individual discretion for purchase by the Appropriators.

On December 15, 2014, Auto Club Speedway notified Watermaster of the availability of 1,000 acre-feet of water for purchase. On December 24, 2014, NRG California South LP notified Watermaster of the availability of 1,000 acre-feet of water for purchase. On December 30, 2014, Aqua Capital Management LP notified Watermaster of the availability of 300 acre-feet of water for purchase. Therefore, a total of 2,300 acre-feet of water is available for purchase by the Appropriators in 2015. The purchase price is \$500.52 per acre-foot, which is a court-approved temporary substitution rate of 86% of MWD's 2015 Tier 1 Untreated Rate for the rate of 92% of its Replenishment Rate. (The MWD 2015 Tier 1 Untreated Rate is \$582.) This is the amount of water available for purchase and the applicable rate in 2015 under Exhibit "G."

The table on the following page allocates the amount of water available to each Appropriator, should each Appropriator want to purchase its share of the water. Appropriators have until <u>March 1, 2015</u> to notify Watermaster if they are each interested in purchasing their allocation of the water.

P 1 1 4

Potential Allocation for the Purchase of the January 2015 Non-Ag Pool Stored Water

The Restated Judgment, Exhibit "G" states:

- 9(a) By December 31 of each year, the members of the Overlying (Non-Agricultural) Pool shall notify Watermaster of the amount of water each member shall make available in their individual discretion for purchase by the Appropriators. By January 31 of each year, Watermaster shall provide a Notice of Availability of each Appropriator's pro-rata share of such water;
- 9(b) Except as they may be limited by paragraph 9(e) below, each member of the Appropriative Pool will have, in their discretion, a right to purchase its pro-rata share of the supply made available from the Overlying (Non-Agricultural) Pool at the price established in 9(d) below. Each Appropriative Pool member's pro-rata share of the available supply will be based on each Producer's combined total share of Operating Safe Yield and the previous year's actual Production by each party;
- 9(c) If any member of the Appropriative Pool fails to irrevocably commit to their allocated share by March 1 of each year, its share of the Overlying (Non-Agricultural) Pool water will be made available to all other members of the Appropriative Pool according to the same proportions as described in 9(b) above and at the price established in Paragraph 9(d) below. Each member of the Appropriative Pool shall complete its payment for its share of water made available by June 30 of each year.

	Party	Assigned Share of Operating Safe Yield	2013-2014 Actual Production	2013-2014 Production & Exchanges	"Averaged" Production & Exchanges	2,300 Based on Operating Safe Yield	2,300 Based on Averaged Prod & Exch	2,300 50% OSY & 50% Averaged Prod & Exch	E:	Cost for ach Party's Allocation \$500.52 /AF
Arrow	head Mtn Spring Water Co	_	379.111	379.111	379.111	_	8.705	4,353	s	2,178,55
9	Hills, City Of	2,111,422	7,224,004	7,224.004	7,224,004	88.563	165.877	127.220		63,676,31
	o, City Of	4,033.857	.,22	. 1000 1100	-	169.199	-	84,600	1 '	42,343.80
U	monga Valley Water District	3,619.454	16,121.550	16,121.550	16,121.550	151.817	370.183	261.000		130,635.72
∸ lDesal	Iter Authority		1-,1-11	,,,,,,,,,,,,,,,,,,,,,,,,,,,,,,,,,,,,,,,	-	-	_		s	_
_ 1	ana Union Water Company	6,391.736	_	_	-	268.100		134.050	\$	67,094.69
8	ana Water Company	1.000	15,377.579	15,377.579	15,377.579	0.042	353.100	176.571	\$	88,377.24
Fonta	ana, City Of	_		, m		-]	_	_	\$	-
Golde	en State Water Company	411.476	736.362	736.362	736,362	17.259	16.908	17.084	\$	8,550.78
Jurup	a Community Services District	2,061.118	18,018.347	18,018.347	18,018.347	86.453	413.737	250.095	\$	125,177.59
Maryg	gold Mutual Water Company	655.317	1,314.734	1,314.734	1,314.734	27.487	30.189	28.838	\$	14,434.00
Monte	e Vista Irrigation Company	676.759	-	-	-	28.387	-	14.193	\$	7,104.01
Monte	e Vista Water District	4,823.954	6,998.745	6,998.745	6,998.745	202.340	160.705	181.522	\$	90,855.58
Niaga	ara Bottling, LLC	-	1,342.588	1,342.588	1,342.588	-	30.828	15.414	\$	7,715.14
Nicho	Dison Trust	4.000	, -	· -	, -	0.168	_	0.084	\$	41,99
Norce	o, City Of	201.545	-	-	-	8.454	-	4.227	\$	2,115.64
Ontar	rio, City Of	11,373.816	15,697.045	15,697.045	15,697.045	477.072	360.435	418.754	\$	209,594.63
Pomo	ona, City Of	11,215.852	12,909.293	12,909.293	12,909.293	470.446	296.423	383.435	\$	191,916.75
San A	Antonio Water Company	1,506.888	1,159.242	1,159.242	1,159.242	63.206	26.618	44.912	\$	22,479.50
San E	Bernardino County Shtg Prk	-	16.390	16.390	16.390	-	0.376	0.188	\$	94.18
Santa	a Ana River Water Company	1,301.374	48.515	48.515	48.515	54.586	1.114	27.850	\$	13,939.44
Uplar	nd, City Of	2,852.401	2,822.046	2,822.046	2,822.046	119.643	64.800	92.222	\$	46,158.73
West	End Consolidated Water Company	947.714	-	-		39.752	=	19.876	\$	9,948.25
West	Valley Water District	644.317	had.	-	-	27.026	-	13.513	\$	6,763.46
	Total	54,834.000	100,165.551	100,165.551	100,165.551	2,300.000	2,300.000	2,300.000	\$	1,151,196.00

NOTE: This is the same methodology used for the Years 1 through 5 purchase of the Non-Ag Pool Peace II Agreement storage water.



December 15, 2014

Chino Basin Watermaster Attn: Peter Kavounas 9641 San Bernardino Road Rancho Cucamonga, CA 91730

RE: Notice of Availability - Judgment Exhibit G

Dear Mr. Kavounas:

As required by Exhibit G – Paragraph 9, this letter serves as notice that for this year Auto Club Speedway makes available for purchase one-thousand (1,000) acre feet of water held in storage at a purchase price of \$500.52/AF (\$582.00 x 86%).

Please contact my office with any questions.

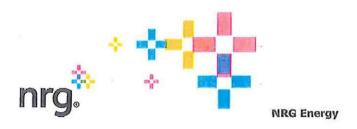
Regards,

Brian Geye

Senior Director, Operations

THIS PAGE

HAS
INTENTIONALLY
BEEN LEFT
BLANK
FOR PAGINATION



NRG Energy NRG California South LP Etiwanda Generating Station 8996 Etiwanda Ave. Rancho Cucamonga, CA 91739

December 24, 2014

Mr. Peter Kavounas General Manager Chino Basin Watermaster 9641 San Bernardino Road Rancho Cucamonga, CA 91730 RECEIVED

JAN 0 2 705

CHINO BASIN WATERMASTER

Subject: Sale of a Portion of NRG California South LP Water Held in Local Storage

Dear Mr. Kavounas:

The purpose of this letter is to provide notice that NRG California South LP (NRG) elects to sell 1,000 (one thousand) acre feet of water held in local storage. According to the "Pool 2 Local Storage Account Summary" provided in the Watermaster's 2014-2015 Assessment Package, NRG California South has a balance of 3094.103 acre feet as of July 1, 2014.

We understand that notification of NRG's intent to sell water in 2015 is due by December 31, 2014. We further understand that members of the Appropriative Pool (AP) have until March 1, 2015 to declare interest in the purchase of surplus water, and that for fiscal year 2014/15, the rate agreed upon by the parties is 86% of MWD's 2015 Tier 1 Untreated Rate or \$500.52 per acre-foot. Finally, we understand that if members of the AP indicate sufficient interest in the water offered for sale, then NRG will receive payment of approximately \$500,520 in July 2015.

Please confirm receipt of this letter and let us know if you have any questions.

Richard Darnell

Operations Manager

Richard Dames

Etiwanda Generating Station

THIS PAGE

HAS
INTENTIONALLY
BEEN LEFT
BLANK
FOR PAGINATION



AQUA CAPITAL MANAGEMENT LP 444 Regency Parkway Drive, Suite 300 Omaha, NE 68114

December 30, 2014

Chino Basin Watermaster Attn: Mr. Peter Kavounas 9641 San Bernardino Road Rancho Cucamonga, CA 91730

RE: Notice of Availability - Judgment Exhibit G

Dear Mr. Kavounas,

As required by Exhibit G – Paragraph 9, this letter serves as notice that for this year Aqua Capital Management LP makes available for purchase in 2015, three hundred (300) acre feet of Annual Production Right for 2014-2015 at a purchase price of \$500.52/AF (\$582 MWD Tier Untreated x86%).

Please contact me with any questions.

Regards,

David Penrice

Chief Executive Officer

cc: Danni Maurizio

THIS PAGE

HAS
INTENTIONALLY
BEEN LEFT
BLANK
FOR PAGINATION

V. INFORMATION

 Annual Filing of Notice of Intent Regarding the Determination of Operating Safe Yield

NOTICE OF INTENT

Watermaster's "Notice of Intent" to Change the Operating Safe Yield of the Chino Groundwater Basin

PLEASE TAKE NOTICE that on this 22nd day of January 2015, the Chino Basin Watermaster hereby adopts this "Notice of Intent" to change the Operating Safe Yield of the Chino Groundwater Basin pursuant to the Judgment entered in Chino Basin Municipal Water District v. City of Chino, et al., San Bernardino Superior Court, Case No. RCV 51010 (formerly Case No. 164327) as Restated (Exhibit "I", Paragraph 3.(b), Page 73).

Approved by:
CHINO BASIN WATERMASTER BOARD OF DIRECTORS CHAIR
Signature:
Attest:
CHINO BASIN WATERMASTER BOARD OF DIRECTORS SECRETARY/TREASURER
Signature:

THIS PAGE

HAS
INTENTIONALLY
BEEN LEFT
BLANK
FOR PAGINATION

V. <u>INFORMATION</u>

2. Cash Disbursements for December 2014

CHINO BASIN WATERMASTER Cash Disbursements For The Month of December 2014

	Туре	Date	Num	Name	Memo	Account	Paid Amount
	Bill Pmt -Check	12/02/2014	18246	STANDARD INSURANCE CO.	Policy # 00-649299-0009	1012 · Bank of America Gen'l Ckg	
	Bill	12/01/2014	006492990009		Policy # 00-649299-0009	60191 · Life & Disab.Ins Benefits	561.21
TOTA	L					•	561.21
	Bill Pmt -Check	12/02/2014	18247	STATE COMPENSATION INSURANCE FUND	1970970-14	1012 · Bank of America Gen'l Ckg	
	Bill	12/01/2014	1970970-14		Premium on account 11/26/14-12/26/14	60183 · Worker's Comp Insurance	724.75
TOTA	Ĺ.,					•	724.75
	Bill Pmt -Check	12/02/2014	18248	UNITED HEALTHCARE	0036251710	1012 · Bank of America Gen'l Ckg	
	Bill	11/24/2014	0036251701		Dental Insurance - December 2014	60182.2 · Dental & Vision Ins	726.83
TOTA	L					•	726.83
	Dill bert Obert	40/00/0044	40040	MAIL DEDMITTLE EN (DOMMENTAL INC		4042 - Route of America Coull Clea	
P123	Bill Pmt -Check	12/02/2014	18249	WILDERMUTH ENVIRONMENTAL INC	2014336	1012 · Bank of America Gen'l Ckg 6906.31 · OBMP-Pool, Adv. Board Mtgs	6,317.86
	Bill Bill	10/31/2014	2014336		2014337	6906.74 · OBMP-Mat'l Phy. Injury Requests	11,515.00
	Bill	10/31/2014	2014337		2014337	6906.74 * OBMP-Data ReqCBWM Staff	5,079.75
	Bill	10/31/2014 10/31/2014	2014338 2014339		2014339	6906.71 OBMP-Data ReqOBWM Staff	1,358.00
	Bill	10/31/2014	2014339		2014339	6906 · OBMP Engineering Services	2,937.00
	Bill	10/31/2014	2014340		2014341	6906.1 · OBMP-Watermaster Model Update	8,528.00
	Bill	10/31/2014	2014341		2014342	6906.73 · OBMP-Safe Yield Recalculation	8,419.75
	Bill	10/31/2014	2014343		2014343	6906.21 · State of the Basin Report	12,394.75
	Bill	10/31/2014	2014344		2014344	7103.3 · Grdwtr Qual-Engineering	1.988.75
	Bill	10/31/2014	2014345		2014345	7104.3 · Grdwtr Level-Engineering	15,953.45
	Bill	10/31/2014	2014346		2014346	7107.61 · Grd Level-Chino Hills ASR	2,021.25
	Bill	10/31/2014	2014347		2014347	7107.2 · Grd Level-Engineering	11,251.84
	DIII	10/31/2014	2014347		Michael C. Carpenter	7107.6 - Grd Level-Contract Svcs	5,543.82
					Western Gunn Hydrology, LLC	7107.6 · Grd Level-Contract Svcs	6,183.47
	Bill	10/31/2014	2014348		2014348	7108.3 · Hydraulic Control-Engineering	396.25
	Bill	10/31/2014	2014349		2014349	7108.3 · Hydraulic Control-Engineering	896.50
	Bill	10/31/2014	2014349 2014350		2014350	7108.7 · Hydraulic Control - Prado Basin	12,541.45
	Bill	10/31/2014	2014350		2014351	7202.2 · Engineering Svc	6,965.39
	Bill	10/31/2014	2014351		2014352	7202.3 · Comp Recharge-Implementation	625.00
	Bill	10/31/2014	2014353		2014353	7402 · PE4-Engineering	19,547.69
	Bill	10/31/2014	2014353		2014354	7502 · PE6&7-Engineering	2,201.25
TOTA		10/3 (/2014	2014334		2019004	7002 Loan Engineering	142,666.22
	0- 11	401001004	10/00/00 1	B	Deventi Toyon fay 44/00/44 40/00/44	4042 . Book of America Conflictor	
	General Journal	12/06/2014	12/06/2014	Payroll and Taxes for 11/23/14-12/06/14	Payroll and Taxes for 11/23/14-12/06/14	1012 - Bank of America Gen'l Ckg	21,949,58
					Direct Deposits for 11/23/14-12/06/14	1012 · Bank of America Gen'l Ckg 1012 · Bank of America Gen'l Ckg	21,949.56 125.76
					Employee Garnishments for 11/23/14-12/06/14	1012 - Dank of America Gent Ckg	(20.10

	Туре	Date	Num	Name	Memo	Account	Paid Amount
					Payroll Taxes for 11/23/14-12/06/14	1012 · Bank of America Gen'l Ckg	7,303.31
					Payroll Checks for 11/23/14-12/06/14	1014 · Bank of America P/R Ckg	1,192.93
				ICMA-RC	457 Employee Deductions for 11/23/14-12/06/14	1012 · Bank of America Gen'l Ckg	3,263.50
				ICMA-RC	401(a) Employee Deductions for 11/23/14-12/06/14	1012 - Bank of America Gen'l Ckg	1,093.36
TOTAL	-						34,928.44
	Bill Pmt -Check	12/08/2014	18250	APPLIED COMPUTER TECHNOLOGIES	2546	1012 · Bank of America Gen'l Ckg	
	Bill	11/30/2014	2546	• • • • • • • • • • • • • • • • • • •	Database Consulting Services - November 2014	6052.2 - Applied Computer Technol	3,057.20
TOTAL							3,057,20
	-						0,007.20
	Bill Pmt -Check	12/08/2014	18251	ARROWHEAD MOUNTAIN SPRING WATER	0023230253	1012 · Bank of America Gen'l Ckg	
	Bill	11/24/2014	0023230253		Office Water Bottle - November 2014	6031.7 · Other Office Supplies	68.89
TOTAL	-						68.89
	Bill Pmt -Check	12/08/2014	18252	BOWCOCK, ROBERT		1012 · Bank of America Gen'l Ckg	
	Bill	11/20/2014	11/20 Advisory Comm		11/20/14 Advisory Committee Meeting	6311 · Board Member Compensation	125.00
	Bill	11/25/2014	11/25 Board Mtg		11/25/14 Board Meeting	6311 · Board Member Compensation	125,00
TOTAL	_		•			,	250,00
T OI AL							
24	Bill Pmt -Check	12/08/2014	18253	CHEF DAVE'S CAFE & CATERING	5189	1012 - Bank of America Gen'l Ckg	
-	Bill	11/25/2014	5189		Lunch for 11/25/14 Board Meeting	6312 · Meeting Expenses	791.00
TOTAL	_						791.00
	Bill Pmt -Check	12/08/2014	18254	COMPUTER NETWORK	91419	1012 · Bank of America Gen'l Ckg	
	Bill	11/26/2014	91419		Replacement Hard Drives	6055 · Computer Hardware	320.76
TOTAL	han						320.76
	Bill Pmt -Check	12/08/2014	18255	CRAIG, ROBERT		1012 · Bank of America Gen'l Ckg	
	Bill	11/04/2014	11/04 Quarterly Mtg	,	11/04/14 Board Officers/Chairs Quarterly Meeting	6311 · Board Member Compensation	125.00
	Bill	11/13/2014	11/13 Appro Pool Mtg		11/13/14 Appropriative Pool Meeting	6311 · Board Member Compensation	125.00
	Bill	11/20/2014	11/20 Joint Recharge		11/20/14 Joint Recharge Improv. Projects Meeting	6311 · Board Member Compensation	125.00
	Bill	11/21/2014	11/21 Conf Call		11/21/14 Conference call re WM Board Meeting	6311 · Board Member Compensation	125.00
	Bill	11/25/2014	11/25 Personnel Comm		11/2514 Personnel Committee Meeting	6311 Board Member Compensation	125.00
TOTA	L				•		625.00
	Bill Pmt -Check	12/08/2014	18256	DIRECTV	019447404	1012 · Bank of America Gen'l Ckg	
	Bill	11/30/2014	019447404		11/19/14 - 12/18/14	6031.7 · Other Office Supplies	105.98
TOTAL	L						105.98
	Bill Pmt -Check	12/08/2014	18257	DURRINGTON, GLEN	Ag Pool Member Compensation	1012 · Bank of America Gen'i Ckg	

	Туре	Date	Num	Name	Memo	Account	Paid Amount
	Bill	11/13/2014	11/13 Ag Pool Mtg		11/13/14 Ag Pool Meeting	8411 · Compensation	25.00
					Ag Pool Member Compensation	8470 · Ag Meeting Attend -Special	100.00
TOTAL							125.00
	Bill Pmt -Check	12/08/2014	18258	ELIE, STEVEN		1012 · Bank of America Gen'l Ckg	
	Bill	11/04/2014	11/04 Officers Mtg		11/04/14 Board Officers/Chairs Quarterly Meeting	6311 · Board Member Compensation	125.00
	Bill	11/21/2014	11/21 Conf Call		11/21/14 Conference Call re WM Board Meeting	6311 - Board Member Compensation	125.00
	Bill	11/25/2014	11/25 Personnel Comm		11/25/14 Personnel Committee Meeting	6311 · Board Member Compensation	125.00
TOTAL							375.00
	Bill Pmt -Check	12/08/2014	18259	FEENSTRA, BOB		1012 · Bank of America Gen'l Ckg	
	Bill	11/04/2014	11/04 Chairs Mtg	,	11/04/14 Board Officers/Chairs Quarterly Meeting	8470 · Ag Meeting Attend -Special	125.00
	Bill	11/13/2014	11/13 Appro Pool Mtg		11/13/14 Appropriative Pool Meeting	8470 - Ag Meeting Attend Special	125,00
	Bill	11/13/2014	11/13 Non Ag Pool		11/13/14 Non-Ag Pool Meeting	8470 - Ag Meeting Attend -Special	125.00
	Bill	11/13/2014	11/13 Ag Pool Mtg		11/13/14 Ag Pool Meeting	8470 · Ag Meeting Attend -Special	125.00
	Bill	11/20/2014	11/20 Advisory Comm		11/20/14 Advisory Committee Meeting	8470 - Ag Meeting Attend -Special	125.00
	Bill	11/24/2014	11/24 Land Use Conv		11/24/14 Land Use Conversion Meeting	8470 · Ag Meeting Attend -Special	125.00
	Bill	11/25/2014	11/25 Personnel Comm		11/25/14 Personnel Committee Meeting	8470 · Ag Meeting Attend -Special	125.00
P 1	Bill	11/25/2014	11/25 Board Meeting		11/25/14 Board Meeting	8470 · Ag Meeting Attend -Special	125.00
AL	-				•		1,000.00
	Bill Pmt -Check	12/08/2014	18260	GALLEANO, DON	BOARD MEMBER COMPENSATION	1012 · Bank of America Gen'l Ckg	
	Bill	11/25/2014	11/25/14		11/25/14 Board Meeting	6311 - Board Member Compensation	125.00
TOTAL	-				, and the second	·	125.00
	Bill Pmt -Check	12/08/2014	18261	GREAT AMERICA LEASING CORP.	16139517	1012 · Bank of America Gen'l Ckg	
	Bill	11/24/2014	16139517	GREAT AMERICA LEASING CORP.	Invoice	6043.1 · Ricoh Lease Fee	3,252.70
TOTAL		1724/2014	10139317		mvoice	0040.1 RIGHT Lease Fee	3,252.70
TOTAL	-						3,232.70
	Bill Pmt -Check	12/08/2014	18262	HALL, PETE*		1012 · Bank of America Gen'l Ckg	
	Bill	11/13/2014	11/13 Appro Pool Mtg		11/13/14 Appropriative Pool Meeting	8470 - Ag Meeting Attend Special	125,00
	Bill	11/13/2014	11/13 Non Ag Mtg		11/13/14 Non-Ag Pool Meeting	8470 · Ag Meeting Attend -Special	125.00
	Bill	11/13/2014	11/13 Ag Pool Mtg		11/13/14 Ag Pool Meeting	8470 · Ag Meeting Attend -Special	125.00
	Bill	11/20/2014	11/20 Joint Recharge		11/20/14 Joint Recharge Imrov. Projects Meeting	8470 · Ag Meeting Attend -Special	125.00
	Bill	11/20/2014	11/20 Advisory Comm		11/20/14 Advisory Committee Meeting	8470 · Ag Meeting Attend -Special	125,00
TOTAL	-						625.00
	Bill Pmt -Check	12/08/2014	18263	HUITSING, JOHN	Ag Pool Member Compensation	1012 · Bank of America Gen'l Ckg	
	Bill	11/13/2014	11/13 Ag Pool Mtg		11/13/14 Ag Pool Meeting	8411 · Compensation	25.00
					Ag Pool Member Compensation	8470 · Ag Meeting Attend -Special	100.00

	Туре	Date	Num	Name	Memo	Account	Paid Amount
TOTA							125.00
	Bill Pmt -Check Bill	12/08/2014	18264	KOOPMAN, GENE	11/13/14 Ag Pool Meeting	1012 · Bank of America Gen'l Ckg 8470 · Ag Meeting Attend -Special	125.00
	Bill	11/13/2014 11/24/2014	11/13 Ag Pool Mtg 11/24 Land Use Conv		11/24/14 Land Use Conversion Meeting	8470 · Ag Meeting Attend -Special	125.00
TOTA		11/24/2014	11/24 Early Ose Conv		1 172-174 Early Ose Osiwersion Meeting	9474 Ag Mooting Attend -apoolar	250.00
IOIA	L						230.00
	Bill Pmt -Check	12/08/2014	18265	кини, вов		1012 · Bank of America Gen'i Ckg	
	Bill	11/13/2014	11/13 Appro Pool		11/13/14 Appropriative Pool Meeting	6311 · Board Member Compensation	125.00
	Bill	11/14/2014	11/14 Admin Mtg		11/14/14 Administrative Meeting	6311 · Board Member Compensation	125.00
	Bill	11/20/2014	11/20 Advisory Comm		11/20/14 Advisory Committee Meeting	6311 · Board Member Compensation	125.00
	Bill	11/25/2014	11/25 Board Mtg		11/25/14 Board Meeting	6311 · Board Member Compensation	125.00
TOTA	L						500.00
	Bill Pmt -Check	12/08/2014	18266	MIJAC ALARM	363273	1012 · Bank of America Gen'l Ckg	
	Bill	12/01/2014	363273		Fire monitoring 12/01/14-2/28/15	6026 · Security Services	396,00
					Opening and closing reports 12/01/14-2/28/15	6026 · Security Services	54.00
TOTA					Commercial monitoring 12/01/14-2/28/15	6026 · Security Services	147.00
TATA N	.L						597.00
6							
	Bill Pmt -Check	12/08/2014	18267	MONTE VISTA WATER DIST	Board Member Compensation	1012 · Bank of America Gen'l Ckg	
	Bill	11/25/2014	11/25 Board Mtg		11/25/14 Board Meeting	6311 · Board Member Compensation	125.00
TOTA	L						125.00
	Bill Pmt -Check	12/08/2014	18268	NAKANO, JUSTIN	Travel Expense Reimbursement	1012 - Bank of America Gen'l Ckg	
	Bill	11/25/2014		,	Travel-Nov. 17-18, 2014 GRA Conference	6191 · Conferences - General	113.79
TOTA	.1				·		113.79
1012							
	Bill Pmt -Check	12/08/2014	18269	PARK PLACE COMPUTER SOLUTIONS, INC.	493	1012 · Bank of America Gen'l Ckg	
	Bill	11/30/2014	493		IT Consulting Services - November 2014	6052.1 · Park Place Comp Solutn	2,325.00
TOTA	.L						2,325.00
	Bill Pmt -Check	12/08/2014	18270	PIERSON, JEFFREY		1012 · Bank of America Gen'l Ckg	
	Bill	11/13/2014	11/13 Ag Pool Mtg		11/13/14 Ag Pool Meeting	8470 - Ag Meeting Attend -Special	125.00
	Bill	11/20/2014	11/20 Joint Recharge		11/20/14 Joint Recharge Improv. Project Meeting	8470 · Ag Meeting Attend -Special	125.00
	Bill	11/20/2014	11/20 Advisory Comm		11/20/14 Advisory Committee Meeting	8470 · Ag Meeting Attend -Special	125.00
	Bill	11/24/2014	11/24 Land Use Conv		11/24/14 Land Use Conversion Meeting	8470 · Ag Meeting Attend -Special	125.00
	Bill	11/25/2014	11/25 Board Mtg		11/25/14 Board Meeting	8470 · Ag Meeting Attend -Special	125.00
TOTA	AL.						625.00

	Туре	Date	Num	Name	Memo	Account	Paid Amount
	Bill Pmt -Check	12/08/2014	18271	PUBLIC EMPLOYEES' RETIREMENT SYSTEM	Payor #3493	1012 · Bank of America Gen'l Ckg	**************************************
	General Journal	11/22/2014	11/22/2014	PUBLIC EMPLOYEES' RETIREMENT SYSTEM	CalPERS Retirement for 11/09/14-11/22/14	2000 · Accounts Payable	7,910.05
	General Journal	11/25/2014	11/25/2014	PUBLIC EMPLOYEES' RETIREMENT SYSTEM	CalPERS Retirement for 11/25/2014	2000 · Accounts Payable	3,543.41
TOTAL	-						11,453.46
	Bill Pmt -Check	12/08/2014	18272	RODRIGUEZ, ARNOLD		1012 · Bank of America Gen'l Ckg	
	Bill	11/04/2014	11/04 Officers Mtg	,,,,,,,,,,,,,,,,,,,,,,,,,,,,,,,,,,,,,,,	11/04/14 Board Officers/Chairs Quarterly Meeting	6311 · Board Member Compensation	125.00
	Bill	11/06/2014	11/06 Appro Pool Mtg		11/06/14 Appropriative Pool Special Meeting	6311 Board Member Compensation	125.00
	Bill	11/13/2014	11/13 Appro Pool Mtg		11/13/14 Appropriative Pool Meeting	6311 · Board Member Compensation	125.00
	Bill	11/20/2014	11/20 Advisory Comm		11/20/14 Advisory Committee Meeting	6311 · Board Member Compensation	125.00
	Bill	11/25/2014	11/25 Personnel Comm		11/25/14 Personnel Committee Meeting	6311 Board Member Compensation	125.00
TOTAL	-				-		625,00
	Bill Pmt -Check	12/08/2014	18273	STAPLES BUSINESS ADVANTAGE	8032155777	1012 · Bank of America Gen'l Ckg	
	Bill	11/24/2014	8032155777	STAPLES BUSINESS ADVANTAGE	Miscellanous office supplies	6031.7 - Other Office Supplies	172.68
	Dill	1 1/24/2014	0002100711		Toner	6031.7 • Other Office Supplies	349.91
TOTAL					Topici	out of the dupplies	522,59
IOIAL	-						322,39
Ρ1	Bill Pmt -Check	12/08/2014	18274	TRUONG, ANNA	TRAVEL EXPENSE REIMBURSEMENT	1012 - Bank of America Gen'i Ckg	
27	Bill	11/24/2014			Travel-Nov. 17-18 GRA Conference	6191 · Conferences - General	204.05
TOTAL	-						204.05
	Bill Pmt -Check	12/08/2014	18275	VANDEN HEUVEL, GEOFFREY	6311	1012 · Bank of America Gen'l Ckg	
	Bill	11/13/2014	11/13 Ag Pool Mtg	······	11/13/14 Ag Pool Meeting	6311 · Board Member Compensation	125.00
	Bill	11/14/2014	11/14 Admin Mtg		11/14/14 Administrative Meeting	6311 · Board Member Compensation	125.00
	Bill	11/24/2014	11/24 Land Use Mtg		11/24/14 Land Use Conversion Meeting	6311 · Board Member Compensation	125.00
	Bill	11/25/2014	11/25 Board Mtg		11/25/14 Board Meeting	6311 · Board Member Compensation	125.00
TOTA			7.11. 200 .1.1.711.0g			••••••••••••••••••••••••••••••••••••••	500.00
	Bill Pmt -Check	12/08/2014	18276	VANDEN HEUVEL, ROB		1012 · Bank of America Gen'l Ckg	
	Bill	11/13/2014	11/13 Ag Pool Mtg		11/13/14 Ag Pool Meeting	8411 · Compensation	25.00
					Ag Pool Member Compensation	8470 · Ag Meeting Attend -Special	100,00
	Bill	11/20/2014	11/20 Advisory Comm		11/20/14 Advisory Committee Meeting	8470 · Ag Meeting Attend -Special	125.00
ATOT	L						250,00
	Bill Pmt -Check	12/08/2014	18277	VERIZON		1012 · Bank of America Gen'l Ckg	
	Bill	11/17/2014	012519128144592510		012519128144592510	6022 · Telephone	137.99
	Bill	11/30/2014	012561121521714508		012561121521714508	7405 · PE4-Other Expense	189.17
TOTA	L						327.16

	Туре	Date	Num	Name	Nemo	Account	Paid Amount
	Bill Pmt -Check	12/08/2014	18278	VISION SERVICE PLAN	00-101789-0001	1012 · Bank of America Gen'l Ckg	
	Bill	11/30/2014	001017890001		Vision Insurance - December 2014	60182.2 · Dental & Vision Ins	112.18
TOTA	L						112.18
			•				
	Bill Pmt -Check	12/08/2014	18279	YSI INCORPORATED	584249	1012 · Bank of America Gen'l Ckg	
	Bill	11/24/2014	584249		PH Sensor part #005564	7104.9 · Grdwtr Level-Capital Equip	591.41
TOTA	L						59 1 .41
	Bill Pmt -Check	12/08/2014	18280	YUKON DISPOSAL SERVICE	08-K2 213849	1012 · Bank of America Gen'i Ckg	
	Bill	12/02/2014	08-k2 213849		Disposal service for December 2014	6024 · Building Repair & Maintenance	106.53
TOTA	L						106.53
	Bill Pmt -Check	12/08/2014	18281	DE HAAN, HENRY	Ag POOL MEMBER COMPENSATION	1012 · Bank of America Gen'l Ckg	
	Bill	11/13/2014	11/13 Ag Pool Mtg		11/13/14 Ag Pool Meeting	8411 · Compensation	125.00
TOTA	L						125.00
	Check	12/08/2014	18282	VOIDED			0.00
T o T△	L						0.00
28	Check	12/08/2014	18283	AMERON*		1012 · Bank of America Gen'i Ckg	
	Credit Memo	11/25/2014	NAG15-13		Refund of Excess Reserves-Non-Ag Pool	9997 · Refund-Excess Reserve-NonAg	15.35
TOTA	L						15.35
	Bill Pmt -Check	12/09/2014	18284	BROWNSTEIN HYATT FARBER SCHRECK		1012 · Bank of America Gen'l Ckg	
	Bill	10/31/2014	584962		584962	6078 · BHFS Legal - Miscellaneous	13,015.35
					Expenses	8375 · BHFS Legal - Appropriative Pool	96.13
					Expenses	8475 · BHFS Legal - Agricultural Pool	96.13
					Expenses	8575 · BHFS Legal - Non-Ag Pool	96.14
					Expenses	6375 · BHFS Legal - Board Meeting	776.25
					Expenses	6907.42 · Safe Yield Recalculation	225,00
	Bill	10/31/2014	584963		Alvarez-CaiPERS	6073 · BHFS Legal - Personnel Matters	12,255.07
	Bill	10/31/2014	584964		584964	6907.34 · Saпta Ana River Water Rights	1,622.25
	Bill	10/31/2014	584965		584965	6275 · BHFS Legal - Advisory Committee	1,737.42
	Bill	10/31/2014	584966		584966	6375 · BHFS Legal - Board Meeting	8,218.80
	Bill	10/31/2014	584967		584967	8375 · BHFS Legal - Appropriative Pool	1,260.00
	Bill	10/31/2014	584968		584968	8475 · BHFS Legal - Agricultural Pool	1,260.00
	Bill	10/31/2014	584969		584969	8575 · BHFS Legal - Non-Ag Pool	1,323.00
	Bill	10/31/2014	584970		584970	6071 · BHFS Legal - Court Coordination	1,449.90
	Bill	10/31/2014	584971		584971	6074 · BHFS Legal - Interagency issues	94.50
	Bill	10/31/2014	584972		584972	6077 · BHFS Legal - Party Status Maint	4,923.00

	Туре	Date	Num	Name	Memo	Account	Paid Amount
	Bill	10/31/2014	584973		584973	6907.39 · Recharge Master Plan	1,136.70
	Bill	10/31/2014	584974		584974	6907.42 · Safe Yield Recalculation	36,763.65
TOTA	L						86,349.29
	Bill Pmt -Check	12/09/2014	18285	CHARLES Z. FEDAK & COMPANY		1012 · Bank of America Gen'l Ckg	
	Bill	11/30/2014			Progress Billing - November 2014	6062 · Audit Services	870.00
TOTA	L						870,00
	Bill Pmt -Check	12/09/2014	18286	CHARTER COMMUNICATIONS	8245100651455350	1012 · Bank of America Gen'l Ckg	
	Bill	12/01/2014	8245100651455350		8245100651455350	6053 · Internet Expense	44.99
TOTA	L						44,99
	Bill Pmt -Check	12/09/2014	18287	CORELOGIC INFORMATION SOLUTIONS	81343510	1012 · Bank of America Gen'l Ckg	
	Bill	11/30/2014	81343510		81343510	7103.7 - Grdwtr Qual-Computer Svc	62.50
	5		0.0.00.0		81343510	7101.4 · Prod Monitor-Computer	62.50
TOTA	L.					, , , , , , , , , , , , , , , , , , ,	125,00
	Bill Pmt -Check	12/09/2014	18288	COSTCO WHOLESALE	7003-7309-1000-2744	1012 · Bank of America Gen'l Ckg	
Pí	Bill	11/30/2014	7003730910002744		Miscellaneous office supplies	6031.7 · Other Office Supplies	629.20
N					Copy paper	6031.1 · Copy Paper	69.48
18 1∆	L.						698.68
	Bill Pmt -Check	12/09/2014	18289	EGOSCUE LAW GROUP	10827	1012 · Bank of America Gen'l Ckg	
	Bill	11/30/2014	10827		Ag Pool Legal Services - November 2014	8467 Ag Legal & Technical Services	17,275.00
TOTA	.L					• •	17,275.00
	Bill Pmt -Check	12/09/2014	18290	GRAINGER	9607243855	1012 · Bank of America Gen'l Ckg	
	Bill	12/01/2014	9607243855		Supplies for water quality/calibration meter	7103.6 · Grdwtr Qual-Supplies	199.37
TOTA	,L						199.37
	Bill Pmt -Check	12/09/2014	18291	MAURIZIO, DANNIELLE	Reimbursement for ACWA Fall Conf. 2014	1012 · Bank of America Gen'l Ckg	
	Bill	12/09/2014			Hotel-12/02-12/04-ACWA Fall Conference 2014	6191 · Conferences - General	503.90
					Reg. fee-12/02-12/04 ACWA Fall Conference 201	4 6193,2 · Conference - Registration Fee	700,00
					Meals-12/02-12/04 ACWA Fall Conference 2014	6191 · Conferences - General	17.75
TOTA	.L						1,221.65
	Bill Pmt -Check	12/09/2014	18292	OFFICE PRIDE	327045	1012 ⋅ Bank of America Gen'i Ckg	
	Bill	12/01/2014	327045		Janitorial Service - 327045	6024 · Building Repair & Maintenance	988.32
TOTA							988.32
1012	\L						500.32

mt -Check 12/09/20 11/30/20 mt -Check 12/09/20 11/30/20	4 2014112700 4 18294	PAYCHEX PREMIERE GLOBAL SERVICES	2014112700 November 2014 17521932 WM Coordination call on 10/27 Land Use Conversion call on 10/29 Safe Yield call on 10/29 Safe Yield call on 10/29 WM Coordination call on 11/03 WM Coordination call on 11/10 Pool meetings coordination call on 11/12	1012 · Bank of America Gen'l Ckg 6012 · Payroll Services 1012 · Bank of America Gen'l Ckg 6909.1 · OBMP Meetings	399.85 399.85 41.27 7.72 27.04 27.69 37.06 25.32
mt -Check 12/09/20	4 18294	PREMIERE GLOBAL SERVICES	17521932 WM Coordination call on 10/27 Land Use Conversion call on 10/29 Safe Yield call on 10/29 Safe Yield call on 10/29 WM Coordination call on 11/03 WM Coordination call on 11/10 Pool meetings coordination call on 11/12	1012 · Bank of America Gen'l Ckg 6909.1 · OBMP Meetings	399.85 41.27 7.72 27.04 27.69 37.06 25.32
		PREMIERE GLOBAL SERVICES	WM Coordination call on 10/27 Land Use Conversion call on 10/29 Safe Yield call on 10/29 Safe Yield call on 10/29 WM Coordination call on 11/03 WM Coordination call on 11/10 Pool meetings coordination call on 11/12	6909.1 · OBMP Meetings	41.27 7.72 27.04 27.69 37.06 25.32
		PREMIERE GLOBAL SERVICES	WM Coordination call on 10/27 Land Use Conversion call on 10/29 Safe Yield call on 10/29 Safe Yield call on 10/29 WM Coordination call on 11/03 WM Coordination call on 11/10 Pool meetings coordination call on 11/12	6909.1 · OBMP Meetings	7.72 27.04 27.69 37.06 25.32
		PREMIERE GLOBAL SERVICES	WM Coordination call on 10/27 Land Use Conversion call on 10/29 Safe Yield call on 10/29 Safe Yield call on 10/29 WM Coordination call on 11/03 WM Coordination call on 11/10 Pool meetings coordination call on 11/12	6909.1 · OBMP Meetings	7.72 27.04 27.69 37.06 25.32
11/30/20	4 17521932		Land Use Conversion call on 10/29 Safe Yield call on 10/29 Safe Yield call on 10/29 WM Coordination call on 11/03 WM Coordination call on 11/10 Pool meetings coordination call on 11/12	6909.1 · OBMP Meetings 6909.1 · OBMP Meetings 6909.1 · OBMP Meetings 6909.1 · OBMP Meetings 6909.1 · OBMP Meetings	7.72 27.04 27.69 37.06 25.32
			Safe Yield call on 10/29 Safe Yield call on 10/29 WM Coordination call on 11/03 WM Coordination call on 11/10 Pool meetings coordination call on 11/12	6909.1 · OBMP Meetings 6909.1 · OBMP Meetings 6909.1 · OBMP Meetings 6909.1 · OBMP Meetings	27.04 27.69 37.06 25.32
			Safe Yield call on 10/29 WM Coordination call on 11/03 WM Coordination call on 11/10 Pool meetings coordination call on 11/12	6909.1 · OBMP Meetings 6909.1 · OBMP Meetings 6909.1 · OBMP Meetings	27.69 37.06 25.32
			WM Coordination call on 11/03 WM Coordination call on 11/10 Pool meetings coordination call on 11/12	6909.1 · OBMP Meetings 6909.1 · OBMP Meetings	37.06 25.32
·			WM Coordination call on 11/10 Pool meetings coordination call on 11/12	6909.1 - OBMP Meetings	25.32
			Pool meetings coordination call on 11/12		
			*	8312 · Meeting Expenses	
·			.		42.55
			Pool meetings coordination call on 11/12	8412 · Meeting Expenses	42.55
			Pool meetings coordination call on 11/12	8512 · Meeting Expense	42.54
			Non-Ag Pool Meeting call on 11/13	8512 Meeting Expense	74,20
			WM Coordination call o 11/18	6909.1 - OBMP Meetings	19.78
			Call on 11/21 re Board Meeting	6312 · Meeting Expenses	10.43
			Board Agenda call on 11/24	6312 · Meeting Expenses	16.08
			PK call w/J. Rossi	8312 · Meeting Expenses	11.30
			Fee - Conf. Call General	6022 · Telephone	49,00
			Fee - Conf. Call Confidential	6022 · Telephone	49.00
			Moderator charges	6022 Telephone	11,94
			-		535.47
mt -Check 12/09/20	14 18295	PRINTING RESOURCES		1012 · Bank of America Gen'l Ckg	
12/04/20	14 61689		Nameplate - Manny Martinez	6031,7 · Other Office Supplies	30.67
12/04/20	14 61675		Misc. nameplates, titles	6031.7 - Other Office Supplies	96.53
					127.20
mt -Check 12/09/20	14 18296	SOFTCHOICE	4349126	1012 - Bank of America Gen'i Ckg	
12/09/20	14 4349126		MS Office Professional plus license	6054 · Computer Software	5,702.40
					5,702.40
		UNION 76		-	
11/30/20	14 7076224530355049		Fuel Charges - November 2014	6175 · Vehicle Fuel	61.41
					61.41
mt -Check 12/18/20	14 18298	ACWA JOINT POWERS INSURANCE AUTHO	RIT\ 0324362	1012 · Валк of America Gen'l Ска	
				=	125.05
					131.84
m	12/04/20 ⁻¹ t -Check 12/09/20 ⁻¹ t -Check 12/09/20 ⁻¹ t -Check 12/18/20 ⁻¹ t -Check 12/18/20 ⁻¹	12/04/2014 61689 12/04/2014 61675 t-Check 12/09/2014 18296 12/09/2014 4349126 t-Check 12/09/2014 18297 11/30/2014 7076224530355049	12/04/2014 61689 12/04/2014 61675 t -Check 12/09/2014 18296 SOFTCHOICE 12/09/2014 4349126 t -Check 12/09/2014 18297 UNION 76 11/30/2014 7076224530355049 t -Check 12/18/2014 18298 ACWA JOINT POWERS INSURANCE AUTHOI	Call on 11/21 re Board Meeting Board Agenda call on 11/24 PK call w/J. Rossi Fee - Conf. Call General Fee - Conf. Call Confidential Moderator charges L-Check 12/09/2014 18295 PRINTING RESOURCES 12/04/2014 61689 Nameplate - Manny Martinez 12/04/2014 61675 Misc. nameplates, titles L-Check 12/09/2014 18296 SOFTCHOICE 4349126 L-Check 12/09/2014 18297 UNION 76 7076-2245-3035-5049 Fuel Charges - November 2014 L-Check 12/18/2014 18298 ACWA JOINT POWERS INSURANCE AUTHORIT\ 0324362	Call on 11/21 rs Board Meeting 6312 · Meeting Expenses Board Agenda call on 11/24 6312 · Meeting Expenses 6312 ·

Preserve		Туре	Date	Num	Name	Memo	Account	Paid Amount
Strict S						Prepayment - December 2014	1409 · Prepaid Life, BAD&D & LTD	131.84
Bill Pint Check 12/18/2014 1830 COLORIONGA VALLEY WATER DISTRICT Lease due January 1, 2015 1012 - Bank of America Gen'l Ckg 2,288,20 Bill Pint Check 12/18/2014 18300 COLORIONGA VALLEY WATER DISTRICT Lease due January 1, 2015 1012 - Bank of America Gen'l Ckg 2,288,20 Bill Pint Check 11/10/2014 18300 CULORIONGA VALLEY WATER DISTRICT Lease due January 1, 2015 1012 - Bank of America Gen'l Ckg 2,288,20 Bill Pint Check 11/10/2014 18301 EUROPINS BATON ANALYTICAL Lease due January 1, 2015 1012 - Bank of America Gen'l Ckg 2,288,20 Bill Pint Check 11/10/2014 18301 EUROPINS BATON ANALYTICAL Lease due January 1, 2015 1012 - Bank of America Gen'l Ckg 2,288,20 Bill Pint Check 11/10/2014 18301 EUROPINS BATON ANALYTICAL Lease due January 1, 2015 1012 - Bank of America Gen'l Ckg 2,288,20 Bill Pint Check 11/10/2014 1019 1						November 2014	60191 · Life & Disab.Ins Benefits	122,39
	TOTA	<u>.</u>						511,12
		Bill Prot. Chack	12/18/2014	12200	CALDEDS	139/9051/2	1012 - Bank of America Confl Ckg	
Part					OAL: LINO			7 508 11
Bill Pmt -Check 12/18/2014 13/300 CUCAMONGA VALLEY WATER DISTRICT Lesse due January 1, 2015 1012 Bank of America Gen'l Ckg 8,283.20 1012 Bank of America Gen'l Ckg 8,283.20 1012 Bank of America Gen'l Ckg 8,283.20 11/20/2014 13/2014 1	TOTA		1277072071	100 1000 1 10		Producting Surfaces Surfaces 20,00	or rozer wiediodi filodi di ide	Control of the Contro
Bill Pmt - Check 12/18/2014 1830	1017	_						7,300.11
Bill Pmt-Check 12/19/2014 18301 EUROFINS EATON ANALYTICAL L0192/438 7108.4 - Hydraulic Control-Lab Syca 2,102.00		Bill Pmt -Check	12/18/2014	18300	CUCAMONGA VALLEY WATER DISTRICT	Lease due January 1, 2015	1012 · Bank of America Gen'l Ckg	
Bill Pmt - Check 12/18/2014 18301 EUROFINS EATON ANALYTICAL L0192438 7108.4 Hydraulic Control-Liab Sycas 2,102.00		Bill	12/16/2014			Lease due January 1, 2015	1422 · Prepaid Rent	6,283.20
Bill 11/30/2014 10/30/201	TOTA	<u>.</u>						6,283.20
Bill 11/30/2014 10/30/201		Bill Pmt -Check	12/18/2014	18301	EUROEINS FATON ANALYTICAL		1012 · Bank of America Gen'l Ckg	
Bill Pmt -Check 12/18/2014 13305 13305 13305 1012 - Bank of America Gen'l Ckg 17,393.20 1012 - Bank of America Gen'l Ckg 18,000 18,000 19,0					30000 HO 27070 H 12 110712	L0192436	-	2 102 00
Second S							·	*
Bill Pmt -Check 12/18/2014 2891432 HOGAN LOVELLS 2891432 1012 · Bank of America Gen'l Ckg 17/393.20	TOTA							
Bill Pmt -Check 12/18/2014 18303 LEGAL SHIELD D111802 Employee deductions - December 2014 80194 - Other Employee insurance 51,80		_						2,0,0,00
17,393.20 17,3		Bill Pmt -Check	12/18/2014	18302	HOGAN LOVELLS	2861432	1012 · Bank of America Gen'l Ckg	
Bill Pmt - Check 12/18/2014 18303 LEGAL SHIELD 0111802 1012 · Bank of America Gen'l Ckg Employee deductions - December 2014 60194 · Other Employee Insurance 51.80 51.80	P 1	Bill	11/30/2014	2861432		Non-Ag Pool Legal Services - October 2014	8567 · Non-Ag Legal Service	17,393,20
Bill Pmt - Check 12/18/2014 18306 STAPLES BUSINESS ADVANTAGE Bill Pmt - Check Bill Pmt - Check Bill Dmt - Check Bill Bill Dmt - Check Bill Dmt - Check Bill Dmt - Check Bill Dmt - Check Bill Bill Dmt - Check Bill Dmt - Check Bill Dmt - Check Bill Bill Dmt - Check Bill	763 }A	L						17,393.20
Bill Pmt -Check 12/18/2014 18306 STAPLES BUSINESS ADVANTAGE Bill Pmt -Check Bill Pmt -Check Bill Pmt -Check Bill Dmt -Check Bill Bill		Bill Doot Charle	4014010644	10202	LECKI CHIELD	0444203	1012 . Pank of America Conti Cha	
Bill Pmt - Check 12/18/2014 18304 MIJAC ALARM 363760 1012 · Bank of America Gen'i Ckg Annex - openling/closing reports 12/01/14-2/28/15 6026 · Security Services 45.00 6026 · Security Services 45.00 6026 · Security Services 6026 · Security					EEGAL SHIELD		-	61 90
Sill Pmt - Check 12/18/2014 18304 MIJAC ALARM 363760 1012 - Bank of America Gen'i Ckg Annex - opening/closing reports 12/01/14-2/28/15 6026 - Security Services 45.00 A5.00 Annex - opening/closing reports 12/01/14-2/28/15 6026 - Security Services 45.00 Annex - opening/closing reports 12/01/14-2/28/15 6026 - Security Services 45.00	TOTA		12/13/2014	0111002		Employee deductions - December 2014	00 134 Other Employee institution	Water Transport Control
Rill Pmt -Check 12/18/2014 18305 PUBLIC EMPLOYEES' RETIREMENT SYSTEM Payor #3493 1012 · Bank of America Gen'l Ckg 7,910.05	1014	L						51.60
Bill Pmt - Check 12/18/2014 18305 PUBLIC EMPLOYEES' RETIREMENT SYSTEM Payor #3493 1012 · Bank of America Gen'l Ckg CalPERS Retirement for 11/23/14-12/06/14 2000 · Accounts Payable 7,910.05		Bill Pmt -Check	12/18/2014	18304	MIJAC ALARM	363760	1012 · Bank of America Gen'i Ckg	
Bill Pmt -Check 12/18/2014 18305 PUBLIC EMPLOYEES' RETIREMENT SYSTEM Payor #3493 1012 · Bank of America Gen'l Ckg 7,910.05		Bill	12/09/2014	363760		Annex - opening/closing reports 12/01/14-2/28/15	6026 · Security Services	45.00
General Journal 12/06/2014 12/06/2014 12/06/2014 12/06/14 PUBLIC EMPLOYEES' RETIREMENT SYSTEM CalPERS Retirement for 11/23/14-12/06/14 2000 · Accounts Payable 7,910.05	TOTA	L						45.00
General Journal 12/06/2014 12/06/2014 12/06/2014 12/06/14 PUBLIC EMPLOYEES' RETIREMENT SYSTEM CalPERS Retirement for 11/23/14-12/06/14 2000 · Accounts Payable 7,910.05								
Bill Pmt -Check 12/18/2014 18306 STAPLES BUSINESS ADVANTAGE 8032310660 1012 · Bank of America Gen'l Ckg Miscellanous office supplies 6031.7 · Other Office Supplies 190.63 1		Bill Pmt -Check	12/18/2014		PUBLIC EMPLOYEES' RETIREMENT SYSTEM	Payor #3493	1012 · Bank of America Gen'l Ckg	
Bill Pmt -Check 12/18/2014 18306 STAPLES BUSINESS ADVANTAGE 8032310660 1012 · Bank of America Gen'l Ckg Miscellanous office supplies 6031.7 · Other Office Supplies 190.63		General Journal	12/06/2014	12/06/14	PUBLIC EMPLOYEES' RETIREMENT SYSTEM	CalPERS Retirement for 11/23/14-12/06/14	2000 · Accounts Payable	7,910.05
Bill 12/09/2014 8032310660 Miscellanous office supplies 6031.7 · Other Office Supplies 190.63	TOTA	L						7,910.05
Bill 12/09/2014 8032310660 Miscellanous office supplies 6031.7 · Other Office Supplies 190.63		Bill Pmt -Check	12/18/2014	18306	STAPLES BUSINESS ADVANTAGE	8032310660	1012 · Bank of America Gen'l Ckg	
TOTAL 190.63 Bill Pmt -Check 12/18/2014 18307 STAULA, MARY L Retiree Medical 1012 · Bank of America Gen'l Ckg 60182.4 · Retiree Medical 28.49				8032310660		Miscellanous office supplies	-	190.63
Bill 12/31/2014 60182.4 · Retiree Medical 28.49	ТОТА						- 11"	
Bill 12/31/2014 60182.4 · Retiree Medical 28.49								
				18307	STAULA, MARY L	Retiree Medical		
TOTAL 28.49		Bill	12/31/2014				60182.4 · Retiree Medical	
	TOTA	L						28.49

	Туре	Date	Num	Name	Memo	Account	Paid Amount
	Bill Pmt -Check	12/18/2014	18308	VERIZON WIRELESS	9734894498	1012 · Bank of America Gen'l Ckg	
	Bill	12/15/2014	9736602870		Monthly service	6022 · Telephone	295.79
TOTA	L					•	295.79
	Bill Pmt -Check	12/18/2014	18309	WILDERMUTH ENVIRONMENTAL INC		1012 · Bank of America Gen'l Ckg	
	Bill	11/30/2014	2014371		2014371	6906.31 · OBMP-Pool, Adv. Board Mtgs	6,922.86
	Bill	11/30/2014	2014372		2014372	6906.74 · OBMP-Mat'l Phy. Injury Requests	766.25
	Bill	11/30/2014	2014373		2014373	6906.71 · OBMP-Data ReqCBWM Staff	3,122.50
	Bill	11/30/2014	2014374		2014374	6906,72 · OBMP-Data ReqNon CBWM Staff	1,028.75
	Bill	11/30/2014	2014375		2014375	6906 · OBMP Engineering Services	1,481.25
	Bill	11/30/2014	2014376		2014376	6906.1 · OBMP-Watermaster Model Update	3,796.00
	Bill	11/30/2014	2014377		2014377	6906.73 · OBMP-Safe Yield Recalculation	14,863.50
	Bill	11/30/2014	2014378		2014378	6906.21 · State of the Basin Report	11,643.75
	Bill	11/30/2014	2014379		2014379	7103.3 · Grdwtr Qual-Engineering	4,225.00
	Bill	11/30/2014	2014380		2014380	7104.3 · Grdwtr Level-Engineering	10,914.13
	Bill	11/30/2014	2014381		2014381	7107.61 · Grd Level-Chino Hills ASR	330.00
	Bill	11/30/2014	2014382		2014382	7107.2 · Grd Level-Engineering	1,581.14
P	Bill	11/30/2014	2014383		2014383	7108.3 · Hydraulic Control-Engineering	310.00
ယ	Bill	11/30/2014	2014384		201384	7108.3 · Hydraulic Control-Engineering	1,275.00
2	Bill	11/30/2014	2014385		2014385	7109,3 · Recharge & Well - Engineering	1,817.50
	Bill	11/30/2014	2014386		2014386	7108.7 - Hydraulic Control - Prado Basin	2,143.75
	Bill	11/30/2014	2014387		2014387	7202,2 · Engineering Svc	17,992.03
	Bill	11/30/2014	2014388		2014388	7202.3 · Comp Recharge-Implementation	502.67
	Bill	11/30/2014	2014389		2014389	7402 · PE4-Engineering	31,690.00
	Bill	11/30/2014	2014390		2014390	7502 - PE6&7-Engineering	2,751.25
TOTA	L .					•	119,157.33
	Bill Pmt -Check	12/18/2014	18310	WESTERN DENTAL SERVICES, INC.	11882	1012 · Bank of America Gen'l Ckg	
	Bill	12/09/2014	11882		Dental Insurance - December 2014	60182.2 · Dental & Vision Ins	15.00
TOTA	L						15.00
	General Journal	12/20/2014	12/20/2014	Payroll and Taxes for 12/07/14-12/20/14	Payroll and Taxes for 12/07/14-12/20/14	1012 · Bank of America Gen'l Ckg	
					Direct Deposits for 12/07/14-12/20/14	1012 · Bank of America Gen'l Ckg	21,848.25
					Employee Garnishments for 12/07/14-12/20/14	1012 · Bank of America Gen'l Ckg	125.76
					Payroll Taxes for 12/07/14-12/20/14	1012 · Bank of America Gen'l Ckg	7,243.11
					Payroll Checks for 12/07/14-12/20/14	1012 · Bank of America Gen'l Ckg	1,192.93
				ICMA-RC	457 Employee Deductions for 12/07/14-12/20/14	1012 · Bank of America Gen'l Ckg	3,263.26
				ICMA-RC	401(a) Employee Deductions for 12/07/14-12/20/1	4 1012 · Bank of America Gen'i Ckg	1,093.36
TOTA	AL						34,766.67

	Туре	Date	Num	Name	Memo	Account	Paid Amount
	Bill Pmt -Check	12/23/2014	18311	BANK OF AMERICA	XXXX-XXXX-XXXXX-9341	1012 - Bank of America Gen'l Ckg	
	Bill	11/30/2014	XXXX-XXXX-XXXX-9341		Supplies for Nov. 12, 2014 Safe Yield Meeting	6909.1 · OBMP Meetings	89.15
					Membership renewal fee-GRA for 2015	6111 · Membership Dues	115.00
					Purchase battery for CFO blackberry	6031.7 · Other Office Supplies	4.49
					Basin tour lunch on Nov. 26, 2014	6141.3 Admin Meetings	184.60
					Membership-Society for Human Resources Mgmt	6111 · Membership Dues	185.00
					Purchase Christmas cards for office	6031.7 Other Office Supplies	123.64
					Purchase notary forms-National Notary Services	6031.7 · Other Office Supplies	23,31
					Hertz Rental car- Joswiak-cost to be reimbursed	6192 · Training & Seminars	87.92
					PK meeting w/Curtis Paxton	7305 - PE3&5-Supplies	53.16
					Purchase planners for office	6031.7 - Other Office Supplies	52.83
					IAAP Holiday dinner - J. Wilson	6192 · Training & Seminars	25.00
					IAAP Holiday dinner - A. Truong	6192 - Training & Seminars	25.00
					IAAP Holiday dinner - B. Ruiz	6192 - Training & Seminars	25.00
					Renewal of "Go To Meeting" account	6022 · Telephone	374.40
TOTAL							1,368.50
P	Bill Pmt -Check	12/23/2014	18312	DE BOOM, NATHAN	Ag Pool Member Compensation	1012 · Bank of America Gen'l Ckg	
သ	Bill	12/22/2014	11/20 Advisory Comm	·	11/20/14 Advisory Committee Meeting	8411 · Compensation	25.00
$\tilde{\omega}$			•		Ag Pool Member Compensation	8470 - Ag Meeting Attend -Special	100.00
TOTAL							125.00
	Bill Pmt -Check	12/23/2014	18313	DE HAAN, HENRY	Ag POOL MEMBER COMPENSATION	1012 ⋅ Bank of America Gen'i Ckg	
	Bill	12/22/2014	8/14 Ag Pool Mtg	·	8/14/14 Ag Pool Meeting	8411 · Compensation	125.00
TOTAL			ů ů		ů ů	•	125.00
	Bill Pmt -Check	12/23/2014	18314	GREAT AMERICA LEASING CORP.	16276245	1012 · Bank of America Gen'l Ckg	
	Biil	12/22/2014	16276245	OILLAI AMERICA LEACING COIN.	Invoice	6043.1 · Ricoh Lease Fee	3,252.70
TOTAL		12/22/2017	102/0240		Hivoide	0040.1 Moon Lease Fee	3,252.70
TOTAL	-						3,232.70
	Bill Pmt -Check	12/23/2014	18315	HOGAN LOVELLS	2847475	1012 · Bank of America Gen'i Ckg	
	Bill	12/01/2014	2867475	TOOAN EOVEEES	Non-Ag Pool Legal Services - November 2014	8567 · Non-Ag Legal Service	9,155.27
TOTAL		1210112014	2507 47 0		Holling Fool Legal Gerapes - November 2014	5557 North Esgal Ostvice	9,155.27
TOTAL	-						9,155.27
	Bill Pmt -Check	12/23/2014	18316	RIGHT OF WAY, INC.	15978	1012 · Bank of America Gen'l Ckg	
	Bill	12/16/2014	15978		15978	7103.6 - Grdwtr Qual-Supplies	195,00
TOTAL	-						195.00
	Bill Pmt -Check	12/23/2014	18317	STANDARD INSURANCE CO.	Policy # 00-649299-0009	1012 · Bank of America Gen'l Ckg	

	Туре	Date	Num	Name	Memo	Account	Paid Amount
	Bill	12/22/2014	006492990009		Policy # 00-649299-0009	60191 · Life & Disab.Ins Benefits	561.21
TOTAL	-						561.21
	Bill Pmt -Check	12/23/2014	18318	STAPLES BUSINESS ADVANTAGE	8032410449	1012 · Bank of America Gen'l Ckg	
	Bill	12/06/2014	8032410449		Miscellanous office supplies	6031.7 · Other Office Supplies	32.07
TOTA	_						32.07
	Bill Pmt -Check	12/23/2014	18319	STATE COMPENSATION INSURANCE FUND	1970970-14	1012 ⋅ Bank of America Gen'l Ckg	
	Bill	01/01/2015	1970970-14		Premium on account 12/26/14-1/26/15	60183 · Worker's Comp Insurance	724.75
TOTAL	_						724.75
	Dill Doct Observe	12/23/2014	18320	TW TELECOM	06700547	1012 ⋅ Bank of America Gen'l Ckg	
	Bill Pmt -Check			IAM JEFECOIAI	06700547	6053 · Internet Expense	1,033.64
	Bill	12/16/2014	06700547		06/0054/	6053 · Internet Expense	
TOTA	L						1,033,64
	Bill Pmt -Check	12/23/2014	18321	UNITED HEALTHCARE	0036499116	1012 · Bank of America Gen'l Ckg	
	Bill	12/22/2014	0036499116		Dental Insurance - January 2015	60182,2 · Dental & Vision Ins	726.43
TOTA	L						726.43
ယ	Bill Pmt -Check	12/23/2014	18322	UNITED PARCEL SERVICE	2x81x0	1012 ⋅ Bank of America Gen'l Ckg	
4	Bill	12/06/2014	2x81x0		Schedule a pickup	6042 · Postage - General	6.05
TOTA					. ,	-	6.05
						Total Disbursements:	538,515.14
						rotai bishuiselliettis.	536,515.14

CHINO BASIN WATERMASTER

V. <u>INFORMATION</u>3. Joint IEUA/CBWM Recharge Improvement Projects

IEUA/CBWM Joint Recharge Improvement Projects Committee Meeting

Agenda

When:

Thursday, November 20, 2014 @ 8:00 a.m.

Where:

Chino Basin Watermaster

9641 San Bernardino Rd.

Rancho Cucamonga, CA 91730

Committee Members:

Todd Corbin (JCSD)

Van Jew (MVIC)

Ken Jeske (CSI) Pete Hall (Ag Pool)

Jeff Pierson (Ag Pool)

Chris Berch (IEUA)

Sylvie Lee (IEUA)

Joel Ignacio (IEUA) Majid Karim (IEUA)

Peter Kavounas (CBWM)

Danni Maurizio (CBWM)

Joe Joswiak (CBWM)

Justin Nakano (CBWM)

Topics:

- 1. Introductions
- 2. Projects Updates IEUA
- Budget Updates CBWM
- 4. Grants and Funding
- Next Meeting Date: Thursday, January 15, 2015 @ 8:00 a.m.

THIS PAGE

HAS
INTENTIONALLY
BEEN LEFT
BLANK
FOR PAGINATION

IEUA & CBWM JOINT RECHARGE IMPROVEMENT PROJECTS, PAGE 1 OF 2

[1A]	[18]	[10]	[10]	[1E]	[1F]	[1G]	[1H]	[11]	[11]	[1K]	[ar]	[1M]	[1N]	[10]	[1P]	[10]
				Γ						Lifetime of	f Project					
					TOTAL PROJ	ECT BUDGET	PERCENT	COST SHARE		BUDGET ALLOCATION		IEUA PRO	ECT COSTS		CBWM PROJECT	COSTS
Project Name	Project Status	Schedule Percent Complete	Anticipated [Or Actual] Completion Date	Project Cost To Date	Original Budget	Approved Revised Sudget	IEUA	CBWM	Grant Funding	IEUA	свим	Actual Cost To Date	Remaining Balance Available (Based on Project Budget)	Actual Share (Based on Actual Cost To Date)	Invoices Paid To Date	Romaining Bulance Available (Based on Project Budget)
											}					
Yurner Basin Improvements (2011 Cost Sharing Agreement) - (Acct. 7690.2)	Grading	50%	2/27/2015	\$ 1,254,029	\$ 554,712	\$ 1,275,000	50%	50%	\$ 406,712	5 434,144	\$ 434,144	\$ 423,659	\$ 20,486	\$ 423,659	\$ 327,144	\$ 107,000
Winsville Proof of Concept (Task No. 6) - {Acct. 7209.2}	Completed	100%	4/30/2014	\$ 362,745	\$ 300,000	\$ 424,300	50%	S0%	\$ -	\$ 212,150	\$ 212,150	\$ 281,373	\$ 30,778	\$ 181,373	\$ 32,332	\$ 179,818
Jurupa Pump Station {Task No. 5} - {Acct. 7209;1}	· Completed	100%	10/6/2014	\$ 77,474	\$ 300,000	\$ 300,000	50%	S0%	\$ -	\$ 150,000	\$ 150,000	\$ 38,737	S 111,263	\$ 38,737	\$ -	\$ 150,000
San Sevaine Improvements (Task No. 8) - (Acet. 7590.4)	Pre-design	11%	6/7/2017	\$ 107,565	\$ 2,500,000	\$ 3,550,000 **	50%	50%	\$ 750,000	\$ 1,400,000	\$ 1,400,000	\$ 42,420	\$ 1,357,580	\$ 42,420	\$	\$ 1,400,000
GWR SCADA Upgrades (Task No. 4] - (Acct, 7690.61)	Design	4%	4/16/2016	\$ 37,479	\$ 892,000	\$ 892,000	50%	50%	\$ 139,650	\$ 376,175	\$ 376,175	\$ 15,806	\$ 360,369	\$ 15,806	\$ -	\$ 376,175
COMMUNICATION Upgrades {Task No. 3} - (Aect. 7590.62)	Design	15%	8/31/2015	\$ 171,674	\$ 1,245,000	\$ 1,245,000	50%	50%	\$ 192,850	\$ 526,075	\$ 526,075	\$ 72,541	\$ 459,534	\$ 72,541	5 -	\$ 526,075
CB20 Noise Mitigation (CBPP Phase II Agreement) - (Acct. 7690.5)	Design	12%	2/19/2015	\$ 28,865	\$ 160,000	\$ 160,000	50%	50%	\$ -	\$ 80,000	\$ 80,000	\$ 14,493	\$ 55,568	\$ 14,433	\$ -	\$ 80,000
Hickory Basin (CBFIP Phase II Agreement)- (Acct. 7690.3)	Completed	100%	4/17/2013	\$ 220,417	\$ 123,371	\$ 332,971	50%	50%	s -	\$ 166,486	\$ 166,486	\$ 110,209	\$ 56,277	\$ 110,209	\$ 110,209	\$ 3,877
Upper Santa Ana River Habitat Conservation Plan [Task No. 7] - (Acct. 7690.7)	Evaluation	1.56	5/30/2017	s -	\$ 160,000	\$ 160,000	50%	50%	s -	\$ 80,000	\$ 80,000	\$ -	\$ 80,000	s -	s -	\$ 80,000
2013 RMPU Amendment Yield Enhancement Projects (Task No. 1) - (Acct. 7690.85)	Project Development	1%	12/29/2017	s -	\$ 8,122,500	\$ 8,122,500	3%	97%	s -	\$ 250,250	\$ 7,872,250	\$ -	\$ 250,250	s -	s -	\$ 7,872,250
Lower Day Basin RMPU improvement Project (Task No. 2) - (Acet. 7690.8)	Project Development	1%	1/16/2018	\$ 1,523	\$ 2,480,000	\$ 2,480,000	. 0% !	100%	\$ 750,000.00	\$ -	\$ 1,730,000	5 531	\$ (531)) \$ 531	s -	\$ 1,730,000
GRAND TOTALS				\$ 2,261,771	\$ 16,947,583	\$ 18,941,771	_		\$ 2,239,212	\$ 3,675,280	\$ 13,027,280	\$ 399,707	\$ 2,775,573	\$ 899,707	\$ 469,685	\$ 12,505,195

NOTES:

Updated on: 11/13/2014

^{*} Since the San Sevaine project is a part of the approved 2013 Amendment to the 2010 Recharge Master Plan Update (RMPU), the original budget was amended to coincide with the estimated project cost under Project ID -7 (PID 7) of the RMPU.

IEUA & CBWM JOINT RECHARGE IMPROVEMENT PROJECTS, PAGE 2 OF 2

C BUANTA	Fiscal Year 2014/15 CBWM Future Years CBWM Future Years CBWM Future Budget Needs	Actual to Date (Including Remaining GBWM) Budget (Including Balazo Projected Amenining Amendment CaryOver Pimet Onstranding Available Casts (Yes/No) (Yes/No)	\$. \$. \$ 000/01 \$. \$ 000/01	\$ - \$. \$ alaget 2 . \$ alaget 3 . \$ alaget 4 . \$. \$ - \$ and one \$ - \$ and one \$ - \$	8 000,574 \$ 475,000 No \$. \$ 462,500 \$. \$ 462,500	\$. \$ \$273,85E \$. \$ ON 2575E \$ ON 2575E \$. \$ 002,75E	\$ - \$ (515712) \$ - \$ NN (51712) \$ 005/275 \$ - \$ 005/275	\$ \$		\$. \$ 000.8 \$. \$ 000.00 \$. \$ 000.00 \$. \$ 000.00 \$. \$	\$ 000°005°E \$ 000°000°E \$ - \$ • No - \$. \$. \$	\$ 000'65 \$ 000'65 \$ 000'65 \$ 000'65 \$ 000'65 \$ 000'65 \$ 000'65 \$ 000'65 \$ 000'65 \$ 000'65 \$ 000'65 \$ 000'65 \$	2,004,695 \$ 2,004,695 \$ 1,133,058 - \$ \$ 24,24,750 \$ 4,102,500 \$
Sudget Americant Budget Americant Carry-Over Budget Americant Sudget Americant Sudget Americant Sudget Americant Sudget Sudget	-1.3	Approved Budget Budget Amendments	\$ 100,701 \$	vs	, , , , , , , , , , , , , , , , , , ,	\$ 175,000 \$	\$ 005,750	\$ 547,500		, ,	\$ 75,000 \$, vs	. \$ 49,000	\$ 1,067,000 \$ 224,000 \$

Inland Empire Utilities Agency Notice of Grant Solicitation U. S. Bureau of Reclamation

Program:

Water and Energy Efficiency Grants for

FY2015, CFDA 15.507

Deadline to submit proposal

January 14, 2015 at 3:00 p.m.

Funding per project

\$300,000 for project up to two years \$1,000,000 for project up to three years

Program Total: \$19,000,000 Matching Funds: 50% or more

Award Date:

50% or more June 2015

Eligibility

For organizations with water or power delivery authority within one of the Western States authorized in the Reclamation Act as amended,

Purpose of Grant:

Projects should seek to conserve and use water more efficiently, increase the use of renewable energy improve energy efficiency, benefit endangered and threatened species, facilitate water markets, or carry out other activities to address climate-related impacts on water or prevent any water-related crisis or conflict. Funds may also be used to implement Basin Study strategies.

Eligible Projects:

Task A-Water Conservation Projects that result in quantifiable and sustained water savings or improved water management:

- Canal Lining/Piping
- Municipal Metering: Projects that install meters, resulting in measureable water savings.
- Irrigation Flow Measurement: Projects that improve measurement accuracy and result in reduced spills and over-deliveries to irrigators.
- SCADA and/or Automation Components that provide water savings when irrigation delivery system operational efficiency is improved to reduce spills, over deliveries and seepage.
- Groundwater Recharge: Projects that provide savings when surface water storage evaporation is reduced and/or surface runoff is intercepted for recharge. Eligible groundwater recharge projects includes, but are not limited to, Installing recharge ponds, Installing surface runoff interception systems and Removing impervious surfaces.
- Landscape Irrigation Measures: Projects that provide water savings by reducing outdoor water usage.
- High-Efficiency Indoor Appliances and Fixtures

Task B-Energy-Water Nexus

 Projects that increase the use of renewable energy sources in the management and delivery of water and/or projects that upgrade existing water management facilities resulting in quantifiable and sustained energy savings.

o Installing small-scale hydroelectric, solar electric, wind energy, geothermal

power systems.

o Producing and using biomass or renewable fuels.

Increasing Energy Efficiency in Water Management

Task C-Benefits to federally listed threatened or endangered species Task D-Water Markets

Project Funding Limitations

Multiple applications for funding may be submitted for consideration. However, no more than \$1,000,000 will be awarded to any one applicant under this FOA. If the applicant applies for a three year, \$1,000,000 grant, the applicant cannot receive more than \$500,000 in any one fiscal year for the project. Grant agreements are expected to be executed no later than September 30, 2015. Pre-award costs are allowed if they have been incurred after July 1, 2014 if approved by the USBR.

Non-compliance Penalties

Non-compliance of any requirement of the grant contract may result in withholding of payments pending receipt of required reports, denying both the use of funds and matching credit for all or part of the cost of the activity or action not in compliance, whole or partial suspension or termination of the Agreement, recovery of funds paid under the Agreement, withholding of future awards, or other legal remedies. Repayment of the grant plus interest at the highest rate interest allowable by law during the project can be required. If there is flagrant abuse of the grant requirements, the agency could be debarred from receiving Federal agreements in the future.

NEPA is required for any project that includes ground-disturbing activities. An applicant who proceeds before environmental and cultural resources compliance is complete may risk forfeiting USBR funding under this Funding Opportunity Announcement.

Grant Reporting Requirements

Semi-annual Financial Reports
Semi-annual Program Performance Reports
Final Report
Report based on applicants performance measure quantifying actual benefit





TURNER BASIN IMPROVEMENTS PROJECT NO. WR11017.00 STATUS UPDATE: OCTOBER 29, 2014

The project involves grading and hauling activities and the design and installation of new pipes, gates, and controls for two new recharge basins east of Turner Basin No. 4. This project also connects an existing flood control retention facility, Basin No. 5, to capture additional stormwater and recycled water for groundwater recharge by constructing new stormwater piping from Deer Creek Channel into Basin No. 8 which feeds into Basin No. 5. This will allow the Turner Basin site to receive and capture channel flow further upstream and increase recharge potential. The goal of the project is to bring in an additional 600 acre-feet of annual recharge through stormwater and recycled water.

Schedule:

Schedule:	Project Bud \$1,275,00		Actual Cost to \$1,254,02		
<u>Phase</u>	Start	<u>Finish</u>	<u>Status</u>	Projected Cost	Actual Cost
Project Development	03/01/11	02/22/12	Completed	\$32,622	\$35,380
Pre-design	02/22/12	04/01/12	Completed	\$13,419	\$75,548
Environmental Impact	03/01/11	12/20/12	Completed	\$72,892	\$74,197
Design	04/02/12	02/22/13	Completed	\$120,772	\$122,203
Permits	03/30/12	12/20/12	Completed	\$9,927	\$9,927
Bid and Award	12/21/12	02/20/13	Completed	\$2,736	\$2,747
Construction	02/20/13	02/27/15	In Progress	\$1,022,632	\$934,027
			-	\$1,275,000	\$1,254,029

This project is partially funded by the Bureau of Reclamation with a grant of \$406,712.

Cost Sharing Document: 2014 Amendment to the Turner/Gausti Cost Sharing Agreement 2012

Project Update:

The dirt hauling and grading activities are the remaining tasks under this project. Currently GRB Engineering is placing all required BMPs for stormwater pollution prevention. They are scheduled to complete excavation by December 20 and finalize material processing and removal by February 27, 2015.

Project Photos:



Completed junction structure



Completed valve and structure



Completed new south basin



New north basin - grading/hauling in progress





WINEVILLE PROOF OF CONCEPT PROJECT NO. EN13031.00 STATUS UPDATE: OCTOBER 29, 2014

The Wineville Basin Proof of Concept Project (POC) was developed to provide information and data to determine the likely benefit if the basins were improved to facilitate artificial groundwater recharge. The primary objectives of the POC were to measure basin infiltration rates and use those rates to estimate the likely annual recharge capacity of the basin. The investigative project consisted of six cells designed to test and evaluates infiltration rates at strategic locations throughout the Basin. Each of the test cells were 0.5 acres in size and excavated at different depths to gather percolation data for soils above and below identified clay layer. The study was completed in April 2014 and concluded that the basin presents an opportunity for groundwater recharge.

Car. 1111			
Sc	ho	AII	0

	Project Budget \$424,300		W. Commercial Complete	Cost to Date 662,745	
<u>Phase</u>	<u>Start</u>	<u>Finish</u>	<u>Status</u>	Projected Cost	Actual Cost
Design	01/11/13	04/30/14	Completed	\$22,000	\$22,000
Weeding	09/01/13	09/30/13	Completed	\$28,000	\$28,000
Permits	04/24/13	01/17/14	Completed	\$2,200	\$2,200
Environmental Assist.	03/01/13	11/30/13	Completed	\$22,600	\$18,800
Survey	09/01/13	11/30/13	Completed	\$21,000	\$11,767
Construction	06/19/13	04/30/14	Completed	\$208,000	\$208,000
Extra Equipment	10/01/13	11/30/13	Completed	\$7,500	\$7,500
Ontario Pump Costs	10/01/13	11/30/13	Completed	\$19,967	\$19,967
CM/Testing Support	09/01/13	04/30/14	Completed	\$50,000	\$44,511
Contingency				\$43,033	
				\$424,300	\$362,745

Cost Sharing Document: Task Order No. 6 of the Master Agreement of 2014

Project Update:


This project is completed. IEUA staff is processing a final fee for the SWRCB construction stormwater permit.

Final Project Data:

Table 1 - Projected Basin Performance Summary in Acre-Feet per Year (AFY)

Scenario	Infiltration Rate	Stormwater Recharge	Supplemental Water Recharge	Total Annual Recharge
No. 1	0.13 ft./day	820 AFY	940 AFY	1,760 AFY
No. 2	0.24 ft./day	2,080 AFY	1,750 AFY	3,830 AFY

Figure 1- Image the of the temporary infiltration test cells constructed at Wineville







JURUPA PUMP STATION HVAC IMPROVEMENTS PROJECT NO. EN14040 STATUS UPDATE: OCTOBER 29, 2014

The Jurupa Pump Station (PS) is a key recharge facility that directly conveys storm water runoff, local runoff, imported and recycled water to Cell 1A at the RP-3 Basin. The PS is located on the north-east corner of Jurupa Basin which acts as a pass through basin for flows intercepted at the nearby San Sevaine Channel. The PS' electrical equipment, such as the motor control center, variable frequency drives (VFDs) and communication equipment, is critical to the operation of the pump station. With high temperatures experienced at the PS, vital controls and switches have been experiencing temperature related failures and shutdowns. The HVAC improvements will address these critical failures by installing a permanent air conditioning system, roof thermal insulation, controls, etc. for the electrical equipment at the Jurupa PS.

Schedule:


	Project Budget \$300,000		Actual Cos \$77,4			
<u>Phase</u>	<u>Start</u>	<u>Finish</u>	<u>Status</u>	Projected Cost	Actual Cost	
Project Development	09/02/13	10/30/13	Completed	\$3,000	\$3,031	
Pre-design	10/31/13	03/03/14	Completed	\$5,000	\$2,731	
Proposal	03/04/14	05/14/14	Completed	\$12,000	\$7,257	
Design/Build	05/14/14	10/06/14	Completed	\$186,000	\$64,455	
				\$206,000	\$77,474	

Cost Sharing Document: Task Order No. 5 of the Master Agreement of 2014

Project Update:

This project is completed.

Project Photos:



Existing MCC control panel



Existing pumping system



Installed AC unit



Installed ceiling insulation and AC air ducting





SAN SEVAINE IMPROVEMENTS PROJECT PROJECT NO. EN13001 STATUS UPDATE: OCTOBER 29, 2014

San Sevaine basins consist of five, soft-bottomed basins along the San Sevaine Channel. The basins encompass approximately 93 acres with the potential to recharge up to 8,500 acre-feet per year (AFY) of recycled water (RW), storm water (SW) and imported water. The basins currently operate by delivering most flow to Basin No. 5, which has the lowest infiltration rate as compared to the other basins. This has limited current recharge to approximately 500 AFY.

As part of the 2013 Amendment to the 2010 Recharge Master Plan Update, this Project will evaluate, design and construct basin improvements needed to maximize infiltration and recharge capture at the San Sevaine Basins. Depending upon the final recommendation from the preliminary development report, either one or more of the following designs may be implemented as part of construction: (1) a new stormwater/recycled water pump station and pipeline, (2) extend the existing RW pipeline, (3) re-grade and deepen basin, (4) construct internal berms.

Schedule:

	Project Budget \$3,550,000*		-	st to Date 7,565	
<u>Phase</u>	<u>Start</u>	<u>Finish</u>	<u>Status</u>	Projected Cost	Actual Cost
Pre-design	10/01/12	12/18/14	In Progress	\$252,300	\$89,153
Environmental Impact	09/24/14	04/08/15	In Progress	\$32,200	\$0
Design	02/19/15	08/24/15	Not Started	\$216,200	\$0
Permits	09/24/14A	03/01/16	In Progress	\$107,300	\$18,412
Bid and Award	09/08/15	11/23/15	Not Started	\$11,600	\$0
Construction	03/01/16	06/07/17	Not Started	\$2,930,400	\$0
				\$3,550,000	\$107,565

^{*}The project budget was in the July 2014 status update amended from \$2.5 Million to match the projected budget within the approved 2013 Recharge Master Plan Update.

The project was approved for a \$750,000 grant from the Department of Water Resources through the Santa Ana Watershed Project authority as part of Proposition 84.

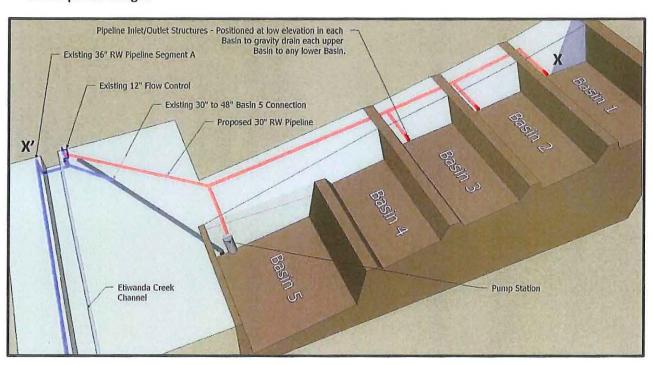
Cost Sharing Document: Task Order No. 8 of the Master Agreement of 2014

Project Update:

The completed preliminary design report recommended to construct a stormwater pump station within Basin 5 and to extend the existing RW pipeline to Basins 1, 2, and 3. This option is expected to provide 4,000 to 8,100 AFY of recycled water and 642 AFY of stormwater at a revised capital cost of \$6,720,000. The original project scope was to pump storm water to just Basin 3 and investigate and potentially either make some modifications to Basin 5 to increase the infiltration potential or run RW piping to Basin 3. Preliminary results of the geotechnical investigation indicate that it is not cost effective to make modifications to Basin 5.

The PDR recommendation will increase the project scope and budget which will be presented for discussion during November's Joint Recharge Committee Meeting.

Conceptual Design:



Isometric View of the Recommended Basin Improvement
Pump Station in Basin 5 and Extension of the Recycled Water Pipeline to Basins 1, 2, and 3





GWR SCADA UPGRADES PROJECT NO. EN14047 STATUS UPDATE: OCTOBER 29, 2014

The Inland Empire Utilities Agency's existing Supervisory Control & Data Acquisition (SCADA) system is comprised of a wide range of equipment that is located at various remote sites and facilities throughout the IEUA's RW and GWR facilities. During the master planning process, a thorough and comprehensive review and evaluation of the recycled water and groundwater recharge SCADA system was conducted. The Master Plan recommended SCADA upgrades to the RW and GWR SCADA systems. The purpose of these upgrades will provide the foundation of a robust, reliable and seamless control system that will sustain and support the continued growth of the RW and GWR programs.

Schedule:

	<u>Project Bud</u> \$892,00		Actual Cost t \$37,47			
<u>Phase</u>	<u>Start</u>	<u>Finish</u>	<u>Status</u>	Projected Cost	Actual Cost	
Project Development	11/11/11	02/24/14	Completed	\$927	\$422	
Design	02/26/14	01/22/15	In Progress	\$129,900	\$37,057	
Permits	09/12/14	01/22/15	In Progress	\$10,000	\$0	
Bid and Award	01/23/15	03/15/15	Not Started	\$428	\$0	
Construction	03/15/15	04/16/16	Not Started	\$750,745	\$0	
			5	\$892,000	\$37,479	


This project qualified for a \$139,650 grant and a 1% interest 30-year loan at \$740,145 from the Santa Ana Project Water Authority and Clean Water State Revolving Fund loan program respectively.

Cost Sharing Document: Task Order No. 4 of the Master Agreement of 2014

Project Update:

The design consultant, MSO Technologies, is scheduled to finalize all design by January 22, 2015. Following design will be the bidding phase, and construction to upgrade the initial five GWR sites is scheduled for March 2015.

Project Photo:



San Sevaine turnout control panel





COMMUNICATION UPGRADES PROJECT NO. EN12019 STATUS UPDATE: OCTOBER 29, 2014

This project will transition the communication equipment within the remote GWR and RW sites (totaling over 20 sites) onto the new, faster and more reliable communication network. The upgrade will replace the radio equipment for each site and add several new communication towers to send all communication onto the Agency's new 18GHz Motorola network back-haul. The Communication System Upgrades anticipates all remote sites to be upgraded for integration with the new communication network, and seven monopoles necessary to improve the line-of-sight communication. After the completion of a predesign study, which will determine the required location and number of towers, the project will move forward with a design/build approach in implementing the communication upgrades.

Schedule:

	<u>Project Budge</u> \$1,245,000		Actual Cost to \$171,674		
<u>Phase</u>	<u>Start</u>	<u>Finish</u>	<u>Status</u>	Projected Cost	Actual Cost
Project Development	11/11/11	01/17/14	Completed	\$5,771	\$5,000
Pre-Design	01/20/14	11/27/14	In Progress	\$130,000	\$129,410
RFP/Solicitation	11/30/15	02/18/15	In Progress	\$44,000	\$37,264
Design/Construction	02/19/15	08/31/15	Not Started	\$1,065,229	\$0
				\$1,245,000	\$171,674

This project qualified for a \$192,850 grant and a 1% interest 30-year loan at \$1,022,105 from the Clean Water State Revolving Fund loan program, as part of the Proposition 50 grant program, and a Department of Water Resources Proposition 84 grant program through Santa Ana Project Water Authority.

Cost Sharing Document: Task Order No. 3 of the Master Agreement of 2014

Project Update:

By February 2015, staff will contract the Design/Build services to a qualified communication contractor. Currently staff is finalizing the scope to replace the communication system at all GWR sites without the addition of new communication towers. The sites that required towers will be addressed as part of the RMPU or later projects.

The following table summarizes Dahl's findings:

Site	Remote Site	Distance	Tower Height (Feet)	Antenna Height
8th Street Basin	6-B	6.3 miles	Existing 55'	40' or above
Brooks Street Basin	6-B	10.8 miles	Existing 55'	55'
CB-11 MWD Turnout	6-B	1.6 miles	No tower (Need at least 45')	40' or above
CB-14 MWD Turnout	6-B	3.8 miles	No tower (Need at least 25')	20' or above
CB-15 MWD Turnout	6-B	2.5 miles	No tower (Need at least 20')	15' or above
CB-18 MWD Turnout	6-B	5.2 miles	No tower (Need at least 35')	30' or above
CB-20 MWD Turnout	6-B	4.8 miles	Need 10' extension on 25' square	30' or above
			monopole or new 35' tower	
College Heights	CCWRF	8.2 miles	Exitsing 55'	40' or above
Declez Basin	6-B	10.2 miles	Existing 55'	40' or above
Ely 3 Basin	RP-1	0.5 miles	Existing 55'	15' or above
Grove Basin	6-B	10.8 miles	Existing 55'	40' or above
Hickory Basin	6-B	6.1 miles	Existing 55'	40' or above
Hickory FMM Turnout	RP-4	1.3 miles	Existing 55'	40' or above
Jurupa Basin	6-B	8.8 miles	Existing 55'	40' or above
Lower Day Basin	6-B	2.9 miles	Existing 55'	15' or above
Montclair Basin	CCWRF	7.3 miles	Existing 55'	40' or above
Orchard RW Turnout	6-B	10.2 miles	No tower (Need at least 20')	15' or above
RP-3	6-B	10.4 miles	Existing 55'	40' or above
San Sevaine 5RW Turnout	6-B	4.5 miles	Existing 55'	40' or above
San Sevaine Basin 5	6-B	4.6 miles	No tower (25' lamp post or new 25' tower)	25' or above
Turner Basin 1	6-B	6.4 miles	Existing 55'	40' or above
Turner Basin 4	6-B	6.4 miles	Existing 55'	50' or above
Upland Basin	CCWRF	8.0 miles	No tower (Need at least 45')	40' or above
Victoria Basin	6-B	4.7 miles	Existing 55'	40' or above
Wineville Basin	6-B	8.8 miles	No tower (Need at least 45')	40' or above

Sites that need attention





CB20 NOISE MITIGATION PROJECT NO. EN14038 STATUS UPDATE: OCTOBER 29, 2014

In 2010, a recharge basin turnout structure was constructed within the Metropolitan Water District's right-of-way in the residential area of the City of Upland. The turnout was to provide immediate access to available raw water for the purpose of groundwater storage. The Noise Mitigation Project is to reduce the impact of operating noise to the surrounding residences. Current sound studies reveal the facility generates noise levels above the allowable limits permitted by Upland's Ordinances. As a public service effort, IEUA and Chino Basin Watermaster initiated a capital project to design and build a sound enclosure by a qualified sound specialist. The objective is to maintain compliance with City Ordinance and reduce the impact of noise to nearby residents.

Schedule:

	Project Budge \$160,000	<u>et</u>	Actual Cost to \$28,865	<u>Date</u>	
Phase	<u>Start</u>	Finish	Status	Projected Cost	Actual Cost
Project Development	09/25/13	01/23/14	Completed	\$200	\$182
Design	01/24/14	11/26/14	In Progress	\$29,000	\$28,683
Construction	11/30/14	02/19/15	Not Started	\$130,800	\$0
				\$160,00	\$28,865

Cost Sharing Document: CBFIP, Phase II Cost Sharing Agreement of 2006

Project Update:

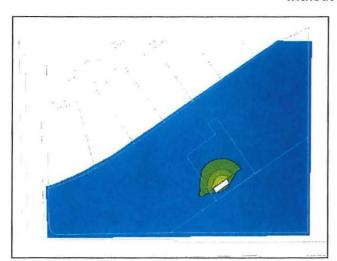
C.E. Pickup finalized the structural details last month and a final design package for review is scheduled for November 24.

Unfortunately, the schedule to fabricate the required material will extend the final completion date to mid-February 2015 because of a large backlog with the sound wall fabricator. The factory relocated to Lincoln, NE from its old location in the Bronx where it had been for 40 years. This has created a delay in their fabricating process. A typical 4 week timeframe for delivery is now at 12 weeks.

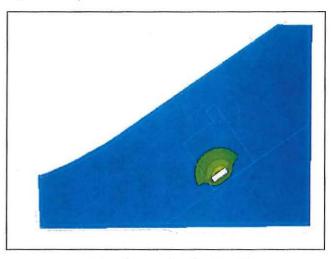
Staff is working with CE Pickup to find ways to reduce this delay.



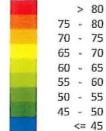
Estimated noise level at 1st level without mitigation



Estimated noise level at 1st level with mitigation



Estimated noise level at 2nd level with mitigation



Noise Level, dBA

October 29, 2014





PROJECT NO. EN12025 STATUS UPDATE: OCTOBER 29, 2014

The Hickory Basin Arizona Crossing Project designed and constructed a new soil cement access road and culvert over the inlet channel at the Hickory Basin. The purpose of the access road was to provide immediate maintenance and operational access for IEUA and San Bernardino Flood Control District (SBCFCD) personnel to the north area of the Basin without interrupting recharge or storm water detention operations. The goal of the project is to minimize maintenance costs and mitigate recharge interruptions due to basin dewatering when accessing critical pumping equipment for routine or emergency maintenance. Secondly, the access crossing was also a required condition with the Flood Control as part of a maintenance agreement to utilize the basin for continuous recharge. This project was a part of the Chino Basin Facilities Improvement Program, Phase II₂ which was deferred due to Flood Control permitting approvals. In January 2012, the project re-commenced bidding after receiving full permitting documents from the District.

Schedule:

				Cost to Date 20,417		
<u>Phase</u>	<u>Start</u>	<u>Finish</u>	<u>Status</u>	Projected Cost	Actual Cost	
Design	10/01/11	12/31/11	Completed	\$7,200	\$7,200	
Permits	10/01/11	01/12/12	Completed	\$2,000	\$1,518	
Bid and Award	01/12/12	03/21/12	Completed	\$1,200	\$307	
Construction	03/22/12	04/17/11	Completed	\$222,571	\$211,392	
Added Contingencies				\$100,000		
				\$332,971	\$220,417	

The added contingency was included into the project towards the later phase of construction to address potential change orders with the General Contractor.

Cost Sharing Document: CBFIP, Phase II Cost Sharing Agreement of 2006


Project Update:

In mid-September IEUA legal counsel informed staff that a settlement agreement was reached with Kaveh Engineering. The settlement was for \$55,000 which will be charged against the project. As soon as the cost is finalized, IEUA will coordinate with CBWM on addressing the reimbursement billing.

Project Photo:



Completed access road leading to the north side of Hickory Basin



Completed Arizona Crossing which spans the inlet channel





UPPER SANTA ANA RIVER WATERSHED HABITAT CONSERVATION PLAN PROJECT NO. RW15002 STATUS UPDATE: OCTOBER 29, 2014

The purpose of the Habitat Conservation Plan is to investigate and develop a plan to offset the biological impact of future water and recharge improvement projects in the Chino Basin area that have the potential to affect federally-listed endangered, threatened or special status species. This project will be a part of a regional plan with other proposed projects within the Upper Santa Ana River Region. The goal of the project is to identify in advance sites that may require biological offset/mitigation and avoid permitting delays on future RMPU projects or other identified recharge improvement projects.

Schedule:

Schedule:	Project Budget \$160,000		Actual Cost to Date \$0		
Phase	<u>Start</u>	<u>Finish</u>	<u>Status</u>	Projected Cost	Actual Cost
Investigate/Plan	07/01/14	06/30/17	In Progress	\$160,000	\$0
				\$160,000	\$0

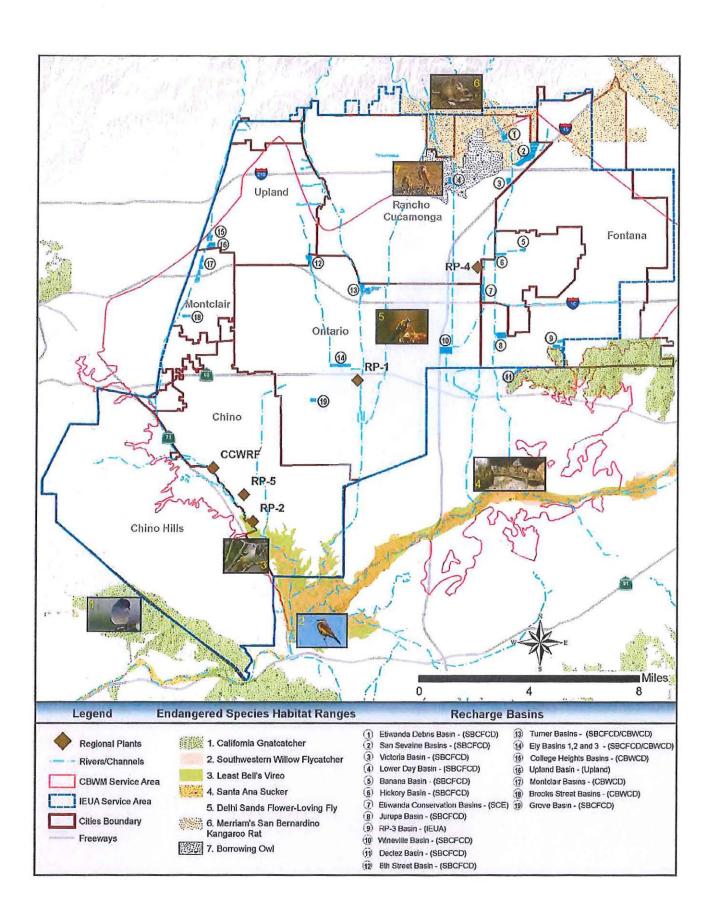
Cost Sharing Document: Task Order No. 7 of the Master Agreement of 2014

Project Update:

The HCP team has refined the covered activities for the proposed projects and is entering the hydraulic modeling phase. Hydraulic modeling will be used to determine the overall impacts to the Santa Ana River from all of the projects in the HCP (which include modifications to Wineville, Lower Day, San Sevaine, Victoria, and Montclair as per the RMPU) in terms of altered stream flows, discharge points, etc. and be the basis for the environmental and habitat impacts.

RMPU Projects	<u>Location</u>	Potential Species	
PID - 19a	Wineville Basin	DSF	
PID - 12	Lower Day Basin	SBKR,CAGN,BUOW	
PID-7	San Sevaine Basins (1-5)	SBKR	
PID - 11	Victoria Basin	SBKR	
PID-2	Montclair Basins (1-3)	CAGN	
DSF=Delhi Sands Flower-Low BUOW=Burrowing Owl	ving Fly; SBKR=Merriam's San Bernardino Kang	aroo Rat; CAGN=California Gnatcatcher;	

October 29, 2014







2013RMPU AMENDMENT YIELD ENHANCEMENT PROJECTS PROJECT NO. RW15003 STATUS UPDATE: OCTOBER 29, 2014

The 2013 Amendment to the 2010 Recharge Master Plan Update recommended that the yield enhancement projects listed below be implemented for preliminary-design, environmental review, permitting, and final design.

Basin Projects	Key Project Improvements	Yield	Recycled Water		
		acre-fee	t per year		
CSI Storm Water Basin	Improve the site as a new storage and recharge facility by deepening and removing over 36,000 cubic yard of soil	81	-		
Wineville, Jurupa, and RP3	Improve storage and recharge capacity by adding pumps and conveyance systems between basins and provide new diversion structures	3,166	2,905		
Sierra	Improve storage and recharge by removing over 40,000 cubic yards of soil - (<i>Removed –no longer feasible</i>)				
Declez Basin	ez Basin Improve storage and capacity by modifying existing or adding new structures				
Victoria Basin	Improve the infiltration rate and increase storage by removing settled deposits		=		
Turner Basin	Increase storage and recharge by raising the spillway height	66	-		
Ely Basin	Improve storage and recharge by removing 470,000 cubic yard of basin material	221	-		
Lower San Sevaine Basin	Construct a new storage flow through basin south-east of Victoria -(Sale Pending)	1,221	-		
Montclair Basins	Increase storage and recharge capacity by directing more channel flow	248	-		
	Total	5278	2,905		

Schedule:

	<u>Project Bud</u> \$8,122,5		Actual Cost	to Date	
Phase	<u>Start</u>	<u>Finish</u>	<u>Status</u>	Projected Cost	Actual Cost
Project Development	01/07/14	02/18/15	In Progress	\$58,100	-
Preliminary Design	02/19/15	06/30/16	Not Started	\$1,475,100	-
Environmental	02/19/15	06/30/16	Not Started	\$577,100	-
Design	07/01/16	12/29/17	Not Started	\$5,605,100	(5)
Permits	09/30/16	12/29/17	Not Started	\$407,100	-
				\$8,122,500	

Cost Sharing Document: Task Order No. 1 of the Master Agreement of 2014

Project Update:

The San Bernardino County Flood Control District is pending sale on 32 acres of their property which was the potential site to build the Lower San Sevaine Basin. Therefore, the project may no longer feasible. The proposed basin was to yield 1,221 AFY of stormwater for Management Zone 2.

Staff will withhold the Lower San Sevaine project from the upcoming Pre-Design RFP document with the recommendation to remove the project from the task order if the sale is completed.

Project Photo:



October 29, 2014





LOWER DAY RMPU IMPROVEMENTS PROJECT NO. RW15004 STATUS UPDATE: OCTOBER 29, 2014

This project will modify the existing intake structure and install pneumatic gates in the channel. The pneumatic gates will monitor and self-adjust to maintain a water level or rate of discharge over the gate structure in accordance with an established programmable logic controller. The basin's existing embankment will be evaluated and reconstructed to meet the requirements of a dam embankment with the Division of Safety of Dams. Improvement on the embankment may include excavation and keying to prevent piping and seepage.

The potential increase in recharge with the inlet is 1,469 acre-feet per year as per 2010 RMPU.

Schedule:


Selledule.	<u>Project Bu</u> \$2,480,0		Actual Cost \$1,52					
Phase	<u>Start</u>	<u>Finish</u>	<u>Status</u>	Projected Cost	Actual Cost			
Project Development	07/01/14	12/17/14	In Progress	\$25,000	\$1,523			
Pre-Design	12/18/14	04/10/15	Not Started	\$30,000	2			
Design	04/13/15	11/05/15	Not Started	\$145,275	-			
Environmental Impact	05/29/15	10/10/17	Not Started	\$76,200	: ••			
Permits	07/28/15	06/01/16	Not Started	\$66,000	:-::			
Bid and Award	06/02/16	08/26/16	Not Started	9,000	:=.			
Construction	08/29/16	01/16/18	Not Started	\$2,128,525				
				\$2,480,000	\$1,523			

Cost Sharing Document: Task Order No. 2 of the Master Agreement of 2014


Project Update:

Staff is scheduled to have a consultant contracted to begin preliminary design efforts by mid-December.

Project Photo:

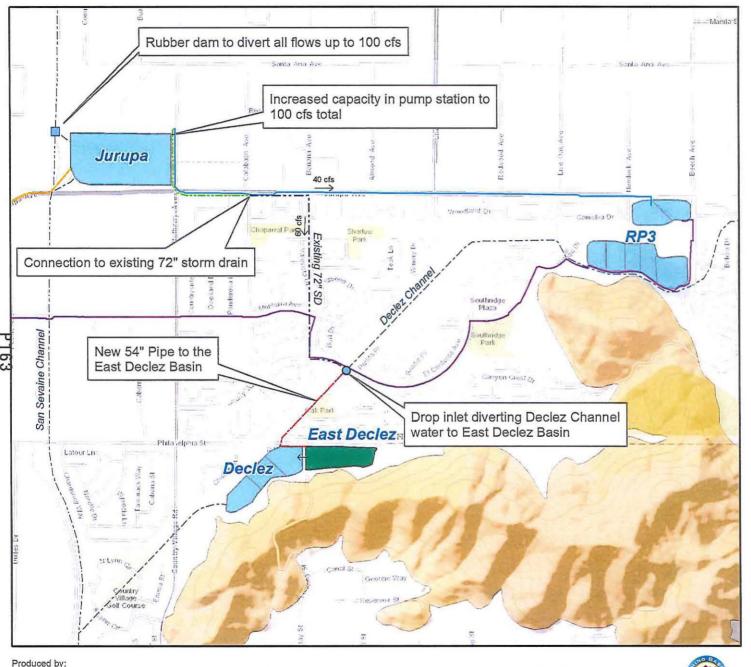


Aerial photo of the project site



Field photo showing the location of the proposed improvement to the existing channel to increase storm water capture

October 29, 2014 Page 2



Planned Structures for the East Declez Basin Project

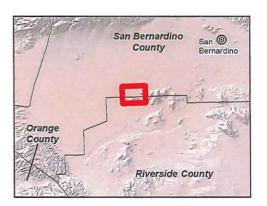
- Rubber Dam
- 0 Drop Inlet

Piping Infrastructure

- Jurupa Force Main
- Wineville Recycled Water Pipeline
 - Proposed Pipe from Wineville Basin (PID 23a)
- 54" Diversion Pipe
- 42" Pipe from Jurupa Basin to Existing Storm Drain

Basins

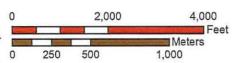
- Existing
- Proposed East Declez Basin



East Declez Basin **Project Alternative 2b**



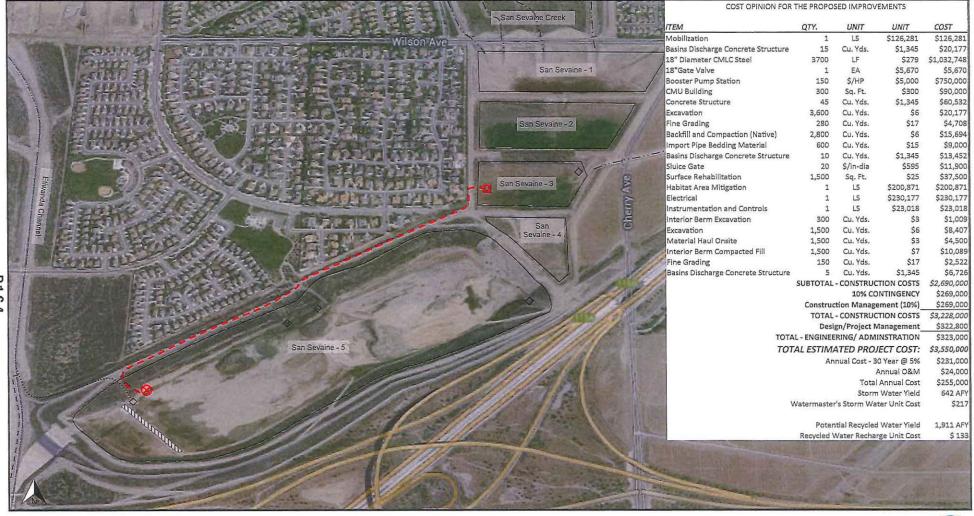
Author: GAR Date: 11/19/2014 Name: EDeclez Alt2b







Implementation of 2013 Amendment to the 2010 RMPU





AIIIII

San Sevaine Basin

Internal Berm

Stream/Flood Control Channel

Existing SD for RW conveyance Storm Drain Basin Inlet

- - - - Operating RW Piping

- - - - New Piping

Added Pump Station

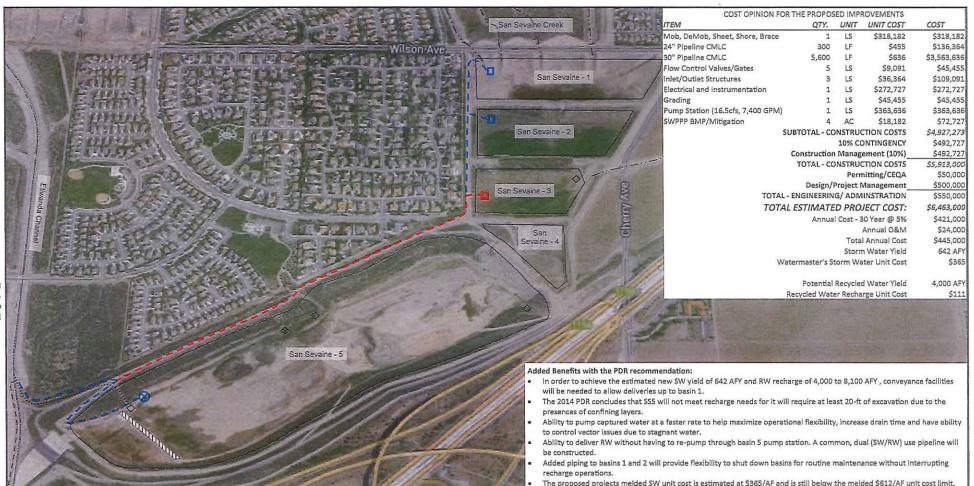


New Outlet Structure





SAN SEVAINE BASIN RECHARGE IMPROVEMENTS AS PROPOSED IN THE 2013 RMPU (PID 7)





ATITITE

San Sevaine Basin

Internal Berm

Stream/Flood Control Channel

i Control Channel -

0

Operating RW Piping

 Fyisting SD for RW con

Existing SD for RW conveyance Storm Drain Basin Inlet --- New Piping

Added Pump Station
New Outlet Structure



Additional New Piping

Larger Pump Station



Additional New Outlet Structure



With the loss of developing the Lower San Sevaine Basin (PID 12), the importance of raising San Sevaine Basin's recharge capacity to include basin 1 and 2 would provide a greater benefit than capturing the loss flow further downstream.



SAN SEVAINE BASIN RECHARGE IMPROVEMENTS
AS PROPOSED IN THE PROJECT DEVELOPMENT REPORT

THIS PAGE

HAS
INTENTIONALLY
BEEN LEFT
BLANK
FOR PAGINATION

CHINO BASIN WATERMASTER

V. <u>INFORMATION</u>

4. RMPU Status Report

2013 Amendment to 2010 RMPU Implementation

Status Report- December 2014

Schedule:

Figure 8-3
Implementation Plan and Schedule

Implementation Step	Project Type (PS or	Implementation Period												
	YE)	2014		1 2	2015		2016		2017		2018		2019	
Determine Need and Reline Production Sustainability Projects	PS													
Contact Sand and Gravel Companies	YE	H	T)	+21										
Develop Watermaster and the IEUA Yield Enhancement Project Implementation Agreement	YE		I											
Consider Appropriative Pool New Yield and Cost Allocation Agreement	YE													
Develop Flood Control and Water Conservation Agreement	YE													
Develop an Implementation Agreement among the Parties Participating in the Production Sustainability Project(s)	PS				2							94	Neroev	
Develop Appropriative Pool Production Sustainability Cost Allocation Agreement	PS													
Pzepare Preliminary Design of Recommended Yield Enhancement Projects	YE					#								
Prepare Environmental Documentation for Yield Enhancement Projects	ΥE													
Select Final Set of Yield Enhancement Projects from the 2013 RMPU for Implementation and Finalize Capital Requirements	YE						*							
Prepare Preiminary Design of Recommended Production Sustainability Projects	PS													
Prepare Environmental Oocumentairen for Production Sustainability Projects	PS ⁱ							6						
Sefect Final Set of Production Sustainability Projects from the 2013 RMPU for Implementation and Finalize Capital Requirements	P5								*					
Prepare Final Designs and Acquire Permits for Production Sustamability Projects	PS													
Prepare Final Designs and Acquire Permits for Yield Enhancement Projects	YE													
Construct 2013 RMPU Amendment Production Sustainability Projects	PS													
Construct 2013 RMPU Amendment Yield Enhancement Projects	YE													

^{* -} Decision Point Milestone

S V.Landy (SAMAGAVP_implace-reses) (September 1882 SMP) (Indicate a land of the Consequent of the Consequency of the Consequent of the Con

THIS PAGE

HAS
INTENTIONALLY
BEEN LEFT
BLANK
FOR PAGINATION

Status:

Determine Need and Refine Production Sustainability Projects

Effort is underway. JCSD is the lead on this and is working with IEUA, Ontario, MVWD, FWC to refine sustainability project options. Ontario is seeking their board approval for a project with Ontario which could increase recharge by two thousand acre feet. Jurupa has asked the Joint Projects Committee to evaluate the East Declez project along the RMPU project criteria for possible consideration by the parties. IEUA has proposed changing the scale of San Sevaine Basins (PID 7) to pump into basin 1 instead of 3 to increase storm and recycled water yield. A cost comparison has been distributed to the Joint Projects Committee members to evaluate.

Contact Sand and Gravel Companies

The effort to have material removed from Turner Basin is nearly complete. To move material from other basins is it necessary to first complete the Preliminary Design Report to allow for an assessment of volume of material available for removal. A site-specific characterization is of soils is also required. Preliminary contact with sand and gravel companies has been made and there is interest; there are a number of considerations to be addressed since these companies prefer not to be tied to an IEUA/WM schedule, rather they would prefer to be driven by the needs of development-related construction projects. As of December, negotiations are continuing.

<u>Develop WM and IEUA Yield Enhancement Project Implementation Agreement</u>
This was completed and Task Order and the Master Agreement have been signed by both IEUA and CBWM Boards.

Consider AP New Yield Cost Allocation Agreement

For the last few months the Safe Yield Recalculation effort has absorbed most of the attention of the parties. A draft concept was created and shared with the Pool Chair. It can be introduced for Pool consideration as the Pool wishes.

Develop Flood Control and Water Conservation Agreement

IEUA and WM have met and exchanged correspondence with San Bernardino County Flood Control District to expand the Four Party Agreement to include all facilities necessary for RMPU Implementation. IEUA and WM have also met with CBWCD to discuss the CBWCD facilities that are involved in the RMPU Implementation. As of December, negotiations are ongoing.

Agreement with Property Owners

Contact with SBCFCD and CBWCD has been made through above-mentioned process. The Sierra Basin is no longer considered a potential project due to the City of Fontana stating that the basin is to be repurposed in the future. Lower San Sevaine (PID 17) property has sold at auction; status is "ongoing due diligence by potential buyer". IEUA is working with CSI on a wastewater issue and is discussing the potential of using that basin for the project contemplated in the RMPU. As of December, discussions are ongoing

Monitoring, Reporting, and Accounting Long-Term Average Net New Stormwater Recharge Request for MS4 and new storm water documentation has been sent out and responses have been coming in. The original due date for the request was November 21st, but due to questions and a need to clarify the original request for data, the deadline has been extended.