# CHINO BASIN WATERMASTER



# **NOTICE OF MEETINGS**

# Thursday, April 13, 2017

9:00 a.m. – Appropriative Pool Meeting 11:00 a.m. – Non-Agricultural Pool Meeting 1:30 p.m. – Agricultural Pool Meeting

AT THE CHINO BASIN WATERMASTER OFFICES
9641 San Bernardino Road
Rancho Cucamonga, CA 91730
(909) 484-3888

# CHINO BASIN WATERMASTER

# Thursday, April 13, 2017

9:00 a.m. – Appropriative Pool Meeting 11:00 a.m. – Non-Agricultural Pool Meeting 1:30 p.m. – Agricultural Pool Meeting

# **POOL AGENDAS**

# CHINO BASIN WATERMASTER APPROPRIATIVE POOL MEETING

9:00 a.m. – April 13, 2017

#### WITH

Mr. Todd Corbin, Chair Mr. Justin Scott-Coe, Vice-Chair

At The Offices Of
Chino Basin Watermaster
9641 San Bernardino Road
Rancho Cucamonga, CA 91730

# **AGENDA**

## **CALL TO ORDER**

#### **AGENDA - ADDITIONS/REORDER**

#### I. CONSENT CALENDAR

Note: All matters listed under the Consent Calendar are considered to be routine and non-controversial and will be acted upon by one motion in the form listed below. There will be no separate discussion on these items prior to voting unless any members, staff, or the public requests specific items be discussed and/or removed from the Consent Calendar for separate action.

#### A. MINUTES

- 1. Minutes of the Appropriative Pool Special Meeting held March 8, 2017 (Page 1)
- 2. Minutes of the Appropriative Pool Meeting held March 9, 2017 (Page 3)

#### **B. FINANCIAL REPORTS**

- 1. Cash Disbursements for the month of February 2017 (Page 21)
- 2. Watermaster VISA Check Detail for the month of February 2017 (Page 31)
- 3. Combining Schedule for the Period July 1, 2016 through February 28, 2017 (Page 35)
- 4. Treasurer's Report of Financial Affairs for the Period February 1, 2017 through February 28, 2017 (*Page 39*)
- 5. Budget vs. Actual Report for the Period July 1, 2016 through February 28, 2017 (Page 43)

#### C. APPLICATION FOR RECHARGE (Page 69)

Notice of Application for Recharge: On March 20, 2017 San Antonio Water Company submitted an Application for Recharge for 1,500.000 acre-feet to be recharged into basins along the San Antonio Channel.

#### D. WATER TRANSACTIONS

- 1. Notice of Sale or Transfer The purchase of 1,100.000 acre-feet of water from Santa Ana River Water Company by Jurupa Community Services District. This purchase is made from Santa Ana River Water Company's Annual Production Right / Operating Safe Yield first, then any additional from storage. (*Page 77*)
- 2. Notice of Sale or Transfer The purchase of 11.866 acre-feet of water from Santa Ana River Water Company by Jurupa Community Services District. This purchase is made from Santa Ana River Water Company's storage account. (*Page 87*)

#### E. APPLICATIONS FOR LOCAL SUPPLEMENTAL STORAGE AGREEMENT

- 1. Notice of Application for a Local Storage Agreement The City of Ontario has submitted an application for a Local Storage Agreement for 20,000 acre-feet dated January 26, 2012 that has been placed in the City's Local Supplemental Storage Account. (*Page 100*)
- 2. Notice of Application for a Local Storage Agreement The City of Ontario has submitted an application for a Local Storage Agreement for 8,569.789 acre-feet dated April 7, 2017 that has been placed in the City's Local Supplemental Storage Account. (*Page 108*)

#### II. BUSINESS ITEMS

# A. RULES AND REGULATIONS UPDATE (DISCUSSION ONLY)

## III. REPORTS/UPDATES

#### A. LEGAL COUNSEL REPORT

- 1. Safe Yield Reset
- 2. Rules and Regulations Update

#### **B. ENGINEER REPORT**

- SGMA Annual Reporting, Maximum Benefit Annual Report, Diversion Permit Annual Report, and SB88 Compliance
- 2. Ground-Level Monitoring and Prado Basin Habitat Sustainability Programs
- 3. RMPU Project Support and MPI Analysis on SAWCo Recharge Application
- 4. Model Update and Required Demonstrations
- 5. Supplemental Water Recharge Procedures

#### C. CFO REPORT

1. Fiscal Year 2017/18 Budget

#### D. GM REPORT

- 1. SGMA Update
- 2. Ambient Water Quality Study
- 3. Santa Ana River Watershed Status Report
- 4. RMPU Project 2: Montclair Basins Alternative Approach
- 5. Other

#### IV. INFORMATION

- 1. Cash Disbursements for March 2017 (Page 115)
- 2. Recharge Investigations and Projects Committee (RIPCom) (*Page 125*)
- 3. Ground-Level Monitoring Status Report (Quarterly) (*Page 145*)
- 4. South Archibald and Chino Airport Plumes Status Report (Quarterly) (Page 151)
- 5. RMPU Status Report (Quarterly) (Page 161)
- 6. Santa Ana River Watershed Status Report (Quarterly) (*Page 165*)

## V. POOL MEMBER COMMENTS

## VI. OTHER BUSINESS

# VII. CONFIDENTIAL SESSION - POSSIBLE ACTION

Pursuant to the Appropriative Pool Rules & Regulations, a Confidential Session may be held during the Watermaster Pool meeting for the purpose of discussion and possible action.

1. Appropriative Pool Strategic Planning Discussion

## VIII. <u>FUTURE MEETINGS AT WATERMASTER</u>

4/11/17	Tue	9:00 a.m.	Ground-Level Monitoring Committee
4/13/17	Thu	9:00 a.m.	Appropriative Pool
4/13/17	Thu	11:00 a.m.	Non-Agricultural Pool
4/13/17	Thu	1:30 p.m.	Agricultural Pool
4/20/17	Thu	8:00 a.m.	Appropriative Pool Strategic Planning (Confidential Session Only)
4/20/17	Thu	9:00 a.m.	Advisory Committee
4/20/17	Thu	9:30 a.m.	Recharge Investigations and Projects Committee (RIPCom)
4/25/17	Tue	1:00 p.m.	FY 17/18 Budget Workshop #1
4/27/17	Thu	11:00 a.m.	Watermaster Board

All Watermaster meeting dates can be found on our website at the "View Schedules" button on the Home Page, and also accessible at this link: <a href="http://www.cbwm.org/calendar.pdf">http://www.cbwm.org/calendar.pdf</a>

#### ADJOURNMENT

THIS PAGE

HAS
INTENTIONALLY
BEEN LEFT
BLANK
FOR PAGINATION

# CHINO BASIN WATERMASTER NON-AGRICULTURAL POOL MEETING

11:00 a.m. – April 13, 2017 **WITH** 

Mr. Brian Geye, Chair
Mr. Bob Bowcock, Vice-Chair
(800) 930-9525 PASS CODE: 917924
Call can be taken at
Chino Basin Watermaster
9641 San Bernardino Road
Rancho Cucamonga, CA 91730

# **AGENDA**

#### **CALL TO ORDER**

**ROLL CALL** 

## AGENDA - ADDITIONS/REORDER

# I. BUSINESS ITEMS - ROUTINE

#### A. MINUTES

1. Minutes of the Non-Agricultural Pool Meeting held March 9, 2017 (Page 7)

## **B. FINANCIAL REPORTS**

- 1. Cash Disbursements for the month of February 2017 (Page 21)
- 2. Watermaster VISA Check Detail for the month of February 2017 (Page 31)
- 3. Combining Schedule for the Period July 1, 2016 through February 28, 2017 (Page 35)
- 4. Treasurer's Report of Financial Affairs for the Period February 1, 2017 through February 28, 2017 (*Page 39*)
- 5. Budget vs. Actual Report for the Period July 1, 2016 through February 28, 2017 (*Page 43*)

#### C. APPLICATION FOR RECHARGE (Page 69)

Notice of Application for Recharge: On March 20, 2017 San Antonio Water Company submitted an Application for Recharge for 1,500.000 acre-feet to be recharged into basins along the San Antonio Channel.

#### D. WATER TRANSACTIONS

- 1. Notice of Sale or Transfer The purchase of 1,100.000 acre-feet of water from Santa Ana River Water Company by Jurupa Community Services District. This purchase is made from Santa Ana River Water Company's Annual Production Right / Operating Safe Yield first, then any additional from storage. (*Page 77*)
- 2. Notice of Sale or Transfer The purchase of 11.866 acre-feet of water from Santa Ana River Water Company by Jurupa Community Services District. This purchase is made from Santa Ana River Water Company's storage account. (*Page 87*)

## E. APPLICATIONS FOR LOCAL SUPPLEMENTAL STORAGE AGREEMENT

1. Notice of Application for a Local Storage Agreement – The City of Ontario has submitted an application for a Local Storage Agreement for 20,000 acre-feet dated January 26, 2012 that has been placed in the City's Local Supplemental Storage Account. (*Page 100*)

2. Notice of Application for a Local Storage Agreement – The City of Ontario has submitted an application for a Local Storage Agreement for 8,569.789 acre-feet dated April 7, 2017 that has been placed in the City's Local Supplemental Storage Account. (*Page 108*)

## II. BUSINESS ITEMS

# A. MEMBER STATUS CHANGES (For Discussion and Possible Action)

- 1. Any proposed transfer of Safe Yield by a Member.
- 2. Any transfer of Safe Yield that has actually closed or been completed.
- 3. Any change in name or corporate identity of a Member (such as results from a merger or filing of a change of name certificate).
- 4. Any change in the name of a representative or alternate representative of a Member, or a change in e-mail address for either such person.

#### III. REPORTS/UPDATES

#### A. LEGAL COUNSEL REPORT

- 1. Safe Yield Reset
- 2. Rules and Regulations Update

#### **B. ENGINEER REPORT**

- 1. SGMA Annual Reporting, Maximum Benefit Annual Report, Diversion Permit Annual Report, and SB88 Compliance
- 2. Ground-Level Monitoring and Prado Basin Habitat Sustainability Programs
- 3. RMPU Project Support and MPI Analysis on SAWCo Recharge Application
- 4. Model Update and Required Demonstrations
- 5. Supplemental Water Recharge Procedures

#### C. CFO REPORT

1. Fiscal Year 2017/18 Budget

#### D. GM REPORT

- 1. SGMA Update
- 2. Ambient Water Quality Study
- 3. Santa Ana River Watershed Status Report
- 4. RMPU Project 2: Montclair Basins Alternative Approach
- 5. Other

#### IV. INFORMATION

- 1. Cash Disbursements for March 2017 (Page 115)
- 2. Recharge Investigations and Projects Committee (RIPCom) (Page 125)
- 3. Ground-Level Monitoring Status Report (Quarterly) (Page 145)
- 4. South Archibald and Chino Airport Plumes Status Report (Quarterly) (Page 151)
- 5. RMPU Status Report (Quarterly) (Page 161)
- 6. Santa Ana River Watershed Status Report (Quarterly) (Page 165)

#### V. POOL MEMBER COMMENTS

# VI. OTHER BUSINESS

# VII. CONFIDENTIAL SESSION - POSSIBLE ACTION

Pursuant to the Non-Agricultural Pool Rules & Regulations, a Confidential Session may be held during the Watermaster Pool meeting for the purpose of discussion and possible action.

- 1. Safe Yield Reset
- 2. Non-Agricultural Pool Legal Services Budget for FY 2017/18

# VIII. <u>FUTURE MEETINGS AT WATERMASTER</u>

4/11/17	Tue	9:00 a.m.	Ground-Level Monitoring Committee
4/13/17	Thu	9:00 a.m.	Appropriative Pool
4/13/17	Thu	11:00 a.m.	Non-Agricultural Pool
4/13/17	Thu	1:30 p.m.	Agricultural Pool
4/20/17	Thu	8:00 a.m.	Appropriative Pool Strategic Planning (Confidential Session Only)
4/20/17	Thu	9:00 a.m.	Advisory Committee
4/20/17	Thu	9:30 a.m.	Recharge Investigations and Projects Committee (RIPCom)
4/25/17	Tue	1:00 p.m.	FY 17/18 Budget Workshop #1
4/27/17	Thu	11:00 a.m.	Watermaster Board

All Watermaster meeting dates can be found on our website at the "View Schedules" button on the Home Page, and also accessible at this link: <a href="http://www.cbwm.org/calendar.pdf">http://www.cbwm.org/calendar.pdf</a>

#### ADJOURNMENT

THIS PAGE

HAS
INTENTIONALLY
BEEN LEFT
BLANK
FOR PAGINATION

# CHINO BASIN WATERMASTER AGRICULTURAL POOL MEETING

1:30 p.m. – April 13, 2017

WITH

Mr. Bob Feenstra, Chair Mr. Jeff Pierson, Vice-Chair

At The Offices Of

Chino Basin Watermaster

9641 San Bernardino Road Rancho Cucamonga, CA 91730

# **AGENDA**

#### **CALL TO ORDER**

#### AGENDA - ADDITIONS/REORDER

#### I. CONSENT CALENDAR

Note: All matters listed under the Consent Calendar are considered to be routine and non-controversial and will be acted upon by one motion in the form listed below. There will be no separate discussion on these items prior to voting unless any members, staff, or the public requests specific items be discussed and/or removed from the Consent Calendar for separate action.

#### A. MINUTES

- 1. Minutes of the Agricultural Pool Special Meeting held on March 2, 2017 (Page 11)
- 2. Minutes of the Agricultural Pool Special Meeting held on March 8, 2017 (Page 13)
- 3. Minutes of the Agricultural Pool Meeting held on March 10, 2017 (Page 15)
- 4. Minutes of the Agricultural Pool Special Meeting held on March 20, 2017 (Page 19)

#### **B. FINANCIAL REPORTS**

- 1. Cash Disbursements for the month of February 2017 (Page 21)
- 2. Watermaster VISA Check Detail for the month of February 2017 (Page 31)
- 3. Combining Schedule for the Period July 1, 2016 through February 28, 2017 (Page 35)
- 4. Treasurer's Report of Financial Affairs for the Period February 1, 2017 through February 28, 2017 (*Page 39*)
- 5. Budget vs. Actual Report for the Period July 1, 2016 through February 28, 2017 (Page 43)

#### C. APPLICATION FOR RECHARGE (Page 69)

Notice of Application for Recharge: On March 20, 2017 San Antonio Water Company submitted an Application for Recharge for 1,500.000 acre-feet to be recharged into basins along the San Antonio Channel.

#### D. WATER TRANSACTIONS

- 1. Notice of Sale or Transfer The purchase of 1,100.000 acre-feet of water from Santa Ana River Water Company by Jurupa Community Services District. This purchase is made from Santa Ana River Water Company's Annual Production Right / Operating Safe Yield first, then any additional from storage. (*Page 77*)
- 2. Notice of Sale or Transfer The purchase of 11.866 acre-feet of water from Santa Ana River Water Company by Jurupa Community Services District. This purchase is made from Santa Ana River Water Company's storage account. (*Page 87*)

# E. APPLICATIONS FOR LOCAL SUPPLEMENTAL STORAGE AGREEMENT

- 1. Notice of Application for a Local Storage Agreement The City of Ontario has submitted an application for a Local Storage Agreement for 20,000 acre-feet dated January 26, 2012 that has been placed in the City's Local Supplemental Storage Account. (*Page 100*)
- 2. Notice of Application for a Local Storage Agreement The City of Ontario has submitted an application for a Local Storage Agreement for 8,569.789 acre-feet dated April 7, 2017 that has been placed in the City's Local Supplemental Storage Account. (*Page 108*)

#### II. BUSINESS ITEMS

A. OLD BUSINESS

#### III. REPORTS/UPDATES

#### A. LEGAL COUNSEL REPORT

- 1. Safe Yield Reset
- 2. Rules and Regulations Update

#### **B. ENGINEER REPORT**

- 1. SGMA Annual Reporting, Maximum Benefit Annual Report, Diversion Permit Annual Report, and SB88 Compliance
- 2. Ground-Level Monitoring and Prado Basin Habitat Sustainability Programs
- 3. RMPU Project Support and MPI Analysis on SAWCo Recharge Application
- 4. Model Update and Required Demonstrations
- 5. Supplemental Water Recharge Procedures

#### C. CFO REPORT

1. Fiscal Year 2017/18 Budget

#### D. GM REPORT

- 1. SGMA Update
- 2. Ambient Water Quality Study
- 3. Santa Ana River Watershed Status Report
- 4. RMPU Project 2: Montclair Basins Alternative Approach
- 5. Other

#### IV. INFORMATION

- 1. Cash Disbursements for March 2017 (Page 115)
- 2. Recharge Investigations and Projects Committee (RIPCom) (*Page 125*)
- 3. Ground-Level Monitoring Status Report (Quarterly) (Page 145)
- 4. South Archibald and Chino Airport Plumes Status Report (Quarterly) (Page 151)
- 5. RMPU Status Report (Quarterly) (Page 161)
- 6. Santa Ana River Watershed Status Report (Quarterly) (Page 165)

#### V. POOL DISCUSSION

- 1. Chairman's Update
- 2. Pool Member Comments
- 3. Prior Month's Compensation Form

#### VI. OTHER BUSINESS

# VII. CONFIDENTIAL SESSION - POSSIBLE ACTION

Pursuant to the Agricultural Pool Rules & Regulations, a Confidential Session may be held during the Watermaster Pool meeting for the purpose of discussion and possible action.

# VIII. FUTURE MEETINGS AT WATERMASTER

4/11/17	Tue	9:00 a.m.	Ground-Level Monitoring Committee
4/13/17	Thu	9:00 a.m.	Appropriative Pool
4/13/17	Thu	11:00 a.m.	Non-Agricultural Pool
4/13/17	Thu	1:30 p.m.	Agricultural Pool
4/20/17	Thu	8:00 a.m.	Appropriative Pool Strategic Planning (Confidential Session Only)
4/20/17	Thu	9:00 a.m.	Advisory Committee
4/20/17	Thu	9:30 a.m.	Recharge Investigations and Projects Committee (RIPCom)
4/25/17	Tue	1:00 p.m.	FY 17/18 Budget Workshop #1
4/27/17	Thu	11:00 a.m.	Watermaster Board

All Watermaster meeting dates can be found on our website at the "View Schedules" button on the Home Page, and also accessible at this link: <a href="http://www.cbwm.org/calendar.pdf">http://www.cbwm.org/calendar.pdf</a>

## **ADJOURNMENT**

THIS PAGE

HAS
INTENTIONALLY
BEEN LEFT
BLANK
FOR PAGINATION

# **CHINO BASIN WATERMASTER**

# I. CONSENT CALENDAR

A. MINUTES

- 1. Appropriative Pool Special Meeting held on March 8, 2017
- 2. Appropriative Pool Meeting held on March 9, 2017

# DRAFT MINUTES CHINO BASIN WATERMASTER APPROPRIATIVE POOL – SPECIAL MEETING

March 8, 2017

The Appropriative Pool special meeting was held at the offices of Chino Basin Watermaster located at 9641 San Bernardino Road, Rancho Cucamonga, CA on March 8, 2017.

APPROPRIATIVE POOL MEMBERS PRESENT

Todd Corbin, Chair

Justin Scott-Coe, Vice-Chair

Van Jew

Rosemary Hoerning

Teri Layton
Dave Crosley

Seth Zielke Eric Tarango for Cris Fealy

Darron Poulsen

Ron Craig

Jurupa Community Services District

Monte Vista Water District

Monte Vista Irrigation Company

City of Upland

San Antonio Water Company

City of Chino

Fontana Union Water Company

Fontana Water Company

City of Pomona City of Chino Hills

WATERMASTER STAFF PRESENT

Peter Kavounas

Joseph Joswiak

Anna Truong

Edgar Tellez Foster

Frank Yoo

Justin Nakano

General Manager Chief Financial Officer

Executive Services Director/Board Clerk

Senior Environmental Engineer

Water Resources Senior Associate Water Resources Senior Associate

WATERMASTER CONSULTANTS PRESENT

Brad Herrema

Brownstein Hyatt Farber Schreck, LLP

**OTHERS PRESENT** 

Braden Yu

Eduardo Espinoza

Amanda Coker

Jimmy Gutierrez

Sylvie Lee

Raul Garibay

Sheri Rojo

John Schatz

Cucamonga Valley Water District

Cucamonga Valley Water District

City of Chino

Law Office of Jimmy Gutierrez

Inland Empire Utilities Agency

City of Pomona

Basin Creek Consulting

John J. Schatz, Attorney at Law

#### CALL TO ORDER

Chair Corbin called the Appropriative Pool special meeting to order at 1:01 p.m.

#### **AGENDA - ADDITIONS/REORDER**

None

## I. BUSINESS ITEMS

#### A. SAFE YIELD RESET

(0:00:20) Mr. Kavounas presented staff's preliminary analyses of the effects of the Court's Tentative Order on the Safe Yield Reset. A discussion ensued.

(0:11:15) Chair Corbin stepped out of the meeting.

(0:15:40) Mr. Ron Craig joined the meeting.

(0:45:11) Chair Corbin rejoined the meeting.

# II. CONFIDENTIAL SESSION - POSSIBLE ACTION None

# **ADJOURNMENT**

Chair Corbin adjourned the Appropriative Pool special meeting at 2:20 p.m.

	Secretary:
Approved:	

# **DRAFT MINUTES** CHINO BASIN WATERMASTER APPROPRIATIVE POOL MEETING

March 9, 2017

The Appropriative Pool meeting was held at the offices of Chino Basin Watermaster located at 9641 San Bernardino Road, Rancho Cucamonga, CA on March 9, 2017.

# **APPROPRIATIVE POOL MEMBERS PRESENT**

Todd Corbin, Chair

Justin Scott-Coe, Vice-Chair

Teri Lavton Ben Lewis

Van Jew

Jo Lynne Russo-Pereyra for Marty Zvirbulis

J. Arnold Rodriguez

Seth Zielke

Eric Tarango for Cris Fealy

Darron Poulsen Ron Craia

Dave Crosley Bob Page

Rosemary Hoerning

Scott Burton

# WATERMASTER STAFF PRESENT

Peter Kavounas Joseph Joswiak Edgar Tellez Foster

Anna Truong Frank Yoo Justin Nakano

# WATERMASTER CONSULTANTS PRESENT

Brad Herrema Mark Wildermuth Andy Malone

#### **OTHERS PRESENT**

Curtis Paxton Shaun Stone

Sheri Roio David De Jesus

Eunice Ulloa

Amanda Coker Raul Garibay

John Bosler

Braden Yu

Katie Gienger Marsha Westropp

John Schatz

Mark Kinsey

Jurupa Community Services District

Monte Vista Water District San Antonio Water Company Golden State Water Company Monte Vista Irrigation Company Cucamonga Valley Water District Santa Ana River Water Company Fontana Union Water Company

Fontana Water Company

City of Pomona City of Chino Hills City of Chino

County of San Bernardino

City of Upland City of Ontario

General Manager Chief Financial Officer

Senior Environmental Engineer

Executive Services Director/Board Clerk Water Resources Senior Associate Water Resources Senior Associate

Brownstein Hyatt Farber Schreck, LLP Wildermuth Environmental, Inc.

Wildermuth Environmental, Inc.

Chino Basin Desalter Authority Inland Empire Utilities Agency

Basin Creek Consulting

Three Valleys Municipal Water District Chino Basin Water Conservation District

City of Chino City of Pomona

Cucamonga Valley Water District Cucamonga Valley Water District

City of Ontario

Orange County Water District John J. Schatz, Attorney at Law

Monte Vista Water District

#### **CALL TO ORDER**

Chair Corbin called the Appropriative Pool meeting to order at 9:02 a.m.

#### **AGENDA - ADDITIONS/REORDER**

None

#### I. CONSENT CALENDAR

#### A. MINUTES

1. Minutes of the Appropriative Pool Meeting held February 9, 2017

#### **B. FINANCIAL REPORTS**

- 1. Cash Disbursements for the month of January 2017
- 2. Watermaster VISA Check Detail for the month of January 2017
- 3. Combining Schedule for the Period July 1, 2016 through January 31, 2017
- 4. Treasurer's Report of Financial Affairs for the Period January 1, 2017 through January 31, 2017
- 5. Budget vs. Actual Report for the Period July 1, 2016 through January 31, 2017

#### C. OBMP SEMI-ANNUAL STATUS REPORTS 2015-2 AND 2016-1

Recommend that the Advisory Committee recommend to the Watermaster Board to adopt the Semi-Annual OBMP Status Reports 2015-2 and 2016-1, along with filing a copy with the Court, subject to any necessary non-substantive changes.

#### D. WATER TRANSACTION

Notice of Water Transaction: The purchase of 3,000.000 acre-feet of water from Cucamonga Valley Water District by Fontana Water Company. This purchase is made from Cucamonga Valley Water District's storage account.

#### E. APPLICATION FOR RECHARGE

Notice of Application for Recharge: On February 15, 2017 Fontana Water Company submitted an Application for Recharge for 500.000 acre-feet to be recharged into the Vulcan Basin.

# F. CBWM SUBMITTAL OF ANNUAL REPORTING REQUIREMENTS FOR ADJUDICATED BASINS PURSUANT TO THE SUSTAINABLE GROUNDWATER MANAGEMENT ACT (SGMA)

Recommend Advisory Committee to recommend to the Watermaster Board to approve and direct staff to file the information/reports with the DWR.

(0:00:28)

Motion by Mr. Darron Poulsen, seconded by Ms. Jo Lynne Russo-Pereyra, and by unanimous vote **Moved to approve the Consent Calendar as presented** 

#### II. BUSINESS ITEMS

NONE

#### III. REPORTS/UPDATES

## A. LEGAL COUNSEL REPORT

- 1. Rules and Regulations Update
- 2. Safe Yield Reset
- 3. February 23, 2017 Watermaster Board Meeting

(0:00:53) Mr. Herrema gave a report. A discussion ensued.

(0:04:20) Mr. Crosley joined the meeting.

#### **B. ENGINEER REPORT**

- 1. Supplemental Water Recharge Procedures
- 2. Maximum Benefit Annual Report
- 3. Model Update and Required Demonstration
- 4. Salinity Management
- 5. Prado Basin Habitat Sustainability Program
- 6. Ground-Level Monitoring Program

(0:08:58) Mr. Malone gave a report. A discussion ensued. The Appropriative Pool gave direction to Mr. Malone to prepare an estimate for installing evaporation station in Chino Basin that would provide more relevant data than the station at Puddingstone Reservoir.

(0:16:01) Mr. Page joined the meeting.

#### C. CFO REPORT

(0:33:05) Mr. Joswiak gave a report on the FY 2017/18 budget process. A discussion ensued. The Appropriative Pool requested that Mr. Joswiak make an interim budget presentation during the April Pool meeting.

#### D. GM REPORT

- 1. Santa Ana River Watershed Status Report
- 2. Overlying Non-Agricultural Pool Available Water Per Restated Judgment Exhibit "G"
- 3. Other

(0:43:57) Mr. Kavounas introduced Mr. Tellez Foster to give an update on Item III.D.1.

(0:45:00) Mr. Kavounas introduced Ms. Truong to give a report on Item III.D.2.

(0:46:42) Chair Corbin asked Mr. Kavounas to give an overview on the effects of backfill on the Agricultural Pool Reallocation as was given at the March 8, 2017 Appropriative Pool special meeting for the benefit of those who were unable attend. A discussion ensued.

#### IV. INFORMATION

- 1. Cash Disbursements for February 2017
- 2. Recharge Investigations and Projects Committee (RIPCom)

## V. POOL MEMBER COMMENTS

None

## VI. OTHER BUSINESS

None

#### VII. CONFIDENTIAL SESSION - POSSIBLE ACTION

Chair Corbin called for a confidential session at 10:15 a.m. to hold the Appropriative Pool Strategic Planning Discussion. Confidential session concluded at 11:46 a.m. with no reportable action.

AD.	10		NINA	EA	m
AD.	JUI	UK	IVIV		41

Chair Corbin adjourned the Appropriative Pool meeting at 1	11:46 a.m
--	-----------

	Secretary:
Approved:	_

# **CHINO BASIN WATERMASTER**

# I. BUSINESS ITEM ROUTINE A. MINUTES

1. Non-Agricultural Pool Meeting held on March 9, 2017

# DRAFT MINUTES CHINO BASIN WATERMASTER NON-AGRICULTURAL POOL MEETING

March 9, 2017

The Non-Agricultural Pool meeting was held at the offices of Chino Basin Watermaster and via conference call using the Chino Basin Watermaster conference call number on March 9, 2017.

# NON-AGRICULTURAL POOL MEMBERS PRESENT AT WATERMASTER

Brian Geye, Chair

Auto Club Speedway

Bob Bowcock, Vice-Chair

Calmat Company (Vulcan Materials Co.)

Bob Page

County of San Bernardino

# NON-AGRICULTURAL POOL MEMBERS PRESENT ON CALL

Ramsey Haddad

California Steel Industries (CSI)

Tom O'Neill

Ontario City Non-Agricultural

# WATERMASTER STAFF PRESENT AT WATERMASTER

Peter Kavounas

General Manager

Joseph Joswiak

Chief Financial Officer

Edgar Tellez Foster

Senior Environmental Engineer

Anna Truong

Executive Services Director/Board Clerk

Justin Nakano

Water Resources Senior Associate

# WATERMASTER CONSULTANTS PRESENT AT WATERMASTER

Brad Herrema

Brownstein Hyatt Farber Schreck, LLP

Mark Wildermuth

Wildermuth Environmental, Inc.

Andy Malone

Wildermuth Environmental, Inc.

# NON-AGRICULTURAL POOL LEGAL COUNSEL PRESENT ON CALL

Allen Hubsch

Loeb & Loeb, LLP

## **CALL TO ORDER**

Chair Geye called the Non-Agricultural Pool meeting to order at 11:00 a.m.

#### **ROLL CALL**

Ms. Truong conducted the roll call.

## **AGENDA - ADDITIONS/REORDER**

None

# I. BUSINESS ITEMS - ROUTINE

#### A. MINUTES

1. Minutes of the Non-Agricultural Pool Meeting held February 9, 2017

(0:01:52)

Motion by Mr. Bob Bowcock, seconded by Mr. Bob Page. The Chair called for dissent, and, none being noted, the motion was deemed passed by unanimous vote of those present.

Moved to receive and file Business Item I.A. as presented.

#### **B. FINANCIAL REPORTS**

- 1. Cash Disbursements for the month of January 2017
- 2. Watermaster VISA Check Detail for the month of January 2017
- 3. Combining Schedule for the Period July 1, 2016 through January 31, 2017
- 4. Treasurer's Report of Financial Affairs for the Period January 1, 2017 through January 31, 2017
- 5. Budget vs. Actual Report for the Period July 1, 2016 through January 31, 2017

(0:02:08)

Motion by Mr. Bob Page, seconded by Mr. Tom O'Neill. The Chair called for dissent, and, none being noted, the motion was deemed passed by unanimous vote of those present.

Moved to receive and file without approval Business Item I.B. without approval as presented.

## C. OBMP SEMI-ANNUAL STATUS REPORTS 2015-2 AND 2016-1

Recommend that the Advisory Committee recommend to the Watermaster Board to adopt the Semi-Annual OBMP Status Reports 2015-2 and 2016-1, along with filing a copy with the Court, subject to any necessary non-substantive changes.

(0:02:49)

Motion by Mr. Bob Page, seconded by Mr. Bob Bowcock. The Chair called for dissent, and, none being noted, the motion was deemed passed by unanimous vote of those present.

Moved to approve staff recommendation of Business Item I.C. as presented and to direct the Pool representatives to support at the Advisory Committee and Watermaster Board meetings subject to changes which they deem appropriate.

#### D. WATER TRANSACTION

Notice of Water Transaction: The purchase of 3,000.000 acre-feet of water from Cucamonga Valley Water District by Fontana Water Company. This purchase is made from Cucamonga Valley Water District's storage account.

(0:03:18)

Motion by Mr. Bob Bowcock, seconded by Mr. Bob Page. The Chair called for dissent, and, none being noted, the motion was deemed passed by unanimous vote of those present.

Moved to approve staff recommendation of Business Item I.D. as presented and to direct the Pool representatives to support at the Advisory Committee and Watermaster Board meetings subject to changes which they deem appropriate.

#### **E. APPLICATION FOR RECHARGE**

Notice of Application for Recharge: On February 15, 2017 Fontana Water Company submitted an Application for Recharge for 500.000 acre-feet to be recharged into the Vulcan Basin.

(0:03:44)

Motion by Mr. Bob Page, seconded by Mr. Tom O'Neill. The Chair called for dissent, and, none being noted, the motion was deemed passed by majority vote of those present.

Moved to approve staff recommendation of Business Item I.E. as presented and to direct the Pool representatives to support at the Advisory Committee and Watermaster Board meetings subject to changes which they deem appropriate.

Abstention by Mr. Bob Bowcock – Calmat Company (Vulcan Materials Co.)

# F. CBWM SUBMITTAL OF ANNUAL REPORTING REQUIREMENTS FOR ADJUDICATED BASINS PURSUANT TO THE SUSTAINABLE GROUNDWATER MANAGEMENT ACT (SGMA)

Recommend Advisory Committee to recommend to the Watermaster Board to approve and direct staff to file the information/reports with the DWR.

(0:04:29)

Motion by Mr. Bob Page, seconded by Mr. Bob Bowcock. The Chair called for dissent, and, none being noted, the motion was deemed passed by unanimous vote of those present.

Moved to approve staff recommendation of Business Item II.F. as presented and to direct the Pool representatives to support at the Advisory Committee and Watermaster Board meetings subject to changes which they deem appropriate.

## II. BUSINESS ITEMS

# A. 2017 REVISED OVERLYING (NON-AGRICULTURAL) POOL VOLUME VOTE

Approve the revised Calendar Year 2017 Overlying (Non-Agricultural) Pool Volume Vote as presented.

(0:04:59) Mr. Kavounas gave a report.

(0:05:38)

Motion by Mr. Bob Bowcock, seconded by Mr. Tom O'Neill. The Chair called for dissent, and, none being noted, the motion was deemed passed by unanimous vote of those present.

Moved to approve Business Item II.A., the revised 2017 Volume Vote as presented.

#### B. MEMBER STATUS CHANGES (For Discussion and Possible Action)

- 1. Any proposed transfer of Safe Yield by a Member.
- 2. Any transfer of Safe Yield that has actually closed or been completed.
  - Ameron/TAMCO Transfer
- 3. Any change in name or corporate identity of a Member (such as results from a merger or filing of a change of name certificate).
- 4. Any change in the name of a representative or alternate representative of a Member, or a change in e-mail address for either such person.

(0:06:04) Chair Geye noted that the Ameron/TAMCO water transfer that was brought through the Watermaster process in January 2017 is now completed and final. The Watermaster Board subsequently approved the transfer during its February 2017 meeting. A discussion ensued.

#### III. REPORTS/UPDATES

## A. LEGAL COUNSEL REPORT

- 1. Rules and Regulations Update
- 2. Safe Yield Reset

(0:07:34) Mr. Herrema gave a report. A discussion ensued.

## **B. ENGINEER REPORT**

- 1. Supplemental Water Recharge Procedures
- 2. Maximum Benefit Annual Report
- 3. Model Update and Required Demonstration
- 4. Salinity Management
- 5. Prado Basin Habitat Sustainability Program
- 6. Ground-Level Monitoring Program

(0:13:50) Mr. Malone gave a report. A discussion ensued.

# C. CFO REPORT

1. Fiscal Year 2017/18 Budget Schedule

(0:24:56) Mr. Joswiak gave a report.

#### D. GM REPORT

- 1. Santa Ana River Watershed Update
- 2. Overlying Non-Agricultural Pool Available Water Per Restated Judgment Exhibit "G"
- 3. Other

(0:26:32) Messrs. Kavounas and Tellez Foster gave a report on Item III.D.1.

(0:28:09) Ms. Truong gave a report on the Fiscal Year 2016/17 Exhibit "G" water transfers.

(0:28:57) Mr. Kavounas gave an update on the Safe Yield Reset indicating that staff had compiled preliminary figures based on the Court's tentative Order and is happy to walk any member through it should they have an interest.

#### IV. INFORMATION

- 1. Cash Disbursements for February 2017
- 2. Recharge Investigations and Projects Committee (RIPCom)

#### V. POOL MEMBER COMMENTS

None

#### VI. OTHER BUSINESS

None

#### VII. CONFIDENTIAL SESSION - POSSIBLE ACTION

Chair Geye called for a confidential session at 11:31 a.m. to discuss the Safe Yield Reset, Rules and Regulations Update and Storage. Confidential session concluded at 12:07 p.m. with the following reportable action:

1. The Pool provided direction to legal counsel regarding the Safe Yield Reset.

#### **ADJOURNMENT**

Chair Geye adjourned the Non-Agricultural Pool meeting at 12:08 p.m.

	Secretary:	
Approved:		

# **CHINO BASIN WATERMASTER**

# I. CONSENT CALENDAR

# A. MINUTES

- 1. Agricultural Pool Special Meeting held on March 2, 2017
- 2. Agricultural Pool Special Meeting held on March 8, 2017
- 3. Agricultural Pool Meeting held on March 10, 2017
- 4. Agricultural Pool Special Meeting held on March 20, 2017

# DRAFT MINUTES CHINO BASIN WATERMASTER AGRICULTURAL POOL SPECIAL MEETING

March 2, 2017

The Agricultural Pool special meeting was held at the offices of the Milk Producer's Council located at 13545 S. Euclid Avenue, Ontario CA and via conference call on March 2, 2017.

Dairy

AGRICULTURAL POOL MEMBERS PRESENT

Bob Feenstra, Chair

Jeff Pierson, Vice-Chair Lawrence Dimock Ron Labrucherie, Jr Bob Page Nathan deBoom	Crops State of California – CIM Crops County of San Bernardino Dairy			
WATERMASTER BOARD MEMBER PRESENT Geoffrey Vanden Heuvel	Dairy			
OTHERS PRESENT Tracy Egoscue Richard Rees	Egoscue Law Group AMEC			
AGRICULTURAL POOL MEMBERS PRESENT ON CAL Henry DeHaan Marilyn Levin for Carol Boyd	<u>L</u> Dairy State of California – DOJ			
CALL TO ORDER Chair Feenstra called the Agricultural Pool special meeting	to order at 11:00 a.m.			
AGENDA - ADDITIONS/REORDER None				
I. <u>CONFIDENTIAL SESSION - POSSIBLE ACTION</u> The Pool went into confidential session to discuss the Proposed Safe Yield Reset Order. Confidential session concluded at 1:10 p.m. with no reportable action.				
ADJOURNMENT Chair Feenstra adjourned the Agricultural Pool special med	eting at 1:10 p.m.			
Secretary:				
Approved:				

THIS PAGE
HAS
INTENTIONALLY
BEEN LEFT
BLANK
FOR PAGINATION

# DRAFT MINUTES CHINO BASIN WATERMASTER AGRICULTURAL POOL SPECIAL MEETING

March 8, 2017

The Agricultural Pool special meeting was held via conference call on March 8, 2017.

AGRICULTURAL POOL MEMBERS PRESENT ON CAL	L
Bob Feenstra, Chair	 Dairy
Marilyn Levin for Carol Boyd	State of California – DOJ
Nathan deBoom	Dairy
Bob Page	County of San Bernardino
Ron Labrucherie, Jr	Crops
Pete Hall	State of California – CIM
Ron Pietersma	Dairy
John Huitsing	Dairy
Lawrence Dimock	State of California – CIM
Henry DeHaan	Dairy
WATERMASTER BOARD MEMBER PRESENT ON CAL	L
Geoffrey Vanden Heuvel	≡ Dairy
OTHERS PRESENT ON CALL	
Richard Rees	AMEC
Tracy Egoscue	AMEC
Craig Stewart	Egoscue Law Group AMEC
oralg olewait	AMEC
CALL TO ORDER	
Chair Feenstra called the Agricultural Pool special meeting	to order at 11:00 a.m.
AGENDA - ADDITIONS/REORDER None	
I. CONFIDENTIAL SESSION - POSSIBLE ACTION The Pool went into confidential session to discuss Pool 11:55 a.m. with no reportable action.	ol business. Confidential session concluded at
ADJOURNMENT Chair Feenstra adjourned the Agricultural Pool special mee	eting at 11:55 a.m.
Secretary:	
Approved:	

THIS PAGE
HAS
INTENTIONALLY
BEEN LEFT
BLANK
FOR PAGINATION

# DRAFT MINUTES CHINO BASIN WATERMASTER AGRICULTURAL POOL MEETING

March 10, 2017

The Agricultural Pool meeting was held at the offices of Chino Basin Watermaster located at 9641 San Bernardino Road, Rancho Cucamonga, CA on March 10, 2017.

# AGRICULTURAL POOL MEMBERS PRESENT

Bob Feenstra, Chair Dairy
Jeff Pierson, Vice-Chair Crops

Pete Hall
Lawrence Dimock
State of California – CIM
State of California – CIM
Marilyn Levin for Carol Boyd
State of California – DOJ

Henry DeHaan Dairy
Ron Pietersma Dairy
John Huitsing Dairy
Nathan deBoom Dairy
Ron LaBrucherie, Jr. Crops

#### WATERMASTER BOARD MEMBER PRESENT

Geoffrey Vanden Heuvel Dairy

#### **WATERMASTER STAFF PRESENT**

Peter Kavounas General Manager
Joseph Joswiak Chief Financial Officer

Edgar Tellez Foster Senior Environmental Engineer

Anna Truong Executive Services Director/Board Clerk

## **WATERMASTER CONSULTANTS PRESENT**

Andy Malone Wildermuth Environmental, Inc.

## **OTHERS PRESENT**

Tracy Egoscue Egoscue Law Group

Richard Rees AMEC

#### **CALL TO ORDER**

Chair Feenstra called the Agricultural Pool meeting to order at 1:34 p.m.

#### AGENDA - ADDITIONS/REORDER

None

# I. CONSENT CALENDAR

#### A. MINUTES

- 1. Minutes of the Annual Agricultural Pool Meeting held on January 12, 2017
- 2. Minutes of the Agricultural Pool Meeting held on February 9, 2017

#### **B. FINANCIAL REPORTS**

- 1. Cash Disbursements for the month of January 2017
- 2. Watermaster VISA Check Detail for the month of January 2017
- 3. Combining Schedule for the Period July 1, 2016 through January 31, 2017
- 4. Treasurer's Report of Financial Affairs for the Period January 1, 2017 through January 31, 2017
- 5. Budget vs. Actual Report for the Period July 1, 2016 through January 31, 2017

#### C. OBMP SEMI-ANNUAL STATUS REPORTS 2015-2 AND 2016-1

Recommend that the Advisory Committee recommend to the Watermaster Board to adopt the Semi-Annual OBMP Status Reports 2015-2 and 2016-1, along with filing a copy with the Court, subject to any necessary non-substantive changes.

#### D. WATER TRANSACTION

Notice of Water Transaction: The purchase of 3,000.000 acre-feet of water from Cucamonga Valley Water District by Fontana Water Company. This purchase is made from Cucamonga Valley Water District's storage account.

## E. APPLICATION FOR RECHARGE

Notice of Application for Recharge: On February 15, 2017 Fontana Water Company submitted an Application for Recharge for 500.000 acre-feet to be recharged into the Vulcan Basin.

# F. CBWM SUBMITTAL OF ANNUAL REPORTING REQUIREMENTS FOR ADJUDICATED BASINS PURSUANT TO THE SUSTAINABLE GROUNDWATER MANAGEMENT ACT (SGMA)

Recommend Advisory Committee to recommend to the Watermaster Board to approve and direct staff to file the information/reports with the DWR.

(0:00:56) Motion introduced by Vice-Chair Pierson and seconded by Mr. deBoom. A discussion ensued.

(0:01:20) Vote taken

Motion by Vice-Chair Pierson, seconded by Mr. Nathan deBoom, and by unanimous vote **Moved to approve the Consent Calendar as presented** 

# II. BUSINESS ITEMS

#### A. OLD BUSINESS

(0:01:39) Chair Feenstra shared that the Pool had a concern regarding the Desalters, specifically the availability of water for pumping. The Pool will defer the item to the April 2017 Pool meeting to allow more time to discuss other business today.

#### **III. REPORTS/UPDATES**

#### A. LEGAL COUNSEL REPORT

- 1. Update of Rules and Regulations
- 2. Safe Yield Reset
- 3. February 23, 2017 Watermaster Board Meeting

(0:03:21) Mr. Kavounas gave a report in Mr. Herrema's absence. A discussion ensued.

#### **B. ENGINEER REPORT**

- 1. Supplemental Water Recharge Procedures
- 2. Maximum Benefit Annual Report

- 3. Model Update and Required Demonstration
- 4. Salinity Management
- 5. Prado Basin Habitat Sustainability Program
- 6. Ground-Level Monitoring Program

(0:07:00) Mr. Malone gave a report. A discussion ensued.

#### C. CFO REPORT

1. Fiscal Year 2017/18 Budget Schedule

(0:42:52) Mr. Joswiak gave a report. A discussion ensued.

#### D. GM REPORT

- 1. Santa Ana River Watershed Update
- 2. Overlying Non-Agricultural Pool Available Water Per Restated Judgment Exhibit "G"
- 3. Other

(0:47:17) Mr. Kavounas introduced Mr. Tellez Foster to give an update on Item III.D.1. A discussion ensued.

(0:55:06) Mr. Kavounas introduced Ms. Truong to give a report on Item III.D.2.

(0:56:26) At Ms. Egoscue's request, Mr. Kavounas walked the Pool through the preliminary figures that staff developed based on the Court's tentative Order on the Safe Yield Reset. A discussion ensued.

#### IV. INFORMATION

- 1. Cash Disbursements for February 2017
- 2. Recharge Investigations and Projects Committee (RIPCom)

#### V. POOL DISCUSSION

- 1. Chairman's Update
- 2. Pool Member Comments
- 3. Prior Month's Compensation Form

None

#### VI. OTHER BUSINESS

None

# VII. CONFIDENTIAL SESSION - POSSIBLE ACTION

Chair Feenstra called for a confidential session at 2:51 p.m. to discuss Pool business. Confidential session concluded at 3:40 p.m. with no reportable action.

#### **ADJOURNMENT**

Chair Feenstra adjourned the Agricultural Pool meeting at 3:42 p.m.

	Secretary:	
Approved:		

THIS PAGE
HAS
INTENTIONALLY
BEEN LEFT
BLANK
FOR PAGINATION

# DRAFT MINUTES CHINO BASIN WATERMASTER AGRICULTURAL POOL SPECIAL MEETING

March 20, 2017

The Agricultural Pool special meeting was held at the offices of the Milk Producer's Council located at 13545 S. Euclid Avenue, Ontario CA and via conference call on March 20, 2017.

AGRICULTURAL POOL MEMBERS PRESENT	
Bob Feenstra, Chair	Dairy
Lawrence Dimock	State of California – CIM
John Huitsing	Dairy
Ron Pietersma	Dairy
Henry DeHaan	Dairy
Nathan deBoom	Dairy
Ron Labrucherie, Jr.	Crops
OTHERS PRESENT	
Tracy Egoscue	Egoscue Law Group
AGRICULTURAL POOL MEMBERS PRESENT ON CALI	L
Jeff Pierson, Vice-Chair	Crops
Bob Page	County of San Bernardino
Marilyn Levin for Carol Boyd	State of California – DOJ
Pete Hall	State of California – CIM
OTHERS RESERVE ON SALL	
OTHERS PRESENT ON CALL	
Richard Rees	AMEC
CALL TO ORDER	
Chair Feenstra called the Agricultural Pool special meeting	to order at 2:00 p.m.
AGENDA - ADDITIONS/REORDER	
None	
I. CONFIDENTIAL SESSION - POSSIBLE ACTION	
I. CONFIDENTIAL SESSION - POSSIBLE ACTION  The Pool went into confidential session to discuss Pool	al business. Confidential accessor construded at
3:20 p.m. with no reportable action.	or business. Confidential session concluded at
5.20 p.m. with no reportable action.	
ADJOURNMENT	
Chair Feenstra adjourned the Agricultural Pool special mee	eting at 3:20 p.m.
Secretary:	
Approved:	
Approved.	

THIS PAGE
HAS
INTENTIONALLY
BEEN LEFT
BLANK
FOR PAGINATION

## **CHINO BASIN WATERMASTER**

### I. <u>CONSENT CALENDAR</u> (App & Ag Pool)

#### **B. FINANCIAL REPORTS**

- 1. Cash Disbursements for the month of February 2017
- 2. Watermaster VISA Check Detail for the month of February 2017
- 3. Combining Schedule for the Period July 1, 2016 through February 28, 2017
- 4. Treasurer's Report of Financial Affairs for the Period February 1, 2017 through February 28, 2017
- 5. Budget vs. Actual Report for the Period July 1, 2016 through February 28, 2017

### I. **BUSINESS ITEM ROUTINE** (Non-Ag Pool)

#### **B. FINANCIAL REPORTS**

- 1. Cash Disbursements for the month of February 2017
- 2. Watermaster VISA Check Detail for the month of February 2017
- 3. Combining Schedule for the Period July 1, 2016 through February 28, 2017
- 4. Treasurer's Report of Financial Affairs for the Period February 1, 2017 through February 28, 2017
- 5. Budget vs. Actual Report for the Period July 1, 2016 through February 28, 2017



### CHINO BASIN WATERMASTER

9641 San Bernardino Road, Rancho Cucamonga, Ca 91730 Tel: 909.484.3888 Fax: 909.484.3890 www.cbwm.org

#### PETER KAVOUNAS, P.E. General Manager

#### STAFF REPORT

DATE:

April 13, 2017

TO:

Pool Committee Members

SUBJECT:

Cash Disbursement Report - Financial Report B1 (February 28, 2017)

#### SUMMARY

Issue: Record of Cash Disbursements for the month of February 28, 2017.

Recommendation: Receive and file Cash Disbursements for February 28, 2017 as presented.

Financial Impact: Funds disbursed were included in the FY 2016/17 "Amended" Watermaster

Budget.

<u>Future Consideration</u> **Appropriative Pool – April 13, 2017:** Receive and File Non-Agricultural Pool - April 13, 2017: Receive and File Agricultural Pool - April 13, 2017: Receive and File Advisory Committee – April 20, 2017: Receive and File
Watermaster Board – April 27, 2017: Receive and File (Normal Course of Business)

#### **ACTIONS:**

Appropriative Pool – April 13, 2017: Non-Agricultural Pool – April 13, 2017: Agricultural Pool - April 13, 2017: Advisory Committee - April 20, 2017: Watermaster Board - April 27, 2017:

#### **BACKGROUND**

A monthly cash disbursement report is provided to keep all members apprised of Watermaster expenditures.

#### DISCUSSION

Total cash disbursements during the month of February 2017 were \$168,487.39.

The most significant expenditures during the month were for the payroll period dated 01/29/2017 to 02/11/2017 in the amount of \$34,834.37 (direct debit from checking account dated February 16, 2017); and the payroll period dated 02/12/2017 to 02/25/2017 in the amount of \$32,213.63 (direct debit from checking account dated March 2, 2017).

#### **ATTACHMENTS**

1. Financial Report - B1

	Туре	Date	Num	Name	Memo	Account	Paid Amount
	Bill Pmt -Check	02/06/2017	19927	APPLIED COMPUTER TECHNOLOGIES	2782	1012 ⋅ Bank of America Gen'l Ckg	
	Bill	01/31/2017	2782		Datbase Consulting Services - January 2017	6052.2 · Applied Computer Technol	4,064.20
TOTA	L						4,064.20
	Bill Pmt -Check	02/06/2017	19928	BOWCOCK, ROBERT	Board Member Compensation	1012 ⋅ Bank of America Gen'l Ckg	
	Bill	01/19/2017	1/19 Advisory Comm		1/19/17 Advisory Committee Meeting	6311 · Board Member Compensation	125.00
	Bill	01/26/2017	1/26 Board Mtg		1/26/17 Board Meeting	6311 · Board Member Compensation	125.00
TOTA	L						250.00
	Bill Pmt -Check	02/06/2017	19929	CHEF DAVE'S CAFE & CATERING	6556	1012 ⋅ Bank of America Gen'l Ckg	
	Bill	01/26/2017	6556		Lunch for 1/26/17 Watermaster Board Meeting	6312 · Meeting Expenses	602.00
TOTA	L						602.00
	Bill Pmt -Check	02/06/2017	19930	CURATALO, JAMES	Board Member Compensation	1012 ⋅ Bank of America Gen'l Ckg	
	Bill	01/24/2017	1/24 Agenda Preview		1/24/17 Agenda Preview Meeting	6311 · Board Member Compensation	125.00
	Bill	01/26/2017	1/26 Board Mtg.		1/26/17 Board Meeting	6311 · Board Member Compensation	125.00
TOTA	L						250.00
U							
23	Bill Pmt -Check	02/06/2017	19931	DE BOOM, NATHAN	Ag Pool Member Compensation	1012 · Bank of America Gen'l Ckg	
	Bill	01/12/2017	1/12 Ag Pool Mtg		1/12/17 Ag Pool Meeting	8411 · Compensation	25.00
					1/12/17 Ag Pool Meeting	8470 · Ag Meeting Attend -Special	100.00
	Bill	01/17/2017	1/17 Special Ag Mtg		1/17/17 Special Ag Pool Meeting	8411 · Compensation	25.00
					1/17/17 Special Ag Pool Meeting	8470 · Ag Meeting Attend -Special	100.00
TOTA	L						250.00
	Bill Pmt -Check	02/06/2017	19932	DE HAAN, HENRY	Ag Pool Member Compensation	1012 · Bank of America Gen'l Ckg	
	Bill	01/12/2017	1/12 Ag Pool Mtg		1/12/17 Ag Pool Meeting	8411 · Compensation	25.00
					1/12/17 Ag Pool Meeting	8470 · Ag Meeting Attend -Special	100.00
TOTA	L						125.00
	Bill Pmt -Check	02/06/2017	19933	ELIE, STEVEN	Board Member Compensation	1012 · Bank of America Gen'l Ckg	
	Bill	01/24/2017	1/24 Agenda Preview		1/24/17 Board Agenda Preview call	6311 · Board Member Compensation	125.00
	Bill	01/26/2017	1/26 Board Mtg		1/26/17 Board Meeting	6311 · Board Member Compensation	125.00
TOTA	L						250.00
	Bill Pmt -Check	02/06/2017	19934	EUROFINS EATON ANALYTICAL		1012 · Bank of America Gen'l Ckg	
	Bill	12/22/2016	L0297043		L0297043	7108.41 · Hydraulic Control - PBHSP	1,256.00
	Bill	12/28/2016	L0297566		L0297566	7103.5 · Grdwtr Qual-Lab Svcs	3,400.00
	Bill	12/30/2016	L0297991		L0297991	7108.41 · Hydraulic Control - PBHSP	3,140.00

	Type	Date	Num	Name	Memo	Account	Paid Amount
	Bill	12/30/2016	L0297992		L0297992	7108.41 · Hydraulic Control - PBHSP	3,768.00
	Bill	01/03/2017	L0298382		L0298382	7103.5 · Grdwtr Qual-Lab Svcs	2,512.00
	Bill	01/10/2017	L0299434		L0299434	7108.41 · Hydraulic Control - PBHSP	628.00
TOTA	L						14,704.00
	Bill Pmt -Check	02/06/2017	19935	HUITSING, JOHN	Ag Pool Member Compensation	1012 · Bank of America Gen'l Ckg	
	Bill	01/12/2017	1/12 Ag Pool Mtg	·	1/12/17 Ag Pool Meeting	8411 · Compensation	25.00
					1/12/17 Ag Pool Meeting	8470 · Ag Meeting Attend -Special	100.00
	Bill	01/17/2017	1/17 Ag Pool Call		1/17/17 Ag Pool conference call	8411 · Compensation	25.00
					1/17/17 Ag Pool conference call	8470 · Ag Meeting Attend -Special	100.00
TOTA	L				•	The right of the r	250.00
	Bill Pmt -Check	02/06/2017	19936	KUHN, BOB	Board Member Compensation	4042 - Ponk of America Carll Ckr	
	Bill	01/12/2017	1/12 Appro Pool Mtg	Norm, Bob	1/12/17 Appropriative Pool Meeting	1012 · Bank of America Gen'l Ckg 6311 · Board Member Compensation	105.00
	Bill	01/19/2017	1/19 Advisory Comm		1/19/17 Advisory Committee Meeting	•	125.00
	Bill	01/25/2017	1/25 Admin Mtg		1/25/17 Administrative Meeting	6311 · Board Member Compensation	125.00
	Bill	01/26/2017	1/26 Board Mtg.		1/26/17 Board Meeting	6311 - Board Member Compensation	125.00
TOTA	L		I I I I I I I I I I I I I I I I I		7720/17 Doard Meeting	6311 · Board Member Compensation	125.00
7							500.00
24	Bill Pmt -Check	02/06/2017	19937	LEVEL 3 COMMUNICATIONS	50998335	1012 · Bank of America Gen'l Ckg	
42	Bill	01/24/2017	50998335		1/17/17-2/16/17	6053 · Internet Expense	1,044.82
TOTA	L				210,11	10000 Internet Expense	
							1,044.82
	Bill Pmt -Check	02/06/2017	19938	PUBLIC EMPLOYEES' RETIREMENT SYSTEM	Payor #3493	1012 · Bank of America Gen'l Ckg	
	Bill	01/23/2017	1394905143		1959 Survivor Benefit 7/01/2016-6/30/2017	60180 · Employers PERS Expense	154.80
TOTAI	_			· ·			154.80
	Bill Pmt -Check	02/06/2017	19939	READY REFRESH BY NESTLE	0023230253	1012 · Bank of America Gen'i Ckg	
	Bill	01/31/2017	0023230253		Office Water Bottle - January 2017	6031.7 · Other Office Supplies	17.90
TOTAL	_				•		17.90
	Bill Pmt -Check	02/06/2017	19940	RR FRANCHISING, INC.	Janitorial Services	1012 · Bank of America Gen'l Ckg	
	Bill	01/20/2017	34093		Carpet cleaning on 1/07/17	6024 · Building Repair & Maintenance	600.00
	Bill	02/01/2017	34457		Monthly service February 201	6024 · Building Repair & Maintenance	740.00
TOTAL	-					• .	1,340.00
	Bill Pmt -Check	02/06/2017	19941	STANDARD INSURANCE CO.	Policy # 00-649299-0009	1012 ⋅ Bank of America Gen'l Ckg	
	Bill	01/24/2017	006492990009		Policy # 00-649299-0009	60191 · Life & Disab.Ins Benefits	667.50
TOTAL			10200000		1 0110y 17 00-040200-0000	OUTOT LIFE & DISABUILIS DEFICITES	
. 5	-						667.50

	Туре	Date	Num	Name	Memo	Account	Paid Amount
	Bill Pmt -Check	02/06/2017	19942	STATE COMPENSATION INSURANCE FUND	1970970-16	1012 · Bank of America Gen'l Ckg	
	Bill	02/01/2017	1970970 -16		Premium for 1/26/17-2/26/17	60183 · Worker's Comp Insurance	910.00
TOTA	L					·	910.00
	Bill Pmt -Check	02/06/2017	19943	THOMAS, THOMAS R.	Board Member Compensation	1012 · Bank of America Gen'l Ckg	
	Bill	01/26/2017	1/26 Board Mtg.		1/26/17 Board Meeting	6311 · Board Member Compensation	125.00
TOTA	L						125.00
	Bill Pmt -Check	02/06/2017	19944	UNION 76	7076-2245-3035-5049	1012 · Bank of America Gen'l Ckg	
	Bill	01/31/2017	7076224530355049		January 2017	6175 · Vehicle Fuel	179.29
TOTA	L						179.29
	Bill Pmt -Check	02/06/2017	19945	VANDEN HEUVEL, GEOFFREY	Board Member Compensation	1012 · Bank of America Gen'l Ckg	
	Bill	01/12/2017	1/12 Ag Pool Mtg		1/12/17 Ag Pool Meeting	6311 · Board Member Compensation	125.00
	Bill	01/26/2017	1/26 Board Mtg		1/26/17 Board Meeting	6311 · Board Member Compensation	125.00
TOTA	L						250.00
	Bill Pmt -Check	02/06/2017	19946	VERIZON WIRELESS	9778613057	1012 · Bank of America Gen'l Ckg	
٦ ا	Bill	01/23/2017	9778613057		Acct #642073270-00001	7103.7 · Grdwtr Qual-Computer Svc	100.06
TOTAL	L						100.06
	Bill Pmt -Check	02/06/2017	19947	VISION SERVICE PLAN	00-101789-0001	1012 · Bank of America Gen'l Ckg	
	Bill	01/24/2017	001017890001		Vision Insurance Premium - February 2017	60182.2 · Dental & Vision Ins	85.60
TOTAI	L						85.60
	Bill Pmt -Check	02/06/2017	19948	WESTERN MUNICIPAL WATER DISTRICT	Board Member Compensation	1012 ⋅ Bank of America Gen'l Ckg	
	Bill	01/26/2017	1/26 Board Mtg		1/26/17 Board Meeting-Galleano attendance	6311 · Board Member Compensation	125.00
TOTAI	L						125.00
	•						
	Bill Pmt -Check	02/06/2017	19949	YUKON DISPOSAL SERVICE	08-K2 213849	1012 · Bank of America Gen'l Ckg	
	Bill	02/01/2017	08-k2 213849		Disposal Service - February 2017	6024 · Building Repair & Maintenance	111.57
TOTAL	_						111.57
	Bill Pmt -Check	02/06/2017	19950	DI PRIMIO, ROBERT	Board Member Compensation	1012 · Bank of America Gen'l Ckg	
	Bill	01/24/2017	1/24 Agenda Preview		1/24/17 Board Agenda Preview Meeting	6311 · Board Member Compensation	125.00
	Bill	01/26/2017	1/26 Board Mtg		1/26/17 Board Meeting	6311 · Board Member Compensation	125.00
TOTAL	-						250.00
	Bill Pmt -Check	02/01/2017	ACH 020117	PUBLIC EMPLOYEES' RETIREMENT SYSTEM	Payor #3493	1012 · Bank of America Gen'l Ckg	
	General Journal	01/28/2017	01/28/2017	PUBLIC EMPLOYEES' RETIREMENT SYSTEM	CalPERS Retirement for 01/14/17-01/28/17	2000 · Accounts Payable	6,535.84

	Туре	Date	Num	Name	Memo	Account	Paid Amount
TOTA	L						6,535.84
	General Journal	02/11/2017	02/11/2017	Payroll and Taxes for 01/29/17-02/11/17	Payroll and Taxes for 01/29/17-02/11/17	1012 ⋅ Bank of America Gen'l Ckg	
					Direct Deposits for 01/29/17-02/11/17	1012 · Bank of America Gen'l Ckg	25,837.06
					Payroll Taxes for 01/29/17-02/11/17	1012 · Bank of America Gen'l Ckg	8,997.31
				ICMA-RC	457(f) Employee Deductions for 01/29/17-02/11/17	· ·	4,399.88
				ICMA-RC	401(a) Employee Deductions for 01/29/17-02/11/17		1,235.97
TOTA	L						40,470.22
	Bill Pmt -Check	02/14/2017	19951	ACWA JOINT POWERS INSURANCE AUTHORI	T) 0.4577.48	1012 - Bank of America Con!! Ckg	
	Bill	02/02/2017	0463766	AGNA CONT. I GWENG MOCHANGE ACTION	Prepayment - March 2017	1012 · Bank of America Gen'l Ckg 1409 · Prepaid Life, BAD&D & LTD	444.07
			0.1007.00		February 2017	60191 · Life & Disab.Ins Benefits	144.67 140.43
TOTA	_				residary 2011	OUTST Fille & Disaptilis Belletits	285.10
	Bill Pmt -Check	02/14/2017	19952	CORELOGIC INFORMATION SOLUTIONS	21771171	1012 · Bank of America Gen'l Ckg	
	Bill	01/31/2017	81771171		21771171	7103.7 · Grdwtr Qual-Computer Svc	62.50
					21771171	7101.4 · Prod Monitor-Computer	62.50
TOTAI	-						125.00
P2							
26	Bill Pmt -Check	02/14/2017	19953	MINDSHIFT	0238641	1012 · Bank of America Gen'l Ckg	
	Bill	02/02/2017	0238642		IT Managed Services	6052.4 · mindSHIFT-Managed Services	3,770.00
					Backup & Recovery	6052.5 · mindSHIFT-Data Backup/Storage	792.00
TOTAL	-						4,562.00
	Bill Pmt -Check	02/14/2017	19954	PIERSON, JEFFREY	Ag Pool Member Compensation	1012 · Bank of America Gen'l Ckg	
	Bill	01/06/2017	1/06 Mtg w/Legal		1/06/17 Mtg w/Tracy Egoscue, Bob Feenstra	8411 · Compensation	25.00
					1/06/17 Mtg w/Tracy Egoscue, Bob Feenstra	8470 · Ag Meeting Attend -Special	100.00
	Bill	01/12/2017	1/12 Ag Pool Mtg		1/12/17 Ag Pool Mtg	8411 · Compensation	25.00
					1/12/17 Ag Pool Mtg	8470 · Ag Meeting Attend -Special	100.00
	Bill	01/12/2017	1/12 Special Ag Pool		1/12/17 Special Ag Pool Mtg	8411 · Compensation	25.00
					1/12/17 Special Ag Pool Mtg	8470 · Ag Meeting Attend -Special	100.00
	Bill	01/17/2017	1/17 Special Ag Pool		1/17/17 Special Ag Pool Mtg	8411 · Compensation	25.00
					1/17/17 Special Ag Pool Mtg	8470 · Ag Meeting Attend -Special	100.00
	Bill	01/19/2017	1/19 Advisory Comm		1/19/17 Advisory Committee Meeting	8411 · Compensation	25.00
					1/19/17 Advisory Committee Meeting	8470 · Ag Meeting Attend -Special	100.00
	Bill	01/19/2017	1/19 RIPCom Mtg		1/19/17 RIPCom Meeting	8411 · Compensation	25.00
					1/19/17 RIPCom Meeting	8470 · Ag Meeting Attend -Special	100.00
	Bill	01/19/2017	1/19 Special Ag Mtg		1/19/17 Special Ag Pool Meeting	8411 · Compensation	25.00
					1/19/17 Special Ag Pool Meeting	8470 · Ag Meeting Attend -Special	100.00
	Bill	01/19/2017	1/19 Mtg w/ Legal		1/19/17 Meeting w/Legal Counsel, PK	8411 · Compensation	25.00

	Туре	Date	Num	Name	Memo	Account	Paid Amount
					1/19/17 Meeting w/Legal Counsel, Pk	8470 · Ag Meeting Attend -Special	100.00
	Bill	01/26/2017	1/26 Board Mtg		1/26/17 Board Meeting	8411 · Compensation	25.00
					1/26/17 Board Meeting	8470 · Ag Meeting Attend -Special	100.00
TOTA	L						1,125.00
	Bill Pmt -Check	02/14/2017	19955	PRINTING RESOURCES	63898	1012 ⋅ Bank of America Gen'l Ckg	
	Bill	02/01/2017	63898		Nameplate - Edgar Tellez-Foster	6031.7 · Other Office Supplies	30.60
TOTA	L						30.60
	Bill Pmt -Check	02/14/2017	19956	RAUCH COMMUNICATION CONSULTANTS, LL	.C Jan-1703	1012 ⋅ Bank of America Gen'l Ckg	
	Bill	01/31/2017	Jan-1703	· · · · · · · · · · · · · · · · · · ·	Work thru December 2016	6061.3 · Rauch	131.25
TOTA	L						131.25
							101.20
	Bill Pmt -Check	02/14/2017	19957	TELLEZ-FOSTER, EDGAR	TRAVEL / MILEAGE REIMBURSEMENT	1012 ⋅ Bank of America Gen'l Ckg	
	Bill	02/08/2017			Mileage reimbursements to various meetings	6173 · Airfare/Mileage	71.17
					Expenses for Feb. 6-7, 2017 conf. attendance	6191 · Conferences - General	718.30
TOTA	L						789.47
Ъ	Check	02/15/2017	02/15/2017	Service Charge	Service Charge	1012 ⋅ Bank of America Gen'l Ckg	
27				-	Service Charge	6039.1 · Banking Service Charges	427.43
TOTAL	L						427.43
	Bill Pmt -Check	02/17/2017	ACH 021717	PUBLIC EMPLOYEES' RETIREMENT SYSTEM	Payor #3493	1012 · Bank of America Gen'l Ckg	
	General Journal	02/11/2017	02/17/2017	PUBLIC EMPLOYEES' RETIREMENT SYSTEM	CalPERS Retirement for 01/29/17-02/11/17	2000 · Accounts Payable	6,535.85
TOTAI	L						6,535.85
	Bill Pmt -Check	02/21/2017	19958	CALPERS	1394905143	1012 · Bank of America Gen'l Ckg	
	Bill	02/14/2017	1394905143		1394905143	60182.1 · Medical Insurance	8,172.69
TOTAL	L						8,172.69
	Bill Pmt -Check	02/21/2017	19959	CUCAMONGA VALLEY WATER DISTRICT	Lease due March 1, 2017	1012 · Bank of America Gen'l Ckg	
	Bill	02/13/2017			Lease due March 1, 2017	1422 · Prepaid Rent	6,447.61
TOTAL	_						6,447.61
	Bill Pmt -Check	02/21/2017	19960	EGOSCUE LAW GROUP	11507	1012 ⋅ Bank of America Gen'l Ckg	
	Bill	01/31/2017	11507		Ag Pool Legal Services - January 2017	8467 · Ag Legal & Technical Services	19,937.50
TOTAL	-						19,937.50
	Bill Pmt -Check	02/21/2017	19961	EUROFINS EATON ANALYTICAL		1012 · Bank of America Gen'l Ckg	
	Bill	02/03/2017	L0303210		L0303210	7108.4 · Hydraulic Control-Lab Svcs	440.00

1982   1982		Туре	Date	Num	Name	Memo	Account	Paid Amount
Bill Pint -Check   02/21/2017   19962   PAYCHEX   2017/02/200   2017/0		Bill	02/06/2017	L0303607		L0303607	7108.4 · Hydraulic Control-Lab Svcs	1,592.00
Bill   Post Check   Control   Cont	TOTA	L						2,032.00
Bill   Post Check   Control   Cont								
Part					FIRST LEGAL NETWORK LLC	40008002	1012 · Bank of America Gen'l Ckg	
Bill Pint - Check   1921/2017   1995   PAYCHEX   2017020200   1012 - Bank of America Gen'l Ckg   500,14     Total			01/31/2017	40008002		Filings on 1/3/17, 1/10/17 and 1/11/17	6061.5 · Court Filing Services	194.02
Bill	ТОТА	L.						194.02
Bill		Bill Dmt Charle	00/04/0047	40000	DAVOUEV			
Part					PAYCHEX		<del>-</del>	
Bill Pmt -Check   0211/2017   1994   PETTY CASH   2836-2647   1012 - Bank of America Gen'l Ckg	TOTA		01/31/2017	2017020200		January 2017	6012 · Payroll Services	
Supplies for with 101 meeting	IOIA	L						609.14
Supplies for YMM 101 meeting		Bill Pmt -Check	02/21/2017	19964	PETTY CASH	2636-2647	1012 · Bank of America Gen'l Ckg	
Supplies for admin meetings		Bill	02/15/2017	2636-2647		Supplies for WM 101 meeting	<del>-</del>	5.87
F. Tellex								
Purchase miscellaneous office supplies   Purchase miscellaneous office supplies   74.76						Mileage reimburse - Truong, Tellez-Foster	6173 · Airfare/Mileage	152.68
						E. Tellez-Foster mtg w/Scott-Coe	8312 · Meeting Expenses	29.35
						Purchase miscellaneous office supplies	6031.7 · Other Office Supplies	74.79
	TOTA	L						323.45
Bill   01/31/2017   1996   PREMIERE GLOSAL SERVICES   22894838   1012 - Bank of America Gent Ckg								
Non-Ag Pool meeting call on 1/12 8512 Meeting Expense 21.18 Fee - General 6022 · Telephone 49.00 Fee - Confidential 6022 · Telephone 49.00 WM coordination call on 1/02 6909.1 · OBMP Meetings 6.05 Appropriative Pool agenda call on 1/05 8312 · Meeting Expenses 2.50 Ag Pool agenda call on 1/05 8412 · Meeting Expenses 2.50 Non-Ag Pool agenda call on 1/05 8512 · Meeting Expenses 2.50 WM coordination call on 1/06 6909.1 · OBMP Meetings 19.40 Appropriative Pool meeting check call on 1/11 8312 · Meeting Expenses 3.83 Ag Pool meeting check call on 1/11 8312 · Meeting Expenses 3.83 Ag Pool meeting check call on 1/11 8512 · Meeting Expenses 3.84 Appropriative Pool meeting check call on 1/11 8512 · Meeting Expense 2.02 Ag Pool meeting check call on 1/11 8312 · Meeting Expense 2.02 Ag Pool meeting check call on 1/11 8312 · Meeting Expense 2.02 Ag Pool meeting check call on 1/11 8512 · Meeting Expense 2.02 Ag Pool meeting check call on 1/11 8512 · Meeting Expense 2.03 WM coordination call on 1/16 8512 · Meeting Expense 2.03 WM coordination call on 1/16 6909.1 · OBMP Meetings 9.39 SAWCO recharge call on 1/20 7204 · Comp Recharge-Supplies 6.07 WM coordination call on 1/12 6909.1 · OBMP Meetings 9.70 WM coordination call on 1/12 6909.1 · OBMP Meetings 9.70	28	Bill Pmt -Check	02/21/2017	19965	PREMIERE GLOBAL SERVICES	22884838	1012 · Bank of America Gen'l Ckg	
Fee - General   6022 · Telephone   49,00		Bill	01/31/2017	22884838		SGMA compliance call on 1/03	6907.44 · SGMA Compliance	6.06
Fee - Confidential       6022 * Telephone       49,00         WM coordination call on 1/02       6909.1 * OBMP Meetings       6,05         Appropriative Pool agenda call on 1/05       8312 * Meeting Expenses       2,50         Ag Pool agenda call on 1/05       8412 * Meeting Expenses       2,50         Non-Ag Pool agenda call on 1/05       8512 * Meeting Expenses       2,50         WM coordination call on 1/09       6909.1 * OBMP Meetings       19,40         Appropriative Pool meeting check call on 1/11       8312 * Meeting Expenses       3,83         Ag Pool meeting check call on 1/11       8412 * Meeting Expenses       3,83         Non-Ag Pool meeting check call on 1/11       8512 * Meeting Expenses       3,84         Appropriative Pool meeting check call on 1/11       8312 * Meeting Expenses       2,02         Ag Pool meeting check call on 1/11       8512 * Meeting Expenses       2,02         Ag Pool meeting check call on 1/11       8312 * Meeting Expenses       2,03         MVM coordination call on 1/16       6909.1 * OBMP Meetings       9,39         SAWCO recharge call on 1/20       7204 * Comp Recharge-Supplies       6,07         WM coordination call on 1/23       6909.1 * OBMP Meetings       9,70         Board agenda agenda preview call on 1/24       6312 * Meeting Expenses       11,24 <td></td> <td></td> <td></td> <td></td> <td></td> <td>Non-Ag Pool meeting call on 1/12</td> <td>8512 · Meeting Expense</td> <td>21.18</td>						Non-Ag Pool meeting call on 1/12	8512 · Meeting Expense	21.18
WM coordination call on 1/02       6909.1 · OBMP Meetings       6.05         Appropriative Pool agenda call on 1/05       8312 · Meeting Expenses       2.50         Ag Pool agenda call on 1/05       8412 · Meeting Expenses       2.50         Non-Ag Pool agenda call on 1/05       8512 · Meeting Expense       2.50         WM coordination call on 1/09       6909.1 · OBMP Meetings       19.40         Appropriative Pool meeting check call on 1/11       8312 · Meeting Expenses       3.83         Ag Pool meeting check call on 1/11       8412 · Meeting Expenses       3.83         Non-Ag Pool meeting check call on 1/11       8512 · Meeting Expenses       3.84         Appropriative Pool meeting check call on 1/11       8512 · Meeting Expenses       2.02         Ag Pool meeting check call on 1/11       8412 · Meeting Expenses       2.02         Ag Pool meeting check call on 1/11       8412 · Meeting Expenses       2.02         MW coordination call on 1/16       8512 · Meeting Expenses       2.03         VWM coordination call on 1/16       6909.1 · OBMP Meetings       9.39         SAWCO recharge call on 1/20       7204 · Comp Recharge-Supplies       6.07         WM coordination call on 1/23       6909.1 · OBMP Meetings       9.70         Board agenda preview call on 1/24       6312 · Meeting Expenses       11.24						Fee - General	6022 · Telephone	49.00
Appropriative Pool agenda call on 1/05 8312 · Meeting Expenses 2.50 Ag Pool agenda call on 1/05 8412 · Meeting Expenses 2.50 Non-Ag Pool agenda call on 1/05 8512 · Meeting Expense 2.50 WM coordination call on 1/09 6909.1 · OBMP Meetings 19.40 Appropriative Pool meeting check call on 1/11 8312 · Meeting Expenses 3.83 Ag Pool meeting check call on 1/11 8412 · Meeting Expenses 3.83 Non-Ag Pool meeting check call on 1/11 8512 · Meeting Expenses 3.83 Non-Ag Pool meeting check call on 1/11 8512 · Meeting Expenses 3.84 Appropriative Pool meeting check call on 1/11 8512 · Meeting Expenses 3.84 Appropriative Pool meeting check call on 1/11 8512 · Meeting Expenses 2.02 Ag Pool meeting check call on 1/11 8512 · Meeting Expenses 2.02 Non-Ag Pool meeting check call on 1/11 8512 · Meeting Expenses 2.02 Non-Ag Pool meeting check call on 1/11 8512 · Meeting Expenses 2.02 Non-Ag Pool meeting check call on 1/11 8512 · Meeting Expenses 2.03 WM coordination call on 1/16 6909.1 · OBMP Meetings 9.39 SAWCO recharge call on 1/20 7204 · Comp Recharge-Supplies 6.07 WM coordination call on 1/23 6909.1 · OBMP Meetings 9.70 Board agenda preview call on 1/24 6312 · Meeting Expenses 11.24						Fee - Confidential	6022 · Telephone	49.00
Ag Pool agenda call on 1/05 8412 · Meeting Expenses 2.50 Non-Ag Pool agenda call on 1/05 8512 · Meeting Expense 2.50 WM coordination call on 1/09 6909.1 · OBMP Meetings 19.40 Appropriative Pool meeting check call on 1/11 8312 · Meeting Expenses 3.83 Ag Pool meeting check call on 1/11 8412 · Meeting Expenses 3.83 Non-Ag Pool meeting check call on 1/11 8512 · Meeting Expenses 3.84 Appropriative Pool meeting check call on 1/11 8512 · Meeting Expense 3.84 Appropriative Pool meeting check call on 1/11 8312 · Meeting Expense 3.84 Appropriative Pool meeting check call on 1/11 8312 · Meeting Expense 3.02 Ag Pool meeting check call on 1/11 8412 · Meeting Expense 3.03 MM coordination call on 1/11 8512 · Meeting Expense 3.03 WM coordination call on 1/16 6909.1 · OBMP Meetings 9.39 SAWCO recharge call on 1/20 7204 · Comp Recharge-Supplies 6.07 WM coordination call on 1/23 6909.1 · OBMP Meetings 9.70 Board agenda preview call on 1/24 6312 · Meeting Expenses 11.24						WM coordination call on 1/02	6909.1 · OBMP Meetings	6.05
Non-Ag Pool agenda call on 1/05       8512 · Meeting Expense       2.50         WM coordination call on 1/09       6909.1 · OBMP Meetings       19.40         Appropriative Pool meeting check call on 1/11       8312 · Meeting Expenses       3.83         Ag Pool meeting check call on 1/11       8412 · Meeting Expenses       3.84         Non-Ag Pool meeting check call on 1/11       8512 · Meeting Expense       3.84         Appropriative Pool meeting check call on 1/11       8312 · Meeting Expenses       2.02         Ag Pool meeting check call on 1/11       8412 · Meeting Expenses       2.02         Non-Ag Pool meeting check call on 1/11       8412 · Meeting Expenses       2.03         WM coordination call on 1/16       6909.1 · OBMP Meetings       9.39         SAWCO recharge call on 1/20       7204 · Comp Recharge-Supplies       6.07         WM coordination call on 1/23       6909.1 · OBMP Meetings       9.70         Board agenda preview call on 1/24       6312 · Meeting Expenses       11.24					d .	Appropriative Pool agenda call on 1/05	8312 · Meeting Expenses	2.50
WM coordination call on 1/09       6909.1 · OBMP Meetings       19.40         Appropriative Pool meeting check call on 1/11       8312 · Meeting Expenses       3.83         Ag Pool meeting check call on 1/11       8412 · Meeting Expenses       3.83         Non-Ag Pool meeting check call on 1/11       8512 · Meeting Expenses       3.84         Appropriative Pool meeting check call on 1/11       8312 · Meeting Expenses       2.02         Ag Pool meeting check call on 1/11       8412 · Meeting Expenses       2.02         Non-Ag Pool meeting check call on 1/11       8512 · Meeting Expenses       2.03         WM coordination call on 1/16       6909.1 · OBMP Meetings       9.39         SAWCO recharge call on 1/20       7204 · Comp Recharge-Supplies       6.07         WM coordination call on 1/23       6909.1 · OBMP Meetings       9.70         Board agenda preview call on 1/24       6312 · Meeting Expenses       11.24						Ag Pool agenda call on 1/05	8412 · Meeting Expenses	2.50
Appropriative Pool meeting check call on 1/11 8312 · Meeting Expenses 3.83  Ag Pool meeting check call on 1/11 8412 · Meeting Expenses 3.83  Non-Ag Pool meeting check call on 1/11 8512 · Meeting Expense 3.84  Appropriative Pool meeting check call on 1/11 8312 · Meeting Expense 3.84  Appropriative Pool meeting check call on 1/11 8312 · Meeting Expenses 2.02  Ag Pool meeting check call on 1/11 8412 · Meeting Expenses 2.02  Non-Ag Pool meeting check call on 1/11 8512 · Meeting Expenses 2.03  WM coordination call on 1/16 8512 · Meeting Expense 2.03  WM coordination call on 1/16 6909.1 · OBMP Meetings 9.39  SAWCO recharge call on 1/20 7204 · Comp Recharge-Supplies 6.07  WM coordination call on 1/23 6909.1 · OBMP Meetings 9.70  Board agenda preview call on 1/24 6312 · Meeting Expenses 11.24						Non-Ag Pool agenda call on 1/05	8512 · Meeting Expense	2.50
Ag Pool meeting check call on 1/11 8412 · Meeting Expenses 3.83  Non-Ag Pool meeting check call on 1/11 8512 · Meeting Expense 3.84  Appropriative Pool meeting check call on 1/11 8312 · Meeting Expenses 2.02  Ag Pool meeting check call on 1/11 8412 · Meeting Expenses 2.02  Non-Ag Pool meeting check call on 1/11 8512 · Meeting Expenses 2.03  WM coordination call on 1/16 6909.1 · OBMP Meetings 9.39  SAWCO recharge call on 1/20 7204 · Comp Recharge-Supplies 6.07  WM coordination call on 1/23 6909.1 · OBMP Meetings 9.70  Board agenda preview call on 1/24 6312 · Meeting Expenses 11.24						WM coordination call on 1/09	6909.1 · OBMP Meetings	19.40
Non-Ag Pool meeting check call on 1/11 8512 · Meeting Expense 3.84  Appropriative Pool meeting check call on 1/11 8312 · Meeting Expenses 2.02  Ag Pool meeting check call on 1/11 8412 · Meeting Expenses 2.02  Non-Ag Pool meeting check call on 1/11 8512 · Meeting Expenses 2.03  WM coordination call on 1/16 6909.1 · OBMP Meetings 9.39  SAWCO recharge call on 1/20 7204 · Comp Recharge-Supplies 6.07  WM coordination call on 1/23 6909.1 · OBMP Meetings 9.70  Board agenda preview call on 1/24 6312 · Meeting Expenses 11.24							8312 · Meeting Expenses	3.83
Appropriative Pool meeting check call on 1/11 8312 · Meeting Expenses 2.02 Ag Pool meeting check call on 1/11 8412 · Meeting Expenses 2.02 Non-Ag Pool meeting check call on 1/11 8512 · Meeting Expense 2.03 WM coordination call on 1/16 6909.1 · OBMP Meetings 9.39 SAWCO recharge call on 1/20 7204 · Comp Recharge-Supplies 6.07 WM coordination call on 1/23 6909.1 · OBMP Meetings 9.70 Board agenda preview call on 1/24 6312 · Meeting Expenses 11.24						Ag Pool meeting check call on 1/11	8412 · Meeting Expenses	3.83
Ag Pool meeting check call on 1/11 8412 · Meeting Expenses 2.02  Non-Ag Pool meeting check call on 1/11 8512 · Meeting Expense 2.03  WM coordination call on 1/16 6909.1 · OBMP Meetings 9.39  SAWCO recharge call on 1/20 7204 · Comp Recharge-Supplies 6.07  WM coordination call on 1/23 6909.1 · OBMP Meetings 9.70  Board agenda preview call on 1/24 6312 · Meeting Expenses 11.24						Non-Ag Pool meeting check call on 1/11	8512 · Meeting Expense	3.84
Non-Ag Pool meeting check call on 1/11 8512 · Meeting Expense 2.03 WM coordination call on 1/16 6909.1 · OBMP Meetings 9.39 SAWCO recharge call on 1/20 7204 · Comp Recharge-Supplies 6.07 WM coordination call on 1/23 6909.1 · OBMP Meetings 9.70 Board agenda preview call on 1/24 6312 · Meeting Expenses 11.24						Appropriative Pool meeting check call on 1/11	8312 · Meeting Expenses	2.02
WM coordination call on 1/16 6909.1 · OBMP Meetings 9.39 SAWCO recharge call on 1/20 7204 · Comp Recharge-Supplies 6.07 WM coordination call on 1/23 6909.1 · OBMP Meetings 9.70 Board agenda preview call on 1/24 6312 · Meeting Expenses 11.24							<del>,</del> ,	
SAWCO recharge call on 1/20  WM coordination call on 1/23  Board agenda preview call on 1/24  6312 · Meeting Expenses  11.24							8512 · Meeting Expense	2.03
WM coordination call on 1/23 6909.1 · OBMP Meetings 9.70 Board agenda preview call on 1/24 6312 · Meeting Expenses 11.24								
Board agenda preview call on 1/24 6312 · Meeting Expenses 11.24						-		6.07
								9.70
Service fee 6022 · Telephone 4.05						- '	• •	
						Service fee	6022 · Telephone	4.05

	Туре	Date	Num	Name	Memo	Account	Paid Amount
TOTA	L						216.21
	Bill Pmt -Check	02/21/2017	19966	PRINTING RESOURCES	63922	1012 · Bank of America Gen'l Ckg	
	Bill	02/08/2017	63922		Nameplate - Gino Filippi	6031.7 · Other Office Supplies	30,60
TOTA	_						30.60
	Bill Pmt -Check	02/21/2017	40007	OTALII A MADVI			
	Bill	02/21/2017	19967	STAULA, MARY L	Retiree Medical	1012 · Bank of America Gen'l Ckg	
TOTA		02/20/2017			Retiree Medical	60182.4 · Retiree Medical	23.62
IOIA	_						23.62
	Bill Pmt -Check	02/21/2017	19968	UNITED HEALTHCARE	0042800063	1012 · Bank of America Gen'l Ckg	
	Bill	02/14/2017	0042800063	OWIES HEALTHOAKE	Dental Insurance Premium - March 2017	60182.2 · Dental & Vision Ins	749.75
TOTAI	<del>-</del>				Some model to man indian 2017	OUTOZ.Z Dental & VISION INS	749.75
							143.13
	Bill Pmt -Check	02/21/2017	19969	VERIZON WIRELESS	9779789637	1012 · Bank of America Gen'l Ckg	
	Bill	02/15/2017	9779798637		Acct #470810953-00001	6022 · Telephone	367.50
					Equipment charges	6022 · Telephone	189.35
TOTAL	_						556.85
70							
29	Bill Pmt -Check	02/21/2017	19970	BANK OF AMERICA	XXXX-XXXX-XXXX-9341	1012 · Bank of America Gen'l Ckg	
	Bill	01/31/2017	XXXX-XXXX-XXXX-9341		Purchase supplies for field operations	6031.7 · Other Office Supplies	13.61
					Purchase supplies for field operations	6031.7 · Other Office Supplies	24.45
					Purchase miscellaneous office supplies	6031.7 · Other Office Supplies	244.90
					Purchase battery for power supply in IT room	6055 · Computer Hardware	101.51
					Purchase HR software	6054 · Computer Software	292.51
					Purchase spare battery for power supply	6055 · Computer Hardware	113.83
					Register office for seminars for one year	6192 · Seminars - General	877.52
					Purchase part to repair broken office chair	6031.7 · Other Office Supplies	44.57
					RegWilson/Gregory-attend Feb. 9, 2017 IAAP	6192 · Seminars - General	58.70
					Purchase miscellaneous office supplies	6031.7 · Other Office Supplies	355.79
					Airfare-Tellez-Foster-attend Feb. 6, 2017	6191 · Conferences - General	125.12
					Purchase miscellaneous office supplies	6031.7 · Other Office Supplies	61.32
					Lunch for mtg w/IEUA staff	8312 · Meeting Expenses	34.24
					Purchase miscellaneous office supplies	6031.7 · Other Office Supplies	11.94
					Purchase miscellaneous office supplies	6031.7 · Other Office Supplies	16.78
					Purchase replacement wall clocks for office	6031.7 · Other Office Supplies	63.33
					Purchase speakers for office computer	6031.7 · Other Office Supplies	14.74
T-C					Purchase sign holders for office	6031.7 · Other Office Supplies	17.62
TOTAL	-						2,472.48

<b>544</b>	Туре	Date	Num	Name	Memo	Account	Paid Amount
G	Seneral Journal	02/25/2017	02/25/2017	Payroll and Taxes for 02/12/17-02/25/17	Payroll and Taxes for 02/12/17-02/25/17	1012 · Bank of America Gen'l Ckg	
					Direct Deposits for 02/12/17-02/25/17	1012 · Bank of America Gen'l Ckg	23,879.51
					Payroll Taxes for 02/12/17-02/25/17	1012 · Bank of America Gen'l Ckg	8,334.12
				ICMA-RC	457(f) Employee Deductions for 02/12/17-02/25/17	1012 · Bank of America Gen'l Ckg	4,399.88
				ICMA-RC	401(a) Employee Deductions for 02/12/17-02/25/17	1012 · Bank of America Gen'l Ckg	1,205.96
TOTAL							37,819.47
G	General Journal	02/28/2017	02/28/2017	Wage Works FSA Direct Debits-February 2017	Wage Works FSA Direct Debits-February 2017	1012 ⋅ Bank of America Gen'l Ckg	
					Wage Works FSA Direct Debits-February 2017	1012 · Bank of America Gen'l Ckg	638.75
					Wage Works FSA Direct Debits-February 2017	1012 · Bank of America Gen'l Ckg	638.75
TOTAL							1,277.50
						Total Disbursements:	168,487.39



### CHINO BASIN WATERMASTER

9641 San Bernardino Road, Rancho Cucamonga, Ca 91730 Tel: 909.484.3888 Fax: 909.484.3890 www.cbwm.org

PETER KAVOUNAS, P.E. General Manager

#### STAFF REPORT

DATE:

April 13, 2017

TO:

Pool Committee Members

SUBJECT:

VISA Check Detail Report - Financial Report B2 (February 28, 2017)

#### SUMMARY

<u>Issue</u>: Record of VISA credit card payment disbursed for the month of February 28, 2017.

Recommendation: Receive and file VISA Check Detail Report for February 28, 2017 as presented.

Financial Impact: Funds disbursed were included in the FY 2016/17 "Amended" Watermaster

Budget.

Future Consideration

Appropriative Pool - April 13, 2017: Receive and File Non-Agricultural Pool - April 13, 2017: Receive and File Agricultural Pool - April 13, 2017: Receive and File Advisory Committee – April 20, 2017: Receive and File

Watermaster Board – April 27, 2017: Receive and File (Normal Course of Business)

Appropriative Pool - April 13, 2017: Non-Agricultural Pool – April 13, 2017: Agricultural Pool - April 13, 2017: Advisory Committee - April 20, 2017: Watermaster Board - April 27, 2017:

#### **BACKGROUND**

A monthly VISA Check Detail report is provided to keep all members apprised of Watermaster expenditures charged against the General Manager and Chief Financial Officer's Bank of America VISA card.

#### DISCUSSION

The total cash disbursements during the month of February 2017 were \$2,472.48. The payment was processed in the amount of \$2,472.48 (by check number 19970 dated February 21, 2017). The monthly charges for February 2017 of \$2,472.48 were for routine and customary expenditures and properly documented with receipts.

#### **ATTACHMENTS**

1. Financial Report - B2

#### CHINO BASIN WATERMASTER VISA Check Detail Report February 2017

Туре	Num	Date	Name	Memo	Account	Paid Amount
Bill Pmt -Check	02/21/2017	19970	BANK OF AMERICA	XXXX-XXXX-XXXX-9341	1012 ⋅ Bank of America Gen'l Ckg	
Bill	01/31/2017	XXXX-XXXX-XX	XX-9341	Purchase supplies for field operations	6031.7 · Other Office Supplies	13.61
				Purchase supplies for field operations	6031.7 · Other Office Supplies	24.45
				Purchase miscellaneous office supplies	6031.7 · Other Office Supplies	244.90
				Purchase battery for power supply in IT room	6055 · Computer Hardware	101.51
				Purchase HR software	6054 · Computer Software	292.51
				Purchase spare battery for power supply	6055 · Computer Hardware	113.83
				Register office for seminars for one year	6192 · Seminars - General	877.52
				Purchase part to repair broken office chair	6031.7 · Other Office Supplies	44.57
				RegWilson/Gregory-attend Feb. 9, 2017 IAAP	6192 · Seminars - General	58.70
				Purchase miscellaneous office supplies	6031.7 · Other Office Supplies	355.79
				Airfare-Tellez-Foster-attend Feb. 6, 2017	6191 · Conferences - General	125.12
				Purchase miscellaneous office supplies	6031.7 · Other Office Supplies	61.32
				Lunch for mtg w/IEUA staff	8312 · Meeting Expenses	34.24
				Purchase miscellaneous office supplies	6031.7 · Other Office Supplies	11.94
				Purchase miscellaneous office supplies	6031.7 · Other Office Supplies	16.78
				Purchase replacement wall clocks for office	6031.7 · Other Office Supplies	63.33
				Purchase speakers for office computer	6031.7 · Other Office Supplies	14.74
				Purchase sign holders for office	6031.7 · Other Office Supplies	17.62
					Total Disbursements:	2,472.48

THIS PAGE
HAS
INTENTIONALLY
BEEN LEFT
BLANK
FOR PAGINATION



### CHINO BASIN WATERMASTER

9641 San Bernardino Road, Rancho Cucamonga, Ca 91730 Tel: 909.484.3888 Fax: 909.484.3890 www.cbwm.org

PETER KAVOUNAS, P.E. General Manager

#### STAFF REPORT

DATE:

April 13, 2017

TO:

Pool Committee Members

SUBJECT:

Combining Schedule of Revenue, Expenses and Changes in Net Assets for the Period

July 1, 2016 through February 28, 2017 - Financial Report B3 (February 28, 2017)

#### SUMMARY

Issue: Record of Revenue, Expenses and Changes in Net Assets for the Period July 1, 2016 through February 28, 2017.

Recommendation: Receive and file Combining Schedule of Revenue, Expenses and Changes in Net Assets for the Period July 1, 2016 through February 28, 2017 as presented.

Financial Impact: Funds disbursed were included in the FY 2016/17 "Amended" Watermaster Budget.

Future Consideration

Appropriative Pool - April 13, 2017: Receive and File Non-Agricultural Pool - April 13, 2017: Receive and File Agricultural Pool - April 13, 2017: Receive and File Advisory Committee - April 20, 2017: Receive and File

Watermaster Board - April 27, 2017: Receive and File (Normal Course of Business)

#### **ACTIONS:**

Appropriative Pool – April 13, 2017: Non-Agricultural Pool - April 13, 2017: Agricultural Pool - April 13, 2017: Advisory Committee – April 20, 2017: Watermaster Board – April 27, 2017:

#### BACKGROUND

A Combining Schedule of Revenue, Expenses and Changes in Net Assets for the period July 1, 2016 through February 28, 2017 is provided to keep all members apprised of the FY 2016/17 cumulative Watermaster revenues, expenditures and changes in net assets for the period listed.

#### DISCUSSION

The Combining Schedule of Revenue, Expenses and Changes in Net Assets has been created from various financial reports and statements created from Intuit QuickBooks Enterprise Solutions 17.0, the Watermaster accounting system. The Combining Schedule provided balances to the supporting documentation in the Watermaster accounting system as presented.

#### ATTACHMENTS:

1. Financial Report - B3

## CHINO BASIN WATERMASTER COMBINING SCHEDULE OF REVENUE, EXPENSES AND CHANGES IN NET ASSETS FOR THE PERIOD JULY 1, 2016 THROUGH FEBRUARY 28, 2017

		OPTIMUM	POOL ADMINISTRA	TION & CDECIA	L DDO IFOTO	<u></u>		0400.00		44511555
	WATERMASTER	BASIN	APPROPRIATIVE	AG AG	NON-AG	GROUNDWATER	LAIF	GASB 68 BEG. NET	GRAND	AMENDED BUDGET
	ADMINISTRATION		POOL	POOL	POOL	REPLENISHMENT		POSITION	TOTALS	2016-2017
Administrative Revenues: Administrative Assessments Interest Revenue Mutual Agency Project Revenue	159,631	WWW.OLWIE.TT	10,059,406 20,859	1,560	255,682 216	INCL EURIOTIMENT	VALUE ADU.	TOSITION	10,315,088 22,635 159,631	10,314,656 19,890 158,923
Miscellaneous Income									-	0
Total Revenues	159,631	-	10,080,265	1,560	255,898	_	-	-	10,497,354	10,493,469
Administrative & Project Expenditures: Watermaster Administration Watermaster Board-Advisory Committee Ag Pool Misc. Expense - Ag Fund Pool Administration Optimum Basin Mgmt Administration OBMP Project Costs Debt Service Basin Recharge Improvements	1,101,156 121,257	1,082,849 1,972,436 465,200 664,667	70,889	546 191,049	65,401				1,101,156 121,257 546 327,339 1,082,849 1,972,436 465,200 664,667	1,286,992 202,053 400 569,293 1,727,519 3,811,606 465,200 5,060,744
Total Administrative/OBMP Expenses	1,222,413	4,185,153	70,889	191,049	65,401	-	-	-	5,735,451	13,123,806
Net Administrative/OBMP Expenses	(1,062,782)	(4,185,153)	•	,.	,				0,, 00, 10 .	10,120,000
Allocate Net Admin Expenses To Pools	1,062,782		799,747	232,765	30,270				-	
Allocate Net OBMP Expenses To Pools		3,055,285	2,299,111	669,153	87,020				-	
Allocate Debt Service to App Pool		465,200	465,200						-	
Allocate Basin Recharge to App Pool	,	664,667	664,667						-	
Agricultural Expense Transfer*			1,092,968	(1,092,968)		J. J			-	
Total Expenses  Net Administrative Income			5,392,582	546	182,691	-	-		5,735,451	13,123,806
Net Administrative income			4,687,683	1,014	73,207	-	-	-	4,761,904	(2,630,337)
Other Income/(Expense) Replenishment Water Assessments Desalter Replenishment Obligation Non-Ag Stored Water Purchases Exhibit "G" Non-Ag Pool Water			_			858,227 116,635			858,227 116,635 - -	0 0 0
Interest Revenue MWD Water Purchases						5,762			5,762	0
Non-Ag Stored Water Purchases Exhibit "G" Non-Ag Pool Water									-	0
MWD Water Purchases			-						_	0 0
Groundwater Replenishment						(2,471,040)			(2,471,040)	0
LAIF - Fair Market Value Adjustment Other Post-Employment Benefits (OPEB)							-		-	0 0
Refund-Excess Reserves			(31,189)		(3,509)				(34,698)	0
Refund-Recharge Debt			(155,824)		(0,000)				(155,824)	0
SB 222 Funds Used			(153,744)		(4,507)				(158,251)	0
Net Other Income/(Expense)			(340,757)	-	(8,016)	(1,490,416)	-	-	(1,839,189)	0
Net Transfers To/(From) Reserves		2,922,715	4,346,926	1,014	65,191	(1,490,416)	-	-	2,922,715	(2,630,337)
Net Assets, July 1, 2016 Net Assets, End of Period		-	7,493,337 11,840,263	483,176 484,190	79,969 145,160	2,465,056 974,640	3,308 3,308	(740,195) (740,195)	9,784,651 12,707,366	12,707,366
15/16 Assessable Production 15/16 Production Percentages			89,906.000 75.250%	26,167.031 21.902%	3,402.908 2.848%				119,475.939 100.000%	

<sup>\*</sup>Fund balance transfer as agreed to in the Peace Agreement.

N:\Administration\Meetings - Agendas & Minutes\2017\Staff Letters\20170413 - B3 Combining Schedule\_February 2017.xis}Jul2016-Feb2017

THIS PAGE
HAS
INTENTIONALLY
BEEN LEFT
BLANK
FOR PAGINATION



## CHINO BASIN WATERMASTER

9641 San Bernardino Road, Rancho Cucamonga, Ca 91730 Tel: 909.484.3888 Fax: 909.484.3890 www.cbwm.org

PETER KAVOUNAS, P.E. General Manager

#### STAFF REPORT

DATE:

April 13, 2017

TO:

Pool Committee Members

SUBJECT:

Treasurer's Report of Financial Affairs for the Period February 1, 2017 through February

28, 2017 - Financial Report B4 (February 28, 2017)

#### SUMMARY

<u>Issue</u>: Record of increases or decreases in the cash position, assets and liabilities of Watermaster for the Period of February 1, 2017 through February 28, 2017.

<u>Recommendation</u>: Receive and file Treasurer's Report of Financial Affairs for the Period February 1, 2017 through February 28, 2017 as presented.

<u>Financial Impact</u>: Funds disbursed were included in the FY 2016/17 "Amended" Watermaster Budget.

Future Consideration

Appropriative Pool – April 13, 2017: Receive and File
Non-Agricultural Pool – April 13, 2017: Receive and File
Agricultural Pool – April 13, 2017: Receive and File
Advisory Committee – April 20, 2017: Receive and File
Watermaster Board – April 27, 2017: Receive and File (Normal Course of Business)

#### ACTIONS:

Appropriative Pool – April 13, 2017: Non-Agricultural Pool – April 13, 2017: Agricultural Pool – April 13, 2017: Advisory Committee – April 20, 2017: Watermaster Board – April 27, 2017:

#### BACKGROUND

A Treasurer's Report of Financial Affairs for the Period February 1, 2017 through February 28, 2017 is provided to keep all members apprised of the total cash in banks (Bank of America, LAIF, and CalTRUST) and on hand at the Watermaster office (petty cash) at the end of the period stated. The Treasurer's Report details the change (increase or decrease) in the overall cash position of Watermaster, as well as the changes (increase or decrease) to the assets and liabilities section of the balance sheet. The report also provides a detailed listing of all deposits and/or withdrawals in the California State Treasurer's Local Agency Investment Fund (LAIF) and/or CalTRUST, the most current effective yield as of the last quarter, and the ending balance in LAIF as of the reporting date.

#### DISCUSSION

The Treasurer's Report of Financial Affairs has been created from various financial reports and statements created from Intuit QuickBooks Enterprise Solutions 17.0, the Watermaster accounting system. The Treasurer's Report provided, balances to the supporting documentation in the Watermaster accounting system, as well as the supporting bank statements.

#### **ATTACHMENTS**

1. Financial Report - B4

# CHINO BASIN WATERMASTER TREASURER'S REPORT OF FINANCIAL AFFAIRS FOR THE PERIOD FEBRUARY 1, 2017 THROUGH FEBRUARY 28, 2017

Financial Report - B4

D	EP	osi	T	OF	₹IE	S:	
_	_		-			_	

Cash on Hand - Petty Cash			\$	500
Bank of America Governmental Checking-Demand Deposits		\$ 427.825		
Zero Balance Account - Payroll		\$ 427,025	4	427,825
Local Agency Investment Fund - Sacramento			14,6	641,582
TOTAL CASH IN BANKS AND ON HAND	2/28/2017		\$ 15,0	069,907
TOTAL CASH IN BANKS AND ON HAND	1/31/2017		15,2	220,823
PERIOD INCREASE (DECREASE)			_\$ ( <i>*</i>	150,916)

#### CHANGE IN CASH POSITION DUE TO:

CASH POSITION DUE TO:			
Decrease/(Increase) in Assets:	Accounts Receivable	\$	6,638
	Assessments Receivable		62
	Prepaid Expenses, Deposits & Other Current Assets		1,330
(Decrease)/Increase in Liabilities	Accounts Payable		349,159
	Accrued Payroll, Payroll Taxes & Other Current Liabilities		(9,357)
	Long Term Liabilities		1,594
	Transfer to/(from) Reserves		(500,343)
		Fee has coll-decisioned decision	

					Z	ero Balance			
		Petty	G	ovt'l Checking		Account		Local Agency	
SHAMADY OF FINANCIAL TRANSACTIONS.		Cash		Demand		Payroll	Inv	vestment Funds	 Totals
SUMMARY OF FINANCIAL TRANSACTIONS:	_								
Balances as of 1/31/2017	\$	500	\$	78,741	\$	=	\$	15,141,582	\$ 15,220,823
Deposits		-		517,571		-		-	517,571
Transfers		_		(147,088)		(121,040)		(500,000)	(768,127)
Withdrawals/Checks		H	vand (mana)	(21,400)		121,040		-	 99,640
Balances as of 2/28/2017	\$	500	\$	427,825	\$		\$	14,641,582	\$ 15,069,907
PERIOD INCREASE OR (DECREASE)	\$	-	\$	349,084	\$		\$	(500,000)	\$ (150,916)

PERIOD INCREASE (DECREASE)

\$ (150,916)

## CHINO BASIN WATERMASTER TREASURER'S REPORT OF FINANCIAL AFFAIRS FOR THE PERIOD FEBRUARY 1, 2017 THROUGH FEBRUARY 28, 2017

#### **INVESTMENT TRANSACTIONS**

Effective					Days	to Interest	Maturity
Date	Transaction	Depository	Activity	Redeemed	Matu	rity Rate(*)	Yield
2/2/2017	Withdrawal		\$ (500,000)			•	
TOTAL INVEST	MENT TRANSAC	CTIONS	\$ (500,000)		_		

<sup>\*</sup> The earnings rate for L.A.I.F. is a daily variable rate; 0.68% was the effective yield rate at the Quarter ended December 31, 2016.

#### INVESTMENT STATUS February 28, 2017

<u>Financial Institution</u>	Principal Amount	Number of Days	Interest Rate	Maturity Date
Local Agency Investment Fund	\$ 14,641,582			
TOTAL INVESTMENTS	\$ 14,641,582			

Funds on hand are sufficient to meet all foreseen and planned Administrative and project expenditures during the next six months.

All investment transactions have been executed in accordance with the criteria stated in Chino Basin Watermaster's Investment Policy.

Respectfully submitted,

Joseph S. Joswiak Chief Financial Officer

Chino Basin Watermaster

N:\Administration\Meetings - Agendas & Minutes\2017\Staff Letters\[20170413 - B4 Treasurers Report\_February 2017.xls]February 2017



### CHINO BASIN WATERMASTER

9641 San Bemardino Road, Rancho Cucamonga, Ca 91730 Tel: 909.484.3888 Fax: 909.484.3890 www.cbwm.org

### PETER KAVOUNAS, P.E.

General Manager

#### STAFF REPORT

DATE:

April 13, 2017

TO:

Pool Committee Members

SUBJECT:

Budget vs. Actual Report for the Period July 1, 2016 through February 28, 2017 -

Financial Report B5 (February 28, 2017)

#### **SUMMARY**

<u>Issue</u>: Record of revenues and expenses of Watermaster for the Period of July 1, 2016 through February 28, 2017.

Recommendation: Receive and file Budget vs. Actual Report for the Period July 1, 2016 through February 28, 2017 as presented.

<u>Financial Impact</u>: Funds disbursed were included in the FY 2016/17 "Amended" Watermaster Budget.

#### Future Consideration

Appropriative Pool – April 13, 2017: Receive and File
Non-Agricultural Pool – April 13, 2017: Receive and File
Agricultural Pool – April 13, 2017: Receive and File
Advisory Committee – April 20, 2017: Receive and File
Watermaster Reard – April 27, 2017: Receive and File

Watermaster Board - April 27, 2017: Receive and File (Normal Course of Business)

#### **ACTIONS:**

Appropriative Pool – April 13, 2017: Non-Agricultural Pool – April 13, 2017: Agricultural Pool – April 13, 2017: Advisory Committee – April 20, 2017: Watermaster Board – April 27, 2017:

#### BACKGROUND

A Budget vs. Actual Report for the period July 1, 2016 through February 28, 2017 is provided to keep all members apprised of the total revenues and expenses for the current fiscal year. The expense section is categorized into four distinct sections. Those sections are: General and Administrative Expenses; Optimum Basin Management Program Expenses; Project Expenses; and Other Income/Expenses. The Budget vs. Actual report has been created from Intuit QuickBooks Enterprise Solutions 17.0, the Watermaster accounting system. The Budget vs. Actual report provided, balances to the supporting documentation in the Watermaster accounting system, as well as the supporting bank statements.

#### DISCUSSION

#### CURRENT MONTH - FEBRUARY 2017

Year-To-Date (YTD) for the eight months ending February 28, 2017, all but four categories were at or below the projected budget. The categories over budget were as follows: (1) Administration Salary/Benefits expenses (6010's) which were over budget by \$29,102 or 4.5% as a result of increased staff time and activities in the administrative functions. Please note that the overage is only in the administrative section, not with the entire consolidated staffing budget; (2) Contract Services expenses (6060's) which were over budget by \$1,868 or 6.0% as a result of a new category of expenses which were unbudgeted and not projected/anticipated during the development of the FY 2016/17 budget. These expenses were the Court Filing Services which were required as of September 2016 when the court moved from Rancho Cucamonga to San Bernardino; (3) Watermaster Legal Services expenses (6070's) which were over budget by \$74,429 or 51.2% as a result of ongoing Personnel Matters regarding the CalPERS Administrative Hearing for Mr. Alvarez and increased miscellaneous legal expenses; and (4) Ag Legal & Technical Services expenses (8467's) which were over budget by \$14,310 or 10.5% as a result of ongoing Safe Yield Redetermination and Reset efforts, Storage Agreements, and other legal activities.

The Watermaster budget for FY 2016/17 is divided into 12-monthly amounts and allocated accordingly for almost all budget line items. As the fiscal year progresses, these categories might level out over time and be within the budget levels. If not, then Watermaster staff will recommend a Budget Transfer Form or Budget Amendment Form for approval prior to the June 30, 2017 financial closing.

Overall, the Watermaster (YTD) Actual Expenses were \$3,990,103 or 41.0% below the (YTD) Budgeted Expenses of \$9,725,553.

PREVIOUSLY REPORTED ACTIONS (Descending Order)

#### August 2016:

The Amended Budget for FY 2016/17 is \$13,123,806.45 which includes \$2,630,337.45 for the prior years "Carry Over" funding. The Original Approved budget for FY 2016/17 of \$10,493,469 was approved by the Watermaster Board on May 26, 2016 (\$10,493,469 + \$2,630,337.45 = \$13,123,806.45).

#### July 2016:

During the month of July 2016, the "Carry Over" funding was calculated. The Total "Carry Over" funding amount of \$2,630,337.45 has been posted to the general ledger accounts. The total amount of \$2,630,337.45 consisted of \$2,264,522.96 from Capital Improvement Projects, \$326,577 from Engineering Services, \$29,285.99 from Chino Hills ASR, and \$9,951.50 from the Administrative section for the ongoing completion of the 37<sup>th</sup> Annual Report for Fiscal Year 2013/14 and the 38<sup>th</sup> Annual Report for Fiscal Year 2014/15. More detailed information is provided regarding this issue under the "Carry Over" Funding section.

SALARIES EXPENSE

CURRENT MONTH - FEBRUARY 2017

As of February 28, 2017, the total (YTD) Watermaster salary expenses were \$83,713 or 7.5% below the (YTD) budgeted amount of \$1,123,565. The overall staffing budget was developed with a staffing level of ten Full-Time Equivalents (FTE's), and staffing is currently at nine Full-Time Equivalents (FTE's). The position of Water Resources Associate remains vacant and could be recruited for in the future as the work demands increase.

Watermaster utilizes an in-house database time and attendance system to track and record staff's actual hours worked and records those hours to a specific project or activity. This time and attendance database of captured staff hours and activities is the basis for the bi-weekly payrolls which are processed using an external payroll processing service. Watermaster staff can record time to a large number of activities but the five most used categories are as follows (1) General Administrative activities; (2) Paid Leaves of vacation, sick or holiday; (3) Pools, Advisory or Board Meeting attendance; (4) OBMP activities; and (5) OBMP Implementation Program Elements 1 through 9 activities.

When the FY 2016/17 budget was developed, basic assumptions were used in allocating how staff's time would be spent and on which of the projects or activities. The staffing dollars were then allocated into those specific areas and budgeted on a 1/12 monthly budget. When actual staffing activities vary from the budgeted assumptions, a positive or negative variance can be created. Currently, the allocations are tracking within budget.

The table summarizes the Year-To-Date (YTD) Actual Watermaster salary costs compared to the Year-To-Date (YTD) Budget as of February 28, 2017. Please be advised that the "\$ Over Budget" and the "% of Budget" columns are a comparison of the (YTD) Actual to the (YTD) Budget, not the 12-month Annual Budget. The 12-month Annual Budget column is presented only to provide the data in a full and complete format. The following details are provided:

			-		
	Jul '16 - Feb '17	Jul '16 - Feb '17			FY 2016/17
	Actual	Budget	\$ Over Budget	% of Budget	Annual Budget
WM Salary Expense					
6011 · WM Staff Salaries	605,518.09	611,043.00	-5,524.91	99.1%	918,331.00
6011.1 · WM Staff Salaries - Overtime	9,824.53	0.00	9,824.53	100.0%	0.00
6011.4 · 457(f) NQDC Plan	14,914.99	13,867.00	1,047.99	107.56%	20,800.00
6015 · Miscellaneous Payments	60,188.76	0.00	60,188.76	100.0%	0.00
6017· Temporary Services	0.00	14,000.00	-14,000.00	0.0%	21,000.00
6201 · Advisory Committee - WM Staff Salaries	13,395.46	15,384.00	-1,988.54	87.07%	23,119.00
6301 · Watermaster Board - WM Staff Salaries	20,085.14	23,655.00	-3,569.86	84.91%	35,551.00
8301 · Appropriative Pool - WM Staff Salaries	24,292.92	21,269.00	3,023.92	114.22%	31,965.00
8401 · Agricultural Pool - WM Staff Salaries	12,194.55	18,714.00	-6,519.45	65.16%	28,126.00
8501 · Non-Agricultural Pool - WM Staff Salaries	10,785.16	12,112.00	-1,326.84	89.05%	18,202.00
6901 · OBMP - WM Staff Salaries	36,189.41	33,306.00	2,883.41	108.66%	50,114.00
7101.1 · Production Monitor - WM Staff Salaries	31,602.30	53,683.00	-22,080.70	58.87%	80,622.00
7102.1 · In-line Meter - WM Staff Salaries	764.23	6,248.00	-5,483.77	12.23%	9,389.00
7103.1 · Grdwater Quality - WM Staff Salaries	28,298.36	58,285.00	-29,986.64	48.55%	87,527.00
7104.1 · Grdwater Level - WM Staff Salaries	39,312.53	24,618.00	14,694.53	159.69%	36,999.00
7108.1 · Hydraulic Control - WM Staff Salaries	0.00	2,099.00	-2,099.00	0.0%	3,155.00
7108.11 · Prado Basin - WM Staff Salaries	2,148.96	3,949.00	-1,800.04	54.42%	5,936.00
7201 · Comp Recharge - WM Staff Salaries	31,104.95	34,629.00	-3,524.05	89.82%	58,533.00
7301 · PE3&5 - WM Staff Salaries	0.00	10,308.00	-10,308.00	0.0%	15,492.00
7401 · PE4 - WM Staff Salaries	436.71	6,271.00	-5,834.29	6.96%	9,425.00
7501.1 · PE 6&7 - WM Staff Salaries (Plume)	0.00	3,310.00	-3,310.00	0.0%	4,974.00
7501 · PE6&7 - WM Staff Salaries	0.00	2,993.00	-2,993.00	0.0%	4,498.00
7601 · PE8&9 - WM Staff Salaries	7,167.65	30,668.00	-23,500.35	23.37%	46,090.00
Subtotal WM Staff Costs	948,224.70	1,000,411.00	-52,186.30	94.78%	1,509,848.00
60185 · Vacation	30,929.32	46,075.00	-15,145.68	67.13%	69,111.00
60186 · Sick Leave	15,186.10	32,454.00	-17,267.90	46.79%	48,682.00
60187 · Holidays	45,512.33	44,625.00	887.33	101.99%	48,682.00
Subtotal WM Paid Leaves	91,627.75	123,154.00	-31,526.25	74.4%	166,475.00
Total WM Salary Costs	1,039,852.45	1,123,565.00	-83,712.55	92.55%	1,676,323.00

#### PREVIOUSLY REPORTED ACTIONS (Descending Order)

#### November 2016:

The Sr. Environmental Engineer started his career with Watermaster on Tuesday, November 8, 2016. For more background information on the current Watermaster staff, please see the profile material provided on the Watermaster website: http://www.cbwm.org/org\_staff.htm

#### September 2016:

The ongoing search for the new Water Resources Professional continued with the understanding that Watermaster is a small organization, and very important to ensure that the new team member not only have the right skills and abilities to succeed, but also critical to ensure the employee has the right personality, cultural fit, and understands the unique challenges of working within a small organization. Watermaster conducted three interviews for the Water Resources Professional during October 11, 2016 and October 20, 2016. The General Manager has issued an offer letter and the offer letter has been accepted by one of the candidates. The offer is contingent upon clearing a criminal and civil background investigation, educational verification, verification of employment eligibility in the United States, as well as successfully passing a pre-employment physical examination and drug screening. These verifications are currently ongoing and expected to be completed by October 31, 2016. The new employee is scheduled to start with Watermaster on Tuesday, November 8, 2016.

With the new hire, the staffing level will increase from eight to nine FTE's. As mentioned above, the Watermaster FY 2016/17 staffing budget was developed and approved with ten FTE's.

#### August 2016:

Watermaster is currently in the process of filling one vacant position. Watermaster started the recruitment process for the Water Resources Professional position on March 16, 2016. After several candidates completed the interview process during the month of May, it was determined that a new recruitment process should begin. An updated recruitment advertisement was submitted to Brown & Caldwell and Water District Jobs on June 27, 2016. A group of new candidates were selected and scheduled for interviews between August 22, 2016 and September 1, 2016. Because Watermaster is a small organization, it is very important to ensure that the new team member not only has the right skills and abilities to succeed, it is also critical to ensure the employee has the right personality, cultural fit, and understands the challenges of working within a small organization. While some of the candidates had the experience and qualifications for the job description, the culture and personality fit was not a good match for Watermaster. As a result, the recruitment advertisement was resubmitted to Brown & Caldwell and Water District Jobs on September 19, 2016. Watermaster is reviewing all resumes as they are received for consideration. It is anticipated that the recruitment process could take an additional 45-60 days to complete the selection process, background verification, and hire the Water Resources professional.

#### July 2016:

Watermaster is currently in the process of filling one vacant position. Watermaster started the recruitment process for the Water Resources Professional position on March 16, 2016. After several candidates completed the interview process during the month of May, it was determined that a new recruitment process should begin. An updated recruitment advertisement was submitted to Brown & Caldwell and Water District Jobs on June 27, 2016. A group of new candidates have been selected and scheduled for interviews between August 22, 2016 and September 1, 2016. It is anticipated that the recruitment process could take an additional 30-45 days to complete the selection process, background verification, and hire the Water Resources professional.

LEGAL SERVICES
BROWNSTEIN HYATT FARBER SCHRECK EXPENSES

CURRENT MONTH - FEBRUARY 2017

As of February 28, 2017, the total (YTD) Watermaster Legal Services expenses (consolidating the three categories of Watermaster Administrative Legal Services, Pool/Advisory/Board Meeting legal expenses, and OBMP legal expenses) were \$37,279 or 6.3% above the (YTD) budgeted amount of \$590,874.

The Watermaster Legal Services budget was developed jointly by the Watermaster staff and Brownstein Hyatt Farber Schreck staff with specific assumptions regarding the tasks and legal activities that would occur during FY 2016/17. The total legal services budget was developed by multiplying the number of hours that would be required to complete the specific tasks by the hourly rate. The "Approved" budget amount was adopted for the amount of \$871,426.

#### WATERMASTER ADMINISTRATIVE LEGAL SERVICES:

Overall, the Watermaster Administrative Legal Services expense (6070's) as of February 28, 2017, was \$74,429 or 51.2% above the budgeted amount of \$145,473. The specific items within the Administrative Legal Services expenses (6070's) which were under budget were the expenses for Court Coordination (6071) under budget by \$17,978 or 65.9%; Annotated Judgment (6072) under budget by \$14,141 or 70.4%; Interagency Issues (6074) under budget by \$20,400 or 100.0%; and Party Status Maintenance (6077) under budget by \$19,132 or 100.0%. The specific items within the Administrative Legal Services expenses (6070's) which were over budget were the Personnel Matters (6073) over budget by \$59,003 or 168.6% as a direct result of ongoing legal activities related to the administrative hearing with CalPERS regarding the Alvarez issue; and the Miscellaneous Category expenses (6078) over budget by \$87,077 or 369.5%.

Personnel Matters: As reported during the previous monthly meetings, Watermaster's legal counsel filed an appeal with CalPERS regarding CalPERS original determination (from February 2013) which rejected the base salary of the former CEO, Desi Alvarez, with regards to his retirement pension benefit. There have been several filings of appeal and we are awaiting CalPERS determination. On December 9, 2013 CalPERS notified the attorneys of record that the CalPERS Legal Office received the case on November 22, 2013 and we would be notified when the case has been assigned to an attorney who will represent CalPERS regarding the appeal. On February 27, 2014 the case was assigned to Wesley E. Kennedy. Senior Staff Attorney for CalPERS. On July 17, 2014 a document request from CalPERS was received by Watermaster related to the pending case. On August 22, 2014 the specific documents were provided to CalPERS. On September 9, 2014 Watermaster received the Notice of Hearing from CalPERS and the hearing has been scheduled for March 11-13, 2015 at the Glendale CalPERS Regional office. On October 1, 2014 Watermaster received from CalPERS a discovery request for Case No. 2013-1113. On December 31, 2014 Brownstein Hyatt Farber Schreck provided the information to Mr. Kennedy of CalPERS as requested on October 1, 2014. On January 16, 2015 a Prehearing conference along with a Settlement conference was conducted in Los Angeles. On March 2, 2015 a Motion to Continue was granted and the new Administrative Hearing (OAH Case No. 2014080757) was scheduled for November 16-18, 2015 at the Glendale CalPERS Regional Office. On September 28, 2015 the attorney for Mr. Alvarez (Mr. Jensen), at the suggestion of Mr. Kennedy, requested a short continuance of the OAH hearing because CalPERS has scheduled a full Board hearing on the claims of one of Mr. Jensen's clients for January 14, 2016 which is right in the middle of the three-day hearing scheduled for Mr. Alvarez's case. On October 9, 2015, an Order Granting Continuance; Notice of New Hearing Dates was provided by the State of California, Department of General Services, Office of Administrative Hearings. The administrative hearing was rescheduled for January 4-6, 2016 at the Glendale CalPERS Regional Office. On October 14, 2015 a Notice of Case Reassignment was received from the CalPERS providing notice that OAH Case No. 2014080757 has been reassigned from attorney Wesley Kennedy to Preet Kaur, Staff Attorney. On November 20, 2015, a Request for Continuance was issued from CalPERS to reschedule the hearing to either the period of April 4 through April 6, 2016 or April 11 through April 15. 2016. On December 11, 2015, an Order Granting Continuance; Notice of New Hearing Dates was issued from the State of California, Department of General Services, Office of Administrative Hearings to reschedule the hearing to April 11-13, 2016. The Administrative Hearing was held on April 11-13, 2016 at the Glendale CalPERS Regional Office. A ruling was scheduled for issuance by the Administrative Judge in July 2016. On June 9, 2016 a request by the CalPERS attorney to extend the deadlines for filing the opening and response briefs was submitted to the Administrative Law Judge. On June 13, 2016 the request was granted and the order now states the opening briefs shall be filed and served no later than

July 11, 2016. The response briefs were filed and served no later than August 8, 2016. On September 7, 2016 the Administrative Law Judge issued his proposed decision. The proposed decision by Judge Sawyer was as follows:

- 1. Concluded that Mr. Alvarez's Watermaster salary did not meet the requirements of a "publicly available pay schedule"
- 2. Concluded that Mr. Alvarez was employed and should receive service credit for his full year at Watermaster

On November 16, 2016, the CalPERS Board of Administration decided not to adopt the Administrative Law Judge's proposed decision in the Alvarez matter and instead set the matter for a Board hearing. This was pursuant to the recommendation of Board counsel, and there was no discussion as to the rationale nor any comments from Board members. For context, however, this was the only proposed ALJ decision out of the 30 on the Board's agenda that was set for hearing rather than adopted as proposed.

The Board considered 1) whether Mr. Alvarez's salary was pursuant to a "publicly available pay schedule," 2) whether a portion of Mr. Alvarez's salary constituted severance pay, and 3) whether that severance pay was "PERSible."

The hearing was scheduled for the Board of Administration's regular meeting on December 21, 2016 at 9:00 a.m. Pursuant to CalPERS rules, the respondents were collectively allowed a 10-minute oral argument and 5-minute rebuttal, and Watermaster and Alvarez would need to share this time. Counsel had an opportunity to submit a brief written argument along the lines of what was previously submitted for the last Board of Administration meeting. This document was due Friday, December 9, 2016.

During the Board of Administration meeting on December 21, 2016 the CalPERS Board ruled 1) Mr. Alvarez's salary was not pursuant to a "publicly available pay schedule," 2) a portion of Mr. Alvarez's salary did constitute severance pay, and 3) that severance pay was not "PERSible."

Mr. Alvarez had until February 16, 2017 to decide whether or not to file a writ petition appealing the CALPERS' decision. No writ was filed.

#### WATERMASTER POOLS, ADVISORY AND BOARD LEGAL SERVICES:

The Pools, Advisory Committee and the Board meeting legal expenses from BHFS are captured by month within the accounts (6275, 6375, 6375.1, 8375, 8475 and 8575). The legal service costs associated with the Board Workshop(s) are also included as part of this group. Overall, this category of legal expenses as of February 28, 2017 was \$14,633 or 11.6% below the budgeted amount of \$125,753. Normal Brownstein Hyatt Farber Schreck meeting attendance during any given month includes attendance at all three pool meetings, one Advisory Committee meeting and one Board meeting. The Watermaster parties agreed that during the month of December 2016, the three Pools, the Advisory Committee and the Watermaster Board meetings would not be held, adding additional cost savings to this category.

#### **OBMP LEGAL SERVICES:**

The OBMP legal expenses (accounts 6907.31 through 6907.90) were below the budget for the month. As of February 28, 2017 the category of OBMP legal expenses were \$22,518 or 7.0% below the budgeted amount of \$319,648. The majority of expenses within this OBMP category were under budget (YTD), however, the Santa Ana River Habitat legal expenses (6907.36) were over budget by \$16,337 or 100.0%; the Storage Agreement legal expenses (6907.40) were over budget by \$3,708 or 5.1%; the Prado Basin Habitat Sustainability legal expenses (6907.41) were over budget by \$2,827 or 29.6%; and the Safe Yield Redetermination and Reset legal expenses (6907.42) were over budget by \$93,595 or 204.7%.

The table listed below summarizes the Brownstein Hyatt Farber Schreck (BHFS) expenses as of February 28, 2017 compared to the Year-To-Date (YTD) budget. Please be advised that the "\$ Over Budget" and the "% of Budget" columns are a comparison of the (YTD) Actual to the (YTD) Budget, not

the 12-month Annual Budget. The 12-month Annual Budget column is presented only to provide the data in a full and complete format. The following details are provided:

	Jul '16 - Feb '17	Jul '16 - Feb '17			FY 2016/17
	Actual	Budget	\$ Over Budget	% of Budget	Annual Budget
6070 · Watermaster Legal Services	2000			Minimum Management	
6071 · BHFS Legal - Court Coordination	9,322.09	27,300.00	-17,977.91	34.15%	40,950.00
6072 · BHFS Legal - Annotated Judgment	5,934.48	20,075.00	-14,140.52	29.56%	30,113.00
6073 · BHFS Legal - Personnel Matters	94,002.76	35,000.00	59,002.76	268.58%	35,000.00
6074 · BHFS Legal - Interagency Issues	0.00	20,400.00	-20,400.00	0.0%	30,600.00
6076 · BHFS Legal - Storage Issues	0.00	0.00	0.00	0.0%	0.00
6077 · BHFS Legal - Party Status Maintenance	0.00	19,132.00	-19,132.00	0.0%	28,700.00
6078 · BHFS Legal - Miscellaneous (Note 1)	110,643.14	23,566.00	87,077.14	469.5%	35,350.00
Total 6070 · Watermaster Legal Services	219,902.47	145,473.00	74,429.47	151.16%	200,713.00
6275 · BHFS Legal - Advisory Committee	9,872.83	11,900.00	-2,027.17	82.97%	18,700.00
6375 · BHFS Legal - Board Meeting	37,002.46	49,140.00	-12,137.54	75.3%	77,220.00
6375.1 · BHFS Legal - Board Workshop(s)	23,108.76	11,163.00	11,945.76	207.01%	11,163.00
8375 · BHFS Legal - Appropriative Pool	13,439.96	17,850.00	-4,410.04	75.29%	28,050.00
8475 · BHFS Legal - Agricultural Pool	14,612.96	17,850.00	-3,237.04	81.87%	28,050.00
8575 · BHFS Legal - Non-Ag Pool	13,082.98	17,850.00	-4,767.02	73.29%	28,050.00
Total BHFS Legal Services	111,119.95	125,753.00	-14,633.05	88.36%	191,233.00
6907.3 · WM Legal Counsel					
6907.31 · Archibald South Plume	0.00	16,332.00	-16,332.00	0.0%	24,500.00
6907.32 · Chino Airport Plume	0.00	16,332.00	-16,332,00	0.0%	24,500.00
6907.33 Desalter/Hydraulic Control	0.00	19,132.00	-19,132.00	0.0%	28,700.00
6907.34 · Santa Ana River Water Rights	8,095,80	16,868.00	-8,772,20	48.0%	25,300.00
6907.36 · Santa Ana River Habitat	16,336,60	0.00	16,336,60	100.0%	0.00
6907.38 · Reg. Water Quality Cntrl Board	0.00	9,566.00	-9,566.00	0.0%	14,350.00
6907.39 · Recharge Master Plan	14,676.75	37,600.00	-22,923,25	39.03%	56,400,00
6907.40 · Storage Agreements	75,828.16	72,120.00	3,708,16	105,14%	108,180,00
6907.41 · Prado Basin Habitat Sustainability	12,393.21	9,566.00	2,827.21	129.56%	14,350.00
6907.42 · Safe Yield Recalculation	139,326.60	45,732.00	93,594.60	304.66%	68,600.00
6907.44 · SGMA Compliance	30,473.11	56,732.00	-26,258.89	53.71%	85,100.00
6907.90 · WM Legal Counsel - Unanticipated	0.00	19,668.00	-19,668.00	0.0%	29,500,00
Total 6907 · WM Legal Counsel	297,130.23	319,648.00	-22,517.77	92.96%	479,480.00
	-				
Total Brownstein, Hyatt, Farber, Schreck Costs	628,152.65	590,874.00	37,278.65	106.31%	871,426.00

Note 1: The types of legal activities that have been charged against the "Miscellaneous" legal category account 6078 are as follows: (1) Correspondence and discussions with Watermaster staff regarding current issues/topics; (2) Correspondence with Watermaster staff regarding special projects (assessment package, replenishment obligations, annual report, audit report, business plan, etc.); (3) Brownstein's status review of ongoing Watermaster projects and issues; (4) Brownstein's update of the outstanding issues list; (5) Coordination of ongoing Watermaster projects; (6) Review of draft documents; (7) Review transfer documents; (8) Ground-Level Monitoring Committee reports/meetings; (9) Review process and criteria for SGMA reporting; (10) Review current California issued drought regulations; (11) Review and comment on Waters of the United States rule making; (12) Review and draft documents for basin boundary regulations; (13) September 13, 2016 Workshop on Watermaster committees and Board roles; (14) Chino Basin water bank discussions; and (15) Miscellaneous legal research on current and pending issues.

#### OBMP ENGINEERING SERVICES AND LEGAL COSTS

#### CURRENT MONTH - FEBRUARY 2017

Reviewing in total the OBMP Engineering Services and Legal Costs (consolidating the four categories of OBMP Watermaster Staff and SAWPA, OBMP Engineering Services, OBMP Legal Costs, and OBMP Other Expenses) for the eight months ending February 28, 2017, the actual expenses of \$1,060,861 were below the budgeted amount of \$1,107,763 by \$46,902 or 4.2%. For a detailed discussion, the following is provided.

For February 28, 2017, the accounts 6901-6903 (Optimum Basin Mgmt Program) section was above the Year-To-Date (YTD) budget by \$7,798 or 16.7%. Watermaster utilizes an in-house database time and

attendance system to record and document staff's actual hours worked and also allocates those hours to a specific project or activity. Watermaster staff time could be charged to Administrative, OBMP, or Implementation Project categories. Recently, Watermaster staff spent slightly more time on specific OBMP related areas and less time on other related tasks. As a result, Watermaster staff allocated more actual time to the OBMP project as budgeted, which resulted in an over budget variance of \$2,883 or 8.7%. The remaining expense was the Santa Ana Watershed Project Authority (SAWPA) FY 2016/17 Basin Monitoring Program Task Force Contribution which was budgeted at \$13,500 but actual expenses were billed at \$18,415 which was above the budget by \$4,915 or 36.4% as of February 28, 2017.

For February 28, 2017, the accounts 6906 (Optimum Basin Mgmt Program Engineering Services) section was below the Year-To-Date (YTD) budget by \$28,188 or 3.9%. For FY 2016/17, the OBMP-Safe Yield Redetermination and Reset expenses (6906.73) did not have a budget amount authorized and for the month of February, there were no expenses charged to the OBMP-Safe Yield Redetermination and Reset account. The majority of expenses within this OBMP category were under budget (YTD), however, the accounts which were over budget were as follows: the OBMP-Watermaster Model Update expenses (6906.1) which were over budget by \$119,332 or 101.4%; the SGMA Reporting Requirement expenses (6906.23) which were over budget by \$3,915 or 20.9%; the OBMP-Pool, Advisory, Board Meeting Engineering Services expenses (6906.31) which were over budget by \$6,669 or 10.4%; the OBMP-Other General Meetings Engineering Services expenses (6906.32) which were over budget by \$39,668 or 165.1%; the OBMP-Data Requests-CBWM Staff Engineering Services expenses (6906.71) which were over budget by \$80,633 or 132.7%; the OBMP-Data Requests-Non Watermaster Staff expenses (6906.72) which were over budget by \$1,566 or 7.5%; and the Preparation of the 38th/39th Annual Reports which were over budget by \$15,780 or 39.7%.

Within the category 6907 (Optimum Basin Mgmt Program Legal Fees) are the remaining Brownstein Hyatt Farber Schreck (BHFS) Watermaster's legal expenses. Within the legal expense category, some individual line item activities were above the budget by \$116,467 while some other line item activities were below the budget by \$138,985. Above the budget line items were the Santa Ana River Habitat expenses of \$16,337; the Storage Agreement expenses of \$3,708; Prado Basin Habitat Sustainability expenses of \$2,827; and the Safe Yield Redetermination and Reset expenses of \$93,595. The individual legal projects/activities that were below budget for the Year-To-Date (YTD) period were the Archibald South Plume of \$16,332; the Chino Airport Plume of \$16,332; the Desalter/Hydraulic Control of \$19,132; the Santa Ana River Water Rights expenses of \$8,772; the Regional Water Quality Control Board of \$9,566; the Recharge Master Plan of \$22,923; the SGMA Compliance of \$26,259; and the WM Unanticipated legal expenses of \$19,668. For the eight months ended February 28, 2017, the overall cumulative (YTD) budget was \$319,648 and the actual (BHFS) legal expenses totaled \$297,130 which resulted in an under budget variance of \$22,518 or 7.0%.

The OBMP Other Expenses (6909's) were below the budget for the month. These expenses are typically conference calls, meeting expenses, supplies, annual inspection fees, and other miscellaneous type expenses. As of February 28, 2017 this category of expenses was \$3,994 or 41.3% below the budgeted amount of \$9,668.

The WEI Support for IEUA expenses are categorized within the category (6910's). The individual general ledger accounts are as follows: IRP Groundwater Modeling-WEI expenses (6910.10); As Needed Support for Obtaining Grant Funding of RMPU Projects expenses (6910.11); Preparation of a Compliance Demonstration for Stormwater Recharge expenses (6910.12); Ground Water Velocity Field for the San Sevaine Improvement Project expenses (6910.13); Truing-Up the 2013 RMPU Estimates expenses (6910.14); and RMPU-MPI Analysis expenses (6910.20). These expenses are billed directly to IEUA on the following month once the payment has been issued to Wildermuth Environmental, Inc. per the agreement. As of February 28, 2017 this category of expenses was fully invoiced in the amount of \$190,392 to IEUA.

Overall, the Optimum Basin Management Program (OBMP) category was \$1,060,861 compared to a (YTD) budget of \$1,107,763 for an under budget of \$46,902 or 4.2% as of February 28, 2017.

The table listed below summarizes the Optimum Basin Management Program (OBMP) expenses as of February 28, 2017 compared to the Year-To-Date (YTD) budget. Please be advised that the "\$ Over Budget" and the "% of Budget" columns are a comparison of the (YTD) Actual to the (YTD) Budget, not the 12-month Annual Budget. The 12-month Annual Budget column is presented only to provide the data in a full and complete format. The following details are provided:

	1:114C Fab 147	Jul '16 - Feb '17			EV 2040/47
	Jul '16 - Feb '17 Actual	Budget	\$ Over Budget	% of Budget	FY 2016/17 Annual Budget
6900 · Optimum Basin Mgmt Plan	Actual	Dauget	3 Over Budget	78 Of Budget	Allitual Buuget
6901 · WM Staff Salaries	36,189.41	33,306.00	2,883.41	108.66%	50,114.00
6903 · OBMP SAWPA Group	18,415.00	13,500.00	4,915.00	136.41%	13,500.00
Total 6901-6903 · OBMP WM Staff/SAWPA	54,604.41	46,806.00	7,798.41	116,66%	63,614.00
6906 · OBMP Engineering Services	04,004.41	40,000.00	7,700.41	110.0070	00,014.00
6906.1 · OBMP - Watermaster Model Update	236,972.00	117,640.00	119,332.00	201.44%	176,460.00
6906.21 · State of the Basin Report	23,485.70	66,668.00	-43,182.30	35.23%	100,000.00
6906.22 · Water Rights Compliance Reporting	10,599.60	16,872.00	-6,272.40	62.82%	25,308.00
6906.23 · SGMA Reporting Requirements	22,606.88	18,692.00	3,914.88	120.94%	28,040.00
6906.24 · Compliance - SB88 and SWRCB	33,143.41	50,000.00	-16,856.59	66.29%	75,000.00
6906.25 · Initial Assessment - Section 4.5-SYRA	0.00	142,492.00	-142,492.00	0.0%	213,740.00
6906.31 · OBMP - Pool, Advisory, Board Mtgs.	70,744.63	64,076.00	6,668.63	110.41%	96,114.00
6906.32 · OBMP - Other General Meetings	63,696.51	24,029.00	39,667.51	265.08%	36,045.00
6906.71 · OBMP - Data Requests - CBWM Staff	141,404.58	60,772.00	80,632.58	232.68%	91,156.00
6906.72 · OBMP - Data Requests - Non CBWM	22,465.55	20,900.00	1,565.55	107.49%	31,348.00
6906.73 · OBMP - Safe Yield Recalculation	0.00	0.00	0.00	0.0%	0.00
6906.74 · OBMP - Mat'l Phy. Injury Requests	6,058.65	46,668.00	-40,609.35	12.98%	70,000.00
6906.75 · OBMP - Recharge Master Plan	0.00	0.00	0.00	0.0%	0.00
6906.81 · Prepare 38th/39th Annual Reports	55,572.13	39,792.00	15,780.13	139.66%	59,688.00
6906.82 · Support for Assessment Package	0.00	44,000.00	-44,000.00	0.0%	66,000.00
6906 · OBMP Engineering Services - Other	16,703.20	19,040.00	-2,336.80	87.73%	28,560.00
Total 6906 · OBMP Engineering Services	703,452.84	731,641.00	-28,188.16	96.15%	1,097,459.00
6907 · OBMP Legal Fees	100,102.01	101,011.00	20, 100.10		1,001,400.00
6907.3 · WM Legal Counsel					
6907.31 · Archibald South Plume	0.00	16,332.00	-16,332.00	0.0%	24,500.00
6907.32 · Chino Airport Plume	0.00	16,332.00	-16,332.00	0.0%	24,500.00
6907.33 · Desalter/Hydraulic Control	0.00	19,132.00	-19,132.00	0.0%	28,700.00
6907.34 · Santa Ana River Water Rights	8,095.80	16,868.00	-8,772.20	48.0%	25,300.00
6907.36 · Santa Ana River Habitat	16,336.60	0.00	16,336.60	100.0%	0.00
6907.38 · Reg. Water Quality Cntrl Board	0.00	9,566.00	-9,566.00	0.0%	14,350.00
6907.39 · Recharge Master Plan	14,676.75	37,600.00	-22,923.25	39.03%	56,400.00
6907.40 · Storage Agreements	75,828.16	72,120.00	3,708.16	105.14%	108,180.00
6907.41 · Prado Basin Habitat Sustainability	12,393.21	9,566.00	2,827.21	129.56%	14,350.00
6907.42 · Safe Yield Recalculation	139,326.60	45,732.00	93,594.60	304.66%	68,600.00
6907.44 · SGMA Compliance	30,473.11	56,732.00	-26,258.89	53.71%	85,100.00
6907.90 · WM Legal Counsel - Unanticipated	0.00	19,668.00	-19,668.00	0.0%	29,500.00
Total 6907 · WM Legal Counsel	297,130.23	319,648.00	-22,517.77	92.96%	479,480.00
Total 6907 · OBMP Legal Fees	297,130.23	319,648.00	-22,517.77	92.96%	479,480.00
6909 · OBMP Other Expenses					
6909.1 · OBMP Meetings	1,906.88	1,000.00	906.88	190.69%	1,500.00
6909.3 · Other OBMP Expenses	1,697.00	2,000.00	-303.00	84.85%	2,000.00
6909.6 · OBMP Expenses - Miscellaneous	2,070.00	6,668.00	-4,598.00	31.04%	10,000.00
Total 6909 · OBMP Other Expenses	5,673.88	9,668.00	-3,994.12	58.69%	13,500.00
6910 · WEI Support for IEUA					
6910.10 · IRP Groundwater Modeling - WEI	0.00	0.00	0.00	0.0%	0.00
6910.11 · WEI Support-Grant Funding-RMPU	5,002.23	0.00	5,002.23	100.0%	0.00
6910.12 · WEI Support-Stormwater Recharge	0.00	0.00	0.00	0.0%	0.00
6910.13⋅ IEUA-San Sevaine Improvement Project	792.00	0.00	792.00	100.0%	0.00
6910.14 Truing-Up 2013 RMPU Estimates	85,058.70	0.00	85,058.70	100.0%	0.00
6910.20 · RMPU-MPI Analysis	99,539.03	0.00	99,539.03	100.0%	0.00
6910.50 · WEI Support for IEUA-Billings	-190,391.96	0.00	-190,391.96	100.0%	0.00
Total 6910 · WEI Support for IEUA	0.00	0.00	0.00	0.0%	0.00
Total 6900 · Optimum Basin Mgmt Plan	1,060,861.36	1,107,763.00	-46,901.64	95.77%	1,654,053.00

ENGINEERING SERVICES - OBMP IMPLEMENTATION PROJECTS COSTS WILDERMUTH ENVIRONMENTAL, INC.

#### CURRENT MONTH - FEBRUARY 2017

As of February 28, 2017, the total (YTD) Engineering Services expenses were \$502,384 or 23.3% below the (YTD) budget amount of \$2,152,714. The OBMP Implementation Projects (consolidated accounts 7100's – 7700's) were all under budget as of February 28, 2017.

Wildermuth Environmental, Inc. provides Watermaster an Estimated Cost at Completion (ECAC) report each quarter. The purpose of this ECAC report is to update Watermaster on whether or not the Engineering Services budget will be above or below budget at the end of the fiscal year. If the Engineering Services budget is expected to be above budget at fiscal year-end, a Budget Amendment or Budget Transfer Form would need to be approved to ensure funding.

Watermaster does not plan to present any Budget Transfers or Budget Amendments at this time.

The third ECAC report is scheduled to be issued in mid-May 2017 for the period July 2016 through March 2017.

The table listed below summarized the Year-To-Date (YTD) Actual Wildermuth Environmental, Inc., (WEI) and other Engineering costs compared to the Year-To-Date (YTD) Budget as of February 28, 2017. Please be advised that the "\$ Over Budget" and the "% of Budget" columns are a comparison of the (YTD) Actual to the (YTD) Budget, not the 12-month Annual Budget. The 12-month Annual Budget column is presented only to provide the data in a full and complete format. The following details are provided:

	Jul '16 - Feb '17	Jul '16 - Feb '17			EV 2040/47
	Actual		¢ Over Budget	0/ of Dudget	FY 2016/17
6906 OBMP Engineering Services - Other		Budget	\$ Over Budget	% of Budget	Annual Budget
6906.1 · OBMP - Watermaster Model Update	16,703.20	19,040.00	-2,336.80	87.73%	28,560.00
6906.21 · State of the Basin Report	236,972.00	117,640.00	119,332.00	201.44%	176,460.00
and the second of the second o	23,485.70	66,668.00	-43,182.30	35.23%	100,000.00
6906.22 · Water Rights Compliance Reporting	10,599.60	16,872.00	-6,272.40	62.82%	25,308.00
6906.23 · SGMA Reporting Requirements	22,606.88	18,692.00	3,914.88	120.94%	28,040.00
6906.24 · Compliance - SB88 and SWRCB	33,143.41	50,000.00	-16,856.59	66.29%	75,000.00
6906.25 · Initial Assesment - Section 4.5-SYRA	0.00	142,492.00	-142,492.00	0.0%	213,740.00
6906.31 · OBMP - Pool, Advisory, Board Mtgs.	70,744.63	64,076.00	6,668.63	110.41%	96,114.00
6906.32 · OBMP - Other General Meetings	63,696.51	24,029.00	39,667.51	265.08%	36,045.00
6906.71 · OBMP - Data Requests - CBWM Staff	141,404.58	60,772.00	80,632.58	232.68%	91,156.00
6906.72 · OBMP - Data Requests - Non CBWM	22,465.55	20,900.00	1,565.55	107.49%	31,348.00
6906.74 · OBMP - Mat'l Physical Injury Requests	6,058.65	46,668.00	-40,609.35	12.98%	70,000.00
6906.81 · Prepare 38th/39th Annual Reports	55,572.13	39,792.00	15,780.13	139.66%	59,688.00
6906.82 · Support for Assessment Package	0.00	44,000.00	-44,000.00	0.0%	66,000.00
7103.3 · Grdwtr Qual-Engineering	76,694.19	86,371.00	-9,676.81	88.8%	129,555.00
7103.5 · Grdwtr Qual-Lab Svcs	44,992.06	39,205.00	5,787.06	114.76%	39,205.00
7104.3 · Grdwtr Level-Engineering	103,657.97	128,444.00	-24,786.03	80.7%	192,667.00
7104.8 · Grdwtr Level-Contracted Services	0.00	6,668.00	-6,668.00	0.0%	10,000.00
7104.9 · Grdwtr Level-Capital Equipment	0.00	4,668.00	-4,668.00	0.0%	7,000.00
7107.2 · Grd Level-Engineering	29,232.03	35,028.00	-5,795.97	83.45%	52,540.00
7107.3 · Grd Level-SAR Imagery	29,000.00	42,500.00	-13,500.00	68.24%	85,000.00
7107.6 · Grd Level-Contract Svcs	10,868.05	66,797.00	-55,928.95	16.27%	100,197.00
7107.8 · Grd Level-Capital Equipment	0.00	2,332.00	-2,332.00	0.0%	3,500.00
7108.3 · Hydraulic Control-Engineering	18,203.52	38,405.00	-20,201.48	47.4%	57,607.00
7108.31 · Hydraulic Control-PBHSP	271,869.70	196,648.00	75,221.70	138.25%	288,936.00
7108.32 · Hydraulic Control-Adaptive Mgmt Plan	0.00	50,000.00	-50,000.00	0.0%	50,000.00
7108.4 · Hydraulic Control-Lab Svcs	6,496.00	16,721.00	-10,225.00	38.85%	25,081.00
7108.41 · Hydraulic Control-PBHSP	20,096.00	32,812.00	-12,716.00	61.25%	49,216.00
7108.6 · Hydraulic Control-Outside Professionals	0.00	43,332.00	-43,332.00	0.0%	65,000.00
7109.3 · Recharge & Well - Engineering	5,972.90	15,546.00	-9,573.10	0.0%	23,318.00
7202.2 · Comp Recharge-Engineering Services	67,694.49	107,344.00	-39,649.51	63.06%	161,016.00
7303 · PE3&5-Engineering - Other	0.00	6,320.00	-6,320.00	0.0%	9,480.00
7402 · PE4-Engineering	67,752.34	61,140.00	6,612.34	110.82%	88,212.00
7402.10 · PE4-MZ1 Pomona Project	176,406.24	327,236.00	-150,829.76	53.91%	362,104.00
7403 · PE4-Contract Svcs	0.00	40,000.00	-40,000.00	0.0%	60,000.00
7502 · PE6&7-Engineering	9,216.80	28,960.00	-19,743.20	31.83%	43,440.00
7602 · PE8&9-Engineering	8,724.44	44,596.00	-35,871.56	19.56%	66,896.00
Total Engineering Services Costs	1,650,329.57	2,152,714.00	-502,384.43	76.66%	3,067,429.00 *

<sup>\*</sup> Wildermuth and Subcontractor Engineering Budget of \$2,740,852 plus Carryover Funds from FY 2015/16 of \$326,577 = \$3,067,429 Carryover Funds from FY 2015/16 of \$326,577 = \$12,072 (7108.31); \$50,000 (7108.32); \$7,000 (7402); and \$257,505 (7402.10)

#### PREVIOUSLY REPORTED ACTIONS (Descending Order)

#### December 2016:

The second ECAC report for the current fiscal year has been provided for the period ending December 31, 2016 and shows a projected under budget at fiscal year-end June 30, 2017 of \$180,130. The majority of the budget underage is projected in OBMP Engineering (6906's) and OBMP-Engineering Services-MZ1 (7402). There are also some activities that are projected to be over budget at fiscal year-end. To see the complete July 1, 2016 through December 31, 2016 ECAC report, click on the following link:

http://www.cbwm.org/FTP/ECAC%20Reports/2016-17%202nd%20Quarter%20Review%20and%20ECAC-070116%20to%20123116.pdf

Attachment 1a Chino Basin Watermaster: Invoice Projections for Engineering Tasks for Fiscal Year 2016/17 As of December 31, 2016

Acct #	Description	Original Budget	Revised Budget	Billed Jul-16	Billed Aug-16	Billed Sep-16	Billed Oct-16	Billed Nov-16	Billed Dec-16	Projected Jan-17
6906	OBMP Engineering	\$ 820,999	\$ 820,999	\$ 76,132	E, Charles Con	\$ 56,609	\$ 65,834	\$ 34,589	A MARKET ROLLER	\$ 60,371
1	OBMP - Watermaster Model Applications	176,460	176,460	2,359	23,757	10,948	26,993	27,727	31,932	30,000
	State of the Basin Report	100,000	100,000				25,500	8,185	7,918	9,000
6910.11	IEUA - As-Need Support for Obtaining Grant Funding of RMPU Projects	-	-	2,980	2,022	-	-	-	-	500
6910.13	IEUA - GW Velocity Field - San Savaine Basin Improvement Project	-	-	644	149	-	-	-	-	-
	IEUA - Truing-Up 2013 RMPU Recharge Estimates	-	-	1-	48,210	17,017	15,520	4,312	-	-
	IEUA - MPI Analysis for RMPU	-	-	-	2,192	34,432	24,156	21,250	17,509	-
	GVV Qality - Engineering Services	129,555	129,555	16,738	14,493	14,423	3,217	5,558	8,416	4,700
	GVV Quality - Laboratory Services	39,205	39,205	1,346	10,623	6,968	848	3,380	5,697	-
1	GW Level - Engineering Services	192,667	192,667	8,788	23,979	10,748	7,503	16,170	8,484	18,085
	GW Level - Contract Services	10,000	10,000	-	-	-	-	-	-	-
	GW Level - Capital Services	7,000	7,000	-	1,232	474	1,767	455	122	- 1
	Ground Level - Engineering Services	84,492	84,492	4,591	2,880	1,440	4,289	2,525	3,334	11,893
	Ground Level - SAR Imagery	85,000	85,000	-	-	-	12,000	-	-	17,000
	Ground Level - Contract Services	68,245	68,245	-	-	-	-	-	-	43,077
	Ground Level - Capital Equipment	3,500	3,500	-	-	-	-	229	-	-
	HCMP - Engineering Services	57,607	57,607	2,052	7,996	1,668	2,459	-	-	3,564
7108.4	HCMP - Lab Services	25,081	25,081	2,032	13,408	-	2,432	-	-	2,032
7108.31	HCMP - Eng. Serv PBHSP	276,864	288,936	-	30,350	20,176	25,000	5,153	6,351	59,300
7108.32	HCMP - Adaptive Management Plan	-	50,000	-	6,981	6,966	4,429	5,833	19,081	5,550
7108.41	HCMP - Lab. Serv PBHSP	49,216	49,216	-	-	11,304	-	-	11,304	-
7108.6	HCMP - Eng. Serv PBHSP - Outside Pro	65,000	65,000	-	-	40,000	-	-	-	8,000
7109.3	Recharge & Well Monitoring - Engineering Serv.	23,318	23,318	-	2,171	-	-	2,080	-	-
7202.2	Comp Recharge - Engineering Services	161,016	161,016	17,889	7,199	3,298	10,324	6,356	760	10,368
7303	OBMP - Engineering Services - Desalters	9,480	9,480	-	-	-	-	-	-	-
7402	OBMP - Engineering Services - MZ1	111,212	118,212	10,405	14,026	21,782	1,739	510	2,021	11,000
7402.1	OBMP - Engineering Services - Northwest MZ1	104,599	362,104	11,553	27,005	24,485	53,179	23,497	11,433	36,250
7403	OBMP - Contract Services - MZ1	30,000	30,000	500	-	-	-	-	_	-
7502	OBMP - Engineering Services - WQC	43,440	43,440	1,405	-	1,274	4,298	1,170	601	2,000
7602	OBMP - Engineering Services - Storage	66,896	66,896	-	1,579	5,374	1,518	-	-	30,000
Totals		\$ 2,740,852	\$ 3,067,429	\$ 159,413	\$ 320,927	\$ 289,387	\$ 267,504	\$ 168,979	\$ 167,436	\$ 362,690

1/26/2017-9:23.AM 2015-17CBWM\_Invoice\_Summary\_ISBM\_20170105--P rojection Summary



Attachment 1a Chino Basin Watermaster: Invoice Projections for Engineering Tasks for Fiscal Year 2016/17 As of December 31, 2016

	我还是想到了一个一点,也是一个	STATE OF THE PARTY.	J. 7. 7. 7. 7. 7. 7. 7. 7. 7. 7. 7. 7. 7.	F 45 0 4	TO PERSON	125 TEFES	ALM RIVER	母 经净 张		on of Cost Share	
Acct #	Description	Projected Feb-17	Projected Mar-17	Projected Apr-17	Projected May-17	Projected Jun-17	Total Projected	Total Projected	Under / (0 ver) Rev. Budget	YTD % Billed Rev. Budget	Projected % Rev. Budget
6906	OBMP Engineering	\$ 61,071	\$ 49,171	\$ 38,904	COLUMN TURBLES	MARKYON OF	STATE OF THE SELECT	APROXICATION OF THE PERSON OF	Market Street	APPROPRIEST.	PARTIE SAN
6906.1	OBMP - Watermaster Model Applications	20,000	Φ 49,171	\$ 30,904	\$ 30,471	\$ 27,971	\$ 614,273 173,716	\$ 614,273 173,716	\$ 206,726 2,744	42% 70%	75% 98%
6906.21	State of the Basin Report	20,000	25,000	30,000	25,000	24,230	149,333				149%
	IEUA - As-Need Support for Obtaining Grant	20,000	23,000	30,000	25,000	24,230		149,333	(49,333)		149%
6910.11	Funding of RMPU Projects	-	-	-	-	-	5,502	2,751	(2,751)	n/a	n/a
6910.13	IEUA - GW Velocity Field - San Savaine Basin Improvement Project	-	-	-	-		792	396	(396)	n/a	n/a
6910.14	IEUA - Truing-Up 2013 RMPU Recharge Estimates	-	-	-	-	-	85,059	42,530	(42,530)	n/a	n/a
6910.2	IEUA - MPI Analysis for RMPU	-	-	-	-	-	99,539	49,770	(49,770)	n/a	n/a
7103.3	GVV Qality - Engineering Services	15,850	14,000	5,000	-	14,000	116,394	116,394	13,161	49%	90%
7103.5	GW Quality - Laboratory Services	826	-	-	-	-	29,688	29,688	9,517	74%	76%
7104.3	GW Level - Engineering Services	16,853	11,903	17,603	17,103	13,698	170,920	170,920	21,747	39%	89%
7104.8	GW Level - Contract Services	-	-	-	10,000	-	10,000	10,000	-	0%	100%
7104.9	GW Level - Capital Services	-	-	-	-	3,500	7,549	7,549	(549)	58%	108%
7107.2	Ground Level - Engineering Services	4,666	16,236	6,993	1,466	23,466	83,779	83,779	713	23%	99%
7107.3	Ground Level - SAR Imagery	-	56,000	-	-	-	85,000	85,000	-	14%	100%
7107.6	Ground Level - Contract Services	21,572	-	1,700	300	1,596	68,245	68,245	0	0%	100%
7107.8	Ground Level - Capital Equipment	-	-	1,000	-	-	1,229	1,229	2,271	7%	35%
7108.3	HCMP - Engineering Services	12,330	18,100	10,815	830	-	59,814	59,814	(2,207)	25%	104%
7108.4	HCMP - Lab Services	-	-	2,032	-	-	21,936	21,936	3,145	71%	87%
7108.31	HCMP - Eng. Serv PBHSP	45,100	35,400	23,200	15,100	18,527	283,658	283,658	5,278	30%	98%
7108.32	HCMP - Adaptive Management Plan	- 1	-	-	-	-	48,839	48,839	1,161	87%	98%
7108.41	HCMP - Lab. Serv PBHSP	-	12,304	-	-	12,304	47,216	47,216	2,000	46%	96%
7108.6	HCMP - Eng. Serv PBHSP - Outside Pro	-	-	-	-	-	48,000	48,000	17,000	62%	74%
7109.3	Recharge & Well Monitoring - Engineering Serv.	3,000	-	-	9,000	3,000	19,252	19,252	4,067	18%	83%
7202.2	Comp Recharge - Engineering Services	17,555	15,055	15,055	17,555	15,055	136,470	136,470	24,546	26%	85%
7303	OBMP - Engineering Services - Desatters	1,000	1,000	1,000	1,000	1,000	5,000	5,000	4,480	0%	53%
7402	OBMP - Engineering Services - MZ1	18,600	23,000	7,750	12,558	19,100	142,490	142,490	(24,278)	43%	121%
7402.1	OBMP - Engineering Services - Northwest MZ1	28,731	26,750	65,390	17,000	17,591	342,863	342,863	19,241	42%	95%
7403	OBMP - Contract Services - MZ1	18,371	-	10,000	-	-	28,871	28,871	1,129	2%	96%
7502	OBMP - Engineering Services - WQC	3,620	3,620	3,620	3,620	3,620	28,848	28,848	14,592	20%	66%
7602	OBMP - Engineering Services - Storege	30,000		_	-	-	68,471	68,471	(1,575)	13%	102%
Totals		\$ 339,145	\$ 307,539	\$ 240,063	\$ 161,003	\$ 198,659	\$ 2,982,745	\$ 2,887,299	\$ 180,130	45%	97%

Note: Billed includes MWH Laboratory invoices paid directly by Watermaster.

1/26/2017--9:23 AM 2016-17CBWM\_Invoice\_Summary\_ISBM\_20170105--P rojection Summary



Watermaster does not plan to present any Budget Transfers or Budget Amendments at this time.

The third ECAC report is scheduled to be issued in mid-May 2017 for the period July 2016 through March 2017.

#### November 2016:

The first ECAC report for the current fiscal year has been provided for the period ending September 30, 2016 and shows a projected over budget at fiscal year-end June 30, 2017 of \$35,859. The majority of the budget overage is projected in OBMP Engineering (6906's) and OBMP-Engineering Services-MZ1 (7402). There are also some activities that are projected to be under budget at fiscal year-end. To see the complete July 1, 2016 through September 30, 2016 ECAC report, click on the following link:

http://www.cbwm.org/FTP/ECAC%20Reports/2016-17%201st%20Quarter%20Review%20and%20ECAC-070116%20to%20093016.pdf

Watermaster does not plan to present any Budget Transfers or Budget Amendments at this time.

The second ECAC report is scheduled to be issued in mid-February 2017 for the period July 2016 through December 2016.

#### October 2016:

Wildermuth Environmental, Inc. provides Watermaster an Estimated Cost at Completion (ECAC) report each quarter. The purpose of this ECAC report is to update Watermaster on whether or not the Engineering Services budget will be above or below budget at the end of the fiscal year. If the Engineering Services budget is expected to be above budget at fiscal year-end, a Budget Amendment or Budget Transfer Form would need to be approved to ensure funding.

The first ECAC report for the current fiscal year has been provided for the period ending September 30, 2016 and shows a projected over budget at fiscal year-end June 30, 2017 of \$35,859. The majority of the budget overage is projected in OBMP Engineering (6906's) and OBMP-Engineering Services-MZ1 (7402). There are also some activities that are projected to be under budget at fiscal year-end. Watermaster does not plan to present any Budget Transfers or Budget Amendments at this time.

The second ECAC report is scheduled to be issued in mid-February 2017 for the period July 2016 through December 2016.

Attachment 1a
Chino Basin Watermaster: Invoice Projections for Engineering Tasks for Fiscal Year 2016/17
As of September 30, 2016

Acct#	D escription	Original Budget	Revised Budget	Billed Jul-16	Billed Aug-16	Billed Sep-16	Projected Oct-16	Projected Nov-16	Projected Dec-16	Projected Jan-17
6906	OBMP Engineering	\$ 820,999	\$ 820,999	\$ 79,112	\$ 84,890	\$ 91,041	\$ 89,694	\$ 75,571	\$ 43,233	\$ 66,071
6906.1	OBMP - Watermaster Model Applications	176,460	176,460	2,359	23,757	10,948	27,000	14,050	14,050	14,050
6906.21	State of the Basin Report	100,000	100,000	-	-	-	-	12,000	8,000	20,000
7103.3	GW Qality - Engineering Services	129,555	129,555	16,738	14,493	14,423	2,871	4,350	9,500	10,803
7103.5	GW Quality - Laboratory Services	39,205	39,205	1,346	10,623	6,968	848	7,500	8,500	3,420
7104.3	GW Level - Engineering Services	192,667	192,667	8,788	23,979	10,748	7,555	19,185	16,385	18,785
7104.8	GW Level - Contract Services	10,000	10,000	-	-	-	-	-	-	`-
7104.9	GW Level - Capital Services	7,000	7,000	1=	1,232	474	1,800	5	-	
7107.2	Ground Level - Engineering Services	84,492	84,492	4,591	2,880	1,440	4,180	2,500	10,700	13,293
7107.3	Ground Level - SAR Imagery	85,000	85,000	-	-	-	12,000	-	-	17,000
7107.6	Ground Level - Contract Services	68,245	68,245	-	-	-	-	202	15,300	30,300
7107.8	Ground Level - Capital Equipment	3,500	3,500	-	-	-	-	-	2,000	-
7108.3	HCMP - Engineering Services	57,607	57,607	2,052	7,996	1,668	2,459	200	100	3,874
7108.4	HCMP - Lab Services	25,081	25,081	2,032	13,408	-	2,432	-	-	2,032
7108.31	HCMP - Eng. Serv PBHSP	276,864	288,936	-	30,350	20,176	24,700	23,550	45,056	41,755
7108.32	HCMP - Adaptive Management Plan	-	50,000	-	6,981	6,966	4,500	18,650	14,956	-
7108.41	HCMP - Lab. Serv PBHSP	49,216	49,216	-	_	11,304	-	-	12,304	-
7108.6	HCMP - Eng. Serv PBHSP - Outside Pro	65,000	65,000	-	-	40,000	-	6,600	-	
7109.3	Recharge & Well Monitoring - Engineering Serv.	23,318	23,318	-	2,171	-	-	2,700	-	-
7202.2	CompRecharge - Engineering Services	161,016	161,016	17,889	7,199	3,298	9,898	12,208	12,208	16,114
7303	OBMP - Engineering Services - Desatters	9,480	9,480	-	-	-	250	1,150	1,150	1,150
7402	OBMP - Engineering Services - M Z1	111,212	118,212	10,405	14,026	21,782	1,600	9,600	9,600	600
7402.1	OBMP - Engineering Services - Northwest MZ1	104,599	362,104	11,553	27,005	24,485	53,303	44,000	40,750	40,250
7403	OBMP - Contract Services - MZ1	30,000	30,000	500	-	-	-	15,000	9,500	
7502	OBMP - Engineering Services - WQC	43,440	43,440	1,405	-	1,274	4,500	3,620	3,620	3,620
7602	OBMP - Engineering Services - Storage	66,896	66,896	-	1,579	5,374	1,500	7,305	7,305	7,305
Totals		\$ 2,740,852	\$ 3,067,429	\$ 158,769	\$ 272,569	\$ 272,370	\$ 251,090	\$ 279,947	\$ 284,218	

11/1 4/2016-1:20 PM 2016-17CBWM\_Invoice\_Summary\_ISBM\_20161018--Projection Summary



Attachment 1a Chino Basin Watermaster: Invoice Projections for Engineering Tasks for Fiscal Year 2016/17 As of September 30, 2016

Acct#	D escription	Projected Feb-17	Projected Mar-17	Projected Apr-17	Projected May-17	Projected Jun-17	Total Projected	Under / (Over) Rev. Budget	YTD % Billed Rev. Budget	Projected % Rev. Budget
6906	OBMP Engineering	\$ 62,162	\$ 85,531	\$ 68,171	\$ 67,771	\$ 64,171	\$ 877,419	\$ (56,420)	31 %	107%
6906.1	OBMP - Watermaster Model Applications	14,050	14,050	14,050	14,050	14,050	176,460	-	21 %	100%
6906.21	State of the Basin Report	20,000	20,000	20,000	-	-	100,000	-	0%	100%
7103.3	GW Qality - Engineering Services	18,200	12,110	4,386		15,000	122,874	6,681	35%	95%
7103.5	GW Quality - Laboratory Services	-	-	-	-	-	39,205	-	48%	100%
7104.3	GW Level - Engineering Services	17,353	13,603	19,853	17,603	15,260	189,100	3,567	23%	98%
7104.8	GW Level - Contract Services	-	-	-	10,000	-	10,000	-	0%	100%
7104.9	GW Level - Capital Services	-	-	-	-	5,200	8,712	(1,712)	24%	124%
7107.2	Ground Level - Engineering Services	4,700	20,148	16,793	1,500	1,500	84,224	268	11%	100%
7107.3	Ground Level - SAR Imagery	-	56,000	-	-	-	85,000	-	0%	100%
7107.6	Ground Level - Contract Services	300	19,949	300	300	1,596	68,245	-	0%	100%
7107.8	Ground Level - Capital Equipment	-	1,000	-	-	-	3,000	500	0%	86%
7108.3	HCMP - Engineering Services	12,190	14,990	11,813	730	1,026	59,098	(1,491)	20%	103%
7108.4	HCMP - Lab Services	-	-	2,032	-	-	21,936	3,145	62%	87%
7108.31	HCMP - Eng. Serv PBHSP	31,030	30,086	12,713	13,441	14,602	287,459	1,477	17%	99%
7108.32	HCMP - Adaptive Management Plan	-	-	-	-	-	52,052	(2,052)	28%	104%
7108.41	HCMP - Lab. Serv PBHSP	-	12,304	-		12,304	48,216	1,000	23%	98%
7108.6	HCMP - Eng. Serv PBHSP - Outside Pro	-	-	-		-	46,600	18,400	62%	72%
7109.3	Recharge & Well Monitoring - Engineering Serv.	3,200	-	-	9,000	5,118	22,189	1,129	9%	95%
7202.2	CompRecharge - Engineering Services	16,114	16,114	16,114	16,114	16,114	159,386	1,630	18%	99%
7303	OBMP - Engineering Services - Desatters	1,150	1,150	1,150	1,150	1,150	9,450	30	0%	100%
7402	OBMP - Engineering Services - M Z1	13,000	23,000	7,750	12,558	19,100	143,021	(24,809)	39%	121%
7402.1	OBMP - Engineering Services - Northwest MZ1	20,750	23,790	39,750	14,000	15,591	355,227	6,877	17%	98%
7403	OBMP - Contract Services - MZ1	-	-	5,000	-	-	30,000	-	2%	100%
7502	OBMP - Engineering Services - WQC	3,620	3,620	3,620	5,000	3,620	37,519	5,921	6%	86%
7602	OBMP - Engineering Services - Storage	7,305	7,305	7,305	7,305	7,305	66,896	(0)	10%	100%
Totals		\$ 245,124	\$ 374,750	\$ 250,800	\$ 190,522	\$ 212,708	\$ 3,103,288	\$ (35,859)	80%	101%

Note: Billed includes MWH Laboratory invoices paid directlyby Watermaster.

11/1 4/2016—1:20 PM 2016-17CBWM\_Invoice\_Summary\_ISBM\_20161018--Projection Summary



#### July 2016:

The approved "Original" Engineering Services budget of \$2,740,852 was increased by "Carry Over" funding in the amount of \$326,577 to the "Amended" amount of \$3,067,429 for FY 2016/17 as provided in the Engineering Services Task Order. All of the "Carry Over" funding is for projects or activities that have bridged previous fiscal years and are expected to be completed in the FY 2016/17 timeframe or future years. The Carry-Over amount of \$326,577 from FY 2015/16 to the FY 2016/17 budget are provided in detail as follows:

- The ongoing Adaptive Management Plan for the Prado Basin Habitat Sustainability Program in connection with the vegetation monitoring database in HydroDaVE (account 7108.31 in the amount of \$12,072). This work was originally scoped for FY 2015/16 but was not performed because the Adaptive Management Plan was not finalized and adopted by Watermaster in FY 2015/16.
- 2. Preparation of the Final PBHSP Adaptive Management Plan and the 2016 PBHSP Annual Report (account 7108.32 in the amount of \$50,000). The Adaptive Management Plan for the PBHSP was not finalized during FY 2015/16 and as a result, the initial Annual Report was not completed. The scope for preparing the 2016 Annual Report in FY 2016/17 was based on the assumption that the initial 2015 Annual Report of the PBHSP would have already been completed.
- 3. The finalization of the 2015 Annual Report of the Ground-Level Monitoring Committee (account 7402 in the amount of \$7,000). The Annual Report has been delayed primarily because the InSAR and ground-level survey data were delivered in March, which delayed the report and completion. The report will be finalized in FY 2016/17.

4. Three separate subtasks for the effort to develop a Subsistence Management Plan for the Northwest MZ-1 Area which is a 5-6 year effort (account 7402.1 in the amount of \$257,505) which will be performed in sequential phases. Some of the early phases of the work have been delayed for various reasons (e.g. delays in initiation of the monitoring program because of difficulties in coordination with well owners). These delays push some of the work that was expected to be completed in FY 2015/16 to FY 2016/17, including subtasks associated with setup and initiation of the monitoring program, siting of extensometers, modeling, and reporting.

The breakdown of the total Task Order amount of \$2,740,852 includes direct labor costs for Wildermuth Environmental, Inc. (82.6%) along with other direct charges such as equipment rental, laboratory fees, travel costs, reproduction costs, and outside professional services (17.4%).

#### PRADO BASIN HABITAT SUSTAINABILITY PROGRAM

The Prado Basin Habitat Sustainability Program came about as a result of the Peace II Agreement SEIR mitigation measure 4.4-3 and was adopted by IEUA's Board in October, 2010. The purpose of the mitigation measure is to ensure that the Prado Basin riparian habitat will not be impacted by Hydraulic The basic program tasks are to convene a committee that will develop this adaptive management plan, to install necessary monitoring wells, to complete vegetation and aerial surveys, and to implement photo station monitoring. In terms of the financial aspects of this program, there is a cost sharing agreement, which was approved by the Watermaster Board in September, 2012 for a total budget of \$440,000. The cost sharing agreement between IEUA and Watermaster was increased from \$220,000 to \$300,000 effective August 22, 2013 with the approval of the Watermaster Board. The increase from \$220,000 to \$300,000 was to reflect a change in the consultant preparing the Adaptive Management Plan. On August 25, 2016, the cost sharing agreement between IEUA and Watermaster was increased from \$300,000 to \$385,000 (\$770,000 x 50% = \$385,000) with the approval of the Watermaster Board. A number of issues associated with the drilling of the monitoring wells (unavailable locations requiring negotiation of new easements, nesting season limitations, etc.), increased the cost of the construction of the 16 wells. The majority of the additional costs were due to extended construction management, additional easement fees, and environmental reporting for the pre- and during construction time period. The associated increase in cost was \$170,000, changing the total amount from \$600,000 to \$770,000.

This is a 50/50 cost sharing agreement between Watermaster and IEUA with a not to exceed amount of \$385,000 for each party. Included in that cost is hiring a consultant to develop the adaptive management plan, WEI performing the project management tasks related to the monitoring well installation, hiring a contractor to construct and install up to seventeen monitoring wells at nine separate sites, and United States Bureau of Reclamation performing vegetation monitoring every three years. Grants have been applied for to offset the cost of this program; however, the Grants were not approved.

The process of invoicing IEUA for their 50% portion of the (WEI) invoices will be completed by Watermaster staff at the end of every quarter. The information listed below is provided for the period of May 1, 2012 through February 28, 2017:

	Wildermuth nvironmental, Inc.	ŧ	50% Billing " <b>TO"</b> IEUA		50% Billing "FROM" IEUA		"FROM"		"FROM"		"FROM"		"FROM"		"FROM" \		Costs For Watermaster		Watermaster Staff "Hours"		atermaster Staff "Costs"
May 2012 - Jun. 2012	\$ 11,143.75	\$	(5,571.88)	\$	-	\$	5,571.87		4.00	\$	411.38										
Jul. 2012 - Jun. 2013	\$ 120,945.28	\$	(60,472.65)	\$	6,275.92	\$	66,748.55		73.00	\$	7,837.27										
Jul. 2013 - Jun. 2014	\$ 21,722.09	\$	(10,861.05)	\$	474.09	\$	11,335.13		56.00	\$	5,719.30										
Jul. 2014 - Jun. 2015	\$ 198,138.44	\$	(99,069.23)	\$	-	\$	99,069.21		9.00	\$	1,141.63										
Jul. 2015 - Jun. 2016	\$ -	\$	-	\$	-	\$	-		30.00	\$	3,587.65										
Jul. 2016 - Feb. 2017	\$ 	\$	=	\$	_	\$	-		15.00	\$	2,148.96										
Totals	\$ 351,949.56	\$	(175,974.81)	\$	6,750.01	\$	182,724.76		187.00	\$	20,846.19										
	7108.7	7108.71, 7108.72		7108.75					7108.11												

#### OTHER INCOME AND EXPENSE

There were no other significant items to report within the category of Other Income and Expenses for the month ending February 28, 2017.

#### PREVIOUSLY REPORTED ACTIONS (Descending Order)

#### December 2016:

The interest earned on the Chino Basin Watermaster deposits with the Local Agency Investment Fund (LAIF) for the quarter ending December 31, 2016 of \$15,179.19 was recorded during the month of December, 2016.

During the month of December, 2016, Chino Basin Watermaster received an invoice from IEUA in the amount of \$2,471,040.00 for the purchase of 4,160.000 AF of untreated water. The purchase consisted of Cumulative Unmet Replenishment Obligation (CURO) purchases of 3,988.661 AF; Desalter Replenishment Obligation (DRO) purchases of 168.004 AF; with an excess balance of 3.335 AF being carried by Watermaster. The total purchase of 4,160.000 AF at an AF cost of \$594 (4,160.000 AF X \$594 = \$2,471,040.00). The amount of \$2,471,040.00 has been recorded to Groundwater Replenishment expense (5010).

#### July 2016:

Per section VI.D.3 of the Groundwater Storage Program Funding Agreement No. 49960 in the Chino Basin with The Metropolitan Water District of Southern California, the FY 2016/17 annual administrative fee invoice was issued on July 31, 2016 in the amount of \$159,631.04 under invoice number DYY 16-01.

#### "CARRY OVER" FUNDING

#### BACKGROUND OF "CARRY OVER" FUNDING

Once the FY 2015/16 period as of June 30, 2016 was closed, the amount of unfinished capital projects and related engineering costs was calculated and the "Carry Over" funding amount was added to the current FY 2016/17 budget. The Total "Carry Over" funding amount of \$2,630,337.45 was posted to the accounts as of July 1, 2016. The total amount of \$2,630,337.45 consisted of \$2,264,522.96 from Capital Improvement Projects; \$326,577.00 from Engineering Services; \$29,285.99 from the Chino Hills ASR Project; and \$9,951.50 from the Administration budget for completion of the Annual Reports.

#### CURRENT MONTH - FEBRUARY 2017

As of February 28, 2017, the total (YTD) amount remaining of the "Carried Over" funding is \$1,835,371.54 (\$2,630,337.45 - \$794,965.91 = \$1,835,371.54).

The following details are provided:

"Carried Over" Expenses At June 30, 2016

241164 6 161 Expended 7 & built 600, 20 10				GL Account		
Printing - Annual Report	\$	5,000.00	Α	6045	FY 2015/16	ADM
Rauch Communication Consultants - Annual Report	\$	4,951.50	В	6061.3	FY 2015/16	ADM
Chino Hills ASR Project	\$	29,285.99	С	7107.62	FY 2013/14	ASR
Hydraulic Control Engineering - PBHSP	\$	12,072.00	D	7108.31 1	FY 2015/16	ENG
Hydraulic Control Monitoring - Adaptive Mgmt Plan	\$	50,000.00	Ε	7108.32 ²	FY 2015/16	ENG
PE4 - Engineering Services	\$	7,000.00	F	7402 ³	FY 2015/16	ENG
PE4 - Northwest MZ-1 Area Project	\$	257,505.00	G	7402.1 4	FY 2015/16	ENG
Jurupa Pumping Station (TO #5)	\$	37,981.33	Н	7209.1 5	FY 2013/14	PROJ
Wineville Basin Proof of Concept (TO #6)	\$	35,397.53	1	7209.2 5	FY 2013/14	PROJ
Hickory Basin Recharge Improvement Project	\$	3,877.00	J	7690.3 ⁵	FY 2013/14	PROJ
RMPU Amendment (TO #1)	\$	467,269.61	K	7690.15	FY 2015/16	PROJ
San Sevaine Recharge Improvement Project (TO #8)	\$	58,683.31	L	7690.4	FY 2013/14	PROJ
San Sevaine Recharge Improvement Project (TO #8)	\$	175,000.00	L	7690.4	FY 2014/15	PROJ
San Sevaine Recharge Improvement Project (TO #8)	\$	1,126,900.00	L	7690.4	FY 2015/16	PROJ
CB20 Turnout Noise Abatement Project	\$	859.80	M	7690.5 ⁵	FY 2013/14	PROJ
GWR SCADA Upgrades (TO #4)	\$	279,343.47	N	7690.61	FY 2014/15	PROJ
GWR SCADA Upgrades (TO #4)	\$	38,675.00	N	7690.61	FY 2015/16	PROJ
Upper Santa Ana River HCP (TO #7)	\$	32,836.88	0	7690.7	FY 2014/15	PROJ
Upper Santa Ana River HCP (TO #7)	\$	5,000.00	0	7690.7	FY 2015/16	PROJ
Lower Day Basin RMPU (TO #2)	\$	2,699.03	Р	7690.8	FY 2014/15	PROJ
Total Balance, June 30, 2016	\$	2,630,337.45				
"Carried Over" Balance, July 1, 2016	\$	2,630,337.45				
Less: (Invoices Received To Date FY 2016/17)	Ψ	2,000,007.40				
Printing - Annual Report	\$	(5,000.00)	Α	6045	FY 2015/16	ADM
Rauch Communication Consultants - Annual Report	\$	(4,951.50)	В	6061.3	FY 2015/16	ADM
Hydraulic Control Engineering - PBHSP	\$	(12,072.00)	D	7108.31 1	FY 2015/16	ENG
Hydraulic Control Monitoring - Adaptive Mgmt Plan	\$	(11,694.00)	E	7108.32 <sup>2</sup>	FY 2015/16	ENG
PE4 - Engineering Services	\$	(7,000.00)	F	7402 ³	FY 2015/16	ENG
PE4 - Northwest MZ-1 Area Project	\$	(176,406.24)	G	7402.1 4	FY 2015/16	ENG
RMPU Amendment (TO #1)	\$	(467,269.61)	K	7690.15	FY 2015/16	PROJ
San Sevaine Recharge Improvement Project (TO #8)	\$	(58,916.60)	L	7690.4	FY 2013/14	PROJ
GWR SCADA Upgrades (TO #4)	\$	(48,956.93)	N	7690.61	FY 2014/15	PROJ
Lower Day Basin RMPU (TO #2)	\$	(2,699.03)	Р	7690.8	FY 2014/15	PROJ
Updated Balance as of February 28, 2017	\$	1,835,371.54	•	. 555.5	2011110	11103

<sup>&</sup>lt;sup>1</sup> Preparation of a vegetation monitoring database in HydroDaVE pursuant to the Adaptive Management Plan for the PBHSP

#### **ANNUAL REPORTS:**

Unspent funds of \$9,951.50 related to the ongoing Annual Reports for development, production, and printing from the Administrative budget from FY 2015/16 from two accounts were "Carried Over" into the current FY 2016/17 budget. These funds were from the Printing-Annual Report [A] in the amount of

 $<sup>^{\</sup>rm 2}$  Preparation of the Final PBHSP Adaptive Management Plan and the 2016 PBHSP Annual Report

<sup>&</sup>lt;sup>3</sup> Finalization of the 2015 Annual Report of the Ground-Level Monitoring Committee

 $<sup>^4</sup>$  Carryover budget for three separate subtasks to develop a Subsidence Management Plan for the Northwest MZ-1 Area

<sup>&</sup>lt;sup>5</sup> Project completed and funds are available for reallocation to another project, distribution to Appropriative Pool, or maintain as extra funding

\$5,000 in account (6045); and Rauch Communication Consultants-Annual Report [B] in the amount of \$4,951.50 in account (6061.3).

#### CHINO HILLS ASR:

The ongoing Chino Hills ASR Project [C] continues into FY 2016/17 and previous years funding of \$29,285.99 has been carried over into account (7107.62).

#### **ENGINEERING SERVICES:**

Unspent funds related to ongoing projects and associated activities from the Engineering Services budget from FY 2015/16 in several accounts totaling \$326,577 were "Carried Over" into the current FY 2016/17 budget. These funds were from the Hydraulic Control Monitoring-Engineering-PBHSP [D] in the amount of \$12,072 in account (7108.31); Hydraulic Control Monitoring-Adaptive Management Plan [E] in the amount of \$50,000 in account (7108.32); PE4-Engineering Services [F] in the amount of \$7,000 in account (7402); and PE4-Northwest MZ-1 Area Project [G] in the amount of \$257,505 in account (7402.10).

#### COMPLETED PROJECTS WITH FUNDING AVAILABLE:

Several projects were completed during FY 2014/15 and have remaining funds available to be either (1) transferred to other project(s) that need additional funding, (2) keep amounts on reserve for future Capital Improvement Projects, or (3) refunded back to the Appropriative Pool when the Assessment package is invoiced. The funding amounts available are as follows: Jurupa Pumping Station [H] in the amount of \$37,981.33 (account 7209.1); Wineville Basin Proof of Concept [I] in the amount of \$35,397.53 (account 7209.2); and Hickory Basin Recharge Improvement Project [J] in the amount of \$3,877.00 (account 7690.3). One project was completed during FY 2015/16 and has funds available. This project is the CB20 Turnout Noise Abatement Project [M] in the amount of \$859.80 (account 7690.5). The total amount available is \$78,115.66 (\$37,981.33 + \$35,397.53 + \$3,877.00 + \$859.80 = \$78,115.66).

#### ONGOING RECHARGE IMPROVEMENT PROJECTS:

The RMPU Amendment-Task Order #1 [K] has a remaining budget from FY 2015/16 of \$467,269.61 in account (7690.15); the San Sevaine Recharge Improvement Project-Task Order #8 [L] has a remaining funded budget balance of \$1,360,583.31 in account (7690.4); the CB 20 Turnout project has a remaining funded budget balance of \$80,000 in account (7690.5); the GWR SCADA Upgrades-Task Order #4 [N] has a remaining funded budget balance of \$318,018.47 in account (7690.61); the Upper Santa Ana River HCP-Task Order #7 [O] has a remaining funded balance of \$37,836.88 in account (7690.7); and the Lower Day Basin RMPU-Task Order #2 [P] has a remaining funded budget balance of \$2,699.03 in account (7690.8). The total funded budget for these combined projects is \$1,609,700.

As invoices are received from the vendors and booked against these items listed above, the "Carried Over" balance will be reduced throughout the current fiscal year. At June 30, 2017, any remaining balances of the FY 2016/17 and prior years funding (if any), along with any new FY 2016/17 expenses, will then be "Carried Over" into the FY 2017/18 budget.

#### AUDIT FIELD WORK

#### FY 2016/17:

The start of the interim field work by Fedak & Brown LLP for the period of July 1, 2016 through February 28, 2017 is planned for April 5, 2017 through April 6, 2017. The final field work for the period of March 1, 2017 through June 30, 2017 is planned for August 2017, with the Annual Financial and Audit Reports presented to the Watermaster Board by Fedak & Brown LLP at the November 16, 2017 Board meeting. The Annual Financial and Audit Reports for FY 2016/17 are anticipated to be posted to the Watermaster website no later than December 15, 2017.

#### FY 2015/16:

Auditors from the audit firm of Fedak & Brown, LLP were onsite at the Watermaster offices on March 28, 2016. This was the start of the interim field work for the period of July 1, 2015 through February 28,

2016. The final field work for the period of February 1, 2016 through June 30, 2016 was completed during August 16, 2016 and August 17, 2016. The Annual Financial and Audit Reports were presented to the Watermaster Board by Chris Brown from Fedak & Brown LLP at the November 17, 2016 Board meeting. The Annual Financial and Audit Reports for FY 2015/16 were posted to the Watermaster website on November 22, 2016.

#### FY 2016/17 EXHIBIT "G" NON-AGRICULTURAL POOL SALE OF WATER

Pursuant to Exhibit "G" of the Restated Judgment, members of the Overlying (Non-Agricultural) Pool may annually transfer water to members of the Appropriative Pool through a Watermaster clearinghouse process. Watermaster purchases water from the Overlying (Non-Agricultural) Pool members, which Watermaster then transfers to the members of the Appropriative Pool based on the prescribed process. Members of the Appropriative Pool purchasing water through the process must complete their payments to Watermaster by June 30 of the fiscal year. Watermaster has determined that NRG CA South, LP is in compliance with Restated Judgment, Exhibit "G" ¶9(g), authorizing 2015-2016 Exhibit "G" Physical Solution Transfers.

The invoices to the four Appropriators who purchased Exhibit "G" water from the Non-Agricultural Pool were issued on March 23, 2017 totaling \$570,000. Once Watermaster has received all of the payments from the Appropriators and those payments have cleared the bank, Watermaster will issue payment to NRG CA South, LP in the amount of  $$570,000 (1,000.000 \text{ AF } \times $570.000 = $570,000)$ .

#### ASSESSMENT INVOICING

#### CURRENT MONTH - FEBRUARY 2017

To date, all assessment invoice payments have been received. No Assessment activity for the month to report.

#### PREVIOUSLY REPORTED ACTIONS (Descending Order)

#### December 2016:

The Watermaster Board approved the FY 2016-2017 Assessment Package (Production Year 2015-2016) at the November 17, 2016 meeting. Watermaster staff created and emailed the Assessment invoices on Thursday, November 17, 2016. The Assessment invoices were due 30 days from invoice date, with all payments to be received by Watermaster on or before the close of business at 5:00pm on Monday, December 19, 2016. As in prior years, payments could be made by either check or wire transfer. As of December 19, 2016, all but one payment had been received. The late payment was received on December 20, 2016 with the late fee for one day being invoiced. The late fee was received on January 3, 2017.

#### November 2016:

The Watermaster Board approved the FY 2016-2017 Assessment Package (Production Year 2015-2016) at the November 17, 2016 meeting. Watermaster staff created and emailed the Assessment invoices on Thursday, November 17, 2016. The Assessment invoices were due 30 days from invoice date, with all payments to be received by Watermaster on or before the close of business at 5:00pm on Monday, December 19, 2016. As in prior years, payments could be made by either check or wire transfer. As of December 19, 2016, all but one payment had been received. The late payment was received on December 20, 2016 with the late fee for one day being invoiced.

#### October 2016:

The Watermaster Board approved the FY 2016-2017 Assessment Package (Production Year 2015-2016) at the November 17, 2016 meeting. Watermaster staff created and emailed the Assessment invoices on Thursday, November 17, 2016. The Assessment invoices are due 30 days from invoice date, with all payments to be received by Watermaster on or before the close of business Monday, December 19, 2016. As in prior years, payments can be made by either check or wire transfer.

This year's Assessment invoicing included the standard Assessment amounts per the Assessment Package, along with any Special Assessments and the "Excess Cash Reserve" refund credits. The Appropriative Pool had a Special Assessment of \$50,000 as approved during the budgeting process. The \$50,000 was allocated to the Appropriative Pool members based upon a prorated formula of 50% Operating Safe Yield (OSY) and 50% physical production numbers from FY 2015/16.

The Non-Agricultural Pool had a Special Assessment of \$60,000 as approved during a Confidential Session on April 14, 2016. The \$60,000 was allocated to the Non-Agricultural Pool members based upon the actual production numbers from 2015/16.

The Excess Cash Reserve refunds totaled \$31,189 to the Appropriative Pool members and \$3,509 to the Non-Agricultural Pool members, based upon the pro rata share of FY 2015/16 payments. The Excess Cash Reserve-Recharge Debt Payment refund of \$155,824 was refunded to the Appropriative Pool members based upon the pro rata share of FY 2015/16 Recharge Debt Assessments paid. The refunds were applied as credits on the Assessment invoices and allocated based upon last year's percentage of assessments paid.

#### September 2016:

The Assessment Year 2016-2017 Package (Production Year 2015-2016) is scheduled for presentation to the Pools at the November 10, 2016 meetings; and approval by the Advisory Committee and adoption by the Watermaster Board at the November 17, 2016 meetings.

No Assessment activity for the month to report.

#### **ATTACHMENTS**

1. Financial Report - B5

THIS PAGE

HAS

INTENTIONALLY

BEEN LEFT

BLANK

FOR PAGINATION

## CHINO BASIN WATERMASTER Budget vs. Actual Current Month, Year-To-Date and Fiscal Year-End

1/12th (8.33%) of the Total Budget

8/12th (66.67%) of the Total Budget

100% of the Total Budget

Ĭ		or The Month of	February 2017	,,,,			Toballon 20 201		Fiscal Year End as of June 30, 2017			
	Actual	Budget	\$ Over(Under)	% of Budget	Actual		February 28, 201					
<u>Income</u>	Motudi	Budget	a Over (Unider)	% of Budget	Actual	Budget	\$ Over(Under)	% of Budget	Projected	Budget	\$ Over(Under)	% of Budget
	0.00											
4010 · Local Agency Subsidies	0.00	0.00	0.00	0.0%	159,631.04	158,923.00	708.04	100.45%	159,631.04	158,923.00	708.04	100.45%
4110 · Admin Asmnts-Approp Pool	0.00	0.00	0.00	0.0%	10,059,406.05	10,002,660.00	56,746.05	100.57%	10,059,406.05	10,002,660.00	56,746.05	100.57%
4120 · Admin Asmnts-Non-Agri Pool	0.00	0.00	0.00	0.0%	255,682.35	311,996.00	-56,313.65	81.95%	255,682.35	311,996.00	-56,313.65	81.95%
4700 · Non Operating Revenues	0.00	0.00	0.00	0.0%	22,635.02	7,956.00	14,679.02	284.5%	33,500.00	19,890.00	13,610.00	168.43%
4900 · Miscellaneous Income	0.00	0.00	0.00	0.0%	0.00	0.00	0.00	0.0%	0.00	0.00	0.00	0.0%
Total Income	0.00	0.00	0.00	0.0%	10,497,354.46	10,481,535.00	15,819.46	100.15%	10,508,219.44	10,493,469.00	14,750.44	100.14%
Gross Profit	0.00	0.00	0.00	0.0%	10,497,354.46	10,481,535.00	15,819.46	100.15%	10,508,219.44	10,493,469.00	14,750.44	100.14%
Expense												
6010 · Admin. Salary/Benefit Costs	83,140.52	74,474.00	8,666.52	111.64%	675,674.41	646,572.00	29,102.41	104.5%	967,118.16	971,056.00	-3,937.84	99.59%
6020 · Office Building Expense	8,361.67	8,767.00	-405.33	95.38%	66,727.67	74,356.00	-7,628.33	89.74%	107,089.92	111,356.00	-4,266.08	96.17%
6030 · Office Supplies & Equip.	1,667.32	2,420.00	-752.68	68.9%	15,312.22	19,860.00	-4,547.78	77.1%	28,338.40	30,040.00	-1,701.60	94.34%
6040 · Postage & Printing Costs	2,546.53	3,536.00	-989.47	72.02%	39,116.96	43,903.00	-4,786.04	89.1%	61,605.78	61,852.00	-246.22	99.6%
6050 · Information Services	9,412.23	12,091.00	-2,678.77	77.85%	95,962.08	98,728.00	-2,765.92	97.2%	140,003.16	141,092.00	-1,088.84	99.23%
6060 · Contract Services	2,320.54	0.00	2,320.54	100.0%	32,819.94	30,951.50	1,868.44	106.04%	33,674.13	30,951.50	2,722.63	108.8%
6070 · Watermaster Legal Services	25,266.21	13,809.00	11,457.21	182.97%	219,902.47	145,473.00	74,429.47	151.16%	247,983.52	200,713.00	47,270.52	123.55%
6080 · Insurance	0.00	0.00	0.00	0.0%	26,253.22	31,962.00	-5,708.78	82.14%	28,753.22	31,962.00	-3,208.78	89.96%
6110 · Dues and Subscriptions	231.67	250.00	-18.33	92.67%	20,734.28	20,804.00	-69.72	99.67%	20,885.22	21,054.00	-168.78	99.2%
16140 · WM Admin Expenses	91.57	100.00	-8.43	91.57%	976.69	1,800.00	-823.31	54.26%	1,770.24	2,500.00	-729.76	70.81%
6150 · Field Supplies	0.00	500.00	-500.00	0.0%	394.82	1,350.00	-955.18	29.25%	1,289.64	1,450.00	-160.36	88.94%
6170 · Travel & Transportation	1,457.65	1,675.00	-217.35	87.02%	10,115.86	16,985.00	-6,869.14	59.56%	18,957.84	24,870.00	-5,912.16	76.23%
6190 · Training, Conferences, Seminars	2,057.05	3,050.00	-992.95	67.44%	15,126.21	24,400.00	-9,273.79	61.99%	35,968.52	36,600.00	-631.48	98.28%
6200 · Advisory Comm - WM Board	1,934.47	3,561.00	-1,626.53	54.32%	23,268.29	27,952.00	-4,683.71	83.24%	38,813.90	42,819.00	-4,005.10	90.65%
6300 · Watermaster Board Expenses	10,416.96	12,697.00	-2,280.04	82.04%	97,988.89	107,492.00	-9,503.11	91.16%	154,702.80	159,234.00	-4,531.20	97.15%
8300 · Appr PI-WM & Pool Admin	8,844.56	9,238.00	-393.44	95.74%	70,889.25	72,951.00	-2,061.75	97.17%	108,925.26	110,765.00	-1,839.74	98.34%
8400 · Agri Pool-WM & Pool Admin	3,940.16	4,963.00	-1,022.84	79.39%	28,796.44	38,564.00	-9,767.56	74.67%	53,999.62	59,176.00	-5,176.38	91.25%
8467 · Ag Legal & Technical Services	29,750.00	17,083.00	12,667.00	174.15%	150,977.50	136,668.00	14,309.50	110.47%	203,830.00	205,000.00	-1,170.00	99.43%
8470 · Ag Meeting Attend -Special	1,300.00	1,850.00	-550.00	70.27%	11,275.00	14,800.00	-3,525.00	76.18%	19,650.00	22,200.00	-2,550.00	88.51%
8471 · Ag Pool Expense	0.00	0.00	0.00	0.0%	0.00	32,500.00	-32,500.00	0.0%	35,000.00	65,000.00	-30,000.00	53.85%
8485 · Ag Pool - Misc. Exp Ag Fund	0.00	0.00	0.00	0.0%	545.98	400.00	145.98	136.5%	800.00	400.00	400.00	200.0%
8500 · Non-Ag PI-WM & Pool Admin	10,829.22	9,025.00	1,804.22	119.99%	65,400.58	70,562.00	-5,161.42	92.69%	102,512.78	107,152.00	-4,639.22	95.67%
9400 · Depreciation Expense	0.00	0.00	0.00	0.0%	0.00	0.00	0.00	0.0%	0.00	0.00	0.00	0.0%
9500 · Allocated G&A Expenditures	-15,044.08	-31,542.00	16,497.92	47.7%	-117,960.62	-252,337.00	134,376.38	46.75%	-249,234.24	-378,505.00	129,270.76	65.85%
6900 · Optimum Basin Mgmt Plan	152,368.47	136,033.00	16,335.47	112.01%	1,060,861.36	1,107,763.00	-46,901.64	95.77%	1,616,936.16	1,654,053.00	-37,116.84	97.76%
6950 · Mutual Agency Projects	0.00	0.00	0.00	0.0%	0.00	0.00	0.00	0.0%	0.00	0.00	0.00	0.0%
9501 · G&A Expenses Allocated-OBMP	2,577.42	6,122.00	-3,544.58	42.1%	21,987.41	48,978.00	-26,990.59	44.89%	45,006.52	73,466.00	-28,459.48	61.26%
7101 · Production Monitoring	6,910.35	6,456.00	454.35	107.04%								
7102 · In-line Meter Installation	0.00	5,546.00			32,102.30	54,182.00	-22,079.70	59.25%	75,623.34	81,372.00	-5,748.66	92.94%
7103 · Grdwtr Quality Monitoring			-5,546.00 7,507.78	0.0%	764.23	44,831.00	-44,066.77	1.71%	51,528.46	67,264.00	-15,735.54	76.61%
7104 · Gdwtr Quality Monitoring	7,671.22	15,269.00	-7,597.78	50.24%	152,676.29	187,938.00	-35,261.71	81.24%	262,161.36	262,397.00	-235.64	99.91%
7104 · Guwu Level Monitoring 7105 · Sur Wtr Qual Monitoring	16,713.78	21,297.00	-4,583.22	78.48%	143,615.18	172,230.00	-28,614.82	83.39%	244,426.50	258,416.00	-13,989.50	94.59%
ı ı	0.00	0.00	0.00	0.0%	0.00	0.00	0.00	0.0%	0.00	0.00	0.00	0.0%
7107 · Ground Level Monitoring	5,855.79	13,020.00	-7,164.21	44.98%	98,444.28	175,942.99	-77,498.71	55.95%	246,264.56	270,522.99	-24,258.43	91.03%

## CHINO BASIN WATERMASTER Budget vs. Actual Current Month, Year-To-Date and Fiscal Year-End

1/12th (8.33%) of the Total Budget

8/12th (66.67%) of the Total Budget

100% of the Total Budget

			F-l	,,,,			or the rotal Bud		100% of the Total Budget			
			February 2017		Year	-To-Date as of F	ebruary 28, 201	7	Fis	cal Year End as	of June 30, 2017	
	Actual	Budget	\$ Over(Under)	% of Budget	Actual	Budget	\$ Over(Under)	% of Budget	Projected	Budget	\$ Over(Under)	% of Budget
7108 · Hydraulic Control Monitoring	56,442.39	40,181.00	16,261.39	140.47%	318,814.18	383,966.00	-65,151.82	83.03%	525,249.50	544,931.00	-19,681.50	96.39%
7109 · Recharge & Well Monitoring Prog	1,721.40	1,943.00	-221.60	88.6%	5,972.90	15,546.00	-9,573.10	38.42%	16,003.00	23,318.00	-7,315.00	68.63%
7200 · PE2- Comp Recharge Pgm	17,534.21	17,856.00	-321.79	98.2%	843,382.63	959,672.86	-116,290.23	87.88%	1,239,660.26	1,277,384.86	-37,724.60	97.05%
7300 · PE3&5-Water Supply/Desalte	0.00	2,564.00	-2,564.00	0.0%	0.00	21,296.00	-21,296.00	0.0%	15,157.20	31,972.00	-16,814.80	47.41%
7400 · PE4- Mgmt Plan	22,389.90	21,418.00	971.90	104.54%	244,595.29	436,315.00	-191,719.71	56.06%	490,139.04	522,241.00	-32,101.96	93.85%
7500 · PE6&7-CoopEfforts/SaltMgmt	0.00	4,348.00	-4,348.00	0.0%	9,216.80	35,263.00	-26,046.20	26.14%	42,496.00	52,912.00	-10,416.00	80.31%
7600 · PE8&9-StorageMgmt/Conj Use	9,167.28	9,149.00	18.28	100.2%	26,879.05	75,498.00	-48,618.95	35.6%	103,132.36	113,336.00	-10,203.64	91.0%
7690 · Recharge Improvement Debt Pymt	0.00	0.00	0.00	0.0%	1,129,867.43	4,395,744.10	-3,265,876.67	25.7%	4,009,734.86	5,525,944.10	-1,516,209.24	72.56%
7700 · Inactive Well Protection Prgm	0.00	42.00	-42.00	0.0%	0.00	332.00	-332.00	0.0%	250.00	500.00	-250.00	50.0%
9502 · G&A Expenses Allocated-Projects	12,466.66	25,420.00	-12,953.34	49.04%	95,973.21	203,359.00	-107,385.79	47.19%	204,227.72	305,039.00	-100,811.28	66.95%
Total Expense	500,343.12	474,211.00	26,132.12	105.51%	5,735,450.68	9,725,553.45	-3,990,102.77	58.97%	11,350,434.71	13,123,806.45	-1,773,371.74	86.49%
Net Ordinary Income	-500,343.12	-474,211.00	-26,132.12	105.51%	4,761,903.78	755,981.55	4,005,922.23	629.9%	-842,215.27	-2,630,337.45	1,788,122.18	32.02%
Other Income				1								
4210 · Approp Pool-Replenishment	0.00	0.00	0.00	0.0%	959,063.76	0.00	959,063.76	100.0%	959,063.76	0.00	959,063.76	100.0%
4220 · Non-Ag Pool-Replenishment	0.00	0.00	0.00	0.0%	15,798.22	0.00	15,798.22	100.0%	15,798.22	0.00	15,798.22	100.0%
4225 · Interest Income	0.00	0.00	0.00	0.0%	5,762.11	0.00	5,762.11	100.0%	12,024.22	0.00	12,024.22	100.0%
4226 · LAIF Fair Market Value	0.00	0.00	0.00	0.0%	0.00	0.00	0.00	0.0%	0.00	0.00	0.00	0.0%
4600 · Groundwater Sales	0.00	0.00	0.00	0.0%	0.00	0.00	0.00	0.0%	570,000.00	0.00	570,000.00	100.0%
otal Other Income	0.00	0.00	0.00	0.0%	980,624.09	0.00	980,624.09	100.0%	1,556,886.20	0.00	1,556,886.20	100.0%
Other Expense												1
5010 · Groundwater Replenishment	0.00	0.00	0.00	0.0%	2,471,040.00	0.00	2,471,040.00	100.0%	2,471,040.00	0.00	2,471,040.00	100.0%
5100 · Other Water Purchases	0.00	0.00	0.00	0.0%	0.00	0.00	0.00	0.0%	570,000.00	0.00	570,000.00	100.0%
9200 · Interest Expense	0.00	0.00	0.00	0.0%	0.00	0.00	0.00	0.0%	0.00	0.00	0.00	0.0%
9251 · Other Post Employment Benefits	0.00	0.00	0.00	0.0%	0.00	0.00	0.00	0.0%	0.00	0.00	0.00	0.0%
9996 · Refund-Excess Reserves-Approp.	0.00	0.00	0.00	0.0%	31,189.00	0.00	31,189.00	100.0%	31,189.00	0.00	31,189.00	100.0%
9997 · Refund-Excess Reserves-NonAg	0.00	0.00	0.00	0.0%	3,509.00	0.00	3,509.00	100.0%	3,509.00	0.00	3,509.00	100.0%
9998 · Refund-Recharge Debt-Approp.	0.00	0.00	0.00	0.0%	155,824.00	0.00	155,824.00	100.0%	155,824.00	0.00	155,824.00	100.0%
9999 · To/(From) Reserves	0.00	0.00	0.00	0.0%	158,251.00	0.00	158,251.00	100.0%	158,251.00	0.00	158,251.00	100.0%
Total Other Expense	0.00	0.00	0.00	0.0%	2,819,813.00	0.00	2,819,813.00	100.0%	3,389,813.00	0.00	3,389,813.00	100.0%
Net Other Income	0.00	0.00	0.00	0.0%	-1,839,188.91	0.00	-1,839,188.91	100.0%	-1,832,926.80	0.00	-1,832,926.80	100.0%
Net Income	-500,343.12	-474,211.00	-26,132.12	105.51%	2,922,714.87	755,981.55	2,166,733.32	386.61%	-2,675,142.07	-2,630,337.45	-44,804.62	101.7%

Note: Please see the staff report (Financial Report-B5) for additional detailed information on the account categories.

- I. CONSENT CALENDAR (App and Ag Pool)
  C. APPLICATION FOR RECHARGE
- I. <u>BUSINESS ITEM ROUTINE (Non-Ag Pool)</u>
  C. APPLICATION FOR RECHARGE

# NOTICE

OF

## APPLICATION(S)

RECEIVED FOR

### RECHARGE

Date of Notice:

April 7, 2017

This notice is to advise interested persons that the attached application(s) will come before the Watermaster Board on or after 30 days from the date of this notice.

THIS PAGE
HAS
INTENTIONALLY
BEEN LEFT
BLANK
FOR PAGINATION

#### NOTICE OF APPLICATION(S) RECEIVED

Date of Application: March 20, 2017 Date of this notice: April 7, 2017

Please take notice that the following Application has been received by Watermaster:

• Notice of Application for Recharge – On March 20, 2016, San Antonio Water Company submitted an Application for Recharge for up to 1,500.000 acre-feet to be recharged into basins along the San Antonio Channel.

Appropriative Pool:

April 13. 2017

Non-Agricultural Pool:

April 13, 2017

Agricultural Pool:

April 13, 2017

This Application will be scheduled for consideration by the Advisory Committee no earlier than thirty days from the date of this notice and a minimum of twenty-one calendar days after the last pool committee reviews it.

After consideration by the Advisory Committee, the *Application* will be considered by the Board.

Unless the *Application is* amended, parties to the Judgment may file *Contests* to the Application with Watermaster within seven calendar days of when the last pool committee considers it. Any Contest must be in writing and state the basis of the Contest.

Watermaster address:

Chino Basin Watermaster 9641 San Bernardino Road

Rancho Cucamonga, CA 91730

Tel: (909) 484-3888 Fax: (909) 484-3890

## NOTICE OF APPLICATION FOR RECHARGE

Notification Dated: April 7, 2017

A party to the Judgment has submitted a proposed Application for Recharge for Watermaster approval. Unless contrary evidence is presented to Watermaster that overcomes the rebuttable presumption provided in Section 5.3(b)(iii) of the Peace Agreement, Watermaster must find that there is "no material physical injury" and approve the Application. Watermaster staff is not aware of any evidence to suggest that this recharge would cause material physical injury and hereby provides this notice to advise interested persons that this Application will come before the Watermaster Board on or after 30 days from the date of this notice. The attached staff report will be included in the meeting package at the time the Application begins the Watermaster process (comes before Watermaster).



9641 San Bemardino Road, Rancho Cucamonga, Ca 91730 Tel: 909.484.3888 Fax: 909.484.3890 www.cbwm.org

### PETER KAVOUNAS, P.E. General Manager

#### STAFF REPORT

DATE:

April 13, 2017

TO:

Pool Committee Members

SUBJECT:

San Antonio Water Company Application for Recharge

#### SUMMARY

<u>Issue</u>: On March 20, 2017, San Antonio Water Company submitted an Application for Recharge for up to 1,500.000 acre-feet to be recharged into basins along the San Antonio Channel.

<u>Recommendation:</u> Recommend Advisory Committee to recommend to the Watermaster Board to approve San Antonio Water Company's Application for Recharge and direct Watermaster staff to account for this supplemental water recharged in San Antonio Water Company's existing Local Supplemental Storage account.

Financial Impact: None

#### Future Consideration

Appropriative Pool – April 13, 2017: Recommend Advisory Committee to recommend to the Watermaster Board to approve Non-Agricultural Pool – April 13, 2017: Recommend Advisory Committee to recommend to the Watermaster Board to approve Agricultural Pool – April 13, 2017: Recommend Advisory Committee to recommend to the Watermaster Board to approve Advisory Committee – May 18, 2017: Recommend Board to approve Watermaster Board – May 25, 2017: Approval [Within WM Duties and Powers]

#### ACTIONS:

Appropriative Pool – April 13, 2017: Non-Agricultural Pool April 13, 2017: Agricultural Pool – April 13, 2017: Advisory Committee – May 18, 2017: Watermaster Board – May 25, 2017:

#### **BACKGROUND**

The Court approved the Peace Agreement, the OBMP Implementation Plan and the goals and objectives identified in the OBMP Phase I Report on July 13, 2000, and ordered Watermaster to proceed in a manner consistent with the Peace Agreement. Under the Peace Agreement, Watermaster approval is required for Applications to store, recapture, recharge or transfer water, as well as for Applications for credits or reimbursements and storage and recovery programs.

Where there is no Material Physical Injury (MPI), Watermaster must approve the application. Where the request for Watermaster approval is submitted by a Party to the Judgment, there is a rebuttable presumption that most of the proposed activities do not result in Material Physical Injury to a Party to the Judgment or the Basin (Storage and Recovery Programs do not have this presumption).

In December 2011, San Antonio Water Company (SAWCo) submitted an Application for Recharge. The application identified the maximum quantity of recharge to be 1,500.00 acre-feet to be placed into a Local Supplemental Storage Account. Recharge applications, at that time, were limited by volume of water rather than by time period so SAWCo has been recharging under the 2011 application until the present time.

#### DISCUSSION

With the heavy storm season in recent months, SAWCo has been delivering San Antonio Creek water through the San Antonio Channel since February 2017. At the current rate, SAWCo will have recharged up to the maximum amount of the 2011 Recharge Application before May 2017. Based on current flows and snow melt, SAWCo believes they will have supplemental water to recharge through the summer of 2017

On March 20, 2017, SAWCo submitted an Application for Recharge for up to 1,500 acre-feet from May 2017 to September 2017. The Application states that the method of recharge is surface spreading into Basins aligned with the San Antonio Creek system. (See Attachment 1) and identifies the source of water to be San Antonio Creek water. Attached to the Application is the 2015 San Antonio Canyon Watershed Sanitary Survey Update (2011-2015) to aid in the MPI analysis. (See Attachment 2.)

If and when approved, SAWCo intends to recharge the water into the Basins connected to the San Antonio Creek channel system. This water can be used to offset over-production during the 2016-2017 fiscal year, or, should the water not be used in the fiscal year for over-production, the water will be placed into storage. Currently, SAWCo and many other stakeholders do not have valid storage agreements in conjunction with their storage accounts. Without an agreement, SAWCo is recharging water with some risk. Determinations must be made in regards to: (1) available capacity for Local Supplemental Storage Agreements (100,000 acre-foot threshold); (2) the establishment of rules concerning the priority amongst competing applications for Local Supplemental Storage; and (3) general terms and conditions applicable to Storage and Preemptive replenishment. Watermaster has been addressing these issues with stakeholders since December 2016 and intends to have storage agreements for all parties in place in the near term and, at the Watermaster Board's direction, has started the development of a Storage Management Plan.

An Application to Recapture Water in Storage will need to be submitted, prior to recapture. If the method and location of recapture from storage is to exchange with other groundwater producers in the Basin, when such an exchange is proposed, San Antonio Water Company and the other Party will need to submit the appropriate water transfer forms, which include the recapture plan. Per the Peace II Agreement and achievement of Hydraulic Control, losses will be applied to all water placed into a Local Supplemental Storage Account in a manner consistent to all other water held in storage.

Wildermuth Environmental, Inc. (WEI) completed a MPI analysis on March 28, 2017 declaring no negative impacts to the Basin from this recharge event. (See Attachment 3.) Staff has reviewed and recommends approval of the Application for Recharge as presented.

Once approved, SAWCo must complete Form 2b Request to Recharge Supplemental Water by a Person to Watermaster. Form 2b will be used by Watermaster staff to coordinate with SAWCo and the Inland Empire Utility Agency (IEUA) to develop a Recharge Operations Plan. During the Recharge event, Watermaster and IEUA will collect data to properly ensure the water is accounted for. Upon completion of the recharge event, SAWCo will be required to submit Form 2c Report of Supplemental Water Recharge by a Person to Watermaster for final review and accounting.

#### **ATTACHMENTS**

- 1. SAWCo Recharge Application Dated March 20, 2017
- 2. 2015 San Antonio Canyon Watershed Sanitary Survey Update (2011 through 2015)
- 3. March 28, 2017 Letter from WEI to Watermaster: Analysis of Material Physical Injury for the San Antonio Water Company (SAWC) Recharge Application, Submitted to the Chino Basin Watermaster on March 20, 2017

Click on link below to access:

Attachments 1 – 3

- I. CONSENT CALENDAR (App and Ag Pool)
  - D. WATER TRANSACTIONS
- I. **BUSINESS ITEM ROUTINE (Non-Ag Pool)** 
  - D. WATER TRANSACTIONS

# NOTICE

OF

## APPLICATION(S)

RECEIVED FOR

### WATER TRANSACTIONS - ACTIVITIES

Date of Notice:

April 7, 2017

This notice is to advise interested persons that the attached application(s) will come before the Watermaster Board on or after 30 days from the date of this notice.

THIS PAGE

HAS
INTENTIONALLY
BEEN LEFT
BLANK
FOR PAGINATION

#### NOTICE OF APPLICATION(S) RECEIVED

Date of Application: March 1, 2017 Date of this Notice: April 7, 2017

Please take notice that the following Application has been received by Watermaster:

• Notice of Sale or Transfer – The purchase of 1,100.000 acre-feet of water from Santa Ana River Water Company (SARWCo) by Jurupa Community Services District (JCSD). This purchase is made from SARWCo's Annual Production Right / Operating Safe Yield first, then any additional from storage.

This Application will first be considered by each of the respective pool committees on the following dates:

Appropriative Pool:

April 13, 2017

Non-Agricultural Pool:

April 13, 2017

Agricultural Pool:

April 13, 2017

This Application will be scheduled for consideration by the Advisory Committee no earlier than thirty days from the date of this notice and a minimum of twenty-one calendar days after the last pool committee reviews it.

After consideration by the Advisory Committee, the Application will be considered by the Board.

Unless the Application is amended, parties to the Judgment may file Contests to the Application with Watermaster within seven calendar days of when the last pool committee considers it. Any Contest must be in writing and state the basis of the Contest.

Watermaster address:

Chino Basin Watermaster 9641 San Bernardino Road Rancho Cucamonga, CA 91730

Tel: (909) 484-3888 Fax: (909) 484-3890

## NOTICE OF TRANSFER OF WATER

Notification Dated: April 7, 2017

A party to the Judgment has submitted a proposed transfer of water for Watermaster approval. Unless contrary evidence is presented to Watermaster that overcomes the rebuttable presumption provided in Section 5.3(b)(iii) of the Peace Agreement, Watermaster must find that there is "no material physical injury" and approve the transfer. Watermaster staff is not aware of any evidence to suggest that this transfer would cause material physical injury and hereby provides this notice to advise interested persons that this transfer will come before the Watermaster Board on or after 30 days from the date of this notice. The attached staff report will be included in the meeting package at the time the transfer begins the Watermaster process (comes before Watermaster).



9641 San Bernardino Road, Rancho Cucamonga, Ca 91730 Tel: (909) 484.3888 Fax: (909) 484-3890 www.cbwm.org

## PETER KAVOUNAS, P.E. General Manager

DATE:

April 7, 2017

TO:

Watermaster Interested Parties

SUBJECT:

Summary and Analysis of Application for Water Transaction

#### Summary -

There does not appear to be a potential material physical injury to a party or to the basin from the proposed transaction as presented.

#### Issue -

 Notice of Sale or Transfer – The purchase of 1,100.000 acre-feet of water from Santa Ana River Water Company by Jurupa Community Services District. This purchase is made from Santa Ana River Water Company's Annual Production Right / Operating Safe Yield first, then any additional from storage.

#### Recommendation -

- 1. Continue monitoring as planned in the Optimum Basin Management Program.
- 2. Use all new or revised information when analyzing the hydrologic balance and report to Watermaster if a potential for material physical injury is discovered, and
- 3. Approve the transaction as presented.

#### Fiscal Impact -

[ ]	None
[X]	May reduce assessments under the 85/15 rule
Ī	Reduce desalter replenishment costs

#### Background

The Court approved the Peace Agreement, the Implementation Plan and the goals and objectives identified in the OBMP Phase I Report on July 13, 2000, and ordered Watermaster to proceed in a manner consistent with the Peace Agreement. Under the Peace Agreement, Watermaster approval is required for applications to store, recapture, recharge or transfer water, as well as for applications for credits or reimbursements and storage and recovery programs.

Where there is no material physical injury, Watermaster must approve the transaction. Where the request for Watermaster approval is submitted by a party to the Judgment, there is a rebuttable presumption that most of the transactions do not result in Material Physical Injury to a party to the Judgment or the Basin (Storage and Recovery Programs do not have this presumption).

The following application for water transaction is attached with the notice of application.

 Notice of Sale or Transfer – The purchase of 1,100.000 acre-feet of water from Santa Ana River Water Company by Jurupa Community Services District. This purchase is made from Santa Ana River Water Company's Annual Production Right / Operating Safe Yield first, then any additional from storage.

Notice of the water transaction identified above was mailed on April 7, 2017 along with the materials submitted by the requestors.

#### DISCUSSION

Water transactions occur each year and are included as production by the respective entity (if produced) in any relevant analyses conducted by Wildermuth Environmental pursuant to the Peace Agreement and the Rules & Regulations. There is no indication additional analysis regarding this transaction is necessary at this time. As part of the OBMP Implementation Plan, continued measurement of water levels and the installation of extensometers are planned. Based on no real change in the available data, we cannot conclude that the proposed water transaction will cause material physical injury to a party or to the Basin.

#### CONSOLIDATED WATER TRANSFER FORMS:

FORM 3: APPLICATION FOR SALE OR TRANSFER OF RIGHT TO PRODUCE WATER FROM STORAGE FORM 4: APPLICATION OR AMENDMENT TO APPLICATION TO RECAPTURE WATER IN STORAGE FORM 5: APPLICATION TO TRANSFER ANNUAL PRODUCTION RIGHT OR SAFE YIELD

#### FISCAL YEAR 2016 - 2017

DATE REQUESTED: March 1, 2017	AMOUNT REQUESTED: 1100.000 Acre-Feet					
TRANSFER FROM (SELLER / TRANSFEROR):	TRANSFER TO (BUYER / TRANSFEREE):					
Santa Ana River Water Company	Jurupa Community Services District					
Name of Party	Name of Party					
10530 54 <sup>th</sup> Street	11201 Harrel Street					
Street Address	Street Address					
Jurupa Valley CA 91752	Jurupa Valley CA 91752					
City State Zip Code	City State Zip Code					
951-685-6503	951-685-7434					
Telephone	Telephone					
951-685-1978	951-685-1153					
Facsimile	Facsimile					
PURPOSE OF TRANSFER:  Pump when other sources of supply are cur  Pump to meet current or future demand ove Pump as necessary to stabilize future asses Other, explain	tailed or and above production right					
WATER IS TO BE TRANSFERRED FROM: Annual Production Right (Appropriative Pool) or Operating Safe Yield (Non-Agricultural Pool) Storage  X Annual Production Right / Operating Safe Yield first, then any additional from Storage Other, explain 1100.000 Annual Production Right						
WATER IS TO BE TRANSFERRED TO:  X Annual Production Right / Operating Safe Yi	field (common)					
Storage (rare)	GIA (COMMON)					
Other, explain						

#### Consolidated Forms 3, 4 & 5 cont,

IS THE 85/15 RULE EXPECTED TO APPLY? (If yes, all	answers below must be "yes.")	Yes X	No
Is the Buyer an 85/15 Party?		Yes 🏋	No ^
Is the purpose of the transfer to meet a current demand over	er and above production right?	Yes X	No ^
Is the water being placed into the Buyer's Annual Account?		Yes X	No ^
IF WATER IS TO BE TRANSFERRED FROM STORAGE:			
Varied	One Production Year		
Projected Rate of Recapture F	Projected Duration of Recapture		
METHOD OF RECAPTURE (e.g. pumping, exchange, etc	s.):		
Pumping			-
PLACE OF USE OF WATER TO BE RECAPTURED:			
JCSD service area			
· · · · · · · · · · · · · · · · · · ·			
LOCATION OF RECAPTURE FACILITIES (IF DIFFERENT	FROM REGULAR PRODUCTION	FACILITIE	S):
WATER QUALITY AND WATER LEVELS Are the Parties aware of any water quality issues that exist	in the area? Yes X No	~	
If yes, please explain: Wells that do not exceed the MCL for nitrates are used to blend	with other wells in District; Other trea	atment via lo	n Exchange
What are the existing water levels in the areas that are likely Water levels range from 150-300 feet.	ly to be affected?		
MATERIAL PHYSICAL INJURY			
Are any of the recapture wells located within Management 2	Zone 1? Yes No 🕆		
Is the Applicant aware of any potential Material Physical Inj caused by the action covered by the application? Yes	ury to a party to the Judgment or the No X	e Basin that	: may be
If yes, what are the proposed mitigation measures, if any, the action does not result in Material Physical Injury to a party t		ensure that	t the

#### SAID TRANSFER SHALL BE CONDITIONED UPON:

- (1) Transferee shall exercise said right on behalf of Transferor under the terms of the Judgment, the Peace Agreement, the Peace II Agreement, and the Management Zone 1 Subsidence Management Plan for the period described above. The first water produced in any year shall be that produced pursuant to carry-over rights defined in the Judgment. After production of its carry-over rights, if any, the next (or first if no carry-over rights) water produced by Transferee from the Chino Basin shall be that produced hereunder.
- (2) Transferee shall put all waters utilized pursuant to said Transfer to reasonable beneficial use.
- (3) Transferee shall pay all Watermaster assessments on account of the water production hereby Transferred.
- (4) Any Transferee not already a party must Intervene and become a party to the Judgment.

ADDITIONAL INFORMATION ATTACHED Y	es No X
Seller / Transferor Representative Signature  J. Arnold Rodriguez  Seller / Transferor Representative Name (Printed)	Buyer / Transferee Representative Signature  Todd M. Corbin  Buyer / Transferee Representative Name (Printed)
TO BE COMPLETED BY WATERMASTER STAFF:	
DATE OF WATERMASTER NOTICE:	·············
DATE OF APPROVAL FROM APPROPRIATIVE POO	L:
DATE OF APPROVAL FROM NON-AGRICULTURAL	POOL:
DATE OF APPROVAL FROM AGRICULTURAL POOL	.:
HEARING DATE, IF ANY:	
DATE OF ADVISORY COMMITTEE APPROVAL:	
DATE OF BOARD APPROVAL:	

THIS PAGE

HAS
INTENTIONALLY
BEEN LEFT
BLANK
FOR PAGINATION

# NOTICE

OF

### APPLICATION(S)

RECEIVED FOR

## WATER TRANSACTIONS – ACTIVITIES

Date of Notice:

April 7, 2017

This notice is to advise interested persons that the attached application(s) will come before the Watermaster Board on or after 30 days from the date of this notice.

THIS PAGE
HAS
INTENTIONALLY
BEEN LEFT
BLANK
FOR PAGINATION

#### NOTICE OF APPLICATION(S) RECEIVED

Date of Application:

March 1, 2017

Date of this Notice: April 7, 2017

Please take notice that the following Application has been received by Watermaster:

• Notice of Sale or Transfer – The purchase of 11.866 acre-feet of water from Santa Ana River Water Company (SARWCo) by Jurupa Community Services District (JCSD). This purchase is made from SARWCo's storage account.

This Application will first be considered by each of the respective pool committees on the following dates:

Appropriative Pool:

April 13, 2017

Non-Agricultural Pool:

April 13, 2017

Agricultural Pool:

April 13, 2017

This Application will be scheduled for consideration by the Advisory Committee no earlier than thirty days from the date of this notice and a minimum of twenty-one calendar days after the last pool committee reviews it.

After consideration by the Advisory Committee, the Application will be considered by the Board.

Unless the Application is amended, parties to the Judgment may file Contests to the Application with Watermaster within seven calendar days of when the last pool committee considers it. Any *Contest* must be in writing and state the basis of the Contest.

Watermaster address:

Chino Basin Watermaster 9641 San Bernardino Road Rancho Cucamonga, CA 91730

Tel: (909) 484-3888 Fax: (909) 484-3890

## NOTICE OF TRANSFER OF WATER

Notification Dated: April 7, 2017

A party to the Judgment has submitted a proposed transfer of water for Watermaster approval. Unless contrary evidence is presented to Watermaster that overcomes the rebuttable presumption provided in Section 5.3(b)(iii) of the Peace Agreement, Watermaster must find that there is "no material physical injury" and approve the transfer. Watermaster staff is not aware of any evidence to suggest that this transfer would cause material physical injury and hereby provides this notice to advise interested persons that this transfer will come before the Watermaster Board on or after 30 days from the date of this notice. The attached staff report will be included in the meeting package at the time the transfer begins the Watermaster process (comes before Watermaster).



9641 San Bernardino Road, Rancho Cucamonga, Ca 91730 Tel: (909) 484.3888 Fax: (909) 484-3890 www.cbwm.org

## PETER KAVOUNAS, P.E. General Manager

DATE:

April 7, 2017

TO:

Watermaster Interested Parties

SUBJECT:

Summary and Analysis of Application for Water Transaction

#### Summary -

There does not appear to be a potential material physical injury to a party or to the basin from the proposed transaction as presented.

#### Issue -

 Notice of Sale or Transfer – The purchase of 11.866 acre-feet of water from Santa Ana River Water Company by Jurupa Community Services District. This purchase is made from Santa Ana River Water Company's storage account.

#### Recommendation -

- 1. Continue monitoring as planned in the Optimum Basin Management Program.
- 2. Use all new or revised information when analyzing the hydrologic balance and report to Watermaster if a potential for material physical injury is discovered, and
- 3. Approve the transaction as presented.

#### Fiscal Impact -

_	4	A I			_
ı		N	n	n	$\epsilon$

[X] May reduce assessments under the 85/15 rule

[ ] Reduce desalter replenishment costs

#### Background .

The Court approved the Peace Agreement, the Implementation Plan and the goals and objectives identified in the OBMP Phase I Report on July 13, 2000, and ordered Watermaster to proceed in a manner consistent with the Peace Agreement. Under the Peace Agreement, Watermaster approval is required for applications to store, recapture, recharge or transfer water, as well as for applications for credits or reimbursements and storage and recovery programs.

Where there is no material physical injury, Watermaster must approve the transaction. Where the request for Watermaster approval is submitted by a party to the Judgment, there is a rebuttable presumption that most of the transactions do not result in Material Physical Injury to a party to the Judgment or the Basin (Storage and Recovery Programs do not have this presumption).

The following application for water transaction is attached with the notice of application.

Notice of Sale or Transfer – The purchase of 11.866 acre-feet of water from Santa Ana River Water Company by Jurupa Community Services District. This purchase is made from Santa Ana River Water Company's storage account.

Notice of the water transaction identified above was mailed on April 7, 2017 along with the materials submitted by the requestors.

#### **DISCUSSION**

Water transactions occur each year and are included as production by the respective entity (if produced) in any relevant analyses conducted by Wildermuth Environmental pursuant to the Peace Agreement and the Rules & Regulations. There is no indication additional analysis regarding this transaction is necessary at this time. As part of the OBMP Implementation Plan, continued measurement of water levels and the installation of extensometers are planned. Based on no real change in the available data, we cannot conclude that the proposed water transaction will cause material physical injury to a party or to the Basin.

#### **CONSOLIDATED WATER TRANSFER FORMS:**

FORM 3: APPLICATION FOR SALE OR TRANSFER OF RIGHT TO PRODUCE WATER FROM STORAGE FORM 4: APPLICATION OR AMENDMENT TO APPLICATION TO RECAPTURE WATER IN STORAGE FORM 5: APPLICATION TO TRANSFER ANNUAL PRODUCTION RIGHT OR SAFE YIELD

#### FISCAL YEAR 2016 - 2017

DATE REQUESTED: March 1, 2017	AMOUNT REQUESTED: 11.866 Acre-Feet			
TRANSFER FROM (SELLER / TRANSFEROR):	TRANSFER TO (BUYER / TRANSFEREE):			
Santa Ana River Water Company Name of Party	Jurupa Community Services District Name of Party			
10530 54 <sup>th</sup> Street Street Address	11201 Harrel Street Street Address			
Jurupa ValleyCA91752CityStateZip Code	Jurupa ValleyCA91752CityStateZip Code			
<u>951-685-6503</u> Telephone	951-685-7434 Telephone			
951-685-1978 Facsimile	951-685-1153 Facsimile			
Have any other transfers been approved by Watermaster between these parties covering the same fiscal year?  PURPOSE OF TRANSFER:  Pump when other sources of supply are curtailed  X Pump to meet current or future demand over and above production right Pump as necessary to stabilize future assessment amounts  Other, explain				
WATER IS TO BE TRANSFERRED FROM:  Annual Production Right (Appropriative Pool) or Operating Safe Yield (Non-Agricultural Pool)  X Storage  Annual Production Right / Operating Safe Yield first, then any additional from Storage  Other, explain				
WATER IS TO BE TRANSFERRED TO:  X Annual Production Right / Operating Safe Yield Storage (rare) Other, explain	(common)			

IS THE 85/15 RULE EXPECTED TO APPLY? (If	yes, all answers below must be "yes.")	Yes X	No
Is the Buyer an 85/15 Party?	Yes X Yes X	No	
Is the purpose of the transfer to meet a current dem		No	
Is the water being placed into the Buyer's Annual A	Yes X	No	
IF WATER IS TO BE TRANSFERRED FROM STO	RAGE:		
Varied	One Production Year		
Projected Rate of Recapture	Projected Duration of Recapture		
METHOD OF RECAPTURE (e.g. pumping, excha	nge, etc.):		
Pumping			
PLACE OF USE OF WATER TO BE RECAPTURE	D:		
JCSD service area			
LOCATION OF RECAPTURE FACILITIES (IF DIF	FERENT FROM REGULAR PRODUCTION	FACILITIE	<b>S):</b>
WATER QUALITY AND WATER LEVELS			
Are the Parties aware of any water quality issues the	nat exist in the area? Yes X No		
If yes, please explain: Wells that do not exceed the MCL for nitrates are used	to blend with other wells in District; Other trea	ıtment via Io	n Exchange
What are the existing water levels in the areas that Water levels range from 150-300 feet.	are likely to be affected?		
MATERIAL PHYSICAL INJURY			
Are any of the recapture wells located within Manag	gement Zone 1? Yes No X		
Is the Applicant aware of any potential Material Phycaused by the action covered by the application?	rsical Injury to a party to the Judgment or the Yes ${\sf No}$ ${\sf X}$	e Basin that	t may be
If yes, what are the proposed mitigation measures, action does not result in Material Physical Injury to a		ensure tha	t the

July 2009 P 9 2

#### SAID TRANSFER SHALL BE CONDITIONED UPON:

- (1) Transferee shall exercise said right on behalf of Transferor under the terms of the Judgment, the Peace Agreement, the Peace II Agreement, and the Management Zone 1 Subsidence Management Plan for the period described above. The first water produced in any year shall be that produced pursuant to carry-over rights defined in the Judgment. After production of its carry-over rights, if any, the next (or first if no carry-over rights) water produced by Transferee from the Chino Basin shall be that produced hereunder.
- (2) Transferee shall put all waters utilized pursuant to said Transfer to reasonable beneficial use.
- (3) Transferee shall pay all Watermaster assessments on account of the water production hereby Transferred.
- (4) Any Transferee not already a party must Intervene and become a party to the Judgment.

			V
ADDITIONAL INFORMATION ATTACHED	Yes	No	X
Seller / Transferor Representative Signature  J. Arnold Rodriguez  Seller / Transferor Representative Name (Printed)	Buyer	r / Tran dd M. (	Sferee Representative Signature  Corbin  Sferee Representative Name (Printed)
TO BE COMPLETED BY WATERMASTER STAFF:			
DATE OF WATERMASTER NOTICE:			
DATE OF APPROVAL FROM APPROPRIATIVE PO	00L:		
DATE OF APPROVAL FROM NON-AGRICULTURA	AL POOL: _		
DATE OF APPROVAL FROM AGRICULTURAL PC	OOL:		
HEARING DATE, IF ANY:			
DATE OF ADVISORY COMMITTEE APPROVAL:			
DATE OF BOARD APPROVAL:			

THIS PAGE

HAS
INTENTIONALLY
BEEN LEFT
BLANK
FOR PAGINATION

- I. CONSENT CALENDAR (App and Ag Pool)
  - E. APPLICATIONS FOR LOCAL SUPPLEMENTAL STORAGE AGREEMENT
- I. **BUSINESS ITEM ROUTINE (Non-Ag Pool)** 
  - E. APPLICATIONS FOR LOCAL SUPPLEMENTAL STORAGE AGREEMENT



9641 San Bernardino Road, Rancho Cucamonga, Ca 91730 Tel: 909.484.3888 Fax: 909.484.3890 www.cbwm.org

PETER KAVOUNAS, P.E. General Manager

#### STAFF REPORT

DATE:

April 13, 2017

TO:

Pool Committee Members

SUBJECT:

Applications for Local Supplemental Storage Agreement – City of Ontario

#### SUMMARY

<u>Issue</u>: The City of Ontario has submitted two applications to cover the entire amount (28,569.789 acre-feet) in the City's Local Supplemental (Recycled Water) account. The water has already been placed in the City's account by recycled water recharge performed by IEUA, under Recharge Application approved in June 2002.

Recommendation: Recommend Advisory Committee recommendation to Watermaster Board to [1] approve the applications as presented and enter into a single agreement for the stored water; [2] continue monitoring as planned in the Optimum Basin Management Program Implementation Plan; and [3] use all new or revised information when analyzing the hydrologic balance and report to Watermaster if a potential for material physical injury is discovered.

Financial Impact: None

Future Consideration

Appropriative Pool – April 13, 2017: Recommend Advisory Committee recommendation to Watermaster Board Non-Agricultural Pool – April 13, 2017: Recommend Advisory Committee recommendation to Watermaster Board Agricultural Pool – April 13, 2017: Recommend Advisory Committee recommendation to Watermaster Board Advisory Committee – May 18, 2017: Recommend Watermaster Board approval Watermaster Board – May 25, 2017: Approval [Within WM Duties and Powers]

#### **ACTIONS**

Appropriative Pool – April 13, 2017: Non-Agricultural Pool – April 13, 2017: Agricultural Pool – April 13, 2017: Advisory Committee – May 18, 2017: Watermaster Board – May 25, 2017:

#### **BACKGROUND**

The Court approved the Peace Agreement, the Implementation Plan and the goals and objectives identified in the OBMP Phase I Report on July 13, 2000, and ordered Watermaster to proceed in a manner consistent with the Peace Agreement. Under the Peace Agreement, Watermaster approval is required for applications to store, recapture, recharge or transfer water, as well as for applications for credits or reimbursements and storage and recovery programs.

Where there is no material physical injury, Watermaster must approve the transaction. Where the request for Watermaster approval is submitted by a party to the Judgment, there is a rebuttable presumption that most of the transactions do not result in Material Physical Injury to a party to the Judgment or the Basin (Storage and Recovery Programs do not have this presumption).

The following applications for a Local Storage Agreement are attached with the notice of application.

- Notice of Application for a Local Storage Agreement The City of Ontario has submitted an application for a Local Storage Agreement for 20,000 acre-feet dated January 26, 2012 that has been placed in the City's Local Supplemental Storage Account.
- Notice of Application for a Local Storage Agreement The City of Ontario has submitted an application for a Local Storage Agreement for 8,569.789 acre-feet dated April 7, 2017 that has been placed in the City's Local Supplemental Storage Account.

#### DISCUSSION

On January 26, 2012, the City of Ontario submitted Form 1, an application for a Local Storage Agreement. The Application identifies the maximum quantity of the storage account to be 20,000 acrefeet to be placed into a Local Supplemental Storage Account (Attachment 1). This application has not been acted on by Watermaster.

On April 7, 2017, the City of Ontario submitted Form 1, an application for a Local Storage Agreement. The Application identifies the maximum quantity of the storage account to be 8,569.789 acre-feet to be placed into a Local Supplemental Storage Account (Attachment 2).

Water in the amount of 28,569.789 acre-feet already exists in the City's account as a result of IEUA's recharge of recycled water. IEUA's activities were authorized by a Recharge Application approved by Watermaster in June 2002 (Attachment 3).

The two applications state the purposes of storing the water is to stabilize or reduce further water costs/assessments, facilitate utilization of other available sources of supply, and to transfer to other parties.

The Application states that the method and location of recapture from storage is either production by the City's wells or transfer to another Party to the Judgment. At the time of a future transfer to another party the City of Ontario and the other Party will need to submit appropriate water transfer forms.

Per the Peace II Agreement, losses will be applied to all water placed into the City's Local Supplemental Storage Account in a similar manner to all other water in storage.

#### **ATTACHMENTS**

- 1. Notice of Application for a Local Storage Agreement The City of Ontario has submitted an application for a Local Storage Agreement for 20,000 acre-feet that has been placed in the City's Local Supplemental Storage Account
- 2. Notice of Application for a Local Storage Agreement The City of Ontario has submitted an application for a Local Storage Agreement for 8,569.789 acre-feet that has been placed in the City's Local Supplemental Storage Account
- 3. Application for Recharge dated April 25, 2002

THIS PAGE

HAS
INTENTIONALLY
BEEN LEFT

BLANK
FOR PAGINATION

# NOTICE

OF

## **APPLICATION(S)**

RECEIVED FOR

## LOCAL STORAGE AGREEMENT

Date of Notice:

April 7, 2017

This notice is to advise interested persons that the attached application(s) will come before the Watermaster Board on May 25, 2017

# NOTICE OF APPLICATION FOR A LOCAL STORAGE AGREEMENT

Notification Dated: April 7, 2017

A party to the Judgment has submitted a proposed Application for a Local Storage Agreement for Watermaster approval. Unless contrary evidence is presented to Watermaster that overcomes the rebuttable presumption provided in Section 5.2(b)(v) of the Peace Agreement, Watermaster must find that there is "no material physical injury" and approve the storage agreement. Watermaster staff is not aware of any evidence to suggest that this storage agreement would cause material physical injury and hereby provides this notice to advise interested persons that this storage agreement will come before the Watermaster Board on May 25, 2017. The attached staff report will be included in the meeting package at the time the storage agreement begins the Watermaster process (comes before Watermaster).

#### APPLICATION FOR LOCAL STORAGE AGREEMENT

APPLICANT				
City of Ontario			January 26, 2012	средский функция по менений по ме
Name of Party			Date Requested	Date Approved
1425 South Bon Vie	w Avenue			Acre-feet
Street Address			Amount Requested	Amount Approved
Ontario	<u>CA</u>	91761	Cilinos.	
City	State	Zip Code		
Telephone: (909) 395	-2682	F	acsimile: <u>(909) 395-260</u>	1
TYPE OF WATER TO B	E PLACED	IN STORAGE		
[ ] Excess Carry Over	[X]Local	l Supplemental	or Imported [ ] Both	
PURPOSE OF STORAG [X] Stabilize or red [X] Facilitate utiliza [] Facilitate repler [] Preserve pump [] Other, explain_	uce future vi tion of othe nishment un ing right for	vater costs/ass r available sour ider certain wel	essments. rces of supply.	
METHOD AND LOCATION [X] Recharge (Form [ ] Transfer of Right [ ] Transfer from a	n 2) it to Water i	in Storage (For		ach all that may apply
METHOD AND LOCATION	)n of Rec	APTURE FRO	M STORAGE - Check and	l attach all that may appl
[X] Pump from my [X] Transfer to anot			(Form 3)	
WATER QUALITY AND I	NATER LE	VELS		
What is the existing water affected?	quality and	d what are the e	existing water levels in the	areas that are likely to be
This request is to estab	lish a stora	age account fo	or City's share of the rec	harge currently taking
<u>place through the Regi</u>	nal rechai	<u>rge Master Pla</u>	an. Water levels and qua	ility will not be affected.
MATERIAL PHYSICAL II	JURY			
ls the Applicant aware of a that may be caused by the	any potentia ∋ action cov	al Material Phys rered by the app	sical Injury to a party to the plication? Yes[ ] No [ ]	Judgment or the Basin X ]
if yes, what are the propositivat the action does not re	sed mitigations	on measures, if erial Physical In	any, that might reasonably fury to a party to the Judgr	y be imposed to ensure nent or the Basin?

ADDITIONAL INFORMATION ATTACHED	Yes [X] No [	]
Applicant Scott Burton		
TO BE COMPLETED BY WATERMASTER:		
DATE OF APPROVAL FROM NON-AGRICULT	URAL POOL:	
DATE OF APPROVAL FROM AGRICULTURAL	POOL:	COCKET Alemanous comments of the Color and t
DATE OF APPROVAL FROM APPROPRIATIVE	POOL:	CONCLAIN
HEARING DATE, IF ANY:	_	
DATE OF ADVISORY COMMITTEE APPROVAL		·
DATE OF BOARD APPROVAL:	Agreemen	t#

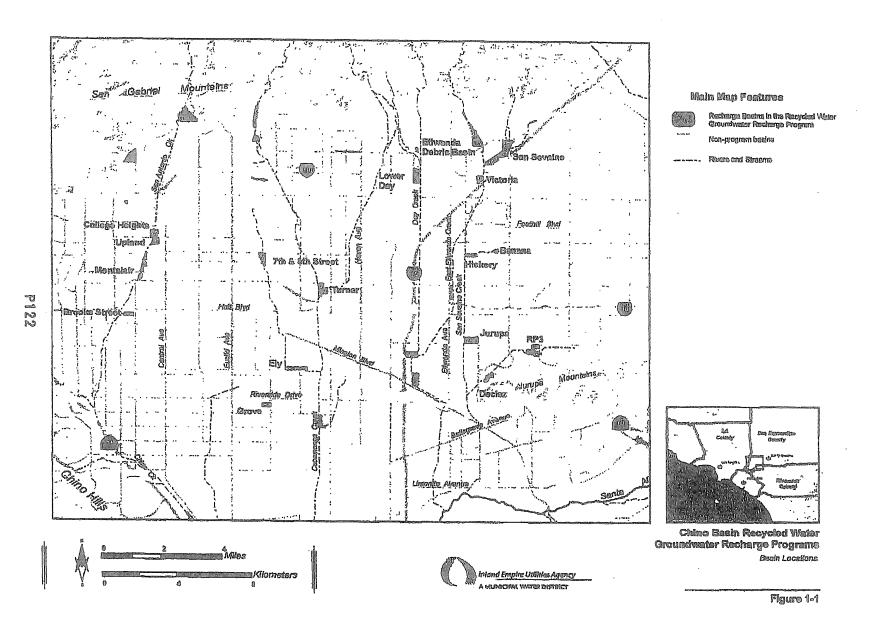
#### APPLICATION FOR RECHARGE

APPLICANT					
City of Ontario			January 26, 2012		
Name of Party			Date Requested	Date Approved	
1425 South Bon View	Avenue			Acre-feet	
Street Address			Amount Requested	Amount Approved	
Ontario	_CA	91761			
City	State	Zip Code	Projected Rate of Recharge	Projected Duration of Recharge	
Telephone: (909) 395-	2682	Facs	simile: <u>(909) 395-2601</u>		
SOURCE OF SUPPLY					
Water from:  [ ] State Water Projec [ ] Colorado River [ ] Local Supplementa [ X ] Recycled Water [ ] Other, explain	el Source:			,	
METHOD OF RECHARGE	77 73	Phonic Ataman	All begins included in the	s roobarno plan	
IXI PERCOLATION		basin waine	All basins included in the	e recitatge plan	
[X] PERCOLATION		Location			
		Well Number			
[ ] INJECTION					
	Loca	tion (attach map)	See map for recycle water recharge basins		
		Facility Name			
[ ] EXCHANGE	Sh	are of Safe Yield	0		
		Carry Over Right			
		Water in Storage	0		
	Pumpi	ng Capacity (cfs)	0		
WATER QUALITY AND W What is the existing water of affected?	ATER LEV	ELS what are the exist	ting water levels in the are	as that are likely to be	
Nater quality and water	levels will	not be affected	since we are not increas	ing the amount	
of recharge. We are regu	uesting a s	torage account	for recharge that is curre	ently taking place	
The City is entitled to ap 3,000 AF per year of rec	<u>proximatel</u> vole recha	y 21% of the tot roe water from t	<u>ai recnarged by iEUA ar</u> he City of Fontana.	in to britingse up to	
A PROPERTY OF THE PROPERTY OF THE	1212 160116				

#### MATERIAL PHYSICAL INJURY

Is the Applicant aware of any potential Material Physical Injury to a party to the Judgment or the Basin that may be caused by the action covered by the application? Yes  $[\ \ ]$  No  $[\ \ \ \ \ \ ]$ 

If yes, what are the proposed mitigation measures, if any, that might reasonably be imposed to ensure that the action does not result in Material Physical Injury to a party to the Judgment or the Basin?					
ADDITIONAL INFORMATION ATTACHED Yes [X] No [ ]					
Applicant Scott Burton					
TO BE COMPLETED BY WATERMASTER:					
DATE OF APPROVAL FROM NON-AGRICULTURAL POOL:					
DATE OF APPROVAL FROM AGRICULTURAL POOL:					
DATE OF APPROVAL FROM APPROPRIATIVE POOL:					
HEARING DATE, IF ANY:					
DATE OF ADVISORY COMMITTEE APPROVAL:					
DATE OF BOARD APPROVAL: Agreement #					



THIS PAGE
HAS
INTENTIONALLY
BEEN LEFT
BLANK
FOR PAGINATION

# NOTICE

OF

# **APPLICATION(S)**

RECEIVED FOR

## LOCAL STORAGE AGREEMENT

Date of Notice:

April 7, 2017

This notice is to advise interested persons that the attached application(s) will come before the Watermaster Board on May 25, 2017

# NOTICE OF APPLICATION FOR A LOCAL STORAGE AGREEMENT

Notification Dated: April 7, 2017

A party to the Judgment has submitted a proposed Application for a Local Storage Agreement for Watermaster approval. Unless contrary evidence is presented to Watermaster that overcomes the rebuttable presumption provided in Section 5.2(b)(v) of the Peace Agreement, Watermaster must find that there is "no material physical injury" and approve the storage agreement. Watermaster staff is not aware of any evidence to suggest that this storage agreement would cause material physical injury and hereby provides this notice to advise interested persons that this storage agreement will come before the Watermaster Board on May 25, 2017. The attached staff report will be included in the meeting package at the time the storage agreement begins the Watermaster process (comes before Watermaster).

#### APPLICATION FOR LOCAL STORAGE AGREEMENT

APPLICA	V I						
City of On	tario			April 7, 20	17		
Name of Party		Date Requested		Date Approved			
1425 Sou	th Bon View Av	enue		8,569.789	Acre-feet	Acre-	feet
Street Add	ress			Amount Re	<del></del>	Amount Approved	
Ontario		CA	91761				
City		State	Zip Code				
Telephone	: <u>(909) 395-269</u>	94		Facsimile:	(909) 395-2601	And the second s	
TYPE OF	WATER TO BE	PLACED I	N STORAGE				
Exces	ss Carry Over	X Lo	cal Supplemental o	or Imported	Both		
PURPOSE	OF STORAGE	- Check a	ll that may apply				
	Stabilize or re	duce future	water costs/asses	sments.			
1	Facilitate utiliz	ation of oth	ner available sourc	es of supply.			
	•		under certain well				
			or a changed futur	e potential us	se.		
	Other, explain						
METHOD.	AND LOCATION	N OF PLAC	CEMENT IN STOR	AGE - Chec	k and attach all t	hat mav apply	
[√]	Recharge (For	rm 2) Rech	narged per the May 6, 2			Recycled Water, approved on	REPORT N
Ĭ	Transfer of Rig	ght to Wate	−17, 2002 er in Storage (Form				
	Transfer from	another pa	rty to the Judgmer	it (Form 5)			
METHOD A	AND LOCATION	N OF REC	APTURE FROM S	TORAGE - C	heck and attach	all that may apply	
	Pump from my	/ wells (For	m 4)				
1			to the Judgment	(Form 3)			
WATER C	UALITY AND V	WATER LE	VELS				
What is th affected?	e existing water	quality and	d what are the exis	ting water lev	els in the areas th	nat are likely to be	
	existing water qua	ality and wate	er levels throughout	the basin are s	shown in the latest S	tate of the Basin Report.	
***************************************	· · · · · · · · · · · · · · · · · · ·		already included in the			····	
MATERIA	L PHYSICAL IN	LIIIRY					_
			al Material Physica d by the application			ent or the Basin that	
			ion measures, if ar rsical Injury to a pa			posed to ensure that the n?	
							_
							-

ADDITIONAL INFORMATION ATTACHED	Yes No 🔀
Applicant	
TO BE COMPLETED BY WATERMASTER:	
DATE OF APPROVAL FROM NON-AGRICULTU	RAL POOL:
DATE OF APPROVAL FROM AGRICULTURAL F	POOL:
DATE OF APPROVAL FROM APPROPRIATIVE	POOL:
HEARING DATE, IF ANY:	_
DATE OF ADVISORY COMMITTEE APPROVAL:	
DATE OF BOARD APPROVAL:	Agreement #



#### APPLICATION FOR RECHARGE

API	PLI	CA	N	Т
-----	-----	----	---	---

<u>IEUA for Regional Sewage Service Contractors</u> Name of Party	April 25, 2002 Date Requested Date Approved		
9400 Cherry Ave., Fontana CA92335; mail P.O. BookStreet AddressRancho CucamongaCA91729CityStateZip Co	Amount Requested Amount Approved Based on basin specific Annually, coterminous criteria with Peace Agreement		
Telephone: _(909)357-0241	Facsimile: (909)357-3884		
SOURCE OF SUPPLY			
[XX] Recycled Water  [ ] Other, explain			
METHOD OF RECHARGE			
[XX] PERCOLATION B:	Basins identified in Watermaster Recharge Master sin Name Plan		
po.,	Location See Recharge Master Plan dated August 2001		
[ ] INJECTION We	Il Number		
	ach map)		
[ ] EXCHANGE	ility Name		
Share of	Safe Yield		
Carry	Over Right		
Water i	n Storage		
Pumping Cap	acity (cfs)		
WATER QUALITY AND WATER LEVELS			
What is the existing water quality and what are the existing water levels in the areas that are likely to be affected?			
Information on file with Watermaster. Additional in	formation will be collected as part of ongoing monitoring		

#### MATERIAL PHYSICAL INJURY

s the Applicant aware of any potential Material Physical Injury to a party to the Judgment or the Basin that nay be caused by the action covered by the application? Yes [ ] No [XX]**										
If yes, what are the proposed mitigation measures, if any, action does not result in Material Physical Injury to a party	that might reasonably be imposed to ensure that the to the Judgment or the Basin?									
Anticipate any TDS added from recycled water will be off	set by quality of stormwater recharged and other									
OBMP activities currently being implemented.										
ADDITIONAL INFORMATION ATTACHED	es [XX] No [ ] *Draft PEIR on file with IEUA and Watermaster :									
TO BE COMPLETED BY WATERMASTER:										
DATE OF APPROVAL FROM NON-AGRICULTURAL	POOL:									
DATE OF APPROVAL FROM AGRICULTURAL POO	DL:									
DATE OF APPROVAL FROM APPROPRIATIVE POO	DL:									
HEARING DATE, IF ANY:										
DATE OF ADVISORY COMMITTEE APPROVAL:										
DATE OF BOARD APPROVAL:	Agreement #_NA – Water recharged for Ontario, CCWD, Chino, Chino Hills, Montclair (MVWD), Fontana (Ontario), and Upland.									





#### APPLICATION FOR RECHARGE

## **ATTACHMENT 3**

#### **APPLICANT**

IEUA for Name of	Regional Sewage Servi Party	<u>ce Contractors</u>	April 25, 2002 Date Requested	Date Approved	
Street Ad			up to 30,000 Acre-feet Amount Requested Based on basin specific criteria Projected Rate of Recharge	Acre-feet Amount Approved Annually, coterminous with Peace Agreement Projected Duration of Recharge	
Telephor	ne: _(909)357-0241		Facsimile: (909)357-3884	4	
SOURCE	E OF SUPPLY				
Water from [ ] [ ] [ ] [ [XX] [ ]	om: State Water Project Colorado River Local Supplemental Recycled Water Other, explain				
МЕТНО	O OF RECHARGE		Decine identified in 10/etes	Procedure Dankoura Mandau	
[XX]	PERCOLATION	Basin Name		master Recharge Master	
		Location	on See Recharge Master Plan dated August 2001		
ſĬ	INJECTION	Well Number	r		
[ ]	EXCHANGE	Facility Name		***************************************	
		Carry Over Righ	t		
		Water in Storage			
			)		
WATER	QUALITY AND WATER				
What is		ty and what are the existing v	water levels in the areas that	are likely to be	
Informa	ation on file with Waterm	aster. Additional information	will be collected as part of c	ongoing monitoring	

activities.

#### **MATERIAL PHYSICAL INJURY**

the Applicant aware of any potential Material Physical Injury to a party to the Judgment or the Basin that ay be caused by the action covered by the application? Yes [ ] No [XX]**									
If yes, what are the proposed mitigation measures, if an action does not result in Material Physical Injury to a par	ty to the Judgment or the Basin?								
Anticipate any TDS added from recycled water will be	offset by quality of stormwater recharged and other								
OBMP activities currently being implemented.									
ADDITIONAL INFORMATION ATTACHED  Pullably Applicant	Yes [XX] No [ ]  **Draft PEIR on file with IEUA and Watermaster  :								
TO BE COMPLETED BY WATERMASTER:									
DATE OF APPROVAL FROM NON-AGRICULTUR	AL POOL:								
DATE OF APPROVAL FROM AGRICULTURAL PO	DOL:								
DATE OF APPROVAL FROM APPROPRIATIVE P	OOL:								
HEARING DATE, IF ANY:	1								
DATE OF ADVISORY COMMITTEE APPROVAL:									
DATE OF BOARD APPROVAL:	Agreement #_NA – Water recharged for Ontario, CCWD, Chino, Chino Hills, Montclair (MVWD), Fontana (Ontario), and Upland.								

## IV. INFORMATION

1. Cash Disbursements for March 2017

	Туре	Date	Num	Name	Memo	Account	Paid Amount
	Bill Pmt -Check	03/02/2017	ACH 030217	PUBLIC EMPLOYEES' RETIREMENT SYSTEM	Payor #3493	1012 · Bank of America Gen'l Ckg	
	General Journal	02/25/2017	02/25/2017	PUBLIC EMPLOYEES' RETIREMENT SYSTEM	CalPERS Retirement for 02/12/17-02/25/17	2000 · Accounts Payable	6,468.62
TOTA	L					-	6,468.62
	Bill Pmt -Check	03/03/2017	ACH 030317	PUBLIC EMPLOYEES' RETIREMENT SYSTEM	Payor #3493	4042 Bank of America Carll Cha	
	Bill	02/01/2017	1394905143	FODEIG EMPLOTEES RETIREMENT STSTEM	Annual Unfunded Accrued Liability	1012 · Bank of America Gen'l Ckg 60180 · Employers PERS Expense	3,590.95
TOTA		02/01/2017	100-1000 1-10		Allitidal Official Accided Elability	ou 100 · Employers FERG Expense	3,590.95
	Bill Pmt -Check	03/06/2017	19971	WILDERMUTH ENVIRONMENTAL INC		1012 · Bank of America Gen'l Ckg	
	Bill	01/31/2017	2017000		2017000	6906.31 · OBMP-Pool, Adv. Board Mtgs	8,666.42
	Bill	01/31/2017	2017001		2017001	6906.32 · OBMP-Other General Meetings	18,717.65
	Bill	01/31/2017	2017002		2017002	6906.74 · OBMP-Mat'l Phy. Injury Requests	3,703.10
	Bill	01/31/2017	2017003		2017003	6906.71 · OBMP-Data ReqCBWM Staff	1,749.33
	Bill	01/31/2017	2017004		2017004	6906.71 · OBMP-Data ReqCBWM Staff	6,668.26
	Bill	01/31/2017	2017005		2017005	6906.72 · OBMP-Data ReqNon CBWM Staff	237.00
	Bill	01/31/2017	2017006		2017006	6906.23 · SGMA Reporting Requirements	6,354.50
	Bill	01/31/2017	2017007		2017007	6906 · OBMP Engineering Services	2,752.75
Р1	Bill	01/31/2017	2017008		2017008	6906.1 · OBMP-Watermaster Model Update	60,906.70
	Bill	01/31/2017	2017009		2017009	6906.24 · Compliance-SB88 and SWRCB	402.15
G	Bill	01/31/2017	2017010		2017010	6906.81 · Prepare 38th/39th Annual Rpts	5,557.10
	Bill	01/31/2017	2017011		2017011	6906.21 · State of the Basin Report	6,502.65
	Bill	01/31/2017	2017012		2017012	7103.3 · Grdwtr Qual-Engineering	6,830.56
	Bill	01/31/2017	2017013		2017013	7104.3 · Grdwtr Level-Engineering	12,921.98
	Bill	01/31/2017	2017014		Neva Ridge	7107.3 · Grd Level-SAR Imagery	17,000.00
	Bill	01/31/2017	2017015		2017015	7107.2 · Grd Level-Engineering	4,088.16
					Parsons Brinckerhoff, Inc.	7107.6 · Grd Level-Contract Svcs	10,868.05
	Bill	01/31/2017	2017016		2017016	7108.3 · Hydraulic Control-Engineering	690.37
	Bill	01/31/2017	2017017		2017017	7108.3 · Hydraulic Control-Engineering	1,331.24
	Bill	01/31/2017	2017018		2017018	7108.3 · Hydraulic Control-Engineering	201.70
	Bill	01/31/2017	2017019		2017019	7108.31 · Hydraulic Control - PBHSP	32,900.56
	Bill	01/31/2017	2017020		2017020	7202.2 · Engineering Svc	10,490.21
	Bill	01/31/2017	2017021		2017021	7402 · PE4-Engineering	6,198.80
	Bill	01/31/2017	2017022		2017022	7402.10 · PE4 - Northwest MZ1 Area Proj.	13,437.07
	Bill	01/31/2017	2017023		2017023	7502 · PE6&7-Engineering	468.80
	Bill	01/31/2017	2017024		2017024	7602 · PE8&9-Engineering	2,189.75
	Bill	01/31/2017	2017025		100% CBWM	7108.31 · Hydraulic Control - PBHSP	16,180.77
TOTAI	_					•	258,015.63
							200,010.00
	Bill Pmt -Check	03/06/2017	19972	APPLIED COMPUTER TECHNOLOGIES	2785	1012 · Bank of America Gen'l Ckg	

	Туре	Date	Num	Name	Memo	Account	Paid Amount
	Bill	02/28/2017	2785		Database Consulting - February 2017	6052.2 · Applied Computer Technol	3,628.40
TOTAI	L						3,628.40
	Bill Pmt -Check	03/06/2017	19973	FRONTIER COMMUNICATIONS	909-484-3890-050914-5	4040 Parth of Associate Confliction	
	Bill	02/21/2017	90948438900509145	PRONTER COMMUNICATIONS	Office fax/main services	1012 · Bank of America Gen'l Ckg	107.01
TOTAI		OZIZ IIZO II	000-0-000000001-0		Office faxifiant services	6022 · Telephone	137.94
	_						137.94
	Bill Pmt -Check	03/06/2017	19974	GREAT AMERICA LEASING CORP.		1012 · Bank of America Gen'l Ckg	
	Bill	01/31/2017	20173290		Invoice for January 2017	6043.1 · Ricoh Lease Fee	2,553.68
					Documentation fee	6043.1 · Ricoh Lease Fee	109.50
					Transitional billing 12/21/16-1/09/17	6043.1 · Ricoh Lease Fee	1,702.45
	Bill	02/28/2017	20173290		Invoice for February 2017	6043.1 · Ricoh Lease Fee	2,553.68
TOTAL	-						6,919.31
	Bill Pmt -Check	03/06/2017	40075	JOHN J. SCHATZ			
	Bill	03/06/2017	19975	JOHN J. SCHATZ	Appropriative Pool Legal Services	1012 · Bank of America Gen'l Ckg	
	DIII	02/20/2017			October 2016	8367 · Legal Service	5,786.00
					November 2016 December 2016	8367 · Legal Service	4,184.00
<b>P</b> 1					January 2017	8367 · Legal Service 8367 · Legal Service	2,594.00
T <del>O</del> ₹AI	_				January 2017	oso7 · Legal Service	4,300.00 16,864.00
б							, -,
	Bill Pmt -Check	03/06/2017	19976	LEGAL SHIELD	0111802	1012 · Bank of America Gen'l Ckg	
	Bill	02/21/2017	0111802		Employee deductions - February 2017	60194 · Other Employee Insurance	79.70
TOTAL	-						79.70
	Bill Pmt -Check	03/06/2017	19977	LEVEL 3 COMMUNICATIONS	52070450	1012 · Bank of America Gen'l Ckg	
	Bill	02/22/2017	52010450		2/17/17-3/16/17	6053 · Internet Expense	1,044.83
TOTAL	-						1,044.83
	Bill Pmt -Check	03/06/2017	19978	LOEB & LOEB LLP	Non-Ag Pool Legal Services	1012 · Bank of America Gen'l Ckg	
	Bill	02/28/2017	1701696	LOLD & LOLD LLI	December 2016	8567 · Non-Ag Legal Service	2,239.25
	Bill	02/28/2017	1705168		January 2017	8567 · Non-Ag Legal Service	2,675.25
TOTAL	_				bandary 2017	COOT HOIT NG LOGAL COLVIDE	4,914.50
							4,914.00
	Bill Pmt -Check	03/06/2017	19979	PUBLIC EMPLOYEES' RETIREMENT SYSTEM	Payor #3493	1012 · Bank of America Gen'l Ckg	
	Bill	03/01/2017	1394905143		Annual Unfunded Accrued Liability	60180 · Employers PERS Expense	3,590.95
TOTAL	-						3,590.95
	Bill Pmt -Check	03/06/2017	19980	RR FRANCHISING, INC.	35853	1012 · Bank of America Gen'l Ckg	
	Bill	03/01/2017	35853		Monthly service - March 2017	6024 · Building Repair & Maintenance	740.00

Policy   Concession   Concess		Туре	Date	Num	Name	Memo	Account	Paid Amount
Bill Pint-Check   1000/2017   1982   1983   1985	TOTAL	-						740.00
Bill Pint-Check   2000/2017   1982   STAPLES BUSINESS ADVANTAGE   1970/1-16   1012 - Bank of America Gent Ckg   117 / 16 / 17 / 17 / 17 / 17 / 17 / 17		Rill Pmt -Chack	03/06/2017	10081	STANDADD INSLIDANCE CO	Policy # 00 640200 0000	4042 Book of America Carll Clar	
Bill Pint Check   0306/2017   1988   STATE COMPENSATION INSURANCE FUND   1979/07-16   1012 - Bank of America Gen'l Ckg   117.49   117.40					STANDARD INSURANCE CO.	-	<u>-</u>	725.05
Bill Pint -Check   Bill Pint -	TOTAL		02,21,201,	000,0200000		1 only if of 040200-0000	COTOT Life & Disability Deficition	
Bill   PMT - Check   Dill   PMT - Check   Dill   DMT - Check   DMT - C								720.00
Bill Pmt -Check   Bill Pmt -		Bill Pmt -Check	03/06/2017	19982	STAPLES BUSINESS ADVANTAGE	8043231874	1012 · Bank of America Gen'l Ckg	
Bill Pmt - Check   Dill Pmt - Check   Dill Pmt - Check   Bill Pmt -		Bill	02/18/2017	8043231874		Miscellaneous office supplies	6031.7 · Other Office Supplies	117.46
Bill   PMT - Check   D3/08/2017   1986   VERIZON WIRELESS   9780282519   1012 - Bank of America Gen'l Ckg   100.12   1	TOTAL	-						117.46
Bill   PMT - Check   D3/08/2017   1986   VERIZON WIRELESS   9780282519   1012 - Bank of America Gen'l Ckg   100.12   1								
Bill Pmt -Check   D306/2017   1984   VERIZON WIRELESS   9780282519   1012 - Bank of America Gen'l Ckg   100.12   100.1			03/06/2017	19983	STATE COMPENSATION INSURANCE FUND	1970970-16	1012 · Bank of America Gen'l Ckg	
Bill Pmt - Check   03/06/2017   19984   VERIZON WIRELESS   9780282519   1012 - Bank of America Gen'l Ckg   703.7 - Growth Qual-Computer Svo   100.12   703.8 - Growth Qual-Computer Svo   100.12   7			03/01/2017	1970970-16		Premium for 2/26/17-3/26/17	60183 · Worker's Comp Insurance	910.00
Sill	TOTAL	-						910.00
Sill		Dill Doct Ob and	20/20/20/2	40004				
Bill Pmt -Check   D3/06/2017   19986   VISION SERVICE PLAN   D0-1789-0001   D12 - Bank of America Gen'l Ckg   Plank   D3/06/2017   19986   VISION SERVICE   D3/06/2017   D3/					VERIZON WIRELESS			100.10
Part	TOTAL		02/21/2017	9780282519		Acct #642073270-00001	7103.7 · Grawtr Qual-Computer Svc	No. 1 mills do not a sunday to the second
Second   Part   Part	IOIAL	-						100.12
Second   Part   Part	. 0	Bill Pmt -Check	03/06/2017	19985	VISION SERVICE PLAN	00-101789-0001	1012 · Bank of America Gen'l Ckg	
Bill Pmt - Check   03/08/2017   19986   YUKON DISPOSAL SERVICE   08-K2 213849   1012 · Bank of America Gen'l Ckg   March 2017   6024 · Building Repair & Maintenance   111.57	_	Bill					·	85.60
Bill Pmt - Check   03/08/2017   19987   BOWCOCK, ROBERT   Board Member Compensation   1012 · Bank of America Gen'l Ckg   125.00	TOTAL	_						
Bill Pmt - Check   03/08/2017   19987   BOWCOCK, ROBERT   Board Member Compensation   1012 · Bank of America Gen'l Ckg   125.00								
Bill Pmt - Check   Dill   Di		Bill Pmt -Check	03/06/2017	19986	YUKON DISPOSAL SERVICE	08-K2 213849	1012 · Bank of America Gen'l Ckg	
Bill Pmt - Check   Bill   Dut - Check   Bill   Dut - Check   Dut - Check   Dut - Check   Bill   Dut - Check   Du		Bill	03/02/2017	08-k2 213849		March 2017	6024 · Building Repair & Maintenance	111.57
Bill   D2/23/2017   D3/08/2017   D3/08/201	TOTAL	-						111.57
Bill   D2/23/2017   D3/08/2017   D3/08/201								
Bill Pmt - Check   03/08/2017   19988   CURATALO, JAMES   Board Member Compensation   1012 · Bank of America Gen'l Ckg					BOWCOCK, ROBERT	•	_	
Bill Pmt -Check   03/08/2017   19988   CURATALO, JAMES   Board Member Compensation   1012 · Bank of America Gen'l Ckg	TOT 1		02/23/2017	2/23 Board Meeting		2/23/17 Board Meeting	6311 · Board Member Compensation	
Bill   02/03/2017   2/03 Planning Mtg   2/03/17 Board Retreat Planning Meeting   6311 · Board Member Compensation   125.00	TOTAL	-						125.00
Bill   02/03/2017   2/03 Planning Mtg   2/03/17 Board Retreat Planning Meeting   6311 · Board Member Compensation   125.00		Bill Pmf -Check	03/08/2017	19988	CURATALO JAMES	Board Member Compensation	1012 - Bank of America Gen'l Ckg	
Bill   02/09/2017   2/09 Appro Pool Mtg   2/09/17 Appropriative Pool Meeting   6311 · Board Member Compensation   125.00					OOKATALO, SAMLO	•	<del>-</del>	125 00
Bill   02/21/2017   2/21   Board Agenda   2/21/17   Board Agenda   Preview Meeting   6311   Board Member Compensation   125.00							•	
Bill   02/23/2017   2/23   Board Mtg   2/23/17   Board Meeting   6311 · Board Member Compensation   125.00     TOTAL		Bill		• • • •		** *	·	
Bill Pmt -Check         03/08/2017         19989         DE BOOM, NATHAN         Ag Pool Member Compensation         1012 · Bank of America Gen'l Ckg           Bill         02/09/2017         2/09 Special Ag Mtg         2/09/17 Special Ag Pool Meeting         8411 · Compensation         25.00		Bill	02/23/2017	2/23 Board Mtg		2/23/17 Board Meeting	·	125.00
Bill 02/09/2017 2/09 Special Ag Mtg 2/09/17 Special Ag Pool Meeting 8411 · Compensation 25.00	TOTAL	-						500.00
Bill 02/09/2017 2/09 Special Ag Mtg 2/09/17 Special Ag Pool Meeting 8411 · Compensation 25.00								
					DE BOOM, NATHAN		1012 · Bank of America Gen'l Ckg	
2/09/17 Special Ag Pool Meeting 8470 · Ag Meeting Attend -Special 100.00		Bill	02/09/2017	2/09 Special Ag Mtg			·	
						2/09/17 Special Ag Pool Meeting	8470 · Ag Meeting Attend -Special	100.00

	Type	Date	Num	Name	Memo	Account	Paid Amount
	Bill	02/09/2017	2/09 Ag Pool Mtg		2/09/17 Ag Pool Meeting	8411 · Compensation	25.00
					2/09/17 Ag Pool Meeting	8470 · Ag Meeting Attend -Special	100.00
TOTA	L						250.00
	Bill Pmt -Check	03/08/2017	19990	DI PRIMIO, ROBERT	Board Member Compensation	1012 ⋅ Bank of America Gen'l Ckg	
	Bill	02/21/2017	2/21 Board Agenda		2/21/17 Board Agenda Preview Meeting	6311 · Board Member Compensation	125.00
	Bill	02/23/2017	2/23 Board Meeting		2/23/17 Board Meeting	6311 · Board Member Compensation	125.00
TOTA	L					·	250.00
	Bill Pmt -Check	03/08/2017	19991	ELIE, STEVEN	Board Member Compensation	1012 ⋅ Bank of America Gen'l Ckg	
	Bill	02/23/2017	2/23 Board Meeting	•	12/23/17 Board Meeting	6311 · Board Member Compensation	125.00
TOTA	L		_		<b>G</b>		125.00
	Bill Pmt -Check	03/08/2017	19992	FILIPPI, GINO	Board Member Compensation	1012 · Bank of America Gen'l Ckg	
	Bill	02/23/2017	2/23 Board Meeting	· · · · · · · · · · · · · · · · · · ·	2/23/17 Board Meeting	6311 · Board Member Compensation	125.00
TOTA	L		J				125.00
	Bill Pmt -Check	03/08/2017	19993	HUITSING, JOHN	Ag Pool Member Compensation	1012 · Bank of America Gen'l Ckg	
ب	Bill	02/09/2017	2/09 Ag Pool Mtg		2/09/17 Ag Pool Meeting	8411 · Compensation	25.00
그			J		2/09/17 Ag Pool Meeting	8470 · Ag Meeting Attend -Special	100.00
TOTA	L					one ng meung/mena epena/	125.00
	Bill Pmt -Check	03/08/2017	19994	PIERSON, JEFFREY	Ag Pool Member Compensation	1012 ⋅ Bank of America Gen'l Ckg	
	Bill	02/09/2017	02/09 Special Ag Mtg		2/09/17 Special Ag Pool Meeting	8411 · Compensation	25.00
					2/09/17 Special Ag Pool Meeting	8470 · Ag Meeting Attend -Special	100.00
	Bill	02/09/2017	2/09 Ag Pool Meeting		2/09/17 Ag Pool Meeting	8411 · Compensation	25.00
					2/09/17 Ag Pool Meeting	8470 · Ag Meeting Attend -Special	100.00
	Bill	02/16/2017	2/16 Advisory Comm		2/16/17 Advisory Committee Meeting	8411 · Compensation	25.00
			•		2/16/17 Advisory Committee Meeting	8470 · Ag Meeting Attend -Special	100.00
TOTA	L				,		375.00
	Bill Pmt -Check	03/08/2017	19995	PREMIERE GLOBAL SERVICES	23083244	1012 ⋅ Bank of America Gen'l Ckg	
	Bill	02/28/2017	23083244		SAR Matters call on 2/03	6909.1 · OBMP Meetings	7.44
					Non-Ag Pool meeting call on 2/09	8512 · Meeting Expense	25.87
					RIPCom call on 2/16	7204 · Comp Recharge-Supplies	6.06
					RIPCom call on 2/23	7204 · Comp Recharge-Supplies	6.08
					RIPCom call on 2/23	7204 · Comp Recharge-Supplies	6.07
					Fee - General	6022 · Telephone	49.00
					Fee - Confidential	6022 · Telephone	49.00
					WM coordination call on 1/30	6909.1 · OBMP Meetings	16.42

	Туре	Date	Num	Name	Memo	Account	Paid Amount
					PBHSP call on 2/06	6909.1 · OBMP Meetings	29.56
					WM coordination call on 2/06	6909.1 · OBMP Meetings	6.07
					Pool mtgs check call on 2/08	8312 · Meeting Expenses	2.02
					Pool mtgs check call on 2/08	8412 · Meeting Expenses	2.02
					Pool mtgs check call on 2/08	8512 · Meeting Expense	2.01
					Pool mtgs check call on 2/08	8312 · Meeting Expenses	3.55
					Pool mtgs check call on 2/08	8412 · Meeting Expenses	3.55
					Pool mtgs check call on 2/08	8512 · Meeting Expense	3.53
					Storage call on 2/13	7604 · PE8&9-Supplies	9.24
					WM coordination call on 2/13	6909.1 · OBMP Meetings	6.05
					Storage call on 2/14	7604 · PE8&9-Supplies	10.13
					WM coordination call on 2/20	6909.1 · OBMP Meetings	6.07
					Board agenda preview call on 2/21	6312 · Meeting Expenses	9.03
					Service Fee	6022 · Telephone	5.70
TOTAL							264.47
	Bill Pmt -Check	03/08/2017	19996	RBM LOCK & KEY	000081	1012 ⋅ Bank of America Gen'l Ckg	
	Bill	02/22/2017	000081		Purchase locks for well access	7104.6 · Grdwtr Level-Supplies	287.18
T <b>OT</b> AL							287.18
_							
9	Bill Pmt -Check	03/08/2017	19997	READY REFRESH BY NESTLE	0023230253	1012 ⋅ Bank of America Gen'l Ckg	
	Bill	02/28/2017	0023230253		Office Water Bottle - February 2017	6031.7 · Other Office Supplies	53.86
TOTAL							53.86
	Bill Pmt -Check	02/02/0047	40000	UNION TO			
	Bill	03/08/2017	19998	UNION 76	7076-2245-3035-5049	1012 · Bank of America Gen'l Ckg	
	DIII	02/28/2017	7076224530355049		February 2017	6175 · Vehicle Fuel	130.42
TOTAL							130.42
	Bill Pmt -Check	03/08/2017	19999	VANDEN HEUVEL, GEOFFREY	Board Member Compensation	1012 · Bank of America Gen'l Ckg	
	Bill	02/09/2017	2/09 Ag Pool Mtg		2/09/17 Ag Pool Meeting	6311 · Board Member Compensation	125.00
	Bill	02/23/2017	2/23 Board Mtg		2/23/17 Board Meeting	6311 · Board Member Compensation	125.00
TOTAL							250.00
	Bill Pmt -Check	03/08/2017	20000	BROWNSTEIN HYATT FARBER SCHRECK		1012 · Bank of America Gen'l Ckg	
	Bill	01/31/2017	669412		669412	6907.44 · SGMA Compliance	2,710.50
	Bill	01/31/2017	669413		669413	6907.42 · Safe Yield Recalculation	1,220.50
					Expenses	6907.42 · Safe Yield Recalculation	150.00
	Bill	01/31/2017	669414		669414	6907.40 · Storage Agreements	23,224.50
		5 5 25 17			Expenses	6907.40 · Storage Agreements	25,224.50 35.05
	Bill	01/31/2017	669415		669415		540.00
	<b>5</b>	01/01/2017	000410		009413	6907.39 · Recharge Master Plan	540.00

	Туре	Date	Num	Name	Memo	Account	Paid Amount
	Bill	01/31/2017	669416		669416	6072 · BHFS Legal - Annotated Judgment	2,704.50
	Bill	01/31/2017	669417		669417	8575 · BHFS Legal - Non-Ag Pool	2,252.50
	Bill	01/31/2017	669418		669418	8475 · BHFS Legal - Agricultural Pool	2,252.50
	Bill	01/31/2017	669419		669419	8375 · BHFS Legal - Appropriative Pool	2,252.50
	Bill	01/31/2017	669420		669420	6375 · BHFS Legal - Board Meeting	10,116.00
					Expenses	6375 · BHFS Legal - Board Meeting	225.00
					Expenses	6375 · BHFS Legal - Board Meeting	35.05
	Bill	01/31/2017	669421		669421	6275 · BHFS Legal - Advisory Committee	1,402.50
					Expenses	6275 · BHFS Legal - Advisory Committee	35.05
	Bill	01/31/2017	669422		669422	6907.36 · Santa Ana River Habitat	3,214.00
	Bill	01/31/2017	669423		669423	6907.34 · Santa Ana River Water Rights	115.00
	Bill	01/31/2017	669424		Alvarez-CalPERS	6073 · BHFS Legal - Personnel Matters	1,958.50
	Bill	01/31/2017	669425		669425	6078 · BHFS Legal - Miscellaneous	10,981.50
					Expenses	8375 · BHFS Legal - Appropriative Pool	11.68
					Expenses	8475 · BHFS Legal - Agricultural Pool	11.68
					Expenses	8575 · BHFS Legal - Non-Ag Pool	11.69
					669425	6907.36 · Santa Ana River Habitat	2,295.00
TOTA	L						67,755.20
7							,
12	General Journal	03/11/2017	03/11/2017	Payroll and Taxes for 02/26/17-03/11/17	Payroll and Taxes for 02/26/17-03/11/17	1012 ⋅ Bank of America Gen'l Ckg	
0					Direct Deposits for 02/26/17-03/11/17	1012 · Bank of America Gen'l Ckg	26,491.15
					Payroll Taxes for 02/26/17-03/11/17	1012 Bank of America Gen'l Ckg	9,138.66
				ICMA-RC	457(f) Employee Deductions for 02/26/17-03/11/1	•	4,399.88
				ICMA-RC	401(a) Employee Deductions for 02/26/17-03/11/	*	1,235.97
TOTA	L						41,265.66
							11,200.00
	Bill Pmt -Check	03/15/2017	20001	ACWA JOINT POWERS INSURANCE AUTHORI	IT 0457748	1012 · Bank of America Gen'l Ckg	
	Bill	03/09/2017	049797		Prepayment - April 2017	1409 · Prepaid Life, BAD&D & LTD	138.38
					March 2017	60191 · Life & Disab.Ins Benefits	141.14
TOTA	L				Maion 2011	COTOT ENGLA BIOLES.ING BOHOMO	279.52
							219.52
	Bill Pmt -Check	03/15/2017	20002	CLEAN TECH SERVICES	7512	1012 · Bank of America Gen'l Ckg	
	Bill	03/06/2017	7512	SELAN TEST SERVISES	Window cleaning, hard water spot removal	6024 · Building Repair & Maintenance	370.00
TOTA		00/00/2017	1012		williadw diealling, hard water spot femoval	0024 Building Nepall & Maintenance	
1017	_						370.00
	Bill Pmt -Check	03/15/2017	20003	COMPUTER NETWORK	102106	1012 - Bank of America Con!! Ck-	
	Bill	03/08/2017	102196	COIMIT O LEK INE LYNOKK	102196	1012 · Bank of America Gen'l Ckg	05.00
TOTA		33/33/2017	102 130		Computer fan replacement - Nakano	6055 · Computer Hardware	35.00
TOTA	_						35.00
	Bill Pmt -Check	03/45/2047	20004	COREL OCIC INFORMATION COLUTIONS	04704075	4040 Barris of Arrest   2 1/ 2/	
	Ditt First *OHECK	03/15/2017	20004	CORELOGIC INFORMATION SOLUTIONS	81781875	1012 · Bank of America Gen'l Ckg	

	Туре	Date	Num	Name Name	Memo	Account	Paid Amount
	Bill	02/28/2017	81781875		81781875	7103.7 · Grdwtr Qual-Computer Svc	62.50
					81781875	7101.4 · Prod Monitor-Computer	62.50
TOTA	L						125.00
	Bill Pmt -Check	03/15/2017	20005	DE HAAN, HENRY	Ag Pool Member Compensation	1012 ⋅ Bank of America Gen'l Ckg	
	Bill	02/09/2017	2/09 Special Ag Mtg		2/09/17 Special Ag Pool Meeting	8411 · Compensation	25.00
					2/09/17 Special Ag Pool Meeting	8470 · Ag Meeting Attend -Special	100.00
	Bill	02/09/2017	2/09 Ag Pool Mtg		2/09/17 Ag Pool Meeting	8411 · Compensation	25.00
					2/09/17 Ag Pool Meeting	8470 · Ag Meeting Attend -Special	100.00
TOTA	L						250.00
	Bill Pmt -Check	03/15/2017	20006	EGOSCUE LAW GROUP	11531	1012 · Bank of America Gen'l Ckg	
	Bill	02/28/2017	11531		Ag Pool Legal Services - February 2017	8467 · Ag Legal & Technical Services	29,750.00
TOTA	L				, ig 1 331 23gai 33111333 1 331441	o to the program of t	29,750.00
							23,730.00
	Bill Pmt -Check	03/15/2017	20007	FIRST LEGAL NETWORK LLC	40008576	1012 · Bank of America Gen'i Ckg	
	Bill	02/28/2017	40008576		Filings on 2/17/17 and 2/23/17, pickup 2/17/17	6061.5 · Court Filing Services	328.54
TOTAL	L						328.54
Р1							
12	Bill Pmt -Check	03/15/2017	20008	INLAND EMPIRE UTILITIES AGENCY	90019721	1012 · Bank of America Gen'l Ckg	
_	Bill	03/15/2017	90019721		Groundwater Recharge O&M cost reimbursement	7206 · Comp Recharge-O&M	217,185.73
	Bill	03/15/2017	90019763		FY 2015/16 O&M Reconcilliation	7206 · Comp Recharge-O&M	-78,397.00
TOTAL	L						138,788.73
	Bill Pmt -Check	03/15/2017	20009	LOEB & LOEB LLP	1708659	1012 · Bank of America Gen'l Ckg	
	Bill	02/28/2017	1708659		Non-Ag Pool Legal Service - February 2017	8567 · Non-Ag Legal Service	7,764.75
TOTAI	L						7,764.75
	Bill Pmt -Check	03/15/2017	20010	MINDSHIFT	0240802	1012 · Bank of America Gen'l Ckg	
	Bill	03/01/2017	0240802		IT Managed Services	6052.4 · mindSHIFT-Managed Services	3,770.00
					Backup & Recovery	6052.5 · mindSHIFT-Data Backup/Storage	792.00
TOTAI	L						4,562.00
	Bill Pmt -Check	03/15/2017	20011	PAYCHEX	2017030200	1012 · Bank of America Gen'l Ckg	
	Bill	02/28/2017	2017030200		February 2017	6012 · Payroll Services	296.94
TOTAI	L						296.94
	Bill Pmt -Check	03/15/2017	20012	VERIZON WIRELESS	9781488571	1012 ⋅ Bank of America Gen'l Ckg	
	Bill	03/15/2017	9781488571	- IIIIIIIIIIIIIIIIIIIIIIIIIIIIIIIIIIII	Acct #470810953-00001	6022 · Telephone	336.88
TOTAI		55, 15/2011	2.01100071		, (25, 11-17 00 10000 0000 1	TOTAL	336.88
10171	-						330,00

	Туре	Date	Num	Name	Memo	Account	Paid Amount
	Bill Pmt -Check	03/16/2017	ACH 031617	PUBLIC EMPLOYEES' RETIREMENT SYSTEM	Pavor #3493	1012 · Bank of America Gen'l Ckg	
	General Journal	03/11/2017	03/11/2017	PUBLIC EMPLOYEES' RETIREMENT SYSTEM	CalPERS Retirement for 02/26/17-03/11/17	2000 · Accounts Payable	1,480.43
TOTA	L					,	1,480.43
	Bill Pmt -Check	03/21/2017	20013	CHAMPION SECURITY	2059	1012 · Bank of America Gen'l Ckg	
	Bill	03/21/2017	2059		CCTV exterior system, cameras, installation	1840 · Capital Assets	5,460.00
TOTA	L					•	5,460.00
	General Journal	03/25/2017	03/25/2017	Payroll and Taxes for 03/12/17-03/25/17	Payroll and Taxes for 03/12/17-03/25/17	1012 · Bank of America Gen'l Ckg	
					Direct Deposits for 03/12/17-03/25/17	1012 · Bank of America Gen'l Ckg	23,072.87
					Payroll Taxes for 03/12/17-03/25/17	1012 · Bank of America Gen'l Ckg	7,735.91
				ICMA-RC	457(f) Employee Deductions for 03/12/17-03/25/17	1012 · Bank of America Gen'l Ckg	3,434.17
				ICMA-RC	401(a) Employee Deductions for 03/12/17-03/25/17	· ·	1,235.97
TOTA	L			·		·	35,478.92
	Bill Pmt -Check	03/27/2017	20014	BANK OF AMERICA	XXXX-XXXX-XXXX-9341	1012 · Bank of America Gen'l Ckg	
70	Bill	02/28/2017	XXXX-XXXX-XXXX-9341		Software for project mgmt.	6054 · Computer Software	177.00
_					Miscellaneous office supplies	6031.7 · Other Office Supplies	365.08
22					PK meeting w/M. Zvirbulis	8312 · Meeting Expenses	29.79
. •					Lunch for staff/consultants Ag Pool Mtg prep	8412 · Meeting Expenses	70.00
					Lunch for Ag Pool Special Meeting 2/09/17	8412 · Meeting Expenses	147.85
					Flowers for staff member	6031.7 · Other Office Supplies	63.55
					Pictures of new Board members, Pool Chairs	6312 · Meeting Expenses	300.00
					Pies for staff meeting 2/23/187	6141.3 · Admin Meetings	29.47
					PK meeting w/IEUA staff	8312 · Meeting Expenses	76.19
					Renewal of Amazon Prime membership	6111 · Membership Dues	106.67
					Renewal of GRA Membership-PK	6111 · Membership Dues	125.00
					Purchase portable heater for office	6031.7 · Other Office Supplies	21.55
					Tint windows in executive office	6031.7 · Other Office Supplies	480.75
TOTA	L						1,992.90
	Bill Pmt -Check	03/27/2017	20015	CALPERS	1394905143	1012 · Bank of America Gen'l Ckg	
	Bill	03/15/2017	1394905143		1394905143	60182.1 · Medical Insurance	8,172.69
TOTA	L						8,172.69
	Bill Pmt -Check	03/27/2017	20016	CUCAMONGA VALLEY WATER DISTRICT	Lease due April 1, 2017	1012 - Bank of America Conflicte	
	Bill	03/16/2017	20010	COCAMONOA VALLET WATER DISTRICT	Lease due April 1, 2017 Lease due April 1, 2017	1012 · Bank of America Gen'l Ckg 1422 · Prepaid Rent	6 447 04
TOTAI		30/10/2017			Lease due April 1, 2011	1422 Fiehain Kelii	6,447.61
IOIA	_						6,447.61

# CHINO BASIN WATERMASTER Cash Disbursements For The Month of March 2017

	Туре	Date	Num	Name	Memo	Account	Paid Amount
	Bill Pmt -Check	03/27/2017	20017	FRONTIER COMMUNICATIONS	909-484-3890-050914-5	1012 · Bank of America Gen'l Ckg	
	Bill	03/16/2017	90948438900509145		Office fax, office lines	6022 · Telephone	142.96
TOTA	L					·	142,96
	Bill Pmt -Check	03/27/2017	20018	GREAT AMERICA LEASING CORP.	20338692	1012 · Bank of America Gen'l Ckg	
	Bill	03/21/2017	20338692		Invoice - March 2017	6043.1 · Ricoh Lease Fee	2,553.68
TOTA	L						2,553.68
	Bill Pmt -Check	03/27/2017	20019	INLAND EMPIRE UTILITIES AGENCY	90019770	1012 · Bank of America Gen'l Ckg	
	Bill	03/17/2017	90019770		Groundwater Recharge O&M cost-4th quarter	7206 · Comp Recharge-O&M	243,510.82
TOTA	L						243,510.82
	Bill Pmt -Check	03/27/2017	20020	LEGAL SHIELD	0111802	1012 · Bank of America Gen'l Ckg	
	Bill	03/22/2017	0111802		Employee deductions - March 2017	60194 · Other Employee Insurance	79.70
TOTA	L						79.70
	D''' D ( 6)						
	Bill Pmt -Check	03/27/2017	20021	PRINTING RESOURCES	64030	1012 · Bank of America Gen'l Ckg	
т <u><b>от</b></u> а		03/17/2017	64030		Nameplate - Kati Parker	6031.7 · Other Office Supplies	30.60
1 <u>01</u> A	L						30.60
ω	Bill Pmt -Check	03/27/2017	20022	R&D PEST SERVICES	2040500	4040 D 4 64 3 0 1101	
	Bill	03/27/2017	0212502	R&D PEST SERVICES	0212502 Pest control	1012 · Bank of America Gen'l Ckg	400.00
TOTA		03/10/2017	0212302		rest control	6024 · Building Repair & Maintenance	100.00
1017	<b>L</b>						100.00
	Bill Pmt -Check	03/27/2017	20023	RAUCH COMMUNICATION CONSULTANTS, LL	( Feb-1702	1012 · Bank of America Gen'l Ckg	
	Bill	02/28/2017	Feb-1702		Work thru January 31, 2017	6061.3 · Rauch	1,992.00
TOTA	L				, ,		1,992.00
							,
	Bill Pmt -Check	03/27/2017	20024	RICOH USA, INC.	1068680919	1012 · Bank of America Gen'l Ckg	
	Bill	03/16/2017	1068680919		Install replacement WiFi Router-WMOFFICE	6052.6 · mindSHIFT/Ricoh-Services	416.88
TOTA	L						416.88
	Bill Pmt -Check	03/27/2017	20025	RON SHELLEY'S AUTOMOTIVE	9423	1012 · Bank of America Gen'l Ckg	
	Bill	03/15/2017	9423		Tire repair - Expedition	6177 · Vehicle Repairs & Maintenance	19.31
TOTA	L						19.31
	Bill Pmt -Check	03/27/2017	20026	SAN BERNARDINO COUNTY - DEPT. AIRPORTS	Lease No. CNO0000773	1012 · Bank of America Gen'l Ckg	
	Bill	03/21/2017	Lease No. CNO000773		Annual rental payment to county for extensometer	:7107.9 · Grd Level-Other	1,596.00
TOTA	L						1,596.00

#### CHINO BASIN WATERMASTER Cash Disbursements For The Month of March 2017

	Type			Name	Memo	Account	Paid Amount
	Bill Pmt -Check	03/27/2017	20027	STANDARD INSURANCE CO.	Policy # 00-649299-0009	1012 · Bank of America Gen'l Ckg	
	Bill	03/22/2017	006492990009		Policy # 00-649299-0009	60191 · Life & Disab.Ins Benefits	725.05
TOTA	L						725.05
	Bill Pmt -Check	03/27/2017	20028	STAPLES BUSINESS ADVANTAGE	8043561020	1012 ⋅ Bank of America Gen'l Ckg	
	Bill	03/11/2017	8043561020		Miscellaneous office supplies	6031.7 · Other Office Supplies	15.24
TOTA	L				.,		15.24
	Bill Pmt -Check	03/27/2017	20029	STAULA, MARY L	VOID:	1012 · Bank of America Gen'l Ckg	
TOTA	L					1012 Bank of America Gent Ong	0.00
	Bill Pmt -Check	03/27/2017	20030	TELLEZ-FOSTER, EDGAR	MILEAGE REIMBURSEMENT	1012 · Bank of America Gen'l Ckg	
	Bill	03/23/2017			Mileage reimbursements to various meetings	6173 · Airfare/Mileage	104.33
TOTA	L						104.33
	Bill Pmt -Check	03/27/2017	20031	UNITED HEALTHCARE	0043054114	1012 · Bank of America Gen'l Ckg	
	Bill	03/15/2017	0043054114		Dental Insurance Premium - April 2017	60182.2 Dental & Vision Ins	749.75
TOTA	L						749.75
P12,	Bill Pmt -Check	03/27/2017	20032	VERIZON WIRELESS	9782027530	1012 · Bank of America Gen'l Ckg	
4	Bill	03/22/2017	9782027530		Acct #642073270-00001	7103.7 · Grdwtr Qual-Computer Svc	100.08
TOTA	L						100.08
	Bill Pmt -Check	03/27/2017	20033	STAULA, MARY L	Retiree Medical	1012 · Bank of America Gen'l Ckq	
	Bill	03/31/2017				60182.4 · Retiree Medical	22.24
TOTA	L						22.24
	Bill Pmt -Check	03/30/2017	ACH 033017	PUBLIC EMPLOYEES' RETIREMENT SYSTEM	Payor #3493	1012 · Bank of America Gen'l Ckg	
	General Journal	03/25/2017	17/03/06	PUBLIC EMPLOYEES' RETIREMENT SYSTEM	CalPERS Retirement for 03/12/17-03/25/17	2000 · Accounts Payable	1,480.43
TOTA	_						1,480.43
						Total Disbursements:	915,485.40

# **CHINO BASIN WATERMASTER**

# IV. <u>INFORMATION</u>

2. Recharge Investigations and Projects Committee (RIPCom)

# Recharge Investigations and Projects Committee Meeting

# Agenda

When:

Thursday, March 16, 2017 @ 9:30 a.m.

Where:

Chino Basin Watermaster 9641 San Bernardino Rd.

Rancho Cucamonga, CA 91730

# Topics:

- 1. Introductions
- 2. New/Old Projects consideration
  - a) Open forum for potential new projects
- 3. IEUA/CBWM joint projects
  - a) Status updates
    - I. Montclair Basin
  - b) Budget updates
- 4. RMPU Implementation updates
  - a) Sustainability projects
  - b) Contact with sand and gravel companies (No updates)
  - c) AP New Yield and cost allocation agreement (No updates)
  - d) Flood Control and water conservation agreement (No Updates)
  - e) Agreement with property owners (No updates)
  - f) MS4- (No Updates)

Next Meeting Date: Thursday, April 20, 2017 @ 9:30 A.M.

THIS PAGE

HAS
INTENTIONALLY
BEEN LEFT
BLANK
FOR PAGINATION

# Recharge Investigation and Projects Committee, PAGE 1 OF 2

[1A]	[1B]	[1C]	[1D]	[1E]	[1F]	[1G]	[1H]	[11]	[1J]	[1K]	[1L]	[1M]	[1N]	[10]		[1P]	[1Q]
					Lifetime of Project												
		Anticipated		TO	TAL PROJECT BUI	OGET	PERCENT C	OST SHARE	BU	DGET ALLOCAT	ION	IEUA PRO	DJECT COSTS		CBWM PI	ROJECT COSTS	1
Project Name	Project Status	(Or Actual) Project Completion Date	Project Cost To Date	Original Budget	Proposed Revised Budget	Approved Revised Budget	IEUA	CBWM	Grant Funding	IEUA	свwм	Actual Cost To Date	Remaining Balance Available (Based on Project Budget)	Actual Share (Based on Actual Cost To Date)	Pending Invoices	Invoices Paid To Date	Remaining Balance Available (Based on Project Budget)
Pre-RMPU Ongoing Projects	1							j									
GWR SCADA Upgrades (Task No. 4) <sup>3</sup>	Construction	4/14/2017	\$ 507,225	\$ 892,000	\$ -	\$ 892,000	50%	50%	\$ 139,650	\$ 376,175	\$ 421,875	\$ 213,907	\$ 162,268	\$ 253,613	\$ 19,788	\$ 152,814	\$ 269,061
COMMUNICATION Upgrades (Task No. 3)	Completed	2/12/2016	\$ 1,227,096	\$ 1,245,000	\$ 1,227,096	\$ 1,227,096	50%	50%	\$ 192,850	\$ 517,123	\$ 517,123	\$ 517,123	\$ -	\$ 517,123		\$ 526,075	\$ (8,952)
Upper Santa Ana River Habitat Conservation Plan (Task No. 7)	Investigation	12/30/2017	\$ 84,326	\$ 160,000	\$ -	\$ 160,000	50%	50%	\$ -	\$ 80,000	\$ 80,000	\$ 42,163	\$ 37,837	\$ 42,163		\$ 42,163	\$ 37,837
East Declez Basin (1st Amendment - Task No. 1)	Canceled	4/7/2016	\$ 112,445	\$ -	\$ -	\$ 3,665,000 *	-	100%	\$ -	\$ -	\$ 114,000	\$ -	\$ -	\$ 112,445		\$ 112,829	\$ 1,171
SUBTOTAL PRE-RMPU PROJECTS			\$ 1,931,092	\$ 2,297,000	\$ 1,227,096	\$ 5,944,096			\$ 332,500	\$ 973,298	\$ 1,132,998	\$ 773,193	\$ 200,105	\$ 925,344	\$ 19,788	\$ 833,881	\$ 299,117
RMPU Projects San Sevaine Improvements (Task No. 8)	Design	6/22/2018	\$ 697,652	\$ 2,500,000	\$ -	\$ 6,460,000	50%	50%	\$ 1,125,000	\$ 2,667,500	\$ 2,667,500	\$ 288,078	\$ 2,379,422	\$ 348,826	\$ 32,036	\$ 300,234	\$ 2,367,266
2013 RMPU Amendment Yield Enhancement Projects (Task No. 1)	Pre-Design	2/9/2018	\$ 1,054,059	\$ 8,122,500	\$ -	\$ 3,825,500 **	7%	93%	\$ -	\$ 250,250	\$ 3,575,250	\$ 68,953	\$ 181,297	\$ 985,106	\$ 252,584	\$ 626,371	\$ 2,948,879
Lower Day Basin RMPU Improvement Project (Task No. 2)	Pre-Design	6/28/2019	\$ 253,584	\$ 2,480,000	\$ -	\$ 2,480,000	0%	100%	\$ 1,125,000	\$ -	\$ 1,355,000	\$ -	\$ -	\$ 253,584	\$ 23,402	\$ 216,358	\$ 1,138,642
2013 RMPU Amendment Yield Enhancement Projects Construction	Pending - Note <sup>1</sup>	12/31/2019	\$ -	\$ -	\$ 38,622,500	\$ -	0%	100%	\$ -	\$ -	\$ 38,622,500	\$ -	\$ -	\$ -		\$ -	\$ 38,622,500
2013 RMPU Amendment - Victoria Basin Construction	Pending - Note <sup>2</sup>	12/31/2019	\$ -	\$ -	\$ 130,000	\$ -	50%	50%	\$ -	\$ 65,000	\$ 65,000	\$ -	\$ 65,000	\$ -		\$ -	\$ 65,000
2013 RMPU Amendment - RP-3 Construction	Pending - Note <sup>2</sup>	12/31/2019	\$ -	\$ -	\$ 3,300,000	\$ -	50%	50%	\$ -	\$ 1,650,000	\$ 1,650,000	\$ -	\$ 1,650,000	\$ -		\$ -	\$ 1,650,000
SUBTOTAL RMPU PROJECTS			\$ 2,005,295	\$ 13,102,500	\$ 42,052,500	\$ 12,765,500			\$ 2,250,000	\$ 4,632,750	\$ 47,935,250	\$ 357,031	\$ 4,275,719	\$ 1,587,516	\$ 308,022	\$ 1,142,963	\$ 46,792,287
GRAND TOTALS			\$ 3,936,387	\$ 15,399,500	\$ 43,279,596	\$ 18,709,596			\$ 2,582,500	\$ 5,606,048	\$ 49,068,248	\$ 1,130,224	\$ 4,475,824	\$ 2,512,860	\$ 327,810	\$ 1,976,844	\$ 47,091,404

Updated:

3/14/2017

<sup>\*</sup>The total design cost of \$3,665,000 is part of the total approved budget as stated within the First Amendment to Task Order No. 1. Second Amendment to Task Order No. 1 eliminated the East Declez Project of \$3,665,000 and adds \$114,000 due from CBWM for feasability study.

\*\* The total design cost of \$3,825,500 is a part of the total approved budget as stated within the first amendment to Task Order No. 1. Second Amendment to Task Order No. 1 (\$3,825,500 + \$114,000 = \$3,939,500).

Pending project awaiting evaluation by IEUA. Project has not been funded by an approved Task Order or approved by the Watermaster Board. 100% of construction costs are allocated to Watermaster.

<sup>&</sup>lt;sup>2</sup> Project(s) are under review by IEUA. Projects have not been funded by an approved Task Order or approved by the Watermaster Board. Project construction costs are allocated 50% to IEUA and 50% to Watermaster.

<sup>&</sup>lt;sup>3</sup> Watermaster Board approved an additional amount of \$45,700 (50% of the anticipated additional costs of \$91,400) on November 25, 2014 for the Programmable Logic Controller (PLC) replacements at the five Rubber Dam/Basin systems.

# Recharge Investigation and Projects Committee, PAGE 2 OF 2

[2A]	[2B]	[2C]	[2D]	[2E]	[2F]	[2G]	[2H]	[21]	[2J]	[2K]	[2L]	[2M]	[2N]	[20]		
	<u> </u>	CBWM Fiscal Year 2016/17								CBWM Future Years						
		CURRENT YEAR	CBWM BUDGET			CURRE	NT YEAR CBWM A	CTUALS	1	CBWM FUTURE BUDGET NEEDS						
Project Name	Budget Carry-Over	Approved Budget	Budget Amendments/ Transfers	Total Fiscal Year Budget	Actual to Date (Including Paid & Outstanding Invoices)	Remaining Balance Available	Completed Projects With Available Funds To Be Distributed <sup>1</sup>	CBWM Remaining Projected Costs	Budget Amendment Required? (Yes/No)	Projected CarryOver Funds FY 2017/18	Fiscal Year 2017/18	Fiscal Year 2018/19	Fiscal Year 2019/20	Fiscal Year 2020/21		
Pre RMPU Ongoing Projects																
GWR SCADA Upgrades (7690.61) (Task No. 4)	\$ 318,01	\$ -	\$ -	\$ 318,018	\$ 48,957	\$ 269,061	\$ -	\$ 269,061	No	\$ -	\$ -	\$ -	\$ -	\$ -		
COMMUNICATION Upgrades (7690.62) (Task No. 3)	\$ (8,95	2) \$ -	\$ -	\$ (8,952)	\$ -	\$ (8,952	\$ -	\$ (8,952)	No	\$ -	\$ -	\$ -	\$ -	\$ -		
CB20 Noise Mitigation (7690.5) COMPLETED	\$ 86	\$ -	\$ -	\$ 860	\$ -	\$ 860	\$ 860	\$ -	No	\$ -	\$ -	\$ -	\$ -	\$ -		
Upper Santa Ana River Habitat Conservation Plan (7690.7) (Task No. 7)	\$ 37,83	7 \$ -	\$ -	\$ 37,837	\$ -	\$ 37,837	\$ -	\$ 37,837	No	\$ -	\$ -	\$ -	\$ -	\$ -		
East Declez Basin (7690.16) (1st Amendment - Task No. 1)	\$ -	\$ 114,000	\$ -	\$ 114,000	\$ 112,829	\$ 1,171	\$ -	\$ 1,171	No	\$ -	\$ -	\$ -	\$ -	\$ -		
Wineville Proof of Concept (7209.2) (Task No. 6) COMPLETED	\$ 35,39	3 \$ -	\$ -	\$ 35,398	\$ -	\$ -	\$ 35,398	\$ -	No	\$ -	\$ -	\$ -	\$ -	\$ -		
Jurupa Pump Station (7209.1) (Task No. 5) COMPLETED	\$ 37,98	1 \$ -	\$ -	\$ 37,981	\$ -	\$ -	\$ 37,981	\$ -	No	\$ -	\$ -	\$ -	\$ -	\$ -		
Hickory Basin (7690.3) COMPLETED	\$ 3,87	7 \$ -	\$ -	\$ 3,877	\$ -	\$ -	\$ 3,877	\$ -	No	\$ -	\$ -	\$ -	\$ -	\$ -		
SUBTOTAL PRE-RMPU PROJECTS	\$ 425,01	\$ 114,000	\$ -	\$ 539,019	\$ 161,786	\$ 299,977	\$ 78,116	\$ 299,117	No	\$ -	\$ -	\$ -	\$ -	\$ -		
RMPU Projects San Sevaine Improvements (7690.4) (Task No. 8)	\$ 1,360,58	3 \$ 1,065,600	\$ -	\$ 2,426,183	\$ 58,917	\$ 2,367,266	\$ -	\$ 2,367,266	No	\$ -	\$ -	\$ -	\$ -	\$ -		
2013 RMPU Amendment Yield Enhancement Projects (7690.15) (Task No. 1)	\$ 467,27	\$ 1,550,000	\$ -	\$ 2,017,270	\$ 523,891	\$ 1,493,379	\$ -	\$ 2,948,879	Yes	\$ -	\$ 1,455,500	\$ -	\$ -	\$ -		
Lower Day Basin RMPU Improvement Project (7690.8) (Task No. 2)	\$ 2,69	\$ 140,000	\$ -	\$ 142,699	\$ 30,057	\$ 112,642	\$ -	\$ 1,138,642	Yes	\$ -	\$ 1,026,000	\$ -	\$ -	\$ -		
2013 RMPU Amendment Yield Enhancement Projects Construction	\$ -	\$ -	\$ -	\$ -	\$ -	\$ -	\$ -	\$ 38,622,500	Yes	\$ -	\$ 8,300,000	\$ 22,022,500	\$ 8,300,000	\$ -		
Victoria Basin Construction (7690.25)	\$ -	\$ -	\$ -	\$ -	\$ -	\$ -	\$ -	\$ 65,000	Yes	\$ -	\$ 32,500	\$ 32,500	\$ -	\$ -		
RP-3 Construction (7690.35)	\$ -	\$ -	\$ -	\$ -	\$ -	\$ -	\$ -	\$ 1,650,000	Yes	\$ -	\$ 325,000	\$ 825,000	\$ 500,000	\$ -		
SUBTOTAL RMPU PROJECTS	\$ 1,830,55	2 \$ 2,755,600	\$ -	\$ 4,586,152	\$ 612,865	\$ 3,973,287	\$ -	\$ 46,792,287		\$ -	\$ 11,139,000	\$ 22,880,000	\$ 8,800,000	\$ -		
GRAND TOTALS	\$ 2,255,57	L \$ 2,869,600	\$ -	\$ 5,125,171	\$ 774,651	\$ 4,273,264	\$ 78,116	\$ 47,091,404		\$ -	\$ 11,139,000	\$ 22,880,000	\$ 8,800,000	\$ -		

NOTES:

Updated:

1 \$78,116 of the Carry-Over funds could be (1) allocated to other projects; (2) kept in reserve; or (3) refunded to the Appropriators on the next Assessment. CB20 Noise Mitigation of \$860; Wineville Project of \$35,398; Jurupa Pump Station of \$37,981; and Hickory Basin of \$3,877 = \$78,116. 3/14/2017

# Non-RMPU Ongoing Projects



THIS PAGE

HAS
INTENTIONALLY
BEEN LEFT
BLANK
FOR PAGINATION





# GWR AND RW SCADA UPGRADES PROJECT NO. EN14047 STATUS UPDATE: March 7, 2017

During Inland Empire Utilities Agency's asset review of the existing Supervisory Control & Data Acquisition (SCADA) system, a thorough and comprehensive evaluation of the recycled water (RW) and groundwater recharge (GWR) control system was conducted. A Master Plan was developed; and it recommended critical upgrades to the RW and GWR SCADA systems. The purpose of this project is to provide control system improvements to sustain and support the continued growth of the RW and GWR programs. Under this project, five recharge basins which operate a rubber dam system will be replaced with newer, reliable and fully supported programmable logic controllers (PLCs). The current PLCs are outdated and lack critical product and technical support. The upgrade will extend the site's reliability by 10 years and provide the initial development model when transitioning other sites to newer controllers.

### Schedule:

	<u>Project Bud</u> \$892,000	-		stual Cost to Date \$507,225					
<u>Phase</u>	<u>Start</u>	<u>Finish</u>	<u>Status</u>	Projected Cost	Actual Cost				
Project Development	11/11/11	02/24/14	Completed	\$450	\$422				
Design	02/26/14	01/15/16	Completed	\$192,312	\$186,512				
Permits	09/12/14	01/15/16	Completed	\$50	\$42				
Bid and Award	01/18/16	04/20/16	Completed	\$4,000	\$3,461				
Construction*	04/21/16	04/14/17	In Progress	\$413,678	\$316,788				
			-	\$610,490	\$507,225				

<sup>\*</sup>Received bids reduced projected construction cost.

# **Grant/Loan Update:**

Awarded a \$139,650 grant and a 1% interest 30-year loan at \$740,145 from the Santa Ana Project Water Authority and Clean Water State Revolving Fund loan program respectively.

Cost Sharing Document: Task Order No. 4 of the Master Agreement of 2014

# **Project Update:**

Since last month, the following tasks were completed:

• Import Upgraded SCADA application onto IEUA server

SCADA testing is ongoing until project completion.

The project is currently scheduled for completion on April, 2017.

# **Project Photos:**



San Sevaine Turnout control panel



Turner Basin control panel





# UPPER SANTA ANA RIVER WATERSHED HABITAT CONSERVATION PLAN PROJECT NO. RW15002 STATUS UPDATE: March 7, 2017

The purpose of the Habitat Conservation Plan (HCP) is to investigate and develop a plan to offset the biological impact of future water and recharge improvement projects in the Chino Basin area that have the potential to affect federally-listed endangered, threatened or special status species. This project will be a part of a regional plan with other proposed projects within the Upper Santa Ana River Region. The goal of the project is to identify, in advance, sites that may require biological offset/mitigation and avoid permitting delays on future RMPU projects or other identified recharge improvement projects.

#### Schedule:

Project Budget	Actual Cost to Date
\$160,000	\$84,326

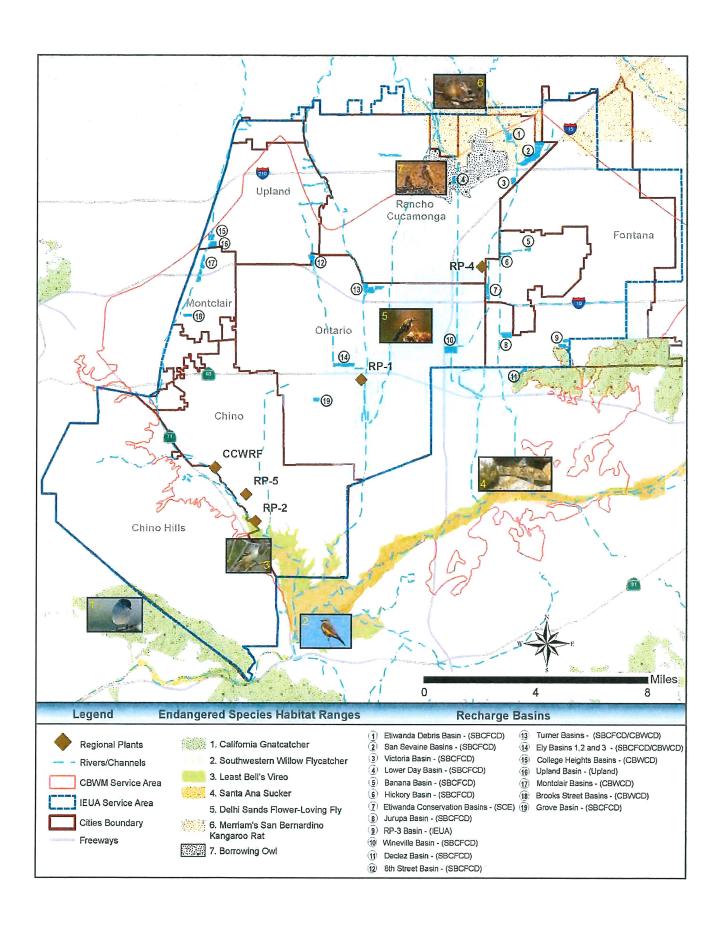
<u>Phase</u>	<u>Start</u>	<u>Finish</u>	<u>Status</u>	Projected Cost	Actual Cost
Investigate/Plan	07/01/14	12/30/17	In Progress	\$160,000	\$84,326
				\$160,000	\$84,326

Cost Sharing Document: Task Order No. 7 of the Master Agreement of 2014

# **Project Update:**

No further updates to report since the last month.

The project is about one year behind schedule, but is gaining momentum since the modeling work is completed. A revised schedule will be circulated next month.



# RMPU PROJECTS



THIS PAGE

HAS
INTENTIONALLY
BEEN LEFT
BLANK
FOR PAGINATION





# SAN SEVAINE IMPROVEMENTS PROJECT PROJECT NO. EN13001 STATUS UPDATE: March 7, 2017

As part of the 2013 Amendment to the 2010 Recharge Master Plan Update (RMPU), this Project will evaluate, design, and construct basin improvements needed to maximize infiltration and recharge capture at the San Sevaine Basins. The final recommendation from the preliminary development report proposes to implement: (1) a new stormwater / recycled water pump station in Basin 5, (2) directly tying it into an existing RW pipeline, (3) place new pipelines and headwalls into Basins 1, 2, and 3, and (4) install monitoring wells and lysimeters. The proposed improvements will add 642 acre-feet per year of stormwater and 4,100 acre-feet per year of recycled water for groundwater recharge.

#### Schedule:

	<u>Project Bud</u> \$6,295,00		<u>Actual Cos</u> \$697		
<u>Phase</u>	<u>Start</u>	<u>Finish</u>	<u>Status</u>	Projected Cost	Actual Cost
Pre-design	10/01/12	05/14/15	Completed	\$160,000	\$159,833
Environmental Impact	06/26/13	01/20/16	Completed	\$30,000	\$24,218
Design	05/15/15	12/12/16	Completed	\$500,000	\$453,911
Permits	05/15/13	05/01/17	In Progress	\$25,000	\$25,000
Bid and Award	12/13/16	06/21/17	In Progress	\$5,000	\$5,000
Construction	06/22/17	06/22/18	Not Started	\$5,740,000	\$29,690
				\$6,460,000	\$697,652

#### **Grant/Loan Update:**

Awarded a \$750,000 state grant from the Department of Water Resources through the Santa Ana Watershed Project Authority as part of Proposition 84 and a \$375,000 federal grant from the US Bureau of Reclamation.

# **Cost Sharing Document:**

- Task Order No. 8 of the Master Agreement of 2014 (August, 2014)
- 1st Amendment Task Order No. 8 of the Master Agreement of 2014 (April, 2015)

#### **Project Update:**

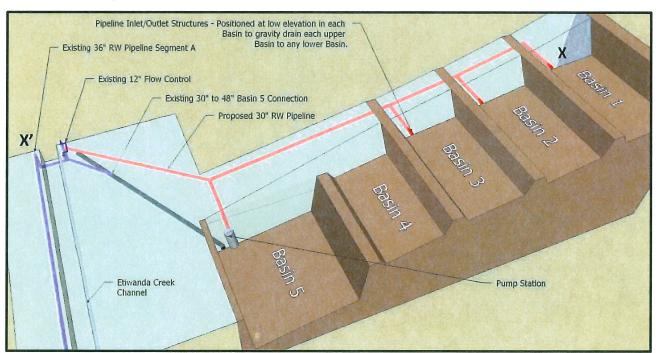
As mentioned in the last update, the following 17 eligible contractors were pre-selected to bid on the construction:

- Atkinson Construction
- Canyon Springs Enterprises

- CCL Contracting, Inc.
- CDM Constructors, Inc.
- E. J. Meyers Company
- Environmental Construction
- Ferreira Construction Co.
- Gwinco Construction & Engineering
- H & H General Contractors, Inc.
- J. F. Shea Construction, Inc.
- J. R. Filanc Construction Co.
- L. H. Woods & Sons, Inc.
- Mike Bubalo Construction Co., Inc.
- Norstar Plumbing & Engineering, Inc.
- Reyes Construction, Inc.
- SCW Contracting Corporation
- W. M. Lyles Co.

Construction bidding started on March 14 with an expected award date of June 2017. The delay is due to coordinating the construction award date with the expected SRF loan which is currently delayed for state approval.

# **Conceptual Design:**



Isometric View of the Recommended Basin Improvement
Pump Station in Basin 5 and Extension of the Recycled Water Pipeline to Basins 1, 2, and 3

March 7, 2017 Page 2





# 2013 RMPU AMENDMENT YIELD ENHANCEMENT PROJECTS PROJECT NO. RW15003.00 STATUS UPDATE: March 7, 2017

The 2013 Amendment to the 2010 Recharge Master Plan Update recommended that the yield enhancement projects listed below be implemented for preliminary-design, environmental

review, permitting, and final design.

ID	Basin	Key Project Improvements		inal I Yield	Adjusted Yield		
10	Projects	key Project improvements	SW	RW	SW	RW	
			acre-feet per year				
18a	CSI Storm Water Basin	New storage and recharge facility by deepening/removing 36,000 CY	81	-	81	-	
23a	Wineville, Jurupa, and RP3	Improve storage and recharge capacity with pumps/conveyance systems between basins and provide new diversion structures	3,166	2,905	3,166	2,905	
27	Declez Basin	Improve capacity by modifying existing/adding new structures	241	-	241	-	
11	Victoria Basin	Improve the infiltration rate and increase storage by removing settled deposits	43	120	43	120	
14	Turner Basin	Increase storage and recharge by raising the spillway height	66	-	66	-	
15a	Ely Basin	Improve storage and recharge by removing 470,000 CY	221	-	221	-	
2	Montclair Basins	Increase storage and recharge capacity by directing more channel flow	248	1	248	-	
25a	Sierra	Improve storage and recharge by removing 40,000 CY <i>(Removed-no longer feasible)</i>	64	-			
17a	Lower San Sevaine Basin	Construct a new storage flow through basin ( <i>Removed-no longer feasible</i> )	1,221	-			
			5,351	3,025	4,066	3,025	

# Schedule:

	ded Soft Cos 3,825,500	<u>t*</u>	<u>A</u>	Actual Cost to Date \$1,054,059					
Soft Cost Phases	<u>Start</u>	<u>Finish</u>	<u>Status</u>	Projected Cost	Actual Cost				
Project Development	07/01/14	06/17/15	Completed	\$27,000	\$3,476				
Preliminary Design	06/25/15	06/21/17	In Progress	\$735,000	\$735,000				
Environmental	02/19/15	03/15/17	In Progress	\$325,000	\$315,583				
Design	06/22/17	02/09/18	Not Started	\$2,638,500	-				
Permits	11/17/16	02/09/18	Not Started	\$100,000	_				
				\$3,825,500	\$1,054,059				

<sup>\*</sup>PID 25a and PID 17a are removed from the design and not included within the total soft cost.

# **Grant/Loan Update:**

Recently, RP-3 Basin Improvements was awarded a \$300K grant from the US Bureau of Reclamation. IEUA recently responded to two funding opportunity announcements from US Bureau of Reclamation which are the following:

- USBR Water Use Efficiency's \$750K grant (Wineville/Distribution System)
- USBR Drought Resiliency's \$697,500 K grant (Jurupa Basin Project)

# **Cost Sharing Document:**

- Task Order No. 1 of the Master Agreement of 2014 (August, 2014)
- 1st Amendment Task Order No. 1 of the Master Agreement of 2014 (April, 2015)
- 2<sup>nd</sup> Amendment Task Order No. 1 of the Master Agreement of 2014 (June, 2016)

# **Project Update:**

IEUA is finalizing the following:

- 1) Released the Design RFP on March 15. Contract award for design services is scheduled for June 2017. The late award date was due to coordinating the award date with the expected SRF planning loan and addressing the concerns noted below for the Montclair Basin.
- 2) Conducting additional evaluation of the Montclair Basin project.
  - a) Recently received comments from Chino Basin Water Conservation District's engineering requesting further preliminary evaluation.
  - b) Presenting findings at the next (April) RIPCom Meeting.

Proposed RMPU Project (Post 2014 Stormwater Recharge Program)

Project ID	Project	Yield	Recycled Water	R	rm Water echarge it Cost to VM Parties	C	Direct onstruction Cost	4000	ngineering nd Admin Costs	7	otal Capital Cost	otal Capital Cost to WM Parties
Recommended	MZ3 Projects <sup>1</sup>											
23a	2013 Proposed RP3 Improvements <sup>2</sup> 2013 RMPU Proposed Wineville 2013 RMPU Proposed Jurupa 2013 Wineville PS to Jurupa, Expanded Jurupa PS to RP3 Basin	2,921	2,905	\$	413	\$ \$ \$	1,117,000 3,054,000 1,177,000 9,108,000	\$ \$ \$	382,000 611,000 276,000 1,069,000	\$	3,665,000	\$ 749,500 3,665,000 1,453,000 10,177,000
Total MZ3		2,921	2,905	\$	413	\$	14,456,000	\$	2,338,000	\$	16,794,000	\$ 16,044,500
Recommended I	MZ2 Projects <sup>3</sup>											
11	Victoria Basin	75	120	\$	114	\$	143,000	\$	34,000	\$	177,000	\$ 88,500
7	San Sevaine Basins	669	4,100	\$	384	\$	5,840,000	\$	620,000	\$	6,460,000	\$ 3,230,000
12	Lower Day Basin (2010 RMPU)	993	0	\$	300	\$	3,332,000	\$	676,000	\$	4,008,000	\$ 4,008,000
Total MZ2		1737	4220	\$	324	\$	9,315,000	\$	1,330,000	\$	10,645,000	\$ 7,326,500
Recommended I	MZ1 Projects											
2	Montclair Basins	233	0	\$	552	\$	1,567,000	\$	276,000	\$	1,843,000	\$ 1,843,000
Total MZ1		233	.0	\$	551.55	\$	1,567,000	\$	276,000	\$	1,843,000	\$ 1,843,000
Total Recommended Projects		4,891	7,125	\$	388	\$	25,338,000	\$	3,944,000	\$	29,282,000	\$ 25,214,000

<sup>1.</sup> PID 25a (Sierra Basin) and PID 27 (Declez Basin) were deleted from the recommended project list. Property owners had other use for the site. PID 18a (CSI Basin) is removed because it is still under consideration.
2. PID 23a (2013 RMPU Proposed Wineville PS to Jurupa, Expanded Jurupa PS to RP3 Basin, and 2013 Proposed RP3 Improvements) was separated into its individual components. The total capital cost is about

<sup>3.</sup> PID 17a (Lower San Sevaine Basin), PID 14 (Turner Basin), and PID 15a (Ely Basin) were deferred.





# LOWER DAY RMPU IMPROVEMENTS PROJECT NO. RW15004 STATUS UPDATE: March 7, 2017

This project will modify the existing intake structure and install pneumatic gates in the channel. The pneumatic gates will monitor and self-adjust to maintain a water level or rate of discharge over the gate structure in accordance with an established programmable logic controller. The basin's existing embankment will be evaluated and reconstructed to meet the requirements of a dam embankment with the Division of Safety of Dams. Improvement to the embankment may include excavation and keying to prevent piping and seepage. Per the 2013 RMPU, this project proposes to increase the recharge capacity of the basin by 789 acre-feet per year.

#### Schedule:

Jeneaure.								
	<u>Project Bu</u> \$2,480,0		Actual Cost \$253,					
	72,100,0	00	Ψ <b>2</b> 33).	<del>7</del> 0- <del>1</del>				
<u>Phase</u>	<u>Start</u>	<u>Finish</u>	<u>Status</u>	Projected Cost*	Actual Cost			
Project Development	07/01/14	12/17/14	Completed	\$25,000	\$24,790			
Pre-Design	12/18/14	11/16/16	Completed	\$159,000	\$151,309			
Environmental Impact	12/18/14	04/20/16	Completed	\$44,000	\$43,313			
Permits	12/18/14	01/08/18	In Progress	\$170,000	\$34,172			
Design	06/22/17	03/12/18	Not Started	\$278,000	-			
Bid and Award	03/13/18	06/20/18	Not Started	9,000	-			
Construction	truction 03/22/18 06/28/19		Not Started	\$3,323,000				
				\$4,008,000	\$253,584			

<sup>\*</sup>Projected cost is updated to reflect the proposed design cost

### **Grant/Loan Update:**

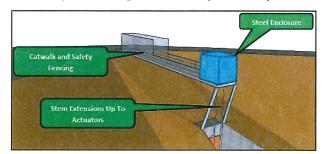
Awarded a \$750,000 state grant from the Department of Water Resources through the Santa Ana Watershed Project Authority as part of Proposition 84 and a \$375,000 federal grant from the US Bureau of Reclamation.

Cost Sharing Document: Task Order No. 2 of the Master Agreement of 2014

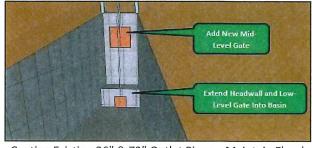
# **Project Update:**

The project is currently in the process of soliciting design services to prepare the final design. IEUA is anticipating to award these services by June 2017 which is in parallel to the other RMPU projects that recently completed preliminary design. Design is schedule for a March 2018 completion date.

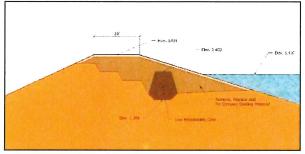
# **Conceptual Design of the Proposed Improvements:**



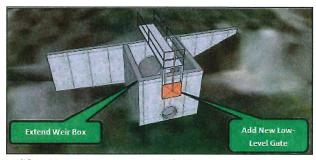
Mid-level Outlet Modifications – Increase Storage to the Lower Basin



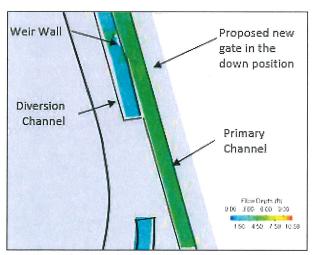
Coating Existing 36" & 72" Outlet Pipes – Maintain Flood Control requirements of immediate dewatering



Reconstruction of Southern Berm – Prevent Seepage



Modifications to Upper Basin Outlet – Increase Storage to the Upper Basin



Water Flow Simulation of Channel with Proposed New Gate



An Obermeyer Weir Wall example in Mendocino, California

Table 1 Analysis of College Heights and Montclair Basin Modeling all units in acre-ft/yr

Model Run <sup>1</sup>	Modeled Montclair Basin Components		Recharge in				
	Additional Drop Inlets to Basins 2 and 3	Increased Storage Capacity	College Heights Basins	Recharge in Montclair Basins	Recharge in Brooks Basin	Total Recharge	Net New Recharge Benefit <sup>2</sup>
	(1)	(2)	(3)	(4)	(5)	(6)	(7)
1	-	-	221	1,135	512	1,867	-
2	X	-	221	1,257	497	1,974	96
3	-	X	221	1,140	511	1,872	4



<sup>&</sup>lt;sup>1</sup> All runs assume College Heights Basins are operated to prioritize stormwater capture.
<sup>2</sup> (7) calculated as 90 percent of the difference between the volume recharged in the given project run and Run 1.

Table 1 Analysis of College Heights and Montclair Basin Modeling all units in acre-ft/yr

Model Run <sup>1</sup>	Modeled Montclair Basin Components		Recharge in		No. 2	5 10 5	
	Additional Drop Inlets to Basins 2 and 3 (1) (2) (3)		Heights	Recharge in Montclair Basins	Recharge in Brooks Basin	Total Recharge	Net New Recharge Benefit <sup>2</sup>
			(3)	(4)	(5)	(6)	(7)
1	-	-	221	1,135	512	1,867	-
2	X		221	1,257	497	1,974	96
3	-	X	221	1,140	511	1,872	4

<sup>1</sup> All runs assume College Heights Basins are operated to prioritize stormwater capture.
<sup>2</sup> (7) calculated as 90 percent of the difference between the volume recharged in the given project run and Run 1.

Project ID	Project	Stormwater Yield (acre- feet/year)	Recycled Water (acre- feet/year)	Storm Water Recharge Unit Cost (\$/Acre-feet)	Total Capital Cost	Total Annual Cost to CBWM Parties
Recommended	MZ1 Projects					
2	Montclair Basins	96	0	\$ 1,281	\$ 1,843,000	\$ 3,552 \$ 119,890 \$ 123,000

Project ID	Project	Stormwater Yield (acre- feet/year)	Recycled Water (acre- feet/year)	Re Ur	Storm Water Recharge Unit Cost (\$/Acre-feet)		Total Capital Cost	
Recommended I	MZ3 Projects							
<b>1</b> 8a	CSI Basin	100	0	\$	700	\$	1,016,000	
23a	RP3 Basin (PID 21) Wineville Basin (19a) Jurupa Basin (PID 20) Wineville PS to Jurupa, Expanded Jurupa PS to RP3 Basin (PID 23)	2,921	2,905	\$	414	\$ \$	1,474,000 3,654,000 1,444,000 10,244,000	
Total MZ3		3,021	2,905	\$	423	Ś	17,832,000	
Recommended N	WZ2 Projects			7				
11	Victoria Basin	75	120	\$	120	\$	177,000	
7	San Sevaine Basins	669	4,100	\$	384	\$	6,460,000	
. 12	Lower Day Basin	993	0	\$	299	\$	4,008,000	
Total MZ2		1,737	4,220	\$	324	\$	10,645,000	
Recommended N	MZ1 Projects							
2	Montclair Basins	96	0	\$	1,281	\$	1,843,000	
Total MZ1		96	0	\$	1,281	\$	1,843,000	
	Total Recommended Projects	4,854	7,125	\$	405	\$	30,320,000	



# **CHINO BASIN WATERMASTER**

# IV. <u>INFORMATION</u>

3. Ground-Level Monitoring Status Report (Quarterly)

This quarterly status report describes the background of the Ground-Level Monitoring Program (GLMP), the main activities conducted for the GLMP and by the Ground-Level Monitoring Committee (GLMC) for the period January - March 2017, and the main activities planned for the period April – June 2017.

# Background

Historically, the utilization of the Chino Basin has inadvertently resulted in land subsidence and ground fissuring. Pursuant the OBMP Implementation Plan, the Watermaster developed and implements the Chino Basin Subsidence Management Plan (SMP). The objective of the SMP is to minimize or abate the occurrence of land subsidence and ground fissuring.

The SMP identifies four "Areas of Subsidence Concern" and the MZ-1 Managed Area in the western portion of the Chino Basin. Figure 1 shows the locations of these areas. These are areas where land subsidence and ground fissuring have historically occurred, or where the underlying hydrogeologic conditions makes these areas susceptible to land subsidence and ground fissuring. In the MZ-1 Managed Area, the Watermaster has conducted monitoring and testing programs, and has developed Management Criteria for the groundwater producers within the area to minimize or abate the future occurrence of land subsidence and ground fissuring. The Management Criteria consists of the following main elements:

- A list of production wells in the MZ-1 Managed Area that are subject to the SMP.
- An index water level measured at Watermaster's PA-7 piezometer at Ayala Park. The index water level is called the Guidance Level.
- A Watermaster recommendation that the well owners collectively manage their production so that the water level at the PA-7 piezometer remains above the Guidance Level.

## The SMP also calls for:

- 1. An ongoing monitoring and reporting program to verify the protective nature of the SMP and identify new threats or occurrences of land subsidence.
- 2. A process to adjust the SMP to minimize or abate land subsidence and ground fissuring.

Since the initial SMP was adopted by the Watermaster in 2007, Watermaster has conducted the annual GLMP to implement the monitoring and reporting program in (1.) above.

The main activities of the GLMP include:

- Setup and maintenance of monitoring facilities
- Monitoring and testing
- Data analysis and reporting
- Meetings of the GLMC

The main results and conclusions of the GLMP have been:

• Very little permanent land subsidence has occurred in the MZ-1 Managed Area, which indicates that subsidence is being successfully managed in this area.





• Land subsidence has been occurring in the Northwest MZ-1 Area. Of particular concern is that subsidence in Northwest MZ-1 has occurred differentially across the San Jose Fault and in other areas—the same pattern of differential subsidence that occurred in the MZ-1 Managed Area during the time of ground fissuring.

Based on these results, the Watermaster determined that the SMP needs to be updated to include a Subsidence Management Plan for the Northwest MZ-1 Area with the long-term objective to minimize or abate the occurrence of the differential land subsidence. To assist in this update, the GLMP has been expanded to Northwest MZ-1. The SMP was updated in 2015 to include the Work Plan to Develop a Subsidence Management Plan for the Northwest MZ-1 Area (Work Plan). The Work Plan includes eleven tasks that include investigations, construction of monitoring facilities, monitoring and testing programs, modeling, and reporting. Tasks 1 through 5 and 11, or portions thereof, are planned for FY 2016-17:

- Task 1: Describe the Initial Hydrogeologic Conceptual Model and the Monitoring and Testing Program
- Task 2: Implement and Finalize the Initial Monitoring and Testing Program
- Task 3: Develop and Evaluate the Baseline Management Alternative
- Task 4: Develop and Evaluate the Initial Subsidence-Management Alternative
- Task 5: Design and Install the Pomona Extensometer Facility
- Task 11: Meetings and Administration

## Activities Performed from January - March 2017

# Setup and Maintenance of Monitoring Facilities

- Performed monthly routine maintenance, data collection, and verification at the Ayala Park and Chino Creek Extensometer facilities.
- Performed maintenance and updates to Watermaster's Ayala Park website in order to maintain the availability of PA-7 groundwater levels to the producers in the Managed Area.
- Reinstalled and tested the Ayala Park data logger associated with pressure transducers: PA-8, PA-9, and PA-11. The data logger was malfunctioning and repaired by the manufacturer.
- Replaced power source (i.e. automotive battery) to Ayala Park data loggers.

# Northwest MZ-1 Area Investigation:

• Coordinated with the Monte Vista Water District, City of Pomona, and SCADA Integrations (consulting firm) to prepare a proposal to equip and integrate up to 21 wells with SCADA-based monitoring of groundwater levels and production.

## Monitoring and Testing

• Performed quarterly collection, checking, and storing of piezometric and aquifer-system deformation data from the wells and the Ayala Park and Chino Creek extensometer facilities





shown on Figure 1.

- Collected InSAR data for western Chino Basin from the German Aerospace Center's TerraSAR-X satellite.
- Conducted vertical ground-level surveys at benchmarks in the Southeast and Northwest Areas. Electronic distance measurements (EDMs) were also conducted across the San Jose Fault Zone (Figure 1).
- Long-Term Pumping Test in the MZ-1 Managed Area. The Long-Term Pumping Test, described in the SMP, was developed by the Committee to test and refine the Guidance Level for the Managed Area. The test requires that the City of Chino Hills simultaneously pump wells CH-15B and CH-17 to cause water levels at PA-7 to decline below the Guidance Level. The recovery phase of the Long-Term Pumping Test includes groundwater injection cycles at the City of Chino Hills well CH-16. Both CH-15B and CH-16 require physical improvements to function in the Long-Term Pumping Test. The following work was performed for the Long-Term Pumping Test during the reporting period:
  - The City of Chino Hills worked on the wellhead-treatment filters at CH-15B. Pumping at the wells in the MZ-1 Managed Area did not result in water levels to decline below the Guidance Level at PA-7.

# Data Analysis and Reporting

- Began compiling and analyzing the data collected for the GLMP through December 2016.
- Began analyzing all historic EDM data collected in the Managed Area to date. The results of the data will be used to determine potential sites for the re-installation of the Daniels Horizontal Extensometer in the Managed Area.

# Northwest MZ-1 Area Investigation:

- Prepared, text, tables, and figures for the draft technical memorandum: Development and Characterization of the Baseline Management Alternative and Initial Subsidence-Management Alternative for the Northwest MZ-1 Area.
- Finalized the draft technical memorandum: Siting Study for the Pomona Extensometer.
- Prepared the draft technical specifications: Detailed Technical Specifications for the Drilling and Construction of Two Dual-Nested Piezometers for the Pomona Extensometer Facility.

# Meetings of the Ground-Level Monitoring Committee

One GLMC meeting was conducted during the reporting period:

A GLMC meeting was conducted on March 23, 2017. The meeting agenda included the following items:

- Preliminary results of the GLMP for 2016.
- Recommended scope and budget of the GLMC for FY 2017-18.





- Cost estimates for the proposed modifications to the SCADA systems at MVWD and the City of Pomona.
- Draft Technical Specifications for the Pomona Extensometer piezometers.
- Review the GLMC's next steps: finalize the recommended scope and budget for FY 2017-18 and upcoming GLMC deliverables and meetings.

# Activities Planned for April - June 2017

## Setup and Maintenance of Monitoring Facilities

• Perform monthly routine maintenance, data collection, and verification at the Ayala Park Extensometer and Chino Creek Extensometer facilities.

# Monitoring and Testing

- Perform quarterly collection, checking, and storing of piezometric and aquifer-system deformation data from the wells and extensometers shown on Figure 1.
- Collect InSAR data across the western Chino Basin from the German Aerospace Center's TerraSAR-X satellite.

# Northwest MZ-1 Area Investigation:

• Finalize the Initial Monitoring Program for the Northwest MZ-1 Area. This includes equipping up to 12 MVWD wells and 9 City of Pomona wells with SCADA system-based groundwater levels and production data monitoring capabilities.

### Data Analysis and Reporting

- Finalize the draft technical memorandum: Recommended Scope and Budget of the Ground-Level Monitoring Committee for FY 2017-18.
- Continue analyzing all historic EDM data collected in the Managed Area to date. The results of the data will be included in the draft 2016 Annual Report of the Ground-Level Monitoring Committee, along with recommendations for potential sites to re-install the Daniels Horizontal Extensometer in the Managed Area.
- Analyze data collected for the GLMP through 2016, and prepare the draft 2016 Annual Report of the Ground-Level Monitoring Committee.

# Northwest MZ-1 Area Investigation:

- Address the GLMC comments on the Initial Hydrogeologic Conceptual Model and the Monitoring and Testing Program for the Northwest MZ-1 and finalize the report. The final report will be published in May 2017.
- Prepare the draft technical memorandum: Development and Characterization of the Baseline Management Alternative and Initial Subsidence-Management Alternative for the Northwest MZ-1 Area. The draft technical memorandum will be published in June 2017.
- Finalize the draft technical specifications: Detailed Technical Specifications for the Drilling and





Construction of Two Dual-Nested Piezometers for the Pomona Extensometer Facility. The final technical specifications will be published in April 2017.

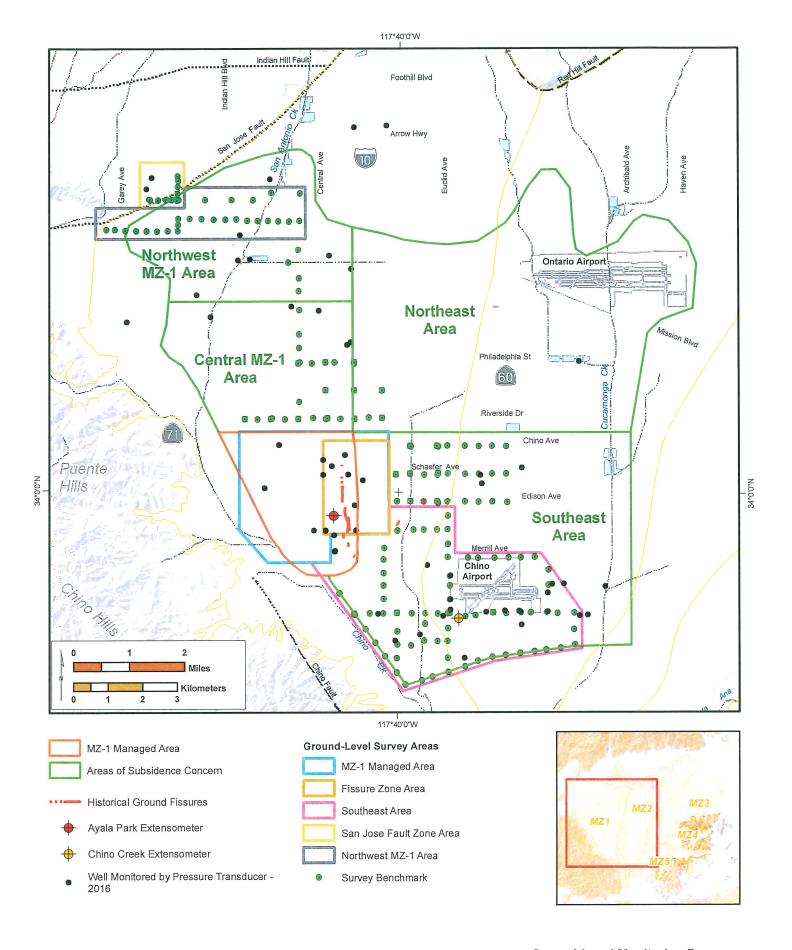
• Perform environmental analysis pursuant to CEQA and property acquisition for potential site(s) for the Pomona Extensometer Facility.

# Meetings of the Ground-Level Monitoring Committee

Two GLMC meeting are anticipated between April and June 2017. The meeting agenda items will include:

- Finalize the draft technical memorandum: Recommended Scope and Budget of the Ground-Level Monitoring Committee for FY 2017-18.
- Review and discuss the draft technical specifications for the Pomona Extensometer piezometers.
- Review and discuss the scope of work and cost estimates for modifications to the Monte Vista Water District's and the City of Pomona's SCADA systems to facilitate collection of groundwater-level and production data from wells in the Northwest MZ-1 Area.
- Review and discuss the results and conclusions from the draft Technical Memorandum: Development and Characterization of the Baseline Management Alternative Initial Subsidence-Management Alternative for the Northwest MZ-1 Area.









# **CHINO BASIN WATERMASTER**

# IV. <u>INFORMATION</u>

4. South Archibald and Chino Airport Plumes Status Report (Quarterly)

Contaminant: The primary contaminant is Trichloroethene (TCE). The maximum contaminant level (MCL) for TCE is 5 micrograms per liter ( $\mu$ g/L). The maximum TCE concentration detected in a groundwater sample collected from wells within the plume during the last five years (2012 to 2016) is 90  $\mu$ g/L.

Location: The South Archibald TCE plume is located in the southern Chino Basin within the City of Ontario. As delineated by the Chino Basin Watermaster (Watermaster) in  $2015^1$ , the extent of the plume with detectable TCE concentrations is about 11,000 feet wide and 23,000 feet long, and extends from State Route 60 on the north to Bellegrave Ave. to the south, between Haven and Turner Avenues on the east, and Grove Avenue on the west. In 2014, several parties<sup>2</sup> delineated the extent of the plume area with TCE concentrations greater than or equal to  $5 \mu g/L$ . Both plume delineations are shown in Exhibit 1.

Cleanup and Abatement Orders (CAOs): In 2005, the Santa Ana Regional Water Quality Control Board (Regional Board) issued six Draft CAOs to the Aerojet-General Corporation, The Boeing Company, Northrop Grumman Corporation, Lockheed Martin Corporation, General Electric Corporation and the United States Department of Defense; and in 2012 issued one Draft CAO jointly to the City of Ontario, City of Upland, and Inland Empire Utilities Agency (IEUA).

In September 2016, the Regional Board approved the Stipulated Settlement and CAO No. R8-2016-0016<sup>3</sup> to the parties listed above, with the exception of Northrop Grumman Corporation. The final CAO became effective upon receipt of all identified parties' signatures in November 2016.

Regulatory and Monitoring History: In the mid-1980s, the Metropolitan Water District of Southern California determined that TCE was present in private wells in the southern Chino Basin as part of the work associated with the Chino Basin Storage Program. The Regional Board confirmed this with subsequent rounds of sampling.

The Regional Board issued Draft CAOs in 2005 for six different parties who were tenants on the Ontario Airport property. On a voluntary basis, four of the parties—Aerojet-General Corporation, The Boeing Company, General Electric Company, and Lockheed Martin Corporation, collectively the ABGL parties, worked together, along with the U.S. Department of Defense, to investigate the source of the contamination. Part of the investigations included collecting water-quality samples from private

<sup>&</sup>lt;sup>3</sup> California Regional Water Quality Control Board Santa Ana Region (2016). Stipulated Settlement and Cleanup and Abatement Order No. R8-2016-0016. City of Ontario, City of Upland and Inland Empire Utilities Agency, Aeroject Rocketdyne Inc., The Boeing Company, General Electric Company, Lockheed Martin Corporation and the United States of America, Former Ontario-Upland Sewage Treatment Plant (Regional Recycling Plant No. 1) City of Ontario.





<sup>&</sup>lt;sup>1</sup> Wildermuth Environmental, Inc. (2015). Optimum Basin Management Program – 2014 State of the Basin Report. Prepared for the Chino Basin Watermaster. June 2015.

<sup>&</sup>lt;sup>2</sup> Erler & Kalinowski. (2014). Supplemental Data Report. Trichloroethene Plume. Central Chino Basin, Ontario, California. Prepared for Aerojet Rocketdyne, Boeing, General Electric, and Lockheed Martin. November 19, 2014.

wells and taps at residences, and the construction and sampling of four triple-nested monitoring wells. Alternative water systems were provided at private residences in the area where groundwater was contaminated with TCE.

In 2008, Regional Board staff conducted research pertaining to the likely source of the TCE contamination and identified discharges of wastewater that may have contained TCE to the RP-1 treatment plant and associated disposal areas to be a potential source. The Regional Board identified several industries, including some previously identified tenants of the Ontario Airport property, that likely used TCE solvents before and during the early-1970s, and discharged wastes to the Cities of Ontario and Upland sewage systems tributary to the RP-1 treatment plant and disposal areas. In 2012, an additional Draft CAO was issued by the Regional Board jointly to the City of Ontario, City of Upland, and the IEUA as the previous and current operators of the RP-1 treatment plant and disposal area (collectively RP-1 the parties).

Under the Regional Board's oversight, sampling at private residential wells and taps has been conducted approximately every two years (2007-08, 2009, 2011 and 2013-14) by multiple parties in the region where groundwater is potentially contaminated with TCE. As of 2014, all private wells and/or taps in the area of the plume have been sampled at least once since 2007. The most recent monitoring report with all this data was published in November 2014<sup>4</sup>. Alternate water systems (tanks) have been installed at residences in the area where well water contains TCE at or above 80 percent of the MCL for TCE (e.g. equal to or greater than 4  $\mu$ g/L). Residents who declined tank systems are being provided bottled water.

Watermaster routinely samples private wells in the plume area for water quality. Watermaster also conducted two rounds of split sampling with ABGL parties: one in 2009 at the four multi-port ABGL monitoring wells, and one in 2011 at private residences' wells and taps. Watermaster uses data obtained from their own monitoring efforts to delineate the plume. The most recent characterization of the plume was completed by Watermaster in 2015 for the 2014 State of the Basin Report<sup>1</sup> (see Exhibit 1).

The RP-1 parties completed the Draft Feasibility Study Report for the South Archibald Plume (Feasibility Study) in July 2015<sup>5</sup>. The Feasibility Study establishes clean-up objectives for both domestic water supply and plume remediation, and evaluates alternatives to accomplish these objectives. In August 2015, a Draft Remedial Action Plan (RAP) was concurrently prepared by the RP-1 parties<sup>6</sup> to present the preferred plume remediation and domestic water supply alternatives. A public review period followed along with two community meetings convened in September 2015 to educate the

<sup>&</sup>lt;sup>6</sup> Dudek (2015). Draft Remedial Action Plan South Archibald Plume, Ontario, California. Prepared for City of Ontario, City of Upland, and Inland Empire Utilities Agency. August 2015.





<sup>&</sup>lt;sup>4</sup> Erler & Kalinowski, Inc. (2014). Supplemental Data Report Trichloroethene Plume Central Chino Basin. Prepared for Aeroject Rocketdyne, Boeing, General Electric, and Lockheed Martin. November 19, 2014.

<sup>&</sup>lt;sup>5</sup> Dudek (2015). Draft Feasibility Study Report South Archibald Plume, Ontario, California. Prepared for City of Ontario, City of Upland, and Inland Empire Utilities Agency. July 2015.

public about the plume, the Feasibility Study and the RAP, and to solicit comments on these reports. A public repository of all pertinent documents is available online at <a href="http://tceplumecleanup.com">http://tceplumecleanup.com</a>. In November 2015, a revised Draft Feasibility Study<sup>7</sup>, RAP<sup>8</sup>, and Responses to Comments were completed to address input from the public, ABGL, and other parties.

# Recent Activity:

In September 2016, the Regional Board issued the Final CAO R8-2016-0016 collectively to the RP-1 parties and the ABGL parties. The Final CAO was adopted by all parties in November 2016, thus approving the plume remediation and domestic water supply alternatives identified in the RAP. The parties also reached a settlement agreement that aligns with the Final CAO and authorizes funding to initiate implementation of the plume remediation alternative. Project initiation of the plume remediation alternative is expected to begin in the second quarter of 2017.

The preferred plume remediation alternative identified in the Draft Feasibility Study and RAP involves the use of existing and proposed Chino Basin Desalter Authority (CDA) production wells and treatment facilities. The RP-1 parties and the CDA reached a Joint Facility Development Agreement<sup>9</sup> for implementation of a project designed to remediate the South Archibald Plume. The proposed project includes the operation of three new CDA production wells II-10, II-11, and II-12, and a dedicated pipeline to convey groundwater produced from these wells to the Desalter II treatment facility.

The City of Ontario has assumed the responsibility for implementing a domestic water supply alternative for those private residences affected by the TCE groundwater contamination that are currently receiving bottled water. The preferred domestic water supply alternative identified in the Feasibility Study and RAP is a hybrid between the installation of tank systems for some residences where water is delivered from the City of Ontario potable supply via truck deliveries, and installation of a temporary pipeline to connect some residences to the City of Ontario potable water system. The City of Ontario submitted a domestic water supply work plan <sup>10</sup> to the Regional Board in February 2017 which included a plan to offer tank systems or water system connections to residents currently relying on bottled water. The domestic water supply work plan was approved by the Regional Board on March 3, 2017 and offer letters have been sent to affected residents.

<sup>&</sup>lt;sup>10</sup> Dudek (2017). Domestic Water Supply Work Plan. South Archibald TCE Plume Ontario, California. Prepared for the City of Ontario and City of Upland. February 2017





<sup>&</sup>lt;sup>7</sup> Dudek (2015). Draft Feasibility Study Report South Archibald Plume, Ontario, California. Prepared for City of Ontario, City of Upland, and Inland Empire Utilities Agency. November 2015.

<sup>&</sup>lt;sup>8</sup> Dudek (2015). Draft Remedial Action Plan South Archibald Plume, Ontario, California. Prepared for City of Ontario, City of Upland, and Inland Empire Utilities Agency. November 2015.

<sup>&</sup>lt;sup>9</sup> Agreement dated June 22, 2015

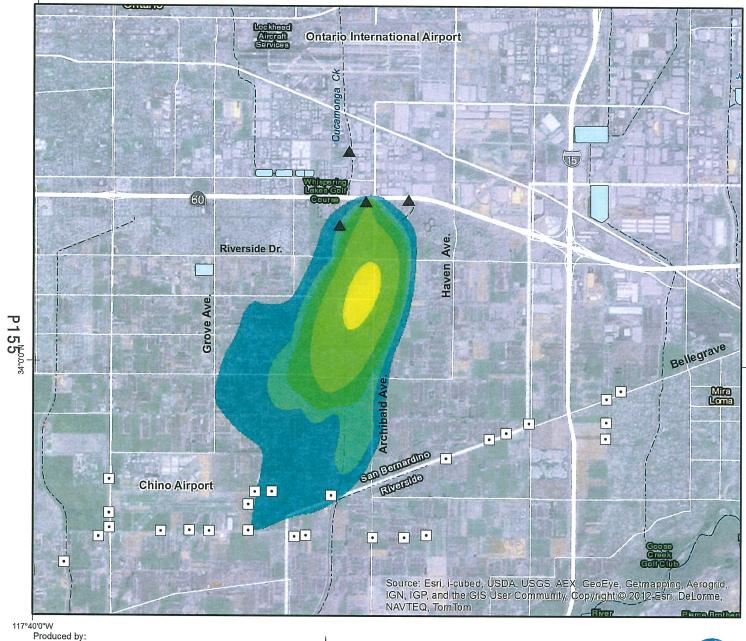
Also in February 2017, the City of Ontario submitted a final work plan<sup>11</sup> to the Regional Board for sampling of the private wells and taps within the influence of plume. The Regional Board approved<sup>12</sup> the work plan and sampling commenced in late February 2017. A monitoring report will be submitted to Regional Board by May 15, 2017.





<sup>&</sup>lt;sup>11</sup> EEC Environmental (2017). Workplan – Private Water Supply Well Sampling. Ontario California. Prepared for the City of Ontario. February 6, 2017.

<sup>&</sup>lt;sup>12</sup> Regional Water Quality Control Board. Letter from Kurt Berchtold to the City of Ontario. Private Water Supply Sampling Work Plan – Selected Private Groundwater Wells and Taps, Ontario, California. February 14, 2017.



TCE Concentration (ug/L)



- > 0 and ≤ 5
- > 5 and ≤ 10
- > 10 and ≤ 20
- > 20 and ≤ 50
- > 50 and ≤ 100

#### Other Features

- ABGL Triple-nested Monitoring Well
- Chino Desalter Authority Desalter Well
- Streams & Flood Control Channels
  - Flood Control & Conservation Basins



South Plume

# Location of the Archibald

WILDERMUTH-

23692 Birtcher Drive Lake Forest, CA 92630 949.420.3030

www.wildermuthenvironmental.com

Author: VMW Date: 8/15/2013 Name: ArchibaldSouth\_20130814



0.5



Exhibit 1

THIS PAGE

HAS
INTENTIONALLY
BEEN LEFT
BLANK
FOR PAGINATION

#### Quarterly Status Report Chino Airport Plume April 2017

Contaminants: The primary contaminant is Trichloroethene (TCE). The maximum contaminant level for TCE is 5 micrograms per liter ( $\mu$ g/L). The maximum TCE concentration detected in a groundwater sample collected from wells within the plume area during the last five years (2012 to 2016) is 830  $\mu$ g/L. Other contaminants of concern include 1,2,3-trichloropropane, 1,2-dichloroethane, 1,1-dichloroethene, cis-1,2-dichloroethene, carbon tetrachloride, and 1,4-dioxane.

Location: The Chino Airport TCE Plume is located in the southwestern portion of the Chino Basin within the City of Chino (Exhibit 1). As delineated by the Chino Basin Watermaster (Watermaster) in  $2015^1$ , the extent of the plume with detectable TCE concentrations greater than  $0.5~\mu g/L$  is about 3,500 feet wide and 12,500 feet long, extending from the Chino Airport towards the southwest to just south of Pine Avenue. The County's most recent (2016) delineation of the extent of the plume with TCE concentrations greater than or equal to  $5~\mu g/L$  is also shown in Exhibit 1. Since 2015, the County recognizes two plumes originating from the Chino Airport; the West Plume and the East Plume.

Cleanup and Abatement Orders (CAOs): The Santa Ana Regional Water Quality Control Board (Regional Board) issued CAO No. 90-134, CAO No. R8-2008-0064, and CAO No. R8-2017-0011 to the County.

Regulatory and Monitoring History: In 1990, the Regional Board issued CAO No. 90-134 to address groundwater contamination originating from the Chino Airport. From 1991 to 1992, ten inactive underground storage tanks and 310 containers of hazardous waste were removed, and 81 soil borings were drilled and sampled on the airport property. During 2003 to 2005, nine onsite monitoring wells were installed and used to collect groundwater quality samples. In 2007, the County conducted its first offsite monitoring effort, which included 22 cone penetrometer tests (CPT) and direct push borings from which water quality samples were collected. In 2008, the Regional Board issued CAO No. R8-2008-0064 requiring the County to define the lateral and vertical extent of the plume and to prepare a remedial action plan. From 2009 to 2012, 33 offsite monitoring wells were installed at 15 locations to characterize the extent of the contamination downgradient from the airport property.

From 2013 to 2014 the County conducted an extensive investigation of several areas identified for additional characterization of the soil and groundwater contamination associated with the Chino Airport. The investigative work included: piezocone-penetrometer tests; vertical-aquifer-profiling (VAP) borings with depth-discrete groundwater sampling; soil-gas probe sampling; high-resolution soil sampling and analysis; real-time data analysis; and three-dimensional contaminant distribution modeling. At the conclusion of this work, 33 groundwater monitoring wells were installed in 17 locations on and adjacent to the Airport property from September 2014 through February 2015.

<sup>&</sup>lt;sup>1</sup> Wildermuth Environmental Inc. (2015). Optimum Basin Management Program - 2014 State of the Basin Report. Prepared for the Chino Basin Watermaster. June 2015.





#### Quarterly Status Report Chino Airport Plume April 2017

The County conducts quarterly, annual, or biennial water-quality monitoring, and quarterly water-level monitoring at the 75 monitoring wells constructed to date. All the data collected by the County is posted on the Regional Board's GeoTracker website<sup>2</sup>. Conclusions from the monitoring program can be found in the semi-annual reports posted on GeoTracker. The most recent monitoring report submitted to the Regional Board was in September 2016<sup>3</sup>.

The County characterizes the extent of the plume vertically in multiple cross-sectional views, and laterally in an areal view, using the data collected from their monitoring program. The most recent characterization of the TCE plume prepared by the County was in a 2016 monitoring report<sup>3</sup>. Exhibit 1 shows the areal extent of the plume as recently delineated by the County. No groundwater remediation activities have been performed yet by the County.

The Watermaster collects groundwater-quality samples from private wells in the plume area, and at its HCMP-4 monitoring well located in the southern portion of the plume. The Chino Basin Desalter Authority (CDA) collects groundwater-quality samples from its production wells located in the plume area. Watermaster uses data from the County, CDA, and their own sampling to perform an independent characterization of the areal extent and concentration of the TCE plume. The most recent characterization of the plume completed by Watermaster was in 2015 for the 2014 State of the Basin Report<sup>1</sup> and is shown on Exhibit 1.

Recent Activity: The County completed a Draft Feasibility Study<sup>4</sup> for the Chino Airport in August 2016. The Feasibility Study identifies remedial action objectives for contaminated groundwater originating from the Chino Airport and evaluates remediation alternatives for mitigation. The recommend remediation alternative in the Feasibility Study is a groundwater pump-and-treat system to provide hydraulic containment and treatment of both the West Plume and the East Plume originating from the Chino Airport. The system consists of seven extraction wells that will produce approximately 650 gallons per minute of groundwater for treatment onsite using carbon adsorption. An air stripper may be added to the system if found necessary. The preferred option for discharge of treated groundwater is to construct a pipeline to the onsite CDA Chino-I Desalter influent pipeline. If this discharge option is not available at the time the system is constructed, the backup options are to discharge to the local surface waters or treatment plants, or to inject the water back into the groundwater basin with six injection wells at the northeast corner of the Chino Airport. Additionally, the County has proposed an interim remediation plan to construct a granular activated carbon wellhead treatment system at CDA well I-18 located at the center of the plume. Well I-18 is

<sup>&</sup>lt;sup>4</sup> Tetra Tech (2016) Draft Feasibility Study Chino Airport San Bernardino County, California. Prepared for the County of San Bernardino, Department of Architecture and Engineering. August 2016.



<sup>&</sup>lt;sup>2</sup> http://geotracker.waterboards.ca.gov/profile\_report.asp?global\_id=SL208634049

<sup>&</sup>lt;sup>3</sup> Tetra Tech (2016) Semiannual Groundwater Monitoring Report Winter and Spring 2016. Chino Airport Groundwater Assessment, San Bernardino County, California. Prepared for County of San Bernardino Department of Architecture and Engineering. September 2016.

#### Quarterly Status Report Chino Airport Plume April 2017

not currently planned for use by the CDA. The CDA is currently reviewing the proposed design and operations plan for the Well I-18 well-head treatment system.

On January 11, 2017, the Regional Board issued CAO R8-2017-0011 to the County, which supersedes CAO R8-2008-0064. The order requires that the County: submit a Final Feasibility Study within 60 days of receiving the Regional Board's comments on the Draft Feasibility Study; submit a Final Remedial Action Plan (RAP) within 60 days of the Regional Board approval of the Final Feasibility Study; implement the RAP in accordance with a Regional Board-approved schedule; and prepare and submit technical reports and work plans as the Regional Board deems necessary. The Regional Board submitted comments on the Draft Feasibility Study via email on December 23, 2016<sup>5</sup> and February 8, 2017<sup>6</sup>. The County submitted responses to the Regional Board's comments along with a revised Draft Feasibility Study on March 20, 2017<sup>7</sup>. The Regional Board reviewed the revised Draft Feasibility Study and accepted the proposed changes and responses, but submitted three additional comments on March 30, 2017<sup>8</sup> that are currently being addressed by the County.

5

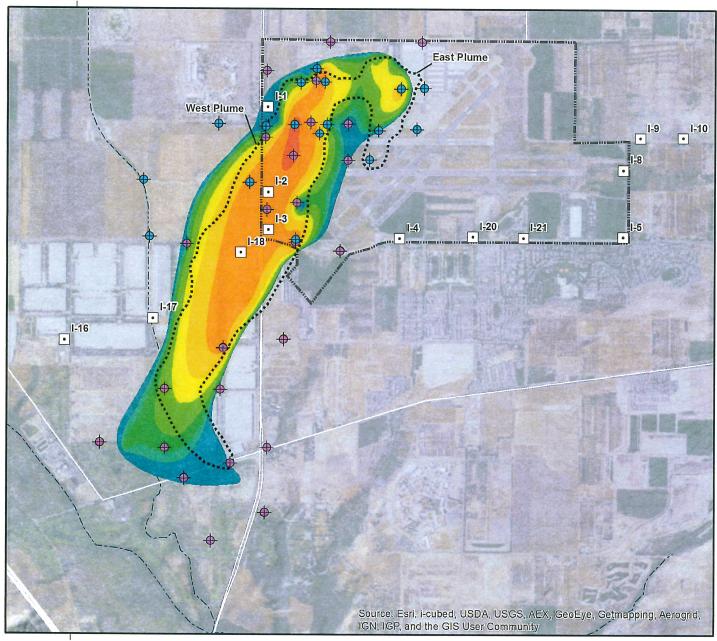
https://geotracker.waterboards.ca.gov/regulators/deliverable\_documents/5080523431/ChinoAP\_CommentsOn\_d\_FS\_23Dec2016.pdf

file:///S:/Clients/CBWM/OBMP Implementation/Water%20Quality/Point%20Sources%20of%20Concern/Chino%20Airport/20170208 AddComments Regional%20Baord FS 8Feb2017.pdf

file:///S:/Clients/CBWM/OBMP Implementation/Water%20Quality/Point%20Sources%20of%20Concern/Chino%20Airport/20170320 RTCs Draft%20FS Chino%20Airport 032017.pd

file:///S:/Clients/CBWM/OBMP Implementation/Water%20Quality/Point%20Sources%20of%20Concern/Chino%20Airport/20170330 ChinoAP SBC RTCs response30Mar2017.pdf





117°40'0"W

Prepared by:



23692 Birtcher Drive Lake Forest, CA 92630 949.420.3030 www.weiwater.com Author: VMW Date: 10/3/2016 Name: ChinoAirport\_20160707



CBWM Quarterly Status Report

Maximum TCE Concentration (μg/L) July 2009 to June 2014 (Delineated by Watermaster in the 2014 State of the Basin Report)

≤ 5 > 5 to ≤ 10

> 10 to ≤ 20

> 20 to ≤ 50

> 50 to ≤ 100

 $> 100 \text{ to } \le 200$ 

> 200 to ≤ 500

> 500

C

Extent of TCE Plume with Concentrations Greater than or Equal to 5 ug/L as Delineated by the County in 2016 Using Their Data (February 2016 Monitoring Report)

County of San Bernardino Monitoring Well (some locations have multiple wells at various depths)



Constructed Between 2003 and 2012



Constructed Between September 2014 and February 2015



Chino Basin Desalter Authority Production Well



Chino Airport Property Boundary



**Chino Airport TCE Plume** 

Exhibit 1

# **CHINO BASIN WATERMASTER**

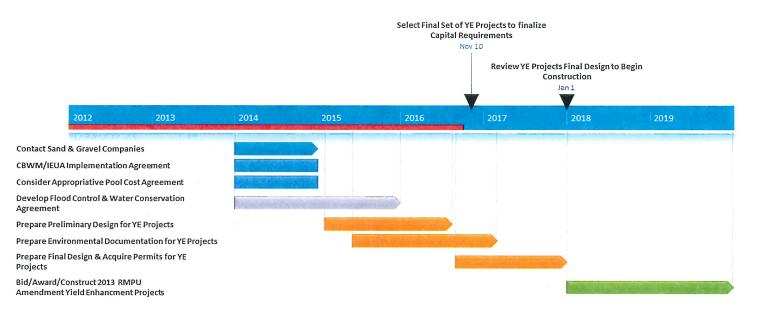
## IV. <u>INFORMATION</u>

5. RMPU Status Report (Quarterly)

#### 2013 Amendment to 2010 RMPU Implementation

#### Quarterly Status Report – April 2017

Schedule:



#### STATUS

In April 2015, the 2013 Amendment to 2010 Recharge Master Plan update Steering Committee was merged with the IEUA/Watermaster Joint Projects Committee meeting and renamed the Recharge Investigations and Projects Committee (RIPCom), and meets monthly. This was done so that progress on all recharge projects, including prior projects, RMPU Sustainability and Yield Enhancement projects, and potential new projects could be reviewed by all Pool representatives before making a recommendation to their respective Pools. Progress on all projects is provided in a separate report.

#### Year 1 - 2014

#### Yield Enhancement Projects: Contact Sand and Gravel Companies

IEUA, with the help of Watermaster stakeholders, has developed a list of haulers who may be interested in the dirt removal. Following the approval of a project's PDR, contact with the Sand and Gravel companies will be made. There are a few concerns to be addressed. Most companies prefer not to be tied to an IEUA/Watermaster schedule, rather, they would prefer to be driven by the needs of development-related construction projects. IEUA estimates having 12 potential companies interested in dirt hauling, however, the number may fluctuate as demands and future schedules change.

# <u>Yield Enhancement Projects: Develop Watermaster and IEUA Yield Enhancement Project Implementation Agreement</u>

This was completed, and the Master Agreement and Task Orders have been signed by both IEUA and Watermaster Boards.

#### Yield Enhancement Projects: Consider AP New Yield Cost Allocation Agreement

Within the Safe Yield Reset effort, it was determined that the stormwater yield from the RMPU projects will initially be part of the New Yield allocation. The cost sharing will be based on the Operating Safe Yield percentage, with an opt-out provision that would allow Fontana Water Company the first chance at that water. Section 5.1 of the 2015 Safe Yield Reset Agreement further describes the mechanisms for accounting and allocation among the Appropriative Pool Parties. As of early April 2017, the Safe Yield Reset matter is pending before the Court.

#### <u>Yield Enhancement Projects: Develop Flood Control and Water Conservation Agreement</u>

IEUA and Watermaster have met and exchanged correspondence with the San Bernardino County Flood Control District (SBCFCD) to expand the Four Party Agreement to include all facilities necessary for RMPU Implementation. IEUA, Watermaster, and SBCFCD have also met to discuss SBCFCD's anticipated permit conditions for the RMPU projects so that there would be minimal or no impact to the RMPU project's scope, budget, or schedule. IEUA and Watermaster have also met with Chino Basin Water Conservation District (CBWCD) to discuss the CBWCD facilities that are involved in the RMPU Implementation. As of April 2017, negotiations are ongoing.

#### Yield Enhancement Projects: Agreement with Property Owners

Contact with SBCFCD and CBWCD has been made through the above-mentioned process. The Sierra Basin is no longer considered a potential project due to the City of Fontana stating that the basin is to be repurposed in the future. The Lower San Sevaine (PID 17) property was sold at auction; status is "ongoing due diligence by potential buyer" until May 2017. IEUA has worked with California Steel Industries (CSI) on a wastewater issue and is discussing the terms of using that recharge basin for the project contemplated in the RMPU. CSI has expressed interest in recharging the basin with stormwater, recycled water, and other sources

of supplemental water, which the preliminary design found in the RMPU PDR will meet. As of April 2017, discussions are ongoing.

#### Years 2 and 3 - 2015 and 2016

<u>Yield Enhancement Projects: Prepare Preliminary Design of Recommended Yield Enhancement Projects</u>

The Preliminary Design effort is completed and is reported for each individual project as a separate report which is posted on Watermaster's FTP site and also accessible at this link:

http://www.cbwm.org/FTP/Recharge%20Investigations%20and%20Projects%20Committee%20(RIPCom)/Project%20PDRs/

<u>Yield Enhancement Projects: Prepare Environmental Documentation for Yield Enhancement Projects</u>

The required environmental documents for the San Sevaine Basin RMPU Project was completed in January 2016, through an IEUA Board adoption of a mitigated negative declaration on the proposed project. The required environmental documents for Lower Day Basin RMPU Project will have a similar find and action. The IEUA Board adopted the findings on April 20, 2016. The remaining RMPU projects have been addressed separately through a programmatic environmental impact report on the proposed planning level projects within the Recharge Master Plan Update document.

#### Financing Plan

The 2013 RMPU Master Plan Update Financing Plan was approved on May 26, 2016 by the Watermaster Board. The plan is posted on Watermaster's FTP site and also accessible at this link:

http://www.cbwm.org/FTP/Recharge%20Investigations%20and%20Projects%20Committee%20(RIPCom)/RMPU%20Agreements/20160512%20Financing%20Plan%20for%20the%202013%20RMPU.pdf

#### Years 3 and 4 - 2016 and 2017

#### Prepare Final Designs and Acquire Necessary Permits for Yield Enhancement

In November 2016, the Watermaster Parties selected projects to move forward for Final Design. The suite of projects are collectively identified as the Post-2014 Stormwater Recharge Projects.

Project ID	Post-2014 Stormwater Recharge Program
23a	Wineville/Jurupa/RP-3 Basins with SW Force Main Improvements
11	Victoria Basin
12	Lower Day Basin*
2	Montclair Basins
7	San Sevaine*
	<ol> <li>Upon receipt of bid results IEUA/CBWM are to confirm with the AP on project advancement prior to awarding the construction contracts.</li> <li>On Project 23a, the bid for the pump station and force main will be an optional bid item.</li> </ol>

The Final Designs for the Post-2014 Stormwater Recharge Projects are to be completed by the beginning of 2018. San Sevaine's design effort was completed in November 2016 while Lower Day, which is was initially on an accelerated schedule but met some delays, will complete Final Design by March 2018.

#### Years 5 and 6 - 2018 and 2019

#### Construct 2013 RMPU Amendment Yield Enhancement Projects

Construction of the selected RMPU projects after Final Design are anticipated to be completed by the end of 2019.

#### Monitoring, Reporting, and Accounting Long-Term Average Net New Stormwater Recharge

The due date for the third round of requests for Water Quality Management Plan (WQMPs), Design Reports, and As-Built drawings for new projects and projects built between Fiscal Years 2011 and 2016 was November 1, 2016. As of April 2017, Watermaster is working with WEI to analyze the approximately 200 WQMPs received.

#### Sustainability Projects:

Effort is underway. JCSD is the lead on this and is working with IEUA, Ontario, MVWD, and FWC to refine sustainability project opportunities. JCSD began receiving water from the City of Ontario in April 2015 per the Ontario-Jurupa In lieu Sustainability Project Agreement. With this agreement, JCSD will receive 2,000 acre-feet of Ontario's CDA allotment of water in exchange for the purchase of an equal quantity of imported water from the WFA plant for use by the City of Ontario. JCSD is also exploring other sources of imported water beyond Metropolitan Water District to diversify its water source portfolio.

The joint Vulcan/FWC project at the Vulcan Recharge Basin anticipated recharge in the Basin in early September 2015, however, due to some logistical issues it was delayed until December 21, 2015. In February 2016, Vulcan/FWC completed its 100 acre-foot recharge project. The exact amount recharged was 100.006 acre feet. In March 2017, FWC applied for an additional 500 acre-foot of Recharge. As of April 2017, the application is still in the approval process.

# **CHINO BASIN WATERMASTER**

## IV. <u>INFORMATION</u>

6. Santa Ana River Watershed Status Report (Quarterly)

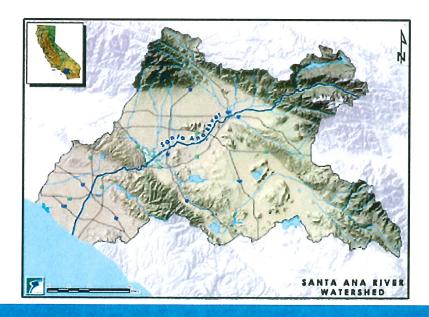
### SANTA ANA RIVER ACTIVITIES UPDATE


The Chino Basin is part of the Santa Ana River Watershed, as such, Chino Basin Watermaster participates in different activities and follows closely the happenings in the entire watershed. This document is the first of a series of periodic updates about the current activities and issues in the watershed. The updates will be classified into four different categories:

- 1. Water Quality
- 2. Basin Management
- 3. Habitat Conservation / Monitoring
- 4. Storage and Conjunctive Use

Many of the activities that take place within the watershed fall in more than one category. Below is a list of the current activities of interest in the Santa Ana River Watershed:

- Basin Monitoring Program Task Force
- Upper Santa Ana River Habitat Conservation Plan
- Prado Basin Adaptive Management Plan
- Santa Ana River Conservation and Conjunctive Use Program





The Santa Ana River is the longest river that is entirely contained in Southern California and one of the densely populated watersheds in the State of California. Some quick facts to remember about the Santa Ana River are:

- It is 96 miles long
- It has over 700 miles of tributaries
- ~6 million people live within the watershed
- The watershed encompasses 58 cities in 4 counties
- The area of the watershed is 2650 sq. miles

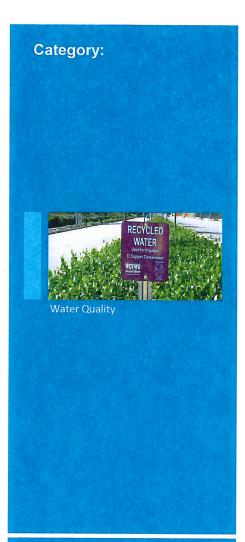


## **BASIN MONITORING PROGRAM TASK FORCE**

Chino Basin Watermaster participates in the Basin Monitoring Program Task Force (BMPTF) and collaborates with the Regional Board in developing Groundwater quality reports. Currently the Task Force is working on the following:

- Wasteload Allocation Model Update: The WLAM is a tool used by the Regional Board to determine assimilative capacity in the upper watershed. It is currently being updated by Geoscience Inc.
- Ambient Water Quality Re-computation: This is a study conducted every three years that analyzes the water quality in the entire upper watershed. It is a also part of the Maximum Benefit commitments by CBWM and IEUA. It is currently being performed by the BMPTF's consultant, CDM-Smith. The Chino North part of the study will be conducted by WEI.
- Basin Plan Amendment for Chino South Groundwater Management Zone: The task force is currently developing a Basin Plan amendment that will raise the Nitrate-N objective from 4.2 mg/L to 5.0 mg/L
- Reach 3 of the Santa Ana River was listed as an impaired body in the 303 (d) listing pursuant of the Clean Water Act for Benthic community effects. The Task Force directed its consultant to write a letter to the State Board stating that the Line of Evidence and the Beneficial uses listed did not correspond with the Basin Plan.





The Basin Monitoring Program Task Force is a watershed effort by 17 agencies administered by SAWPA. Its main task is to create periodic reports about the concentrations of TDS and Salt in the watershed and to cooperate with the Regional Water Quality Control Board to update assimilative capacities.

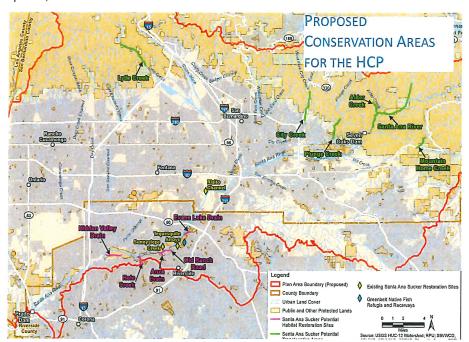


# UPPER SANTA ANA RIVER HABITAT CONSERVATION PLAN

Chino Basin Watermaster and IEUA participate in the Upper Santa Ana River Habitat Conservation Plan with other agencies in the Upper Watershed. The covered activities for Watermaster and IEUA under the HCP are the maintenance and enhancements of recharge basins under the RMPU. The group recently concluded the initial work and is starting the preparation of the Programmatic Environmental Impact Review documents.

#### Integrated Groundwater Model for the Upper Santa Ana River

UFWS and CDFW expressed interest in analyzing the effects of the proposed covered activities in the flows of the Santa Ana River. The team proposed the creation of an integrated groundwater model that would analyze the surface water and groundwater interactions in the entire Upper Watershed. This model will attempt to integrate existing groundwater models and create a single, open source, peer reviewed model, that will analyze the effects of the proposed covered activities under the HCP. CBWM expressed concern about the availability of the Chino Basin Model and the selection of a baseline that would leave out some of the management activities conducted in Chino Basin. The RFP issued in March 2017 addressed these concerns. Three proposals were received: Geoscience, Intera, and RMC, and interviews were conducted on April 6, 2017.



## Categories:



**Basin Management** 



**Habitat Conservation / Monitoring** 

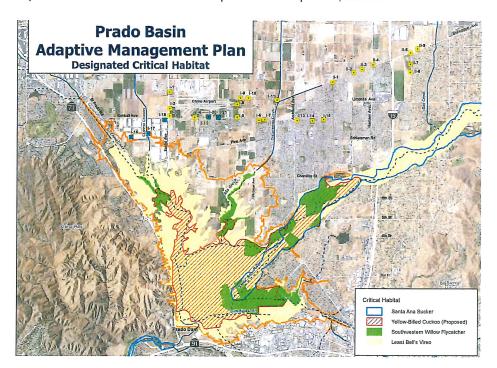
The Upper Santa Ana River **Habitat Conservation Plan** a multi-agency effort administered by San Bernardino Valley Municipal Water District. Its mission is to expedite application for incidental take permits of certain endangered species within the watershed by providing habitat restoration / conservation in the Upper Watershed.



#### PRADO BASIN ADAPTIVE MANAGEMENT PLAN

Pursuant to the Mitigation Measure 4.4-3 of the Peace II Subsequent Environmental Impact Report (SEIR), the Chino Basin Watermaster (Watermaster) and the Inland Empire Utility Agency (IEUA) implemented an Adaptive Management Plan (AMP) for the Prado Basin Habitat Sustainability Program (PBHSP) to monitor the riparian habitat in the Prado Basin as a contingency measure to ensure that the riparian habitat will not incur unforeseeable significant adverse effects from Peace II Agreement implementation. The AMP outlines a monitoring program of riparian habitat and the factors that could potentially affect the riparian habitat, which include, but are not limited to: groundwater levels, surface-water discharge, weather events, long-term climate, and annual data analysis and reporting. A key element of the AMP is its adaptive nature—Watermaster and IEUA can adjust the AMP as warranted by the data.

The Prado Basin Sustainability Committee held its first meeting of the year on March 21, 2017. In that meeting the preliminary results for the annual report and the scope of work for fiscal year 2017/2018 were presented. The draft annual report will be presented for review and comments on April 12, 2017, and a meeting to discuss the draft annual report will be held at IEUA Headquarters on April 25, 2017.



#### Categories:



Basin Management



Habitat Conservation / Monitoring

The Prado Basin Adaptive Management Plan is an extensive monitoring program funded by Watermaster parties to analyze possible effects in the Prado habitat due to Basin management activities pursuant to the Peace II agreement.



# SANTA ANA RIVER CONSERVATION AND CONJUNCTIVE USE PROGRAM


The Santa Ana River Conservation and Conjunctive Use Program (SARCCUP) is a watershed-wide initiative with up to \$100M funding provided by Prop 1 and Prop 84 with matching funds from each agency. It consists in four different initiatives aimed at improving water reliability while enhancing conservation in the region. The four components of SARCCUP are:

- Santa Ana Sucker Habitat Restoration
- Arundo Removal
- Water Conservation measures
- Conjunctive Use Program

The conjunctive use program envisions the creation of three water banks: Bunker Hill / San Bernardino Basin, San Jacinto Basin and Chino Basin. Among the three, the Chino Basin Waterbank will be the largest, storing up to 96 thousand AF over a period of three years.

The agencies are currently developing the Programmatic Environmental Impact Review documents and simultaneously analyzing the projects that will be needed for the optimization of water conveyance and storage in the watershed. The PEIR is expected to be out for review during the summer of 2017. Agreements with CBWM will be needed for storage and recovery programs in the Chino Basin; the development of these will start in summer 2017.





Santa The Ana River Conservation and Conjunctive Use Program is a watershed-wide initiative by the 5 SAWPA member agencies to improve reliability and resiliency of the water supply in the region by developing a regional storage recovery program that will allow banking of up to 500 thousand AF during wet years.



#### **CONCLUSIONS**

The Chino Basin is a very important component of the Santa Ana River hydrology. The symbiotic relationship between these two water bodies is vital for the environmental and economic security of the region. Given the importance of this relationship, Watermaster is committed to monitoring and participating in the various activities and issues within the Santa Ana River watershed.

The current happenings could decrease the flows to the river due to recycling and reuse water activities in the Upper Watershed, and could also have an adverse impact on water quality if nitrate objectives are changed.

SARCCUP is an ambitious project that, if implemented, will open the door for storage and recovery programs for outside parties in the Chino Basin. While the spirit of the program is to improve the region's water supply reliability during dry years, it poses a challenge to storage management in Chino Basin.

Watermaster will continue to be an active participant in the activities performed in the watershed and will work cooperatively with the members of the region to ensure the best and most equitable use of our water resources.



