

NOTICE OF MEETING

Thursday, July 18, 2019

9:00 a.m. - Advisory Committee Meeting

AT THE CHINO BASIN WATERMASTER OFFICES 9641 San Bernardino Road Rancho Cucamonga, CA 91730 (909) 484-3888

Thursday, July 18, 2019

9:00 a.m. - Advisory Committee Meeting

AGENDA

CHINO BASIN WATERMASTER ADVISORY COMMITTEE MEETING

9:00 a.m. – July 18, 2019

Ms. Teri Layton, Chair

Mr. Brian Geye, Vice-Chair

At The Offices Of

Chino Basin Watermaster

9641 San Bernardino Road

Rancho Cucamonga, CA 91730

<u>AGENDA</u>

CALL TO ORDER

AGENDA - ADDITIONS/REORDER

I. CONSENT CALENDAR

Note: All matters listed under the Consent Calendar are considered to be routine and non-controversial and will be acted upon by one motion in the form listed below. There will be no separate discussion on these items prior to voting unless any members, staff, or the public requests specific items be discussed and/or removed from the Consent Calendar for separate action.

A. MINUTES

Approve as presented:

1. Minutes of the Advisory Committee Meeting held June 20, 2019 (Page 1)

B. FINANCIAL REPORTS

Receive and file as presented:

- 1. Cash Disbursements for the month of May 2019 (Page 5)
- 2. Watermaster VISA Check Detail for the month of May 2019 (Page 19)
- 3. Combining Schedule for the Period July 1, 2018 through May 31, 2019 (Page 23)
- 4. Treasurer's Report of Financial Affairs for the Period May 1, 2019 through May 31, 2019 (*Page 27*)
- 5. Budget vs. Actual Report for the Period July 1, 2018 through May 31, 2019 (Page 31)

C. APPLICATION FOR RECHARGE – FONTANA WATER COMPANY (MAR) (Page 57)

Recommend to the Watermaster Board to approve Fontana Water Company's Application for Recharge and direct Watermaster staff to account for this supplemental water recharged in Fontana Water Company's existing Local Supplemental Storage account.

D. APPLICATION FOR RECHARGE – FONTANA WATER COMPANY (VULCAN) (Page 79)

Recommend to the Watermaster Board to approve Fontana Water Company's Application for Recharge and direct Watermaster staff to account for this supplemental water recharged in Fontana Water Company's existing Local Supplemental Storage account.

E. CONSIDERATION OF APPLICATION FOR LOCAL STORAGE AGREEMENTS – OVERLYING (NON-AGRICULTURAL) POOL (Page 99)

Recommend to the Watermaster Board to approve the storage agreements.

II. BUSINESS ITEMS

A. OBMP UPDATE STATUS REPORT- COURT PLEADING (Page 107)

Provide advice and assistance to Watermaster regarding the draft Status Report Regarding Update to the Optimum Basin Management Program.

III. REPORTS/UPDATES

A. LEGAL COUNSEL REPORT

1. Rules and Regulations 2019 Update

B. ENGINEER REPORT

- 1. GLMC Activities
- 2. 2020 Safe Yield Reset

C. CFO REPORT

1. Audit of FY 2017/18 Groundwater Recharge O&M Expenses

D. GM REPORT

- 1. Status Report: OBMP Update
- 2. Status Report: Storage Management Plan
- 3. Status Report: Revised Assessment Package Process
- 4. Ely 3 Basin
- 5. Business Plan
- 6. Other

E. INLAND EMPIRE UTILITIES AGENCY

- 1. MWD Update (Written) (Page 115)
- 2. State and Federal Legislative Reports (Written) (Page 117)
- 3. Community Outreach/Public Relations Report (Written) (Page 157)

F. METROPOLITAN MEMBER AGENCY REPORTS

IV. INFORMATION

1. Cash Disbursements for June 2019 (Page 161)

V. COMMITTEE MEMBER COMMENTS

VI. OTHER BUSINESS

VII. CONFIDENTIAL SESSION - POSSIBLE ACTION

A Confidential Session may be held during the Advisory Committee meeting for the purpose of discussion and possible action.

VIII. FUTURE MEETINGS AT WATERMASTER

7/18/19	Thu	8:00 a.m.	Appropriative Pool Strategic Planning (Confidential Session Only)
7/18/19	Thu	9:00 a.m.	Advisory Committee
7/18/19	Thu	9:30 a.m.	Recharge Investigations and Projects Committee (RIPCom)
7/18/19	Thu	10:30 a.m.	Storage Management Plan – Workshop #2
7/25/19	Thu	11:00 a.m.	Watermaster Board
7/31/19	Wed	9:30 a.m.	OBMP Update – Listening Session 5

NOTE: Watermaster will not be holding its regularly scheduled meetings in August 2019 and can host special meetings upon request.

ADJOURNMENT

I. CONSENT CALENDAR A. MINUTES

1. Advisory Committee Meeting held on June 20, 2019

DRAFT MINUTES CHINO BASIN WATERMASTER ADVISORY COMMITTEE MEETING

June 20, 2019

The Advisory Committee meeting was held at the offices of the Chino Basin Watermaster located at 9641 San Bernardino Road, Rancho Cucamonga, CA on June 20, 2019.

ADVISORY COMMITTEE MEMBERS PRESENT

APPROPRIATIVE POOL

Teri Layton, Chair San Antonio Water Company

Dave Crosley City of Chino

Chris Berch Jurupa Community Services District

Van Jew Monte Vista Water District

Chris Diggs
Courtney Jones for Scott Burton
City of Ontario
City of Ontario

Steve Ledbetter for Rosemary Hoerning

Josh Swift

City of Upland
Fontana Union Water Company

Cris Fealy Fontana Water Company

Eduardo Espinoza for John Bosler Cucamonga Valley Water District

Ron Craig City of Chino Hills

NON-AGRICULTURAL POOL

Brian Geye, Vice-Chair California Speedway Corporation

AGRICULTURAL POOL

Jeff Pierson, 2nd Vice-Chair Crops

Pete Hall State of California – CIM

Bob Feenstra Dairy

WATERMASTER BOARD MEMBER PRESENT

Eunice Ulloa City of Chino

WATERMASTER STAFF PRESENT

Peter Kavounas General Manager
Joseph Joswiak Chief Financial Officer

Edgar Tellez Foster

Anna Nelson

Executive Services Director/Board Clerk
Frank Yoo

Water Resources Senior Associate

Justin Nakano Water Resources Senior Associate

WATERMASTER CONSULTANTS PRESENT

Brad Herrema Brownstein Hyatt Farber Schreck, LLP

Andy Malone Wildermuth Environmental, Inc.

OTHERS PRESENT

Tim Kellett Three Valleys Municipal Water District
Matthew Litchfield Three Valleys Municipal Water District

Rick Rees Wood plc

Brandon Goshi Metropolitan Water District

CALL TO ORDER

Chair Layton called the Advisory Committee meeting to order at 9:00 a.m.

AGENDA - ADDITIONS/REORDER

None

I. CONSENT CALENDAR

A. MINUTES

Approve as presented:

1. Minutes of the Advisory Committee Meeting held May 16, 2019

B. FINANCIAL REPORTS

Receive and file as presented:

- 1. Cash Disbursements for the month of April 2019
- 2. Watermaster VISA Check Detail for the month of April 2019
- 3. Combining Schedule for the Period July 1, 2018 through April 30, 2019
- 4. Treasurer's Report of Financial Affairs for the Period April 1, 2019 through April 30, 2019
- 5. Budget vs. Actual Report for the Period July 1, 2018 through April 30, 2019

C. WATER TRANSACTIONS

Provide advice and assistance to the Watermaster Board on the proposed transaction:

The purchase of 7,500.000 acre-feet of water from the Cucamonga Valley Water District to Fontana Water Company. This purchase is made from Cucamonga Valley Water District's Annual Production Right/Operating Safe Yield first, then any additional from Excess Carryover.

(0:00:27)

Motion by Mr. Dave Crosley, seconded by Ms. Courtney Jones, and by unanimous vote **Moved to approve the Consent Calendar as presented.**

II. BUSINESS ITEMS

A. 2018 PRADO BASIN HABITAT SUSTAINABILITY COMMITTEE ANNUAL REPORT

Recommend the Watermaster Board to receive and file.

(0:00:46) Mr. Malone offered the same presentation that was given at the Pools meetings last week. The Committee declined to have the presentation provided again.

(0:01:15)

Motion by Mr. Jeff Pierson, seconded by Mr. Ron Craig, and by unanimous vote **Moved to approve Business Item II.A. as presented.**

III. REPORTS/UPDATES

A. LEGAL COUNSEL REPORT

- 1. June 7, 2019 Hearing
- 2. Rules and Regulations 2019 Update

(0:01:33) Mr. Herrema gave a report. A discussion ensued.

B. ENGINEER REPORT

- 1. State of the Basin Report Water Quality
- 2. Pomona Extensometer Update

(0:03:59) Mr. Malone offered the same report that was given at the Pools meetings last week. The Committee declined to have the report provided again.

C. CFO REPORT

1. Upcoming FY 2018/19 Budget Amendment

(0:04:16) Mr. Joswiak stated that there were no changes to his report since the Pools meetings last week.

D. GM REPORT

- 1. Status Report: OBMP Update
- 2. Status Report: Storage Management Plan
- 3. Status Report: Revised Assessment Package Process
- 4. 2020 Safe Yield Reset
- 5. Ely 3 Basin
- 6. Other

(0:04:31) Mr. Kavounas gave a report on Items III.D.1. and III.D.2. and stated that there is nothing further to add for Item III.D.3.

(0:06:20) Ms. Nelson gave a report on Item III.D.4.

(0:07:09) Mr. Kavounas stated that there is nothing further to report for Item III.D.4. He also gave a report on a letter regarding *Occurrence of PFAS in the Orange County Groundwater Basin and the Santa Ana River* from Orange County Water District and stated that the correspondence was available as a handout on the back table of the Board Room. A discussion ensued.

E. INLAND EMPIRE UTILITIES AGENCY

- 1. MWD Update (Written)
- 2. State and Federal Legislative Reports (Written)
- 3. Community Outreach/Public Relations Report (Written)

(0:14:33) Mr. Brandon Goshi from Metropolitan Water District gave a presentation on water supply. A discussion ensued.

F. METROPOLITAN MEMBER AGENCY REPORTS

Mr. Litchfield introduced Three Valleys Municipal Water District's new Chief Water Resources Officer, Mr. Tim Kellett. He announced that the Three Valleys Municipal Water District's Board adopted the Resolution in support of the OBMP Update and that its Board will be going dark for July and August 2019.

IV. INFORMATION

1. Cash Disbursements for May 2019

V. COMMITTEE MEMBER COMMENTS

None

VI. OTHER BUSINESS

None

VII. CONFIDENTIAL SESSION - POSSIBLE ACTION

None

VIII. FUTURE MEETINGS AT WATERMASTER

6/20/19	-Thu-	- 8:00 a.m	Appropriative Pool Strategic Planning (Confidential Session Only) Cancelled
6/20/19	Thu	9:00 a.m.	Advisory Committee
6/20/19	Thu	9:30 a.m.	Storage Management Plan – Workshop #1
6/27/19	Thu	10:00 a.m.	Joint IEUA/CBWM Board Meeting
6/27/19	Thu	11:00 a.m.	Watermaster Board

(0:30:02) Mr. Kavounas announced that the Joint IEUA/CBWM Board Meeting will be held on June 27, 2019 at 10:00 a.m. to discuss the OBMP Update, IEUA's IRP Phase 2, and the Chino Basin Project.

ADJOURNMENT

Chair Layton adjourned the Advisory Committee meeting at 9:30 a.m.

	Secretary:	
Approved:		

I. CONSENT CALENDAR

B. FINANCIAL REPORTS

- 1. Cash Disbursements for the month of May 2019
- 2. Watermaster VISA Check Detail for the month of May 2019
- 3. Combining Schedule for the Period July 1, 2018 through May 31, 2019
- 4. Treasurer's Report of Financial Affairs for the Period May 1, 2019 through May 31, 2019
- 5. Budget vs. Actual Report for the Period July 1, 2018 through May 31, 2019



9641 San Bernardino Road, Rancho Cucamonga, Ca 91730 Tel: 909.484.3888 Fax: 909.484.3890 www.cbwm.org

PETER KAVOUNAS, P.E.General Manager

STAFF REPORT

DATE:

July 18, 2019

TO:

Advisory Committee

SUBJECT:

Cash Disbursement Report - Financial Report B1 (May 31, 2019)

SUMMARY

Issue: Record of Cash Disbursements for the month of May 2019.

Recommendation: Receive and file Cash Disbursements for May 2019 as presented.

Financial Impact: Funds disbursed were included in the FY 2018/19 "Amended" Watermaster

Budget.

Future Consideration

Advisory Committee - July 18, 2019: Receive and File

Watermaster Board - July 25, 2019: Receive and File (Normal Course of Business)

ACTIONS:

Appropriative Pool – July 11, 2019: Received and filed

Non-Agricultural Pool – July 11, 2019: Moved unanimously to receive and file, without approval Agricultural Pool – July 11, 2019: Received and filed

Advisory Committee – July 18, 2019:

Watermaster Board – July 25, 2019:

BACKGROUND

A monthly cash disbursement report is provided to keep all members apprised of Watermaster expenditures.

DISCUSSION

Total cash disbursements during the month of May 2019 were \$947,650.97.

The most significant expenditures during the month were to Three Valleys Municipal Water District in the amount of \$459,025.40 (check number 21489 dated May 22, 2019); Brownstein Hyatt Farber Schreck in the amount of \$95,073.25 (check number 21443 dated May 1, 2019); and to two of the three Overlying (Non-Agricultural) Pool members who sold Exhibit "G" water in the amounts of \$88,407.72 and \$40,888.57 (check number 21458 dated May 3, 2019 and check number 20456 dated May 3, 2019).

ATTACHMENTS

1. Financial Report - B1

	Туре	Date	Num	Name	Memo	Account	Paid Amount
	Bill Pmt -Check	05/01/2019	21443	BROWNSTEIN HYATT FARBER SCHRECK		1012 ⋅ Bank of America Gen'l Ckg	
	Bill	03/31/2019	757132		757132	6078 · BHFS Legal - Miscellaneous	26,605.80
					ELY 3 Basin/Kaiser	6078 · BHFS Legal - Miscellaneous	336.15
					Angelica BK	6078 · BHFS Legal - Miscellaneous	53.10
					Mileage/Parking Expenses	8375 · BHFS Legal - Appropriative Pool	13.05
					Mileage/Parking Expenses	8475 · BHFS Legal - Agricultural Pool	13.05
					Mileage/Parking Expenses	8575 · BHFS Legal - Non-Ag Pool	13.04
	Bill	03/31/2019	757133		457(f) Plan Regulations	6073 · BHFS Legal - Personnel Matters	324.90
	Bill	03/31/2019	757134		757134	6907.34 · Santa Ana River Water Rights	2,396.70
	Bill	03/31/2019	757135		757135	6907.33 · Desalter/Hydraulic Control	89.10
	Bill	03/31/2019	757136		757136	6907.36 · Santa Ana River Habitat	5,380.20
	Bill	03/31/2019	757137		757137	6275 · BHFS Legal - Advisory Committee	1,069.20
	Bill	03/31/2019	757138		757138	6375 · BHFS Legal - Board Meeting	4,293.00
					Lodging 02/26/19	6375 · BHFS Legal - Board Meeting	225.00
					Lodging 03/28/19	6375 · BHFS Legal - Board Meeting	225.00
	Bill	03/31/2019	757139		757139	8375 · BHFS Legal - Appropriative Pool	1,024.65
	Bill	03/31/2019	757140		757140	8475 · BHFS Legal - Agricultural Pool	1,024.65
	Bill	03/31/2019	757141		757141	8575 · BHFS Legal - Non-Ag Pool	1,024.65
ס	Bill	03/31/2019	757142		757142	6071 · BHFS Legal - Court Coordination	1,011.15
7					Delivery/Ground Transportation 03/15/19	6071 · BHFS Legal - Court Coordination	150.00
					Delivery/Ground Transportation 03/21/19	6071 · BHFS Legal - Court Coordination	150.00
	Bill	03/31/2019	757143		757143	6907.39 · Recharge Master Plan	79.65
					Mileage/Parking Expenses	6907.39 · Recharge Master Plan	39.14
	Bill	03/31/2019	757144		757144	6907.41 · Prado Basin Habitat Sustain	2,828.25
					Mileage/Parking Expense	6907.41 · Prado Basin Habitat Sustain	39.14
	Bill	03/31/2019	757145		757145	6907.42 · Initial Safe Yield Recalc	40,486.05
					Lodging 02/01/19	6907.42 · Initial Safe Yield Recalc	225.00
					Lodging 02/20/19	6907.42 · Initial Safe Yield Recalc	225.00
					Mileage/Parking Expense	6907.42 · Initial Safe Yield Recalc	59.99
	Bill	03/31/2019	757146		757146	6907.45 · OBMP Update	5,629.50
					Mileage/Parking Expense	6907.45 · OBMP Update	39.14
TOTA	L						95,073.25
	Bill Pmt -Check	05/03/2019	21444	ACCENT COMPUTER SOLUTIONS, INC.	127564	1012 · Bank of America Gen'l Ckg	
	Bill	04/19/2019	127564	·	Monthly service - May 2019	6052.4 · IT Managed Services	4,116.00
					Overwatch - May 2019	6052.5 · IT Data Backup/Storage	699.00
					OmniCloud - May 2019	6052.5 · IT Data Backup/Storage	117.00
			•		Office 365 subscriptions - May 2019	6052.4 IT Managed Services	99.00
					Image Office Storage (per GB, per month)	6052.5 · IT Data Backup/Storage	815.11
TOTA	L				2 " " " " " " " " " " " " " " " " " " "	, <u>-</u>	5,846.11

	Туре	Date	Num	Name	Memo	Account	Paid Amount
	Bill Pmt -Check	05/03/2019	21445	CAMACHO, MICHAEL	Board Member Compensation	1012 · Bank of America Gen'l Ckg	
	Bill	04/30/2019	3/28 Board Mtg	oranizario, informazi	3/28/19 Board Meeting	6311 · Board Member Compensation	125.00
TOTA					ciaci, io positi modalig		125.00
	Bill Pmt -Check	05/03/2019	21446	CD CATERING & EVENT SERVICES	9515	1012 · Bank of America Gen'l Ckg	
	Bill	04/24/2019	9515	•	Lunch for 4/24/19 Watermaster Board meeting	6312 · Meeting Expenses	681.50
TOTA	L						681.50
	Bill Pmt -Check	05/03/2019	21447	CENTURYLINK	79812782	1012 · Bank of America Gen'l Ckg	
	Bill	04/29/2019	79812782		4/17/19-5/16/19	6053 · Internet Expense	1,060.41
TOTA	L						1,060.41
	Bill Pmt -Check	05/03/2019	21448	EUROFINS EATON ANALYTICAL		1012 · Bank of America Gen'l Ckg	
	Bill	04/16/2019	L0442821		L0442821	7108.41 · Hydraulic Control - PBHSP	350.00
	Bill	04/16/2019	L0443229		L0443229	7108.41 · Hydraulic Control - PBHSP	700.00
TOTA	L				•		1,050.00
							•
	Bill Pmt -Check	05/03/2019	21449	PETTY CASH	2787-2799	1012 · Bank of America Gen'l Ckg	
Р8	Bill	04/30/2019	2787-2799		Mileage reimbursement	6909.1 · OBMP Meetings	145.27
					Miscellaneous reimbursements	6141.1 · Meeting Supplies	67.03
					Miscellaneous office supplies	6031.7 · Other Office Supplies	39.95
					Parking-Guasti, supplies for staff spring picnic	6141.3 · Admin Meetings	108.81
TOTA	L						361.06
	Bill Pmt -Check	05/03/2019	21450	PIERSON, JEFFREY	Board and Ag Pool Member Compensation	1012 · Bank of America Gen'l Ckg	
	Bill	04/30/2019	3/14 Ag Pool Mtg		3/14/19 Ag Pool meeting	8411 · Ag Pool Member Compensation	25.00
					3/14/19 Ag Pool meeting	8470 · Ag Meeting Attend -Special	100.00
	Bill	04/30/2019	3/21 Advisory Comm		3/21/19 Advisory Committee meeting	8411 · Ag Pool Member Compensation	25.00
					3/21/19 Advisory Committee meeting	8470 · Ag Meeting Attend -Special	100.00
	Bill	04/30/2019	3/21 RIPCom Mtg		3/21/19 RIPCom meeting	8411 · Ag Pool Member Compensation	25.00
					3/21/19 RIPCom meeting	8470 · Ag Meeting Attend -Special	100.00
	Bill	04/30/2019	3/06 Conf Call		3/06/19 Admin mtg - Conf call w/GM	6311 · Board Member Compensation	125.00
	Bill	04/30/2019	3/13 Conf Call		3/13/19 Admin mtg - Conf call w/GM	6311 · Board Member Compensation	125.00
	Bill	04/30/2019	3/15 Court Hearing		3/15/19 Court Hearing	6311 · Board Member Compensation	125.00
	Bill	04/30/2019	3828 Board Mtg		3/28/19 Board Meeting	6311 · Board Member Compensation	125.00
TOTA	L						875.00
	Bill Pmt -Check	05/03/2019	21451	PRINTING RESOURCES	65790	1012 · Bank of America Gen'l Ckg	
	Bill	04/23/2019	65790		Nameplates - J. Wilson, C.Gregory	6031.7 · Other Office Supplies	66.31
TOTA	L						66.31

	Туре	Date	Num	Name	Memo	Account	Paid Amount
	Bill Pmt -Check	05/03/2019	21452	STANDARD INSURANCE CO.	Policy # 00-649299-0009	1012 · Bank of America Gen'l Ckg	
	Bill	04/30/2019	006492990009		Policy # 00-649299-0009	60191 · Life & Disab.Ins Benefits	857.37
TOTAL							857.37
	Bill Pmt -Check	05/03/2019	21453	UNITED HEALTHCARE	052558328640	1012 · Bank of America Gen'l Ckg	
	Bill	04/23/2019	052558328640		Dental Insurance Premium - May 2019	60182.2 · Dental & Vision Ins	744.12
TOTAL	-						744.12
	Bill Pmt -Check	05/03/2019	21454	VERIZON WIRELESS	9828071195	1012 · Bank of America Gen'l Ckg	
	Bill	04/29/2019	9828071195		Acct #642073270-00001	7103.7 · Grdwtr Qual-Computer Svc	100.04
TOTAL	-						100.04
	Bill Pmt -Check	05/03/2019	21455	VISION SERVICE PLAN	00-101789-0001	1012 ⋅ Bank of America Gen'l Ckg	
	Bill	04/19/2019	00101789		Vision Insurance Premium - May 2019	60182.2 · Dental & Vision Ins	88.20
TOTAL	-						88.20
	Bill Pmt -Check	05/03/2019	21456	AUTO CLUB SPEEDWAY	Exhibit G Water	1012 ⋅ Bank of America Gen'l Ckg	
	Bill	05/03/2019			Exhibit G Water Payment - Seller	5107 · Exhibit "G" Non-Ag Pool Water	40,888.57
10 17AL	-						40,888.57
	Bill Pmt -Check	05/03/2019	21457	MONTE VISTA WATER DIST	Exhibit G Water	1012 · Bank of America Gen'l Ckg	
	Bill	05/03/2019			Exhibit G Water Payment - Seller	5107 · Exhibit "G" Non-Ag Pool Water	1,703.71
TOTAL	- ·						1,703.71
	Bill Pmt -Check	05/03/2019	21458	NRG CALIFORNIA SOUTH LLP	Exhibit G Water	1012 · Bank of America Gen'l Ckg	
	Bill	05/03/2019			Exhibit G Water Payment - Seller	5107 · Exhibit "G" Non-Ag Pool Water	88,407.72
TOTAL	-					•	88,407.72
	General Journal	05/03/2019	05/03/2019	ADP, LLC	ADP Payroll Service for 04/20/19-534509867	1012 · Bank of America Gen'l Ckg	
					ADP Payroll Service for 04/20/19-534509867	1012 · Bank of America Gen'l Ckg	155.50
TOTAL	-						155.50
	General Journal	05/04/2019	05/04/2019	Payroli and Taxes for 04/21/19-05/04/19	Payroll and Taxes for 04/21/19-05/04/19	1012 · Bank of America Gen'l Ckg	
					Direct Deposits for 04/21/19-05/04/19	1012 · Bank of America Gen'l Ckg	29,220.23
					Payroll Taxes for 04/21/19-05/04/19	1012 · Bank of America Gen'l Ckg	9,530.46
				ICMA-RC	457(f) EE Deductions for 04/21/19-05/04/19	1012 · Bank of America Gen'l Ckg	5,166.72
TOTAI				ICMA-RC	401(a) EE Deductions for 04/21/19-05/04/19	1012 ⋅ Bank of America Gen'l Ckg	1,481.89 45,399.30
IOIAI	.						10,000.00
	Bill Pmt -Check	05/07/2019	ACH 050719	CALPERS	1394905143	1012 · Bank of America Gen'l Ckg	

	Type	Date	Num	Name	Memo	Account	Paid Amount
	Bill	04/15/2019	1394905143		Medical Insurance Premium - May 2019	60182.1 · Medical Insurance	8,287.63
TOTA	L						8,287.63
	Bill Pmt -Check	05/08/2019	21459	COSTCO WHOLESALE	VOID:	1012 · Bank of America Gen'l Ckg	0.00
TOTA						3	0.00
	Bill Pmt -Check	05/08/2019	21460	COSTCO WHOLESALE		1012 ⋅ Bank of America Gen'l Ckg	
	Bill	05/08/2019			Purchase shelving for Annex	6031.7 · Other Office Supplies	969.69
TOTA	L						969.69
	Bill Pmt -Check	05/00/2040	24.404	DOWCOCK DODEDT	Donal Marshay Communication	4042 - Pauls of Amoring Coull Clea	
	Bill	05/09/2019 04/18/2019	21461 4/18 RIPCom Mtg	BOWCOCK, ROBERT	Board Member Compensation 4/18/19 RIPCom Meeting	1012 · Bank of America Gen'l Ckg 6311 · Board Member Compensation	125.00
	Bill	04/25/2019	4/25 Board Mtg		4/25/19 Board Meeting	6311 · Board Member Compensation	125.00
TOTA		0-1/20/2010	4725 Board Mig		4/20/ 10 Bodia Mocaling	Soft Board Monipol Componedicin	250.00
	Bill Pmt -Check	05/09/2019	21462	CITY OF POMONA	Board Member Compensation	1012 · Bank of America Gen'l Ckg	
	Bill	04/11/2019	4/11 Appro Pool Mtg		Poulsen-4/11/19 Appropriative Pool Meeting	6311 · Board Member Compensation	125.00
	Bill	04/18/2019	4/18 Advisory Comm		Poulsen-4/18/19 Advisory Committee Meeting	6311 · Board Member Compensation	125.00
	Bill	04/25/2019	4/25 Board Meeting		Poulsen-4/25/19 Board meeting	6311 · Board Member Compensation	125.00
TOTA	L						375.00
0							
	Bill Pmt -Check	05/09/2019	21463	EGOSCUE LAW GROUP, INC.	12311	1012 · Bank of America Gen'l Ckg	40,007,50
TOT 4	Bill	04/30/2019	12311		Ag Pool Legal Services - April 2019	8467 · Ag Legal & Technical Services	13,337.50
TOTA	L						13,337.30
	Bill Pmt -Check	05/09/2019	21464	FILIPPI, GINO	Board Member Compensation	1012 · Bank of America Gen'l Ckg	
	Bill	04/23/2019	4/23 Budget Review		4/23/19 Budget Review meeting	6311 · Board Member Compensation	125.00
	Bill	04/25/2019	4/25 Board Meeting		4/25/19 Board Meeting	6311 · Board Member Compensation	125.00
TOTA	L						250.00
	Bill Pmt -Check	05/09/2019	21465	KUHN, BOB	Board Member Compensation	1012 · Bank of America Gen'l Ckg	125.00
	Bill	04/01/2019	4/01 JPIA/ACWA Cal		4/01/19 Risk Management Committee	6311 · Board Member Compensation	125.00
	Bill	04/11/2019	4/11 CB Water Issues		4/11/19 Update on Chino Basin water issues	6311 · Board Member Compensation	125.00
	Bill	04/18/2019	4/18 Advisory Comm		4/18/19 Advisory Committee meeting	6311 · Board Member Compensation 6311 · Board Member Compensation	125.00
	Bill	04/23/2019	4/23 Board Agenda		4/23/19 Board Agenda preview call 4/25/19 Board meeting	6311 · Board Member Compensation	125.00
TOTA	Bill	04/25/2019	4/25 Board meeting		4/25/19 Boald Meeting	0011 Board Wellber Compensation	625.00
IOIA	L						020.00
	Bill Pmt -Check	05/09/2019	21466	PREMIERE GLOBAL SERVICES	27586376	1012 · Bank of America Gen'l Ckg	
	Bill	04/30/2019	27586376		Assessment package review call on 3/27	6909.1 · OBMP Meetings	13.89
					WQ Colloquium call on 4/09	6909.1 · OBMP Meetings	8.22

	Туре	Date	Num	Name	Memo	Account	Paid Amount
		The state of the s	Control of the contro		Non-Ag Pool meeting call on 4/11	8512 · Meeting Expense	13.74
					Review draft PBHSC annual report call on 4/16	6909.1 · OBMP Meetings	20.17
					WQ Colloquium call on 4/23	6909.1 · OBMP Meetings	6.22
					Appropriative Pool special mtg. call on 4/25	8312 · Meeting Expenses	7.27
					Fee - General	6022 · Telephone	39.00
					Fee - Confidential	6022 · Telephone	39.00
					WM coordination call on 4/03	6909.1 · OBMP Meetings	14.86
					WM coordination call on 4/08	6909.1 · OBMP Meetings	24.46
					WQ Colloquium call on 4/09	6909.1 · OBMP Meetings	6.22
					Joint IEUA / CBWM Board mtg. call on 4/09	6312 · Meeting Expenses	6.24
					Draft Max Benefit Report call ob 4/10	6909.1 · OBMP Meetings	6.36
					Pool meetings check call on 4/10	8312 · Meeting Expenses	3.57
					Pool meetings check call on 4/10	8412 · Meeting Expenses	3.57
					Pool meetings check call on 4/10	8512 · Meeting Expense	3.57
					Chino Basin Manuscript call on 4/15	6909.1 · OBMP Meetings	25.88
					Legal counsel call on 4/18	6909.1 · OBMP Meetings	6.39
					Engineering call on 4/18	6909.1 · OBMP Meetings	7.60
					WM coordination call on 4/22	6909.1 · OBMP Meetings	6.58
					WQ Colloquium call on 4/23	6909.1 · OBMP Meetings	17.13
<u> </u>					Board agenda preview call on 4/24	6312 · Meeting Expenses	6.24
					Board agenda preview call on 4/24	6312 · Meeting Expenses	6.23
					Board agenda preview call on 4/24	6312 · Meeting Expenses	6.24
					Approp. Pool special meeting call on 4/25	8312 · Meeting Expenses	9.63
					Call Service	6022 · Telephone	78.00
					Service Fee	6022 · Telephone	26.85
TOTAL	-						413.13
	Bill Pmt -Check	05/09/2019	21467	RR FRANCHISING, INC.	71429	1012 · Bank of America Gen'l Ckg	
	Bill	05/01/2019	71429	,	Monthly service May 2019	6024 · Building Repair & Maintenance	740.00
TOTAL					, ,		740.00
	Dill Book Obsorb	05/00/0040	4011 050040	DUDI IO EMPLOYEESI DETIDEMENT SYSTEM	Davier #2402	1012 ⋅ Bank of America Gen'l Ckg	
	Bill Pmt -Check General Journal	05/09/2019	ACH 050919 05/04/2019	PUBLIC EMPLOYEES' RETIREMENT SYSTEM PUBLIC EMPLOYEES' RETIREMENT SYSTEM		2000 · Accounts Payable	7,444.83
TOTAL		05/04/2019	05/04/2019	FUBLIC EMPLOTEES RETIREMENT STSTEM	Car LING Netherital 04/21/19-03/04/19	2000 Mooding Layable	7,444.83
	Check	05/15/2019	05/15/2019	Service Charge	Service Charge	1012 · Bank of America Gen'l Ckg	
					Service Charge	6039.1 · Banking Service Charges	610.00
TOTAL	-						610.00
	Bill Pmt -Check	05/15/2019	21468	UNION 76	7076-2245-3035-5049	1012 · Bank of America Gen'l Ckg	
	Bill	04/30/2019			Fuel - April 2019	6175 · Vehicle Fuel	253.37

	Туре	Date	Num	Name	Memo	Account	Paid Amount
TOTAL	_						253.37
	Bill Dest Chark	05/47/2040	24.400	MICHAELIC #2044	Minority France 9 Matting	4040 Bank of America Coull Class	
	Bill Pmt -Check	05/17/2019 05/17/2019	21469	MICHAEL'S #3844	Wineville Frames & Matting	1012 · Bank of America Gen'l Ckg	EEE EA
TOTAL		03/1//2019			Frames for Wineville conference room	1840 · Capital Assets	555.54 555.54
IOIAL	_						333.04
	General Journal	05/17/2019	05/17/2019	ADP, LLC	ADP Payroll Service	1012 · Bank of America Gen'l Ckg	
				ADP, LLC	ADP Payroll Service for 05/04/19-535192799	1014 · Bank of America P/R Ckg	350.50
TOTAL	L						350.50
	General Journal	05/18/2019	05/18/2019	Payroll and Taxes for 05/05/19-05/18/19	Payroll and Taxes for 05/05/19-05/18/19	1012 · Bank of America Gen'l Ckg	
					Direct Deposits for 05/05/19-05/18/19	1012 · Bank of America Gen'l Ckg	37,485.31
					Payroll Taxes for 05/05/19-05/18/19	1012 · Bank of America Gen'l Ckg	12,189.60
				ICMA-RC	457(f) EE Deductions for 05/05/19-05/18/19	1012 · Bank of America Gen'l Ckg	5,166.72
				ICMA-RC	401(a) EE Deductions for 05/05/19-05/18/19	1012 · Bank of America Gen'l Ckg	1,481.89
TOTAL	L						56,323.52
	Bill Pmt -Check	05/22/2019	21470	ACWA JOINT POWERS INSURANCE AUTHOR	17 0606029	1012 · Bank of America Gen'l Ckg	
	Bill	05/02/2019	0610417		Prepayment - June 2019	1409 · Prepaid Life, BAD&D & LTD	228.15
Р1					May 2019	60191 · Life & Disab.Ins Benefits	228.15
TAI	L						456.30
	*						
	Bill Pmt -Check	05/22/2019	21471	APPLIED COMPUTER TECHNOLOGIES	3038	1012 · Bank of America Gen'l Ckg	
	Bill	04/30/2019	3038		Database Consulting Services - April 2019	6052.2 Applied Computer Technol	3,449.60
TOTAL	L						3,449.60
	Bill Pmt -Check	05/22/2019	21472	BANK OF AMERICA	XXXX-XXXX-XXXX-9341	1012 · Bank of America Gen'l Ckg	
	Bill	04/30/2019	XXXX-XXXX-XXXX-9341		Renewal of Costco membership	6111 Membership Dues	169.68
					50% deposit-GoDaddy website hosting	6055 Computer Hardware	1,696.77
					50% deposit-Office 365 migration	6055 · Computer Hardware	3,255.92
				•	Matting/framing prints for office	6031.7 · Other Office Supplies	352.34
					Purchase phone accessories	6031.7 Other Office Supplies	17.34
					Miscellaneous office supplies	6031.7 · Other Office Supplies	408.95
					Lunch-5/02/19 WQ Colloquium-CBWCD	6909.1 · OBMP Meetings	806.17
					Miscellaneous office supplies	6031.7 · Other Office Supplies	253.41
					Miscellaneous office supplies	6031.7 · Other Office Supplies	13.18
					PK meeting w/S. Elie, C. Rodriguez	6312 · Meeting Expenses	83.34
					PK meeting w/V. Jew, J. Bosler	8312 · Meeting Expenses	35.18
					Get well flowers for C. Miller	6141.1 · Meeting Supplies	66.10
					Recertification fee for A. Nelson CAP	6111 · Membership Dues	94.27
					Miscellaneous office supplies	6031.7 · Other Office Supplies	24.09

	Type	Date	Num	Name	Memo	Account	Paid Amount
					Purchase rugs for front office	6036 · Minor Office Furniture	664.57
					Miscellaneous office supplies	6031.7 · Other Office Supplies	7.06
					Miscellaneous office supplies	6031.7 · Other Office Supplies	19.69
					Miscellaneous office supplies	6031.7 · Other Office Supplies	21.67
					PK mtg w/S. Elie	6312 · Meeting Expenses	37.06
					Miscellaneous office supplies	6031.7 · Other Office Supplies	28.60
					PK mtg w/T. O'Neill	8312 · Meeting Expenses	33.31
					Breakfast-5/02/19 WQ Colloquium-CBWCD	6909.1 · OBMP Meetings	212.10
TOTA	L						8,300.80
	Bill Pmt -Check	05/22/2019	21473	CORELOGIC INFORMATION SOLUTIONS	81959839	1012 · Bank of America Gen'l Ckg	
	Bill	04/30/2019	81959839		81959839	7103.7 · Grdwtr Qual-Computer Svc	62.50
					81959839	7101.4 · Prod Monitor-Computer	62.50
TOTA	L						125.00
	Bill Pmt -Check	05/22/2019	21474	CUCAMONGA VALLEY WATER DISTRICT	Office Lease	1012 ⋅ Bank of America Gen'l Ckg	
	Bill	05/17/2019			Office lease due June 1, 2019	1422 · Prepaid Rent	6,866.54
TOTA		30/1/2010			omee leade and calle 1, 2010	1122 1109212 11011	6,866.54
, 0,,,,	-						-1
P 1	Bill Pmt -Check	05/22/2019	21475	FEDAK & BROWN LLP	Audit Fees	1012 · Bank of America Gen'l Ckg	
ω	Bill	04/30/2019			Progress Billing - April 2019	6062 · Audit Services	850.00
TOTA	L						850.00
						4440 D. I. (A	
	Bill Pmt -Check	05/22/2019	21476	FEENSTRA, BOB	Ag Pool Member Compensation	1012 · Bank of America Gen'l Ckg	105.00
	Bill .	04/10/2019	4/10 Ag Pool Mtg		4/10/19 Ag Pool Meeting	8470 · Ag Meeting Attend -Special	125.00
TOTA	L						125.00
	Bill Pmt -Check	05/22/2019	21477	FIRST LEGAL NETWORK LLC	40026659	1012 · Bank of America Gen'l Ckg	
	Bill	04/30/2019	40026659		Court filings on 4/02, 4/03, 4/04, and 4/11	6061.5 · Court Filing Services	335.56
TOTA	L						335.56
	Bill Pmt -Check	05/22/2019	21478	FRONTIER COMMUNICATIONS	909-484-3890-050914-5	1012 · Bank of America Gen'i Ckg	
	Bill	05/17/2019	90948438900509145		Office fax	6022 · Telephone	145.84
TOTA	L						145.84
	Bill Pmt -Check	05/22/2019	21479	GREAT AMERICA LEASING CORP.	24810190	1012 · Bank of America Gen'l Ckg	
	Bill	05/17/2019	24810190	CREAT AMERICA LEAGUE COM .	Invoice for May 2019	6043.1 · Ricoh Lease Fee	2,661.62
TOTA		55/11/2019	21010100				2,661.62
IOIA	iL.						2,55
	Bill Pmt -Check	05/22/2019	21480	HUITSING, JOHN	Ag Pool Member Compensation	1012 · Bank of America Gen'l Ckg	
	Bill	04/11/2019	4/11 Ag Pool Mtg		4/11/19 Ag Pool Meeting	8411 · Ag Pool Member Compensation	25.00

	Туре	Date	Num	Name	Memo	Account	Paid Amount
					4/11/19 Ag Pool Meeting	8470 · Ag Meeting Attend -Special	100.00
TOTAL	-						125.00
	Bill Pmt -Check	05/22/2019	21481	JOHN J. SCHATZ	Appropriative Pool Legal Services	1012 · Bank of America Gen'l Ckg	
	Bill	04/30/2019	April 2019		Legal Services - April 2019	8367 · Legal Service	4,510.00
TOTAL	•						4,510.00
	Bill Pmt -Check	05/22/2019	21482	LEGAL SHIELD	111802	1012 · Bank of America Gen'l Ckg	
	Bill	05/15/2019	111802	LEGAL SHILLD	Employee deductions - May 2019	60194 · Other Employee Insurance	51.80
TOTAL		03/13/2013	111002		Employee deductions - Way 2019	OUTS4 Other Employee madianee	51.80
101712	•						01.00
	Bill Pmt -Check	05/22/2019	21483	PIERSON, JEFFREY	Ag Pool and Board Member Compensation	1012 · Bank of America Gen'l Ckg	
	Bill	04/11/2019	4/11 Ag Pool Mtg		4/11/19 Ag Pool Meeting	8470 · Ag Meeting Attend -Special	125.00
	Bill	04/18/2019	4/18 Advisory Comm		4/18/19 Advisory Committee Meeting	8470 · Ag Meeting Attend -Special	125.00
	Bill	04/18/2019	4/18 RIP Com Mtg		4/18/19 RIPCom Meeting	8470 · Ag Meeting Attend -Special	125.00
	Bill	04/18/2019	4/18 Admin Mtg	•	4/18/19 Administrative meeting w/GM	6311 · Board Member Compensation	125.00
	Bill	04/23/2019	4/23 Admin Mtg		4/23/19 Administrative meeting w/GM	6311 · Board Member Compensation	125.00
	Bill	04/24/2019	4/24 CC w/Slater		4/24/19 Conf. call w/Legal counsel - Slater	6311 · Board Member Compensation	125.00
_	Bill	04/25/2019	4/25 Board Mtg		4/25/19 Board Meeting	6311 · Board Member Compensation	125.00
P <u>1</u>	Bill	04/30/2019	4/30 Admin Mtg		4/30/19 Administrative meeting w/GM	6311 · Board Member Compensation	125.00
TOTAL	-						1,000.00
	Bill Pmt -Check	05/22/2019	21484	R&D PEST SERVICES	Pest control	1012 ⋅ Bank of America Gen'l Ckg	
	Bill	05/03/2019	0242740		Pest control - monthly maintenance	6024 · Building Repair & Maintenance	100.00
	Bill	05/06/2019	0243044		Pest control - spray for bees coming into office	6024 · Building Repair & Maintenance	95.00
TOTAL	-						195.00
	Bill Pmt -Check	05/22/2019	21485	READY REFRESH BY NESTLE	0023230253	1012 · Bank of America Gen'l Ckg	
	Bill	04/30/2019	0023230253	KEAST KEI KEGIT ST NEGTEE	Office Water Bottle - April 2019	6031.7 · Other Office Supplies	66.36
TOTAL							66.36
	-						
	Bill Pmt -Check	05/22/2019	21486	SANTA ANA WATERSHED PROJECT AUTHOR	l' VOID: 9387	1012 · Bank of America Gen'l Ckg	0.00
TOTAL	_						0.00
	Bill Pmt -Check	05/22/2019	21487	STATE COMPENSATION INSURANCE FUND	1970970-18	1012 · Bank of America Gen'l Ckg	
	Bill	05/01/2019	1970970-18		Monthly premium 4/26/19-5/26/19	60183 · Worker's Comp Insurance	552.42
TOTAL	-						552.42
	Bill Pmt -Check	05/22/2019	21488	STAULA, MARY L	Retiree Medical	1012 · Bank of America Gen'l Ckg	
	Bill	06/01/2019			Retiree Medical - May 2019	60182.4 · Retiree Medical	25.87
TOTAL	-						25.87

	Type	Date	Num	Name	Memo	Account	Paid Amount
	Bill Pmt -Check	05/22/2019	21489	THREE VALLEYS MUNICIPAL WATER DIST	05331	1012 · Bank of America Gen'l Ckg	
	Bill	04/30/2019	05331		617.800AF @ \$731 + \$2 + \$10	5011 · Replenishment Water	459,025.40
TOTAL	-						459,025.40
	Bill Pmt -Check	05/22/2019	21490	ULLOA, EUNICE	Board Member Compensation	1012 · Bank of America Gen'l Ckg	
	Bill	04/11/2019	4/11 Appro Pool Mtg		4/11/19 Appropriative Pool Meeting	6311 · Board Member Compensation	125.00
	Bill	04/18/2019	4/18 Ad Hoc Comm		4/18/9 Ad Hoc Committee conference call	6311 · Board Member Compensation	125.00
	Bill	04/23/2019	4/23 Budget Workshop		4/23/19 Budget Workshop	6311 · Board Member Compensation	125.00
	Bill	04/25/2019	4/25 Board Mtg		4/25/19 Board Meeting	6311 · Board Member Compensation	125.00
	Bill	04/30/2019	3/13 PBHSC Mtg		3/13/19 PBHSC Meeting	6311 · Board Member Compensation	125.00
	Bill	04/30/2019	3/14 Appro Pool Mtg		3/14/19 Appropriative Pool Meeting	6311 · Board Member Compensation	125.00
	Bill	04/30/2019	3/15 Court Hearing		3/15/19 Court Hearing	6311 · Board Member Compensation	125.00
	Bill	04/30/2019	3/21 Advisory Comm		3/21/19 Advisory Committee Meeting	6311 · Board Member Compensation	125.00
	Bill	04/30/2019	3/26 Budget Release		3/26/19 Budget Release Workshop	6311 · Board Member Compensation	125.00
	Bill	04/30/2019	3/28 Board Mtg		3/28/19 Board Meeting	6311 · Board Member Compensation	125.00
TOTAL			orac Zoara mig		o,za, ro Board mooding		1,250.00
70	Bill Pmt -Check	05/22/2019	21491	UNITED HEALTHCARE	052503393305	1012 ⋅ Bank of America Gen'l Ckg	
	Bill	05/16/2019	052503393305		Dental Insurance Premium - June 2019	60182.2 · Dental & Vision Ins	744.12
TOTAL	-						744.12
	Bill Pmt -Check	05/22/2019	21492	VERIZON WIRELESS	9829475719	1012 · Bank of America Gen'l Ckg	
	Bill	05/15/2019	9829475719		Acct #470810953-00001	6022 · Telephone	367.53
TOTAL	-						367.53
	Bill Pmt -Check	05/22/2019	21493	YUKON DISPOSAL SERVICE	21136525395	1012 · Bank of America Gen'l Ckg	447.44
	Bill	05/01/2019	21136525395		Disposal Service - May 2019	6024 · Building Repair & Maintenance	117.14
TOTAL	-						117.14
	Bill Pmt -Check	05/18/2019	ACH 052319	PUBLIC EMPLOYEES' RETIREMENT SYSTEM	Payor #3493	1012 · Bank of America Gen'l Ckg	
	General Journal	05/18/2019	05/18/2019	PUBLIC EMPLOYEES' RETIREMENT SYSTEM	CalPERS Retirement for 05/05/19-05/18/19	2000 · Accounts Payable	7,444.83
TOTAL	-						7,444.83
	General Journal	05/23/2019	19/05/17	ADD II C	ADP Payroll Service-Qtr. Adjustments	1012 · Bank of America Gen'l Ckg	
	General Journal	05/23/2019	19/05/17	ADP, LLC ADP, LLC	ADP Payroll Service-Qtr. Adjustments ADP Payroll Service-Qtr. Adjustments	1012 - Bank of America Gent Greg	-350.50
TOTAL				ADP, LLC	ADP Paylon Service-Qu. Adjustments	1014 · Ballk of America 1 // Org	-350.50
TOTAL	-						-330.30
	Bill Pmt -Check	05/29/2019	ACH 052919	PUBLIC EMPLOYEES' RETIREMENT SYSTEM	Payor #3493	1012 · Bank of America Gen'l Ckg	
	Bill	05/01/2019	15654807		Unfunded Accrued Liability Plan 3299	60180 · Employers PERS Expense	5,456.55
TOTAL	_						5,456.55

	Туре	Date	Num	Name	Memo	Account	Paid Amount		
	Bill Pmt -Check	05/30/2019	21494	ACCENT COMPUTER SOLUTIONS, INC.	128190	1012 · Bank of America Gen'l Ckg			
	Bill	05/23/2019	128190		Monthly service - June 2019	6052.4 · IT Managed Services	4,116.00		
					Overwatch - June 2019	6052.5 · IT Data Backup/Storage	699.00		
					OmniCloud - June 2019	6052.5 · IT Data Backup/Storage	117.00		
					Office 365 subscriptions - June 2019	6052.4 · IT Managed Services	107.25		
					Image Office Storage (per GB, per month)	6052.5 · IT Data Backup/Storage	850.50		
TO	ΓAL						5,889.75		
	Bill Pmt -Check	05/30/2019	21495	CD CATERING & EVENT SERVICES	9584	1012 · Bank of America Gen'l Ckg			
	Bill	05/23/2019	9584		Lunch-5/23/19 Watermaster Board meeting	6312 · Meeting Expenses	600.69		
TO	ΓAL						600.69		
	Bill Pmt -Check	05/30/2019	21496	EMPOWER LAB	1018	1012 · Bank of America Gen'l Ckg			
	Bill	05/10/2019	1018		4/22/19 mtg w/PK	6193 · Employee Training	500.00		
то	ΓAL						500.00		
	Bill Pmt -Check	05/30/2019	21497	EUROFINS EATON ANALYTICAL		1012 · Bank of America Gen'l Ckg			
	Bill	04/24/2019	L0450206		L0450206	7108.4 · Hydraulic Control-Lab Svcs	440.00		
P	Bill	04/24/2019	L0450428		L0450428	7108.4 · Hydraulic Control-Lab Svcs	1,194.00		
Ø	ΓAL						1,634.00		
	Bill Pmt -Check	05/30/2019	21498	KAVOUNAS, PETER	PE Certification Renewal Reimbursement	1012 · Bank of America Gen'l Ckg			
	Bill	05/23/2019			PE Certification Renewal Reimbursement	6111 · Membership Dues	115.00		
TO	ΓAL						115.00		
	Bill Pmt -Check	05/30/2019	21499	NELSON, ANNA	Employee Reimbursement	1012 · Bank of America Gen'l Ckg			
	Bill	05/23/2019			Lunch meetings with IEUA, MVWD, and JCSD	6141.3 · Admin Meetings	108.64		
					Mileage reimbursement-5/02/19 WQ Colloquium	6173 · Airfare/Mileage	11.48		
TO	ΓAL				•		120.12		
	Bill Pmt -Check	05/30/2019	21500	STANDARD INSURANCE CO.	Policy # 00-649299-0009	1012 · Bank of America Gen'l Ckg			
	Bill	05/23/2019	006492990009		Policy # 00-649299-0009	60191 · Life & Disab.Ins Benefits	857.37		
TO	ΓAL						857.37		
	Bill Pmt -Check	05/30/2019	21501	ULLOA, EUNICE	Board Member Compensation	1012 · Bank of America Gen'l Ckg			
	Bill	05/08/2019	5/08 Admin Mtg		5/08/19 Administrative meeting w/PK	6311 · Board Member Compensation	125.00		
	Bill	05/09/2019	5/09 Appro Pool Mtg		5/09/19 Appropriative Pool meeting	6311 · Board Member Compensation	125.00		
	Bill	05/16/2019	5/16 Advisory Comm		5/16/19 Advisory Committee meeting	6311 · Board Member Compensation	125.00		
	Bill	05/23/2019	5/23 Board Mtg		5/23/19 Board meeting	6311 · Board Member Compensation	125.00		
TO	ΓAL						500.00		

	Туре	Date	Num	Name	Memo	Account	Paid Amount
	Bill Pmt -Check	05/30/2019	21502	VERIZON WIRELESS	9830049533	1012 · Bank of America Gen'l Ckg	
	Bill	05/23/2019	9830049533		Acct #642073270-00001	7103.7 · Grdwtr Qual-Computer Svc	100.08
TOTA	AL.						100.08
	General Journal	05/31/2019	19/05/18	ADP, LLC	ADP Payroll Service for 05/18/19-536033830	1012 · Bank of America Gen'l Ckg	
					ADP Payroll Service for 05/18/19-536033830	1012 · Bank of America Gen'l Ckg	167.60
TOTA	AL.						167.60
	General Journal	05/31/2019	05/31/2019	Wage Works FSA Direct Debits - May 2019	Wage Works FSA Direct Debits - May 2019	1012 ⋅ Bank of America Gen'l Ckg	
					Wage Works FSA Direct Debits - May 2019	1012 · Bank of America Gen'l Ckg	509.60
					Wage Works FSA Direct Debits - May 2019	1012 · Bank of America Gen'l Ckg	509.60
					Wage Works FSA Direct Debits - May 2019	1012 · Bank of America Gen'l Ckg	-10.78
					Wage Works FSA Direct Debits - May 2019	1012 · Bank of America Gen'l Ckg	76.25
TOTA	AL.						1,084.67
	General Journal	05/31/2019	05/31/2019	Payroll and Taxes for 05/19/19-06/01/19	Payroll and Taxes for 05/19/19-06/01/19	1012 ⋅ Bank of America Gen'l Ckg	
					Direct deposits for 05/19/19-06/01/19	1012 · Bank of America Gen'l Ckg	38,806.92
					Payroll Taxes for 05/19/19-06/01/19	1012 · Bank of America Gen'l Ckg	12,459.50
P				ICMA-RC	457(f) EE Deductions for 05/19/19-06/01/19	1012 · Bank of America Gen'l Ckg	5,166.72
7				ICMA-RC	401(a) EE Deductions for 05/19/19-06/01/19	1012 · Bank of America Gen'l Ckg	1,481.89
TOTA	AL.						57,915.03
						Total Disbursements:	947,650.97

THIS PAGE

HAS
INTENTIONALLY
BEEN LEFT
BLANK
FOR PAGINATION



9641 San Bernardino Road, Rancho Cucamonga, Ca 91730 Tel: 909.484.3888 Fax: 909.484.3890 www.cbwm.org

PETER KAVOUNAS, P.E. General Manager

STAFF REPORT

DATE:

July 18, 2019

TO:

Advisory Committee

SUBJECT:

VISA Check Detail Report - Financial Report B2 (May 31, 2019)

SUMMARY

Issue: Record of VISA credit card payment disbursed for the month of May 2019.

Recommendation: Receive and file VISA Check Detail Report for May 2019 as presented.

Financial Impact: Funds disbursed were included in the FY 2018/19 "Amended" Watermaster

Budget.

Future Consideration

Advisory Committee - July 18, 2019: Receive and File

Watermaster Board - July 25, 2019: Receive and File (Normal Course of Business)

Appropriative Pool – July 11, 2019: Received and filed Non-Agricultural Pool - July 11, 2019: Moved unanimously to receive and file, without approval Agricultural Pool - July 11, 2019: Received and filed Advisory Committee - July 18, 2019: Watermaster Board - July 25, 2019:

Watermaster's function is to administer and enforce provisions of the Judgment and subsequent orders of the Court, and to develop and implement an Optimum Basin Management Program

BACKGROUND

A monthly VISA Check Detail report is provided to keep all members apprised of Watermaster expenditures charged against the General Manager and Chief Financial Officer's Bank of America VISA card.

DISCUSSION

The total cash disbursements during the month of May 2019 was \$8,300.80. The payment was processed in the amount of \$8,300.80 (by check number 21472 dated May 224, 2019). The monthly charges for May 2019 of \$8,300.80 were for routine and customary expenditures and properly documented with receipts.

ATTACHMENTS

1. Financial Report - B2

Туре	Num	Date	Name	Memo	Account	Paid Amount
Bill Pmt -Check	05/22/2019	21472	BANK OF AMERICA	XXXX-XXXX-XXXX-9341	1012 ⋅ Bank of America Gen'l Ckg	
Bill	04/30/2019	XXXX-XXXX-X	(XXX-9341	Renewal of Costco membership	6111 · Membership Dues	169.68
				50% deposit-GoDaddy website hosting	6055 · Computer Hardware	1,696.77
				50% deposit-Office 365 migration	6055 · Computer Hardware	3,255.92
				Matting/framing prints for office	6031.7 · Other Office Supplies	352.34
				Purchase phone accessories	6031.7 · Other Office Supplies	17.34
			*	Miscellaneous office supplies	6031.7 · Other Office Supplies	408.95
				Lunch-5/02/19 WQ Colloquium-CBWCD	6909.1 · OBMP Meetings	806.17
				Miscellaneous office supplies	6031.7 · Other Office Supplies	253.41
				Miscellaneous office supplies	6031.7 · Other Office Supplies	13.18
				PK meeting w/S. Elie, C. Rodriguez	6312 · Meeting Expenses	83.34
				PK meeting w/V. Jew, J. Bosler	8312 · Meeting Expenses	35.18
				Get well flowers for C. Miller	6141.1 · Meeting Supplies	66.10
				Recertification fee for A. Nelson CAP	6111 · Membership Dues	94.27
				Miscellaneous office supplies	6031.7 · Other Office Supplies	24.09
				Purchase rugs for front office	6036 · Minor Office Furniture	664.57
				Miscellaneous office supplies	6031.7 · Other Office Supplies	7.06
				Miscellaneous office supplies	6031.7 · Other Office Supplies	19.69
				Miscellaneous office supplies	6031.7 · Other Office Supplies	21.67
				PK mtg w/S. Elie	6312 · Meeting Expenses	37.06
				Miscellaneous office supplies	6031.7 · Other Office Supplies	28.60
				PK mtg w/T. O'Neill	8312 · Meeting Expenses	33.31
				Breakfast-5/02/19 WQ Colloquium-CBWCD	6909.1 · OBMP Meetings	212.10
AL					Total Disbursements:	8,300.80

THIS PAGE

HAS
INTENTIONALLY
BEEN LEFT

BLANK
FOR PAGINATION



9641 San Bernardino Road, Rancho Cucamonga, Ca 91730 Tel: 909.484.3888 Fax: 909.484.3890 www.cbwm.org

PETER KAVOUNAS, P.E. General Manager

STAFF REPORT

DATE:

July 18, 2019

TO:

Advisory Committee

SUBJECT:

Combining Schedule of Revenue, Expenses and Changes in Net Assets for the Period July

1, 2018 through May 31, 2019 - Financial Report B3 (May 31, 2019)

SUMMARY

<u>Issue</u>: Record of Revenue, Expenses and Changes in Net Assets for the Period July 1, 2018 through May 31, 2019.

<u>Recommendation</u>: Receive and file Combining Schedule of Revenue, Expenses and Changes in Net Assets for the Period July 1, 2018 through May 31, 2019 as presented.

<u>Financial Impact</u>: Funds disbursed were included in the FY 2018/19 "Amended" Watermaster Budget.

Future Consideration

Advisory Committee – July 18, 2019: Receive and File

Watermaster Board - July 25, 2019: Receive and File (Normal Course of Business)

ACTIONS:

Appropriative Pool – July 11, 2019: Received and filed

Non-Agricultural Pool – July 11, 2019: Moved unanimously to receive and file, without approval

Agricultural Pool – July 11, 2019: Received and filed

Advisory Committee – July 18, 2019:

Watermaster Board – July 25, 2019:

Watermaster's function is to administer and enforce provisions of the Judgment and subsequent orders of the Court, and to develop and implement an Optimum Basin Management Program

BACKGROUND

A Combining Schedule of Revenue, Expenses and Changes in Net Assets for the period July 1, 2018 through May 31, 2019 is provided to keep all members apprised of the FY 2018/19 cumulative Watermaster revenues, expenditures and changes in net assets for the period listed.

DISCUSSION

The Combining Schedule of Revenue, Expenses and Changes in Net Assets has been created from various financial reports and statements created from Intuit QuickBooks Enterprise Solutions 18.0, the Watermaster accounting system. The Combining Schedule provided balances to the supporting documentation in the Watermaster accounting system as presented.

ATTACHMENTS:

1. Financial Report - B3

		OPTIMUM	POOL ADMINISTRA	ATION & SPECIA	L PROJECTS	-		GASB 75		AMENDED
	WATERMASTER	BASIN	APPROPRIATIVE	AG	NON-AG	GROUNDWATER	LAIF	BEG. NET	GRAND	BUDGET
Administrative Revenues:	ADMINISTRATION	MANAGEMENI	POOL	POOL	POOL	REPLENISHMENT	VALUE ADJ.	POSITION	TOTALS	2018-2019
Administrative Assessments Interest Revenue Mutual Agency Project Revenue	167,712		8,298,615 153,238	8,820	392,157 1,633				8,690,772 163,691 167,712	8,655,545 63,968 167,712
Miscellaneous Income	230								230	0_
Total Revenues	167,942	-	8,451,853	8,820	393,791			-	9,022,406	8,887,225
Administrative & Project Expenditures: Watermaster Administration Watermaster Board-Advisory Committee Ag Pool Misc. Expense - Ag Fund Pool Administration Optimum Basin Mgmt Administration OBMP Project Costs	1,741,847 178,406	1,736,315 4,099,234	127,794	- 373,484	132,360				1,741,847 178,406 - 633,638 1,736,315 4,099,234	1,337,141 226,519 400 624,643 2,273,267 5,503,869
Debt Service		580,585							580,585	580,585
Basin Recharge Improvements		1,417,518	107 70 /		100.000				1,417,518	3,068,941
Total Administrative/OBMP Expenses	1,920,252	7,833,651	127,794	373,484	132,360	-	-	_	10,387,541	13,615,365
Net Administrative/OBMP Expenses Allocate Net Admin Expenses To Pools	(1,752,310) 1,752,310	(7,833,651)	1,230,929	455,803	65,579					
Allocate Net OBMP Expenses To Pools	1,752,310	E 02E E40		•	•				-	
Allocate Net Obline Expenses to Pools Allocate Debt Service to App Pool		5,835,549 580,585	4,099,242.66 580,585	1,517,916	218,390.00				-	
Allocate Basin Recharge to App Pool		1,417,518	1,417,518						<u>-</u>	
Agricultural Expense Transfer*	:	1,417,010	2,347,203	(2,347,203)					_	
Total Expenses			9,803,270	(2,047,200)	416,329	-	_	-	10,387,541	13,615,365
Net Administrative Income		•	(1,351,418)	8,820	(22,538)	-	-	-	(1,365,136)	(4,728,140)
Other Income/(Expense) Replenishment Water Assessments			(,,,,,,,,,,,,,,,,,,,,,,,,,,,,,,,,,,,,	,	, ,	796,239		_	796,239	0
Desalter Replenishment Obligation Non-Ag Stored Water Purchases Exhibit "G" Non-Ag Pool Water RTS Charges from IEUA Interest Revenue			131,000			- (29,084) 6,949			- 131,000 (29,084) 6,949	0 0 0 0 0
MWD Water Purchases Non-Ag Stored Water Purchases Exhibit "G" Non-Ag Pool Water MWD Water Purchases Groundwater Replenishment LAIF - Fair Market Value Adjustment			(131,000)			(459,025) -	_		(131,000) (459,025)	0 0 0
Other Post-Employment Benefits (OPEB)			_		_		-	_	-	0
Refund-Excess Reserves			-		_				_	Ö
Refund-Recharge Debt			(57,732)						(57,732)	0
Funding To/(From) Reserves									_	0
Net Other Income/(Expense)		,	(57,732)		-	315,079	-	-	257,347	0
Net Transfers To/(From) Reserves		(1,107,789) 0	(1,409,150)	8,820	(22,538)	315,079	-	_	(1,107,789)	(4,728,140)
Net Assets, July 1, 2018		U	9,661,977	493,108	80,791	(4,534)	(20,461)	(443,445)	9,767,436	
Net Assets, End of Period		•	8,252,827	501,928	58,253	310,545	(20,461)	(443,445)	8,659,647	8,659,647
17/18 Assessable Production 17/18 Production Percentages		•	76,859.928 70.246%	28,460.605 26.012%	4,094.766 3.742%				109,415.299 100.000%	

^{*}Fund balance transfer as agreed to in the Peace Agreement.

N:\Administration\Meetings - Agendas & Minutes\2019\Staff Reports\07 - July\Advisory\(20190718 - B3 Combining Schedule_May 2019.xlsx)\Jul2018-May2019

THIS PAGE

HAS
INTENTIONALLY
BEEN LEFT
BLANK
FOR PAGINATION



9641 San Bernardino Road, Rancho Cucamonga, Ca 91730 Tel: 909.484.3888 Fax: 909.484.3890 www.cbwm.org

PETER KAVOUNAS, P.E. General Manager

STAFF REPORT

DATE:

July 18, 2019

TO:

Advisory Committee

SUBJECT:

Treasurer's Report of Financial Affairs for the Period May 1, 2019 through May 31, 2019 -

Financial Report B4 (May 31, 2019)

SUMMARY

<u>Issue</u>: Record of increases or decreases in the cash position, assets and liabilities of Watermaster for the Period of May 1, 2019 through May 31, 2019.

<u>Recommendation</u>: Receive and file Treasurer's Report of Financial Affairs for the Period May 1, 2019 through May 31, 2019 as presented.

<u>Financial Impact</u>: Funds disbursed were included in the FY 2018/19 "Amended" Watermaster Budget.

Future Consideration

Advisory Committee – July 18, 2019: Receive and File

Watermaster Board - July 25, 2019: Receive and File (Normal Course of Business)

ACTIONS:

Appropriative Pool – July 11, 2019: Received and filed

Non-Agricultural Pool – July 11, 2019: Moved unanimously to receive and file, without approval

Agricultural Pool – July 11, 2019: Received and filed

Advisory Committee – July 18, 2019:

Watermaster Board – July 25, 2019:

BACKGROUND

A Treasurer's Report of Financial Affairs for the Period May 1, 2019 through May 31, 2019 is provided to keep all members apprised of the total cash in banks (Bank of America, LAIF, and CalTRUST); cash on deposit in trust with the County of San Bernardino as a result of the Cooperation and Reimbursement Agreement between Chino Basin Watermaster and County of San Bernardino dated May 25, 2017; and cash on hand at the Watermaster office (petty cash) at the end of the period stated. The Treasurer's Report details the change (increase or decrease) in the overall cash position of Watermaster, as well as the changes (increase or decrease) to the assets and liabilities section of the balance sheet. The report also provides a detailed listing of all deposits and/or withdrawals in the California State Treasurer's Local Agency Investment Fund (LAIF) and/or CalTRUST, the most current effective yield as of the last quarter, and the ending balance in LAIF as of the reporting date.

DISCUSSION

The Treasurer's Report of Financial Affairs has been created from various financial reports and statements created from Intuit QuickBooks Enterprise Solutions 18.0, the Watermaster accounting system. The Treasurer's Report provided, balances to the supporting documentation in the Watermaster accounting system, as well as the supporting bank statements.

ATTACHMENTS

1. Financial Report - B4

CHINO BASIN WATERMASTER TREASURER'S REPORT OF FINANCIAL AFFAIRS FOR THE PERIOD MAY 1, 2019 THROUGH MAY 31, 2019

		DEPOSITORIES: Cash on Hand - Petty Cash			\$ 500
		Bank of America Governmental Checking-Demand Deposits Zero Balance Account - Payroll Trust Account - County of San Bernardino		\$ 543,972 -	543,972 845
		Local Agency Investment Fund - Sacramento			 10,119,068
	·	TOTAL CASH IN BANKS AND ON HAND TOTAL CASH IN BANKS AND ON HAND	5/31/2019 4/30/2019		10,664,386 11,590,957
		PERIOD INCREASE (DECREASE)			\$ (926,571)
	CHANGE IN CASH POSITION DUE TO:				
-		Accounts Receivable Assessments Receivable Prepaid Expenses, Deposits & Other Current Assets			\$ (5,320)
2	(Decrease)/Increase in Liabilities				 (556) (208,019) (36,991) (10,204) (665,482)
		PERIOD INCREASE (DECREASE)			\$ (926,571)

		Petty Cash	G	ovt'l Checking Demand	Account Payroll	County of Bernardino	Local Agency restment Funds	Totals
SUMMARY OF FINANCIAL TRANSACTIONS:								
Balances as of 4/30/2019	\$	500	\$	313,543	\$ -	\$ 845	\$ 11,276,068	\$ 11,590,957
Deposits		-		1,178,080	-	-	-	1,178,080
Transfers		-		(132,374)	(89,099)	-	(1,157,000)	(1,378,474)
Withdrawals/Checks	·	_		(815,277)	 89,099	 _	 _	 (726,177)
Balances as of 5/31/2019	\$	500	\$	543,972	\$ _	\$ 845	\$ 10,119,068	\$ 10,664,386
PERIOD INCREASE OR (DECREASE)	\$	-	\$	230,429	\$ _	\$ _	\$ (1,157,000)	\$ (926,571)

P29

CHINO BASIN WATERMASTER TREASURER'S REPORT OF FINANCIAL AFFAIRS FOR THE PERIOD MAY 1, 2019 THROUGH MAY 31, 2019

INVESTMENT TRANSACTIONS

Effective					Days to	Interest	Maturity
Date	Transaction	Depository	Activity	Redeemed	Maturity	Rate(*)	Yield
5/6/2019	Withdrawal		(572,000)				
5/28/2019	Withdrawal		(585,000)				
TOTAL INVESTMENT TRANSACTIONS			\$ (1,157,000)	\$0	_		

^{*} The earnings rate for L.A.I.F. is a daily variable rate; 2.55% was the effective yield rate at the Quarter ended March 31, 2019.

INVESTMENT STATUS May 31, 2019

	Principal	Number of	Interest	Maturity
Financial Institution	Amount	Days	Rate	Date
Local Agency Investment Fund	\$ 10,119,068			
TOTAL INVESTMENTS	\$ 10,119,068			

Funds on hand are sufficient to meet all foreseen and planned Administrative and project expenditures during the next six months.

All investment transactions have been executed in accordance with the criteria stated in Chino Basin Watermaster's Investment Policy.

Respectfully submitted,

Joseph S. Joswiak

Chief Financial Officer Chino Basin Watermaster

N:\Administration\Meetings - Agendas & Minutes\2019\Staff Reports\07 - July\Advisory\[20190718 - B4 Treasurers Report_May 2019.xlsx]May 2019



CHINO BASIN WATERMASTER

9641 San Bernardino Road, Rancho Cucamonga, Ca 91730 Tel: 909.484.3888 Fax: 909.484.3890 www.cbwm.org

PETER KAVOUNAS, P.E. General Manager

STAFF REPORT

DATE:

July 18, 2019

TO:

Advisory Committee

SUBJECT:

Budget vs. Actual Report for the Period July 1, 2018 through May 31, 2019 -

Financial Report B5 (May 31, 2019)

SUMMARY

<u>Issue</u>: Record of revenues and expenses of Watermaster for the Period of July 1, 2018 through May 31, 2019.

Recommendation: Receive and file Budget vs. Actual Report for the Period July 1, 2018 through May 31, 2019 as presented.

<u>Financial Impact</u>: Funds disbursed were included in the FY 2018/19 "Amended" Watermaster Budget.

Future Consideration

Advisory Committee - July 18, 2019: Receive and File

Watermaster Board - July 25, 2019: Receive and File (Normal Course of Business)

ACTIONS:

Appropriative Pool – July 11, 2019: Received and filed Non-Agricultural Pool – July 11, 2019: Moved unanimously to receive and file, without approval Agricultural Pool – July 11, 2019: Received and filed Advisory Committee – July 18, 2019: Watermaster Board – July 25, 2019:

BACKGROUND

A Budget vs. Actual Report for the period July 1, 2018 through May 31, 2019 is provided to keep all members apprised of the total revenues and expenses for the current fiscal year. The expense section is categorized into four distinct sections. Those sections are: General and Administrative Expenses; Optimum Basin Management Program Expenses; Project Expenses; and Other Income/Expenses. The Budget vs. Actual report has been created from Intuit QuickBooks Enterprise Solutions 18.0, the Watermaster accounting system. The Budget vs. Actual report provided, balances to the supporting documentation in the Watermaster accounting system, as well as the supporting bank statements.

DISCUSSION

CURRENT MONTH - MAY 2019

Year-To-Date (YTD) for the eleven months ending May 31, 2019, all but five categories were at or below the projected budget. The categories over budget were: (1) the Administration Salary/Benefits expenses (6010's) which were over budget by \$70,130 or 7.2% as a result of increased staff time and activities in the administrative functions. Please note that the overage is only in the administrative section, not with the entire consolidated staffing budget; (2) Watermaster Legal Services expenses (6070's) over budget by \$289,627 or 202.5% as a result of miscellaneous legal matters as detailed in the BHFS section; (3) Business Insurance expenses (6080's) over budget by \$7,668 or 26.6% as a result of the additional coverage for Environmental and Pollution Liability as recommended by our broker, for water sampling activities within the basin by the Watermaster staff, not budgeted for in the FY 2018/19 budget; (4) Agricultural Pool Legal Services (8467's) over budget by \$121,637 or 64.7% as a result of increased legal activities performed by the Agricultural Pool's attorney during the months of July 2018 through March 2019; and (5) PE4-Mgmt Plan expenses (7400's) over budget by \$12,712 or 0.6% as a result of increased engineering activities performed in completing the Northwest MZ1 Area Project.

For the majority of the expense categories within the Watermaster budget for FY 2018/19, the individual line-item budgets are divided into 12-monthly amounts and allocated accordingly. As the fiscal year progresses, these categories listed above could level out over time and be within the budget levels.

As reported during the meetings held in June, the Budget Amendment and Budget Transfer Forms are scheduled for Pool, Advisory Committee, and Board approval during the meeting month of August 2019. By presenting the Budget Amendment and Budget Transfer Forms during the meeting month of August, the accounting records would be for 12 months of actual expenses and not require any estimation of expenses at fiscal year-end. This "true-up" method will provide the most exact and accurate accounting records. The three categories requiring a Budget Amendment and Budget Transfer Forms to fund the shortfall in expenses are: (1) the Watermaster Legal Services expenses from BHFS within account category (6070's); (2) the Business Insurance expenses within account category (6080's); and (3) the Agricultural Pool Legal Services within the account category (8467's). It is anticipated that the required funding, if not available from a Budget Transfer Form, would come from the Administrative and OBMP Reserve Funds which are currently funded at \$204,620 and \$918,816 respectively.

Overall, the Watermaster (YTD) Actual Expenses were \$2,716,781 or 20.7% below the (YTD) Budgeted Expenses of \$13,104,322.

PREVIOUSLY REPORTED ACTIONS (Descending Order)

April 2019:

As discussed at the FY 2018/19 Mid-Year Review during the February 2019 Pool and Board meetings, Watermaster is not recommending a Budget Amendment or Budget Transfer Form at this time. However, if the over budget trends listed above continue during FY 2018/19, a Budget Amendment and/or Budget Transfer Form would be required to ensure Watermaster's ability to fund the ongoing expenses.

July 2018:

During the month of July 2018, the "Carry Over" funding was calculated. The Total "Carry Over" funding amount of \$4,728,140.07 has been posted to the general ledger accounts. The total amount of \$4,728,140.07 consisted of \$3,068,940.82 from Capital Improvement Projects, \$1,594,653.00 from Engineering Services, and \$64,546.25 from Administration Services. More detailed information is provided regarding this issue under the "Carry Over" Funding section.

The Amended Budget for FY 2018/19 is \$13,615,365.07 which includes \$4,728,140.07 for the prior years "Carry Over" funding. The Original Approved budget for FY 2018/19 of \$8,887,225 was adopted by the Watermaster Board on May 24, 2018 (\$8,887,225 + \$4,728,140.07 = \$13,615,365.07).

SALARIES EXPENSE

CURRENT MONTH - MAY 2019

As of May 31, 2019, the total (YTD) Watermaster salary expenses were \$51,397 or 2.9% below the (YTD) budgeted amount of \$1,755,845. The overall staffing budget was developed with a staffing level of ten Full-Time Equivalents (FTE's), and staffing is currently at ten Full-Time Equivalents (FTE's).

Watermaster utilizes an in-house database time and attendance system to track and record staff's actual hours worked and records those hours to a specific project or activity. This time and attendance database of captured staff hours and activities is the basis for the bi-weekly payrolls which are processed using an external payroll processing service. Watermaster staff can record time to a large number of activities but the five most used categories are as follows (1) General Administrative activities; (2) Paid Leaves of vacation, sick or holiday; (3) Pools, Advisory or Board Meeting attendance; (4) OBMP activities; and (5) OBMP Implementation Program Elements 1 through 9 activities.

When the FY 2018/19 budget was developed, basic assumptions were used in allocating how staff's time would be spent and on which of the projects or activities. The staffing dollars were then allocated into those specific areas and budgeted on a 1/12 monthly budget. When actual staffing activities vary from the budgeted assumptions, a positive or negative variance can be created. Currently, the allocations are tracking within budget.

The table summarizes the Year-To-Date (YTD) Actual Watermaster salary costs compared to the Year-To-Date (YTD) Budget as of May 31, 2019. Please be advised that the "\$ Over Budget" and the "% of Budget" columns are a comparison of the (YTD) Actual to the (YTD) Budget, not the 12-month Annual Budget. The 12-month Annual Budget column is presented only to provide the data in a full and complete format. The following details are provided:

	Jul '18 - May '19 Actual	Jul '18 - May '19 Budget	\$ Over Budget	% of Budget	FY 2018/19 Annual Budget
WM Salary Expense	4 070 407 00	040 704 00	455 700 00	440.000/	000 404 00
6011 · WM Staff Salaries	1,072,467.32	916,764.00	155,703.32	116.98%	993,161.00
6011.1 · WM Staff Salaries - Overtime	10,534.31	0.00	10,534.31	100.0%	0.00
6011.4 · 457(f) NQDC Plan	26,086.21	32,714.00	-6,627.79	79.74%	37,034.00
6017 Temporary Services	0.00	19,250.00	-19,250.00	0.0%	21,000.00
6201 · Advisory Committee - WM Staff Salaries	19,700.63	23,316.00	-3,615.37	84.49%	25,259.00
6301 · Watermaster Board - WM Staff Salaries	34,779.55	37,313.00	-2,533,45	93.21%	40,422.00
8301 · Appropriative Pool - WM Staff Salaries	34,965.79	34,686.00	279.79	100.81%	37,577.00
8401 · Agricultural Pool - WM Staff Salaries	19,382.87	29,381.00	-9,998.13	65.97%	31,829.00
8501 · Non-Agricultural Pool - WM Staff Salaries	15,700.53	20,042.00	-4,341.47	78.34%	21,712.00
6901 · OBMP - WM Staff Salaries	71,440.92	130,090.00	-58,649.08	54.92%	140,931.00
7101.1 · Production Monitor - WM Staff Salaries	52,502.86	59,165.00	-6,662.14	88.74%	64,095.00
7102.1 · In-line Meter - WM Staff Salaries	0.00	17,222.00	-17,222.00	0.0%	18,657.00
7103.1 · Grdwater Quality - WM Staff Salaries	25,296.68	66,282.00	-40,985.32	38.17%	71,806.00
7104.1 · Grdwater Level - WM Staff Salaries	78,960.80	58,592.00	20,368.80	134.76%	63,475.00
7107.1 · GrdLevel Monitoring - WM Staff Salaries	2,304.17	4,883.00	-2,578.83	47.19%	5,290.00
7108.1 · Hydraulic Control - WM Staff Salaries	483.80	3,706.00	-3,222.20	13.06%	4,015.00
7108.11 · Prado Basin - WM Staff Salaries	0.00	5,046.00	-5,046.00	0.0%	5,466.00
7201 · Comp Recharge - WM Staff Salaries	52,473.70	53,985.00	-1,511.30	97.2%	58,482.00
7301 · PE3&5 - WM Staff Salaries	1,474.40	3,930.00	-2,455.60	37.52%	4,174.00
7401 · PE4 - WM Staff Salaries	19,985.20	20,156.00	-170.80	99.15%	21,919.00
7501 · PE6&7 - WM Staff Salaries	2,285.31	5,158.00	-2,872.69	44.31%	5,588.00
7501.1 · PE 6&7 - WM Staff Salaries (Plume)	0.00	4,546.00	-4,546.00	0.0%	4,925.00
7601 · PE8&9 - WM Staff Salaries	7,010.16	19,708.00	-12,697.84	35.57%	21,350.00
Subtotal WM Staff Costs	1,547,835.21	1,565,935.00	-18,099.79	98.84%	1,698,167.00
60185 · Vacation	83,564.68	71,139.00	12,425.68	117.47%	77,067.00
60186 · Sick Leave	17,404.11	50,452.00	-33,047.89	34.5%	54,656.00
60187 · Holidays	55,643.66	68,319.00	-12,675.34	81.45%	68,319.00
Subtotal WM Paid Leaves	156,612.45	189,910.00	-33,297.55	82.47%	200,042.00
Total WM Salary Costs	1,704,447.66	1,755,845.00	-51,397.34	97.07%	1,898,209.00

PREVIOUSLY REPORTED ACTIONS (Descending Order)

August 2018:

Two candidates for the Field Operations Specialist (position #9 and position #10) were presented with a conditional offer letter dated September 7, 2018. Both candidates successfully cleared a background investigation, drug screening, and pre-employment physical. The two new Watermaster employees started employment on Tuesday, October 2, 2018. Both employees will be introduced to the Watermaster parties at the Pools, Advisory, and Board meetings during the month of October 2018.

July 2018:

The Sr. Field Operations Specialist submitted his written resignation on July 3, 2018 and left employment of Watermaster on July 17, 2018. Watermaster staff met with the Personnel Committee on August 23, 2018 to discuss the plan to reclassify Position #10 from a Water Resources Associate to a Sr. Field Operations Specialist. The Personnel Committee unanimously approved and recommended moving forward with the new position reclassification and adjustment.

The positions of Field Operations Specialist (Position #9) and Sr. Field Operations Specialist (Position #10) are currently under recruitment. The final selection of the two top candidates, along with issuance of a conditional offer of employment will take place before September 10, 2018 with the final screening process being successful completion of a background investigation, passing a drug test, and passing a preemployment physical. The two positions are anticipated to be onboard with Watermaster as early as October 1, 2018. Both candidates will be introduced to the Watermaster parties at the Pools, Advisory, and Board meetings scheduled for October 2018.

LEGAL SERVICES

BROWNSTEIN HYATT FARBER SCHRECK EXPENSES

CURRENT MONTH - MAY 2019

The Watermaster Legal Services budget was developed jointly by the Watermaster staff and Brownstein Hyatt Farber Schreck staff with specific assumptions regarding the tasks and legal activities that would occur during FY 2018/19. The total legal services budget was developed by multiplying the number of hours that would be required to complete the specific tasks by the hourly rate. The "Approved" budget was adopted for the original amount of \$963,028.

As of May 31, 2019, the total (YTD) Watermaster Legal Services expenses (consolidating the three categories of Watermaster Administrative Legal Services, Pool/Advisory/Board Meeting legal expenses, and OBMP legal expenses) were \$83,506 or 9.5% above the (YTD) budgeted amount of \$882,409.

WATERMASTER ADMINISTRATIVE LEGAL SERVICES:

Overall, the Watermaster Administrative Legal Services expense (6070's) as of May 31, 2019, was \$289,627 or 202.5% above the budgeted amount of \$143,014. The specific items within the Administrative Legal Services expenses (6070's) which were over budget were Court Coordination (6071) over budget by \$27,454 or 68.5%; Personnel Matters (6073) which were over budget by \$42,959 or 473.4%; Party Status Maintenance (6077) which were over budget by \$5,545 or 33.3%; the Miscellaneous Category (6078) which were over budget by \$231,934 or 669.4%; the Assessment Packages-Updates (6078.13) which were over budget by \$8,639 or 100%; and the Ely Basin Investigation (6078.25) which were over budget by \$9,581 or 100%. Please see Note 1 on the following page for a more detailed explanation of the miscellaneous types of expenses (6078).

The specific items within the Administrative Legal Services expenses (6070's) which were under budget were the expenses for Rules and Regulations (6072) under budget by \$3,815 or 38.4%; and Interagency Issues (6074) under budget by \$32,670 or 100.0%.

WATERMASTER POOLS, ADVISORY AND BOARD LEGAL SERVICES:

The Pools, Advisory Committee and the Board meeting legal expenses from BHFS are captured by month within the accounts (6275, 6375, 6375.1, 8375, 8475 and 8575). The legal service costs associated with the Board Workshop(s) are also included as part of this group. Overall, this category of legal expenses as of May 31, 2019 was \$47,472 or 26.9% below the budgeted amount of \$176,288. Normal Brownstein Hyatt Farber Schreck meeting attendance during any given month includes attendance at all three pool meetings, one Advisory Committee meeting and one Board meeting. The legal services budget was developed with the assumption of having eleven months of meetings, intentionally excluding the month of December 2018. With regards to the Board Meeting expenses (6375), an additional Special Board Meeting was held during the month of July 2018 which increased the legal services for this specific line item category.

OBMP LEGAL SERVICES:

The OBMP legal expenses (accounts 6907.31 through 6907.90) were below the budget for the month. As of May 31, 2019, the category of OBMP legal expenses were \$158,648 or 28.2% below the budgeted amount of \$563,107. The majority of expenses within this OBMP category were under budget (YTD), however, the Safe Yield Recalculation legal expenses (6907.42) were over budget by \$156,299 or 149.6%; and the Upper SAR Integrated Model expenses (6907.46) were over budget by \$1,021 or 100%.

The table listed below summarizes the Brownstein Hyatt Farber Schreck (BHFS) expenses as of May 31, 2019 compared to the Year-To-Date (YTD) budget. Please be advised that the "\$ Over Budget" and the "% of Budget" columns are a comparison of the (YTD) Actual to the (YTD) Budget, not the 12-month Annual Budget. The 12-month Annual Budget column is presented only to provide the data in a full and complete format. The following details are provided:

	Jul '18 - May '19 Actual	Jul '18 - May '19 Budget	\$ Over Budget	% of Budget	FY 2018/19 Annual Budget
6070 · Watermaster Legal Services	, 10001	Daagot	v o v o . Daugot	70 0. Buago:	7 Times Dauget
6071 · BHFS Legal - Court Coordination	67,512.18	40,058.00	27,454.18	168,54%	43,700.00
6072 · BHFS Legal - Rules & Regulations	6,108.30	9,923.00	-3,814.70	61.56%	10,825.00
6073 · BHFS Legal - Personnel Matters	52.033.73	9.075.00	42,958,73	573.37%	9,900.00
6074 · BHFS Legal - Interagency Issues	0.00	32,670.00	-32,670.00	0.0%	35,640.00
6076 · BHFS Legal - Storage Issues	0.00	0.00	0.00	0.0%	0.00
6077 · BHFS Legal - Party Status Maintenance	22,182.72	16,638.00	5,544.72	133.33%	18,150.00
6078 · BHFS Legal - Miscellaneous (Note 1)	266,583.69	34,650.00	231,933.69	769.36%	37,800.00
6078.13 · BHFS - Assessment Packages-Updates	8,638.65	0.00	8,638.65	100.0%	0.00
6078.25 · BHFS - Ely# Basin Investigation	9,581.40	0.00	9,581.40	100.0%	0.00
Total 6070 · Watermaster Legal Services	432,640.67	143,014.00	289,626.67	302.52%	156,015.00
6275 ⋅ BHFS Legal - Advisory Committee	15,206.62	19,800.00	-4,593.38	76.8%	21,780,00
6375 · BHFS Legal - Board Meeting	68,586.59	70,200.00	-1,613.41	97.7%	77,220.00
6375.1 · BHFS Legal - Board Workshop(s)	0.00	12,038.00	-12,038.00	0.0%	12,038.00
8375 · BHFS Legal - Appropriative Pool	15,662.33	24,750.00	-9,087.67	63.28%	27,225.00
8475 · BHFS Legal - Agricultural Pool	15,061.08	24,750.00	-9,688.92	60.85%	27,225.00
8575 · BHFS Legal - Non-Ag Pool	14,299.26	24,750.00	-10,450.74	57.78%	27,225.00
Total BHFS Legal Services	128,815.88	176,288.00	-47,472.12	73.07%	192,713.00
6907.3 · WM Legal Counsel					
6907.31 · Archibald South Plume	0.00	12,031.00	-12,031.00	0.0%	13,125.00
6907.33 · Archipald South Plume	4,765,23	12,031.00	-7,265.77	39.61%	13,125.00
6907.33 · Desalter/Hydraulic Control	1,877.08	21,656.00	-19.778.92	8.67%	23,625.00
6907.34 · Santa Ana River Water Rights	11,393,43	14,919.00	-3,525.57	76.37%	16,275.00
6907.36 · Santa Ana River Habitat	9,745.67	39,692.00	-29,946.33	24.55%	43,300.00
6907.38 · Reg. Water Quality Cntrl Board	212.40	14,437.00	-14,224.60	1.47%	15,750.00
6907.39 · Recharge Master Plan	42.287.29	43,450.00	-1,162.71	97.32%	47,400.00
6907.40 · Storage Agreements	19,812.93	84,700.00	-64,887.07	23.39%	92,400.00
6907.41 · Prado Basin Habitat Sustainability	5,759.09	14,896.00	-9,136.91	38.66%	16,250,00
6907.42 · Safe Yield Recalculation	260.798.66	104,500.00	156,298.66	249.57%	114,000.00
6907.44 · SGMA Compliance	11,051.84	72,325.00	-61,273.16	15.28%	78,900.00
6907.45 · OBMP Update	35,734.67	99,183.00	-63,448.33	36.03%	108,200.00
6907.46 · Upper SAR Integrated Model	1,020.60	0.00	1,020.60	100.0%	0.00
6907.90 · WM Legal Counsel - Unanticipated	0.00	29,287.00	-29,287.00	0.0%	31,950.00
Total 6907 · WM Legal Counsel	404,458.89	563,107.00	-158,648.11	71.83%	614,300.00
Total Brownstein, Hyatt, Farber, Schreck Costs	965,915.44	882,409.00	83,506.44	109.46%	963,028.00

Note 1: The types of legal activities that have been charged against the "Miscellaneous" legal category account 6078 are as follows: (1) Correspondence and discussions with Watermaster staff regarding current issues/topics; (2) Correspondence with Watermaster staff regarding special projects (assessment package, replenishment obligations, annual report, audit report, business plan, etc.); (3) Brownstein's status review of ongoing Watermaster projects and issues; (4) Brownstein's update of the outstanding issues list; (5) Coordination of ongoing Watermaster projects; (6) Review of draft documents and contracts; (7) Review transfer documents; (8) Ground-Level Monitoring Committee reports/meetings; (9) Review process and criteria for SGMA reporting; (10) MWWD SCADA Agreement and installation; (11) Angelica Corporation Bankruptcy matter; (12) NRG/GENON Bankruptcy matter; (13) Pomona extensometer project, CEQA review and compliance; (14) Desalter Replenishment obligations, assessment methodologies, and ongoing issues; (15) Master Cost Sharing Agreement with IEUA; (16) Estimation and adoption of an evaporative loss policy for Recharge; (17) CalMat intervention; (18) Angelica's water rights transfer; (19) Exhibit "G" rate issues; (20) Blomquist outline review; (21) Right of Entry Agreements for various locations; (22) 40th Anniversary Event; (23) Establishment of 2019 hearing officer panel; (24) Brown Act compliance for websites; (25) Assessment Packages-Updates and Review; and (26) Miscellaneous legal research on current and pending issues.

PREVIOUSLY REPORTED ACTIONS (Descending Order) None

OBMP ENGINEERING SERVICES AND LEGAL COSTS

CURRENT MONTH - MAY 2019

Reviewing in total the OBMP Engineering Services and Legal Costs (consolidating the four categories of

OBMP Watermaster Staff and SAWPA, OBMP Engineering Services, OBMP Legal Costs, and OBMP Other Expenses) for the eleven months ending May 31, 2019, the actual expenses of \$1,693,129 were below the budgeted amount of \$1,974,803 by \$281,674 or 14.3%. For a detailed discussion, the following is provided.

For May 31, 2019, the accounts 6901-6903 (Optimum Basin Mgmt. Program) section was below the Year-To-Date (YTD) budget by \$58,970 or 43.1%. Watermaster utilizes an in-house database time and attendance system to record and document staff's actual hours worked and also allocates those hours to a specific project or activity. Watermaster staff time could be charged to Administrative, OBMP, or Implementation Project categories. Recently, Watermaster staff spent less time on specific OBMP related areas as budgeted. As a result, Watermaster staff allocated less actual time to the OBMP project as budgeted, which resulted in an under-budget variance of \$58,649 or 45.1%. The remaining expense was the Santa Ana Watershed Project Authority (SAWPA) FY 2018/19 Basin Monitoring Program Task Force Contribution which was budgeted at \$6,742 and actual expenses were \$321 or 4.8% below budget as of May 31, 2019.

For May 31, 2019, the accounts 6906 (Optimum Basin Mgmt. Program Engineering Services) section was below the Year-To-Date (YTD) budget by \$62,311 or 4.9%. The majority of expenses within this OBMP category were under budget (YTD), however, the accounts which were over budget were as follows: the State of the Basin Report expenses (6906.21) which were over budget by \$7,962 or 5.5%; the 2019 OBMP Update expenses (6906.26) which were over budget by \$11,626 or 8.0%; the OBMP-Data Requests-CBWM Staff expenses (6906.71) which were over budget by \$88,551 or 96.6%; the OBMP-Data Requests-Non CBWM Staff expenses (6906.72) which were over budget by \$3,851 or 13.0%; the County Extraction Well-Modeling expenses (6909.76) which were over budget by \$40,829 or 100%; and the OBMP-2018 RMPU Master Update expenses (6906.90) which were over budget by \$7,232 or 14.5%.

Within the category 6907 (Optimum Basin Mgmt. Program Legal Fees) are the remaining Brownstein Hyatt Farber Schreck (BHFS) Watermaster's legal expenses. Within the legal expense category, some individual line item activities were above the budget by \$157,320 while some other line item activities were below the budget by \$315,968. Above the budget line item were the Safe Yield Recalculation expenses of \$156,299; and the Upper SAR Integrated Model expenses of \$1,021. The individual legal projects/activities that were below budget for the Year-To-Date (YTD) period were the Archibald South Plume of \$12,031; the Chino Airport Plume of \$7,266; the Desalter/Hydraulic Control of \$19,779; the Santa Ana River Water Rights of \$3,526; the Santa Ana River Habitat of \$29,946; the Regional Water Quality Control Board of \$14,225; the Recharge Master Plan expenses of \$1,163; Storage Agreements of \$64,887; the Prado Basin Habitat Sustainability of \$9,137; SGMA Compliance of \$61,273; OBMP Update of \$63,448; and the WM Unanticipated legal expenses of \$29,287. For the eleven months ended May 31, 2019, the overall cumulative (YTD) budget was \$563,107 and the actual (BHFS) legal expenses totaled \$404,459 which resulted in an under-budget variance of \$158,648 or 28.2%.

The OBMP Other Expenses (6909's) were below the budget for the month. These expenses are typically conference calls, meeting expenses, supplies, annual inspection fees, and other miscellaneous type expenses. As of May 31, 2019, this category of expenses was \$1,744 or 22.4% below the budgeted amount of \$7,791.

The WEI Support for IEUA expenses are categorized within the category (6910's). The individual general ledger accounts are as follows: IRP Groundwater Modeling-WEI expenses (6910.10); As Needed Support for Obtaining Grant Funding of RMPU Projects expenses (6910.11); Preparation of a Compliance Demonstration for Stormwater Recharge expenses (6910.12); Ground Water Velocity Field for the San Sevaine Improvement Project expenses (6910.13); Truing-Up the 2013 RMPU Estimates expenses (6910.14); WEI Support-HCP Modeling expenses (6910.15); and RMPU-MPI Analysis expenses (6910.20). These expenses are billed directly to IEUA on the following month once the payment has been issued to Wildermuth Environmental, Inc. per the agreement. As of May 31, 2019, this category of expenses was fully invoiced in the amount of \$0 to IEUA.

Overall, the Optimum Basin Management Program (OBMP) category was \$1,693,129 compared to a (YTD) budget of \$1,974,803 for an under budget of \$281,674 or 14.3% as of May 31, 2019.

The table listed below summarizes the Optimum Basin Management Program (OBMP) expenses as of May 31, 2019 compared to the Year-To-Date (YTD) budget. Please be advised that the "\$ Over Budget" and the "% of Budget" columns are a comparison of the (YTD) Actual to the (YTD) Budget, not the 12-month Annual Budget. The 12-month Annual Budget column is presented only to provide the data in a full and complete format. The following details are provided:

					·
	Jul '18 - May '19	Jul '18 - May '19			FY 2018/19
	Actual	Budget	\$ Over Budget	% of Budget	Annual Budget
6900 ⋅ Optimum Basin Mgmt Plan					
6901 · WM Staff Salaries	71,440.92	130,090.00	-58,649.08	54.92%	140,931.00
6903 · OBMP SAWPA Group	6,421.00	6,742.00	-321.00	95.24%	6,742.00
Total 6901-6903 · OBMP WM Staff/SAWPA	77,861.92	136,832.00	-58,970.08	56.9%	147,673.00
6906 · OBMP Engineering Services					
6906.1 · OBMP - Watermaster Model Update	42,711.70	53,665.00	-10,953.30	79.59%	58,544.00
6906.15 · Integrated Model Mtgs IEUA Costs	15,539.85	18,297.00	-2,757.15	84.93%	19,960.00
6906.21 · State of the Basin Report	153,182.20	145,220.00	7,962.20	105.48%	158,422.00
6906.22 · Water Rights Compliance Reporting	16,415.35	23,512.00	-7,096.65	69.82%	25,650.00
6906.23 · SGMA Reporting Requirements	7,253.30	12,375.00	-5,121.70	58.61%	13,500.00
6906.24 · Compliance - SB88 and SWRCB	5,338.10	7,418.00	-2,079.90	71.96%	8,092.00
6906.26 · 2019 OBMP Update	157,259.36	145,633.00	11,626.36	107.98%	158,872.00
6906.27 · HCP Meetings/Tech. Review-IEUA Cost	602.20	16,326.00	-15,723.80	3.69%	17,810.00
6906.28 · Agriculture Prod. & Estimation	0.00	20,581.00	-20,581.00	0.0%	22,452.00
6906.31 · OBMP - Pool, Advisory, Board Mtgs.	72,893.17	89,798.00	-16,904.83	81.18%	97,962.00
6906.32 · OBMP - Other General Meetings	45,863.17	74,335.00	-28,471.83	61.7%	81,093.00
6906.71 · OBMP - Data Requests - CBWM Staff	180,257.90	91,707.00	88,550,90	196.56%	100,044.00
6906.72 · OBMP - Data Requests - Non CBWM	33,503.06	29,652.00	3,851.06	112.99%	32,348.00
6906.73 · OBMP - Safe Yield Recalculation	336,883.65	372,977.00	-36,093.35	90.32%	406,884.00
6906.74 · OBMP - Mat'l Phy. Injury Requests	1,881.40	65,970.00	-64,088.60	2,85%	71,967.00
6906.76 · County Extraction Well-Modeling	40,829.44	0.00	40,829.44	100.0%	0.00
6906.81 ⋅ Prepare Annual Reports	12,862.20	17,873.00	-5,010.80	71.96%	19,498.00
6906.9 · OBMP - 2018 RMPU Master Update	57,094.63	49,863.00	7,231.63	114.5%	54,396.00
6906 · OBMP Engineering Services - Other	24,391.16	31,871.00	-7,479.84	76.53%	34,768.00
Total 6906 · OBMP Engineering Services	1,204,761.84	1,267,073.00	-62,311.16	95.08%	1,382,262.00
6907 · OBMP Legal Fees					
6907.3 · WM Legal Counsel					
6907.31 · Archibald South Plume	0.00	12,031.00	-12,031.00	0.0%	13,125.00
6907.32 · Chino Airport Plume	4,765.23	12,031.00	-7,265.77	39.61%	13,125.00
6907.33 · Desalter/Hydraulic Control	1,877.08	21,656.00	-19,778.92	8.67%	23,625.00
6907.34 ⋅ Santa Ana River Water Rights	11,393.43	14,919.00	-3,525.57	76.37%	16,275.00
6907.36 ⋅ Santa Ana River Habitat	9,745.67	39,692.00	-29,946.33	24.55%	43,300.00
6907.38 ⋅ Reg. Water Quality Cntrl Board	212.40	14,437.00	-14,224.60	1.47%	15,750.00
6907.39 · Recharge Master Plan	42,287.29	43,450.00	-1,162.71	97.32%	47,400.00
6907.40 · Storage Agreements	19,812.93	84,700.00	-64,887.07	23.39%	92,400.00
6907.41 · Prado Basin Habitat Sustainability	5,759.09	14,896.00	-9,136.91	38.66%	16,250.00
6907.42 · Safe Yield Recalculation	260,798.66	104,500.00	156,298.66	249.57%	114,000.00
6907.44 · SGMA Compliance	11,051.84	72,325.00	-61,273.16	15.28%	78,900.00
6907.45 · OBMP Update	35,734.67	99,183.00	-63,448.33	36.03%	108,200.00
6907.46 · Upper SAR Integrated Model	1,020.60	0.00	1,020.60	100.0%	0.00
6907.90 · WM Legal Counsel - Unanticipated	0.00	29,287.00	-29,287.00	0.0%	31,950.00
Total 6907 · WM Legal Counsel	404,458.89	563,107.00	-158,648.11	71.83%	614,300.00
Total 6907 · OBMP Legal Fees	404,458.89	563,107.00	-158,648.11	71.83%	614,300.00
6909 · OBMP Other Expenses					
6909.1 · OBMP Meetings	4,634.88	1,375.00	3,259.88	337.08%	1,500.00
6909.3 · Other OBMP Expenses	1,391.00	1,833.00	-442.00	75.89%	2,000.00
6909.6 · OBMP Expenses - Miscellaneous	0.00	4,583.00	-4,583.00	0.0%	5,000.00
6909 · OBMP Other Expenses - Other	20.73	0.00	20.73	100.0%	0.00
Total 6909 · OBMP Other Expenses	6,046.61	7,791.00	-1,744.39	77.61%	8,500.00
6910 · WEI Support for IEUA					
6910.50 · WEI Support for IEUA-Billings	0.00	0.00	0.00	0.0%	0.00
Total 6910 · WEI Support for IEUA	0.00	0.00	0.00	0.0%	0.00
Total 6900 ⋅ Optimum Basin Mgmt Plan	1,693,129.26	1,974,803.00	-281,673.74	85.74%	2,152,735.00

Watermaster's function is to administer and enforce provisions of the Judgment and subsequent orders of the Court, and to develop and implement an Optimum Basin Management Program

PREVIOUSLY REPORTED ACTIONS (Descending Order)
None

ENGINEERING SERVICES - OBMP IMPLEMENTATION PROJECTS COSTS WILDERMUTH ENVIRONMENTAL, INC.

CURRENT MONTH - MAY 2019

As of May 31, 2019, the total (YTD) Engineering Services expenses were \$435,971 or 10.1% below the (YTD) budget amount of \$4,319,074. The OBMP Implementation Projects (consolidated accounts 7100's – 7700's) were all under budget as of May 31, 2019, with the exception of the PE4-MZ1 Pomona Project expenses (7402.10) which were over budget by \$28,720 or 1.7%.

Wildermuth Environmental, Inc. provides Watermaster an Estimated Cost at Completion (ECAC) report each quarter. The purpose of this ECAC report is to update Watermaster on whether or not the Engineering Services budget will be above or below budget at the end of the fiscal year. If the Engineering Services budget is expected to be above budget at fiscal year-end, a Budget Amendment or Budget Transfer Form would need to be approved to ensure funding.

As of June 30, 2019, which is the fiscal year-end, after any "Carry-Over" funding has been reserved for ongoing Engineering Projects, any available budget funds could be used as part of the Budget Transfer to reconcile the accounts in other expense categories (specifically BHFS expenses) that are over budget. At this time, those amounts are unknown until next month when the June 30, 2019 financials will be closed.

The previous three ECAC reports are provided as part of this report, and can also be uploaded from the Watermaster website using the links provided.

The table listed below summarized the Year-To-Date (YTD) Actual Wildermuth Environmental, Inc., (WEI) and other Engineering costs compared to the Year-To-Date (YTD) Budget as of May 31, 2019. Please be advised that the "\$ Over Budget" and the "% of Budget" columns are a comparison of the (YTD) Actual to the (YTD) Budget, not the 12-month Annual Budget. The 12-month Annual Budget column is presented only to provide the data in a full and complete format. The following details are provided:

	Jul 140 May 140	Jul '18 - May '19			FY 2018/19
	Actual	Budget	\$ Over Budget	% of Budget	Annual Budget
6906 · OBMP Engineering Services - Other	24,391.16	31,871.00	-7,479.84	76.53%	34,768.00
6906.1 · OBMP - Watermaster Model Update	42,711.70	53,666.00	-10,954.30	79.59%	58,544.00
6906.15 Integrated Model Mtgs-IEUA Cost	15,539.85	18,297.00	-2,757.15	84.93%	19,960.00
6906.21 · State of the Basin Report	153,182.20	145,220.00	7,962.20	105.48%	158,422.00
6906.22 · Water Rights Compliance Reporting	16,415.35	23,512.00	-7,096.65	69.82%	25,650.00
6906.23 · SGMA Reporting Requirements	7,253,30	12,375.00	-5,121.70	58.61%	13,500.00
6906.24 · Compliance - SB88 and SWRCB	5,338.10	7,418.00	-2,079.90	71.96%	8,092.00
6906.26 · 2019 OBMP Update	157,259.36	145,633.00	11,626.36	107.98%	158,872.00
6906.27 · HCP Meetings/Technical Review-IEUA Cos	•	16,326.00	-15,723.80	3.69%	17,810.00
6906.28 · Agriculture Prod. & Estimation	0.00	20,581.00	-20,581,00	0.0%	22,452.00
6906.31 · OBMP - Pool, Advisory, Board Mtgs.	72,893.17	89,798.00	-16,904.83	81.18%	97,962.00
6906.32 · OBMP - Other General Meetings	45,863,17	74,335.00	-28,471.83	61.7%	81,093.00
6906.71 · OBMP - Data Requests - CBWM Staff	180,257.90	91,707.00	88,550.90	196.56%	100,044.00
6906.72 · OBMP - Data Requests - Non CBWM	33,503.06	29,652.00	3,851.06	112.99%	32,348.00
6906.73 · OBMP - Safe Yield Recalculation	336,883.65	372,977.00	-36,093.35	90.32%	406,884.00
6906.74 · OBMP - Mat'l Physical Injury Requests	1,881,40	65,970.00	-64.088.60	2.85%	71,967.00
6906.76 · County Extraction Well-Modeling	40,829.44	0.00	40,829.44	100.0%	0.00
6906.81 · Prepare Annual Reports	12,862,20	17,873.00	-5,010.80	71.96%	19,498.00
6906.90 · OBMP - 2018 RMPU Master Update	57,094.63	49,863.00	7,231.63	114.5%	54,396.00
7103.3 · Grdwtr Qual-Engineering	150,489.49	184,139.00	-33,649.51	81.73%	199,243.00
7103.5 · Grdwtr Qual-Lab Svcs	38,475.00	38,820.00	-345,00	99,11%	38,820.00
7104.3 · Grdwtr Level-Engineering	163,645.83	220,301.00	-56,655.17	74.28%	240,328.00
7104.8 · Grdwtr Level-Contracted Services	570.00	9,167.00	-8,597.00	6.22%	10,000.00
7104.9 · Grdwtr Level-Capital Equipment	0.00	7,333.00	-7,333.00	0.0%	8,000.00
7107.2 · Grd Level-Engineering	38,831.53	92,125.00	-53,293.47	42.15%	98,243.00
7107.3 · Grd Level-SAR Imagery	85,000.00	85,000.00	0.00	100.0%	85,000.00
7107.6 · Grd Level-Contract Svcs	81,937.24	86,269.00	-4,331.76	94.98%	92,227.00
7107.8 · Grd Level-Capital Equipment	0.00	11,634.00	-11,634.00	0.0%	12,692.00
7108.31 · Hydraulic Control-PBHSP	66,666.97	70,729.00	-4,062.03	94.26%	77,159.00
7108.4 · Hydraulic Control-Lab Svcs	7,732.00	9,038.00	-1,306.00	85.55%	9,038.00
7108.41 · Hydraulic Control-PBHSP	3,150.00	15,026.00	-11,876.00	20.96%	15,026.00
7108.6 · Hydraulic Control-Outside Professionals	0.00	9,167.00	-9,167.00	0.0%	10,000.00
7109.3 · Recharge & Well - Engineering	7,183.70	23,144.00	-15,960.30	0.0%	25,248.00
7202.2 · Comp Recharge-Engineering Services	20,179.26	84,003.00	-63,823.74	24.02%	91,640.00
7303 · PE3&5-Engineering - Other	0.00	8,947.00	-8,947.00	0.0%	9,760.00
7402 · PE4-Engineering	97,789.07	102,168.00	-4,378.93	95.71%	104,910.00
7402.10 · PE4-MZ1 Pomona Project	1,729,208.97	1,700,489.00	28,719.97	101.69%	1,703,417.00
7403 · PE4-Contract Svcs	0.00	9,167.00	-9,167.00	0.0%	10,000.00
7502 · PE6&7-Engineering	66,511.47	80,586.00	-14,074.53	82.54%	87,912.00
7510 · PE6&7-IEUA Salinity Mgmt. Plan	27,059.92	100,732.00	-73,672.08	26.86%	108,178.00
7602 · PE8&9-Engineering	93,910.61	104,016.00	-10,105.39	90.29%	105,348.00
Total Engineering Services Costs	3,883,102.90	4,319,074.00	-435,971.10	89.91%	4,524,451.00 *
•					

^{*} Wildermuth and Subcontractor Engineering Budget of \$2,929,798 plus Carryover Funds from FY 2017/18 of \$1,594,653 Carryover Funds from FY 2017/18 of \$1,594,653 = \$24,822 (7107.2); \$20,727 (7107.6); \$1,530,279 (7402.10); and \$18,825 (7510)

PREVIOUSLY REPORTED ACTIONS (Descending Order)

April 2019:

The third ECAC report for the current fiscal year has been provided for the period ending March 31, 2019 and shows a projected over budget at fiscal year-end June 30, 2019 of \$70,808.

The third quarter ECAC report (for the months July 2018 – March 2019) is listed below:

Attachment 1a Chino Basin Watermaster: Invoice Projections for Engineering Tasks for Fiscal Year 2018/19 As of March 31, 2019

Acct #	Description		Original Budget		Revised Budget		Billed Jul-18		Billed Aug-18		Billed Sep-18		Billed Oct-18		Billed Nov-18		Billed Dec-18	Billed Jan-19
6906	OBMP Engineering	5	507,374	\$	507,374	\$	36,022	\$	29,590	s	24,251	s	58,101	s	33,162	s	21,264	\$ 51,656
6906.1	OBMP - Watermaster Model Applications		58,544		58,544		-		-		-		5,720		15,596		7,808	12,526
6906.9	2018 RMPU Recharge Master Update		54,396		54,396		26,984		27,194		2,916		-		-		-	-
€906.26	2019 OBMP Update		158,872		158,872		-		-		5,755		14,769		3,721		11,021	37,505
6906.73	2020 Safe Yield Recalculation		406,884		406,884		-		21,661		16,166		7,098		6,831		13,844	24,644
6906.21	State of the Basin Report		158,423		158,423		-		-		3,468		22,571		25,329		14,744	9,101
6906,27	IEUA - HCP Meetings and Technical Review		17,810		17,810		-		-		-		-				-	1,204
6906.15	IEUA - Integrated Model Meetings and Technical		19,960		19,960		2,360		2,647		7,114		4,296		4,090		1,807	4,043
6906.16	CBEWP Evaluation and Conceptual Design Supp	1	-		-		-		-		-		-		4,587		7,775	5,032
7103.3	GW and SW Qality - Engineering Services		199,243		199,243		19,277		24,783		27,251		34,550		6,868		5,164	9,647
7103.5	GW and SW Quality - Laboratory Services		62,884		62,884		1,634		13,212		11,761		11,136		348		1,050	2,032
7104.3	GW Level - Engineering Services		240,328		240,328		8,399		12,464		22,193		18,801		16,488		19,432	9,749
7104.8	GW Level - Contract Services		10,000		10,000		-		-		-				-			-
7104.90	GW Level - Capital Services		8,000		8,000		-		-		972		-		1,802		1,111	-
7107.2	Ground Level - Engineering Services		71,789		96,611		4,458		3,593	l	2,692		7,691		3,144		1,791	3,069
7107.3	Ground Level - SAR Imagery		86,632		86,632		12,000		H	l	-		-		-		-	-
7107.6	Ground Level - Contract Services		71,500		92,227		9,371	1	-		-				-		-	
7107.8	Ground Level - Capital Equipment		12,692		12,692		-		-		-		170		172		85	
7108.31	IEUA - Prado Basin Habitat Monitoring		77,159		77,159		-		164		921		3,507		3,808		12,900	18,332
7109.6	IEUA - PBHSP - Outside Pro		10,000		10,000		-		8,933		-		-		-		-	-
7109.3	Recharge & Well Monitoring - Engineering Serv.		25,248		25,248		-		1,448		-		-		1,734		- 1	
7202.2	Comp Recharge - Engineering Services		91,640		91,640		2,011		2,060		9,854		647		301		2,255	1,929
7303	OBMP - Engineering Services - Desalters		9,760		9,760		-		-		-		-		-		-	-
7402	OBMP - Engineering Services - MZ1		104,910		104,910		24,826		22,200		17,059		3,362		1,366		612	5,891
7402.1	OBMP - Engineering Services - Northwest MZ1		173,138		1,703,417		1,620		1,468,742		19,923		19,488		7,826		11,509	103,626
7403	OBMP - Contract Services - MZ1		10,000		10,000		-		-		-		-		-		-	-
7502	OSMP - Engineering Services - WQC		87,912		87,912		856	ĺ	1,416		15,950		10,557		2,146		-	280
7510	IEUA - Update Recycled Water Permit - Salinity		89,353		108,178		-		-		3,751		21,792		34,136		4,482	497
7602	Storage Management/Conjuctive Use		105,348		105,348		49,881		18,396		25,634		-		-		-	-
Totals		\$	2,929,798	\$	4,524,451	S	199,728	\$	1,663,524	\$	216,630	\$	244,276	\$	175,954	5	138,652	\$ 299,963

5/1/2019--1:06 PM 2018-19CBWM_Invoice_Summary_ISBM_Q3ECAC-Projection Summary



Attachment 1a Chino Basin Watermaster: Invoice Projections for Engineering Tasks for Fiscal Year 2018/19 As of March 31, 2019

	CALL TO THE RESERVE OF THE PARTY OF THE PART	THE OF				F0.5 / 5 (5)			Less IEUA Portion of Cost Share		
		Billed	Billed	Projected	Projected	Projected	Total	Total	Under / (Over)		Projected %
Acct#	Description	Feb-19	Mar-19	Apr-19	May-19	Jun-19	Projected	Projected	Rev. Budget	Rev. Budget	Rev. Budget
6906	OBMP Engineering	\$ 28,340	S 44,444	\$ 66,722	\$ 57,192	\$ 45,529	\$ 496,272	\$ 496,272	\$ 11,102	64%	98%
6906.1	OBMP - Watermaster Model Applications	1,062	-	-	-	-	42,712	42,712	15,832	73%	73%
6906.9	2018 RMPU Recharge Master Update	-	-	-	-	-	57,095	57,095	(2,699)	105%	105%
6906.26	2019 OBMP Update	20,733	29,136	16,000	35,000	40,000	213,659	213,659	(54,787)	77%	134%
6906.73	2020 Safe Yield Recalculation	67,584	82,827	63,288	63,288	63,288	430,719	430,719	(23,835)	59%	106%
6906.21	State of the Basin Report	27,544	11,592	15,000	20,000	11,000	160,347	160,347	(1,924)	72%	101%
6906.27	IEUA - HCP Meetings and Technical Review	-	-	1,500	1,500	1,500	5,704	2,852	14,958	7%	16%
6906.15	IEUA - Integrated Model Meetings and Technical	742	472	3,700	3,700	3,700	38,670	19,335	625	138%	97%
6906,16	CBEWP Evaluation and Conceptual Design Supp	3,634	1,817	3,000	10,000	10,000	45,845	-	-	n/a	n/a
7103.3	GW and SW Qality - Engineering Services	2,002	7,035	8,340	16,826	27,108	188,849	188,849	10,394	69%	95%
7103.5	GW and SW Quality - Laboratory Services	-	1,050	2,132	-	1,050	50,905	50,905	11,979	76%	81%
7104.3	GW Level - Engineering Services	7,212	22,808	18,230	22,321	25,120	204,217	204,217	36,111	58%	85%
7104.8	GW Level - Contract Services	-	-	-	5,000	-	5,000	5,000	5,000	0%	50%
7104.9	GW Level - Capital Services	-	-	-	8,000	-	11,865	11,885	(3,885)	49%	149%
7107.2	Ground Level - Engineering Services	1,305	2,038	3,326	21,144	15,978	70,259	70,259	26,352	31%	73%
7107.3	Ground Level - SAR Imagery		17,000	-	-	57,632	66,632	86,632	-	33%	100%
7107.6	Ground Level - Contract Services	2,316	977	-	19,900	65,000	97,564	97,564	(5,337)	14%	106%
7107.6	Ground Level - Capital Equipment	-	67	-	200	500	1,194	1,194	11,498	4%	9%
7108.31	IEUA - Prado Basin Habitat Monitoring	17,597	28,696	26,002	15,300	21,700	148,946	74,473	2,636	111%	97%
7108.6	IEUA - PBHSP - Outside Pro	-	-	-	-	11,000	19,933	9,966	34	89%	100%
7109.3	Recharge & Well Monitoring - Engineering Serv.	1,550	-	1,100	3,600	-	9,433	9,433	15,815	19%	37%
7202.2	Comp Recharge - Engineering Services	1,060	53	2,500	4,307	1,500	27,477	27,477	64,163	21%	30%
7303	OBMP - Engineering Services - Desalters	-	-	813	813	813	2,440	2,440	7,320	096	25%
7402	OBMP - Engineering Services - MZ1	10,594	938	1,702	8,309	8,050	104,910	104,910	-	83%	100%
7402.1	OBMP - Engineering Services - Northwest MZ1	47,425	15,433	6,348	117,245	134,468	1,953,673	1,953,673	(250,256)	100%	115%
7403	OBMP - Contract Services - MZ1	-	-	-	-	-	-	-	10,000	0%	0%
7502	OBMP - Engineering Services - WQC	6,345	22,053	5,600	3,100	3,000	71,303	71,303	16,609	63%	81%
7510	IEUA - Update Recycled Water Permit - Salinity	546	628	500	500	260,982	327,813	108,178	-	61%	100%
7602	Storage Management/Conjuctive Use	-		-	-		93,911	93,911	11,437	89%	89%
Totals		\$ 247,592	\$ 289,063	\$ 245,802	\$ 437,245	\$ 808,938	\$ 4,967,366	\$ 4,595,260	\$ (70,808)	77%	102%

Note: Billed includes MWH Laboratory invoices paid directly by Watermaster.

5/1/2019—1:06 PM 2018-19CBWM_Invoice_Summary_ISBM_Q3ECAC=Projection Summary



Watermaster does not plan to present any Budget Transfers or Budget Amendments at this time for the Engineering Services. The presentation of a Budget Amendment or Budget Transfer is planned for the agenda for the Pool meetings in July.

The Fiscal Year 2018/19 Progress and Estimated Cost at Completion for the Period July 1, 2018 through March 31, 2019 report from Wildermuth Environmental, Inc. is provided. Please access this link:

https://cbwm.syncedtool.com/shares/file/b55c8fcfa39f54/

December 2018:

Wildermuth Environmental, Inc. provides Watermaster an Estimated Cost at Completion (ECAC) report each quarter. The purpose of this ECAC report is to update Watermaster on whether or not the Engineering Services budget will be above or below budget at the end of the fiscal year. If the Engineering Services budget is expected to be above budget at fiscal year-end, a Budget Amendment or Budget Transfer Form would need to be approved to ensure funding.

The second ECAC report for the current fiscal year has been provided for the period ending December 31, 2018 and shows a projected under budget at fiscal year-end June 30, 2019 of \$109,668.

The second quarter ECAC report (for the months July 2018 – December 2018) is listed below:

Attachment 1a
Chino Basin Watermaster: Invoice Projections for Engineering Tasks for Fiscal Year 2018/19
As of December 31, 2018

Accl#	Description	Original Budget	Revised Budget		Billed Jul-18	Billed Aug-18		Billed Sep-18		Billed Oct-18		Billed Nov-18		Billed Dec-18		Projected Jan-19
6906	OBMP Engineering	\$ 507,374	\$ 507,374	4 \$	36,022	\$ 29,590	0 5	24,251	5	58,101	\$	33,162	\$	21,264	\$	60,179
6906.1	OBMP - Watermaster Model Applications	58,544	58,544	1	-	-		-		5,720		15,596		7,808		19,515
6906.9	2018 RMPU Recharge Master Update	54,396	54,396	6	26,984	27,19	1	2,916		-		-		-		-
6906.26	2019 OBMP Update	158,872	158,873	2	-	-		5,755		14,789		3,721		11,021		25,600
6906.73	2020 Safe Yield Recalculation	406,884	406,884	4	-	21,66	1	16,166		7,098		6,831		13,844		13,100
6906.21	State of the Basin Report	158,423	158,423	3	-	-		3,468		22,571		25,329		14,744		7,700
6906.27	IEUA - HCP Meetings and Technical Review	17,810	17,810	0	-	-		-		-		-		-		1,500
6906.15	IEUA - Integrated Model Meetings and Technical	19,960	19,960	0	2,360	2,64	7	7,114		4,296		4,090		1,807		3,700
6906.16	CBEWP Evaluation and Conceptual Design Supp	-	-		-	-		-		-		4,587		7,775		5,000
7103.3 7103.5	GW and SW Qality - Engineering Services GW and SW Quality - Laboratory Services	199,243 62,884	199,243 62,884		19,277	24,76: 18,21:		27,251 11,761		34,550 11,136		6,868 848		5,164 1,050		11,625 2,132
7104.3	GW Level - Engineering Services	240,328	240,328		8,399	12,46		22,193		18,801		16,488		19,432		14,880
7104.8	GW Level - Contract Services	10,000	10,000		-	-		-		-		-		-		-
7104.90	GW Level - Capital Services	8,000	8,000		-	-		972		-		1,802		1,111		2,700
7107.2	Ground Level - Engineering Services	71,789	96,61		4,488	3,59	3	2,692		7,691		3,144		1,791		10,676
7107.3	Ground Level - SAR Imagery	86,632	86,633		12,000	-		-		-		-		-		18,632
7107.6	Ground Level - Contract Services	71,500	92,227	7	9,371	-		-		-		-		-		-
7107.8	Ground Level - Capital Equipment	12,692	12,692	2	-	-		-		170		172		85		500
7108.31	IEUA - Prado Basin Habitat Monitoring	77,159	77,159	9	-	164	4	921		3,507		3,308	1	12,900		20,100
7108.6	IEUA - PBHSP - Outside Pro	10,000	10,000	0	-	8,93	3	-		-		-		-		-
7109.3	Recharge & Well Monitoring - Engineering Serv.	25,248	25,248	В	-	1,44	3	-		-	1	1,734				-
7202.2	Comp Recharge - Engineering Services	91,640	91,640	D	2,011	2,06	D	3,854		647		301		2,255		6,200
7303	OBMP - Engineering Services - Desafters	9,760	9,760	D	-	-		-		-		-				613
7402	OBMP - Engineering Services - MZ1	104,910	104,910	D	24,826	22,20	0	17,059		3,362		1,366		612		5,596
7402.1	OBMP - Engineering Services - Northwest MZ1	173,138	1,703,417	7	1,620	5,16		19,923		16,093		7,826		11,509		432,552
7403	OBMP - Contract Services - MZ1	10,000	10,000	0	-	-	1	-		-		=		-		-
7502	OBMP - Engineering Services - WQC	87,912	87,913	2	856	1,41	5	15,950		10,557		2,146		-		4,722
7510	IEUA - Update Recycled Water Permit - Salinity	89,353	108,178	3	-	-		3,751		21,792		34,136		4,482		45,000
7602	Storage Management/Conjuctive Use	105,348	105,348	В	49,881	18,39	5	25,634		-				-	L	
Totals		\$ 2,929,798	\$ 4,524,451	1 \$	199,728	\$ 199,94	3 5	216,630	5	240,881	\$	175,954	\$	138,652	\$	712,621

2/5/2019-11:35 AM 2018-19CBWM_Invoice_Summary_ISBM_20190122-Projection Summary



Attachment 1a Chino Basin Watermaster: Invoice Projections for Engineering Tasks for Fiscal Year 2018/19 As of December 31, 2018

No.	THE PERSON NAMED IN COLUMN			W TOWN	Market			Less IEUA Portion of Cost Share			
Acct #	Description	Projected Feb-19	Projected Mar-19	Projected Apr-19	Projected May-19	Projected Jun-19	Total Projected	Total Projected	Under / (Over) Rev. Budget	YTD % Billed Rev. Budget	Projected % Rev. Budget
6908	OBMP Engineering	\$ 45,225	\$ 48,625	\$ 39,229	\$ 35,029	\$ 35,029	\$ 465,705	\$ 465,705	\$ 41,669	18%	92%
6906.1	OBMP - Watermaster Model Applications	3,757	-	-	-	-	52,395	52,395	6,149	0%	89%
6906.9	2018 RMPU Recharge Master Update	-	-	-	-	-	57,095	57,095	(2,699)	105%	105%
6906.26	2019 OBMP Update	25,600	25,600	25,600	25,600	21,600	184,886	184,886	(26,014)	4%	116%
6906.73	2020 Safe Yield Recalculation	65,637	65,637	65,637	65,637	65,637	406,884	406,884	-	9%	100%
6906.21	State of the Basin Report	22,000	19,000	13,000	20,000	11,000	158,811	158,811	(388)	2%	100%
6906.27	IEUA - HCP Meetings and Technical Review	1,500	1,500	1,500	1,500	1,500	9,000	4,500	13,310	0%	25%
6906.15	IEUA - Integrated Model Meetings and Technical	3,700	3,700	3,700	3,700	3,700	44,513	22,257	(2,297)	61%	112%
6906.16	CBEWP Evaluation and Conceptual Design Supp	20,000	20,000	-	-	-	57,362	-	-	n/a	n/a
7103.3	GW and SW Qality - Engineering Services	20,593	20,000	5,925	8,594	20,708	205,537	205,537	(6,294)	36%	103%
7103.5	GW and SW Quality - Laboratory Services		1,050	2,132		1,050	51,005	51,005	11,879	50%	81%
7104.3	GW Level - Engineering Services GW Level - Contract Services	24,894	23,788	14,052	25,121 5,000	24,668	227,179 5,000	227,179 5.000	13,149 5,000	18%	95% 50%
7104.9	GW Level - Contact Services		_		6,000	-	12,585	12,585	(4,585)	12%	157%
7107.2	Ground Level - Engineering Services	9,176	8,976	13,856	8,300	8.373	82,754	62,754	13,857	11%	86%
	Ground Level - SAR Imagery	5,110	56,000	15,250	0,500	0,575	86,632	66,632	15,057	14%	100%
7107.6	Ground Level - Contract Services	4,950	4,950	37,000	15.000	20,956	92,227	92,227		10%	100%
7107.8	Ground Level - Capital Equipment	500	500	500	500	500	3,427	3,427	9,265	0%	27%
	IEUA - Prado Basin Habitat Monitoring	39,004	34,560	20,600	12.000	7.656	155,239	77,620	(461)	1%	101%
7108.6	IEUA - PBHSP - Outside Pro	25,024	34,360	10,000	12,000	7,030	18,933	9,466	534	89%	95%
7109.3	Recharge & Well Monitoring - Engineering Serv.	1.000	6,000	6,000	4.000		20,182	20,162	5,066	6%	93% 80%
7202.2	Comp Recharge - Engineering Services	7.507	4,700	4.700	7,507	4.700	51,442	51,442	40,199	14%	56%
	OBMP - Engineering Services - Desalters	813	813	813	813	813	4.860	4,880	4.880	0%	50%
	OBMP - Engineering Services - MZ1	5,000	6,550	5.500	6.000	6,500	104,572	104,572	338	61%	100%
	OBMP - Engineering Services - Northwest MZ1	399,566	342.632	351,117	63,120	87,500	1,738,617	1,738,617	(35,200)	0.000	100%
7403	OBMP - Contract Services - MZ1	555,500	542,052	231,117	05,120	0,,500	1,750,017	1,750,517	10,000	0%	0%
7502	OBMP - Engineering Services - WQC	10,395	21,360	8,930	5,705	5,000	87,038	87,038	874	21%	99%
	IEUA - Update Recycled Water Permit - Salinity	45,000	45,000	45,000	45,000	38,651	327,811	108,178	-	3%	100%
	Storage Management/Conjuctive Use	45,000	45,000	45,000	45,000	30,031	93,911	93,911	11,437	89%	89%
Totals	Storage management Conjuctive USE	\$ 755,816	\$ 760,940	\$ 674,790	\$ 364,126	\$ 365,541	\$ 4,805,620			14%	98%
Totals		755,016	700,940	3 014,190	304,120	3 305,541	3 4,005,020	3 4,414,703	3 103,000	1475	90%

Note: Billed includes MWH Laboratory invoices paid directly by Wasermaster.

2/5/2019-11:35 AM 2018-19C6WM_Invoice_Summary_ISBM_2019D122-Projection Summary



Watermaster does not plan to present any Budget Transfers or Budget Amendments at this time for the Engineering Services.

The Fiscal Year 2018/19 Progress and Estimated Cost at Completion for the Period July 1, 2018 through December 31, 2018 report from Wildermuth Environmental, Inc. is provided. Please access this link:

https://cbwm.syncedtool.com/shares/file/2c5a4463b20ca2/?modal=1

The third quarter ECAC report is scheduled to be issued early May 2019 for the period July 1, 2018 through March 31, 2019.

October 2018:

The first ECAC report for the current fiscal year has been provided for the period ending September 30, 2018 and shows a projected under budget at fiscal year-end June 30, 2019 of \$68,057.

The first quarter ECAC report (for the months July 2018 – September 2018) is listed below:

Attachment 1a
Chino Basin Watermaster: Invoice Projections for Engineering Tasks for Fiscal Year 2018/19
As of September 30, 2018

Acct#	Description	Original Budget		Revised Budget		Billed Jul-18	D. C.	Billed Aug-18		Billed Sep-18	1	Projected Oct-18		rojected Nov-18	I	Projected Dec-18	Ī	rojected Jan-19
6906	OBMP Engineering	\$ 507,374	\$	507,374	5	36,022	\$	29,590	\$	24,251	S	58,796	5	60,882	5	49,233	5	50,297
6906.1	OBMP - Watermaster Model Applications	58,544		58,544		-		-		-		6,000		9,757		19,515		19,515
6906.9	2018 RMPU Recharge Master Update	54,396		54,396		26,984		27,194		2,916		-		-		-		-
6906.26	2019 OBMP Update	158,872	1	158,872		-		-		5,755		14,789		17,291		17,291		17,291
6906.73	2020 Safe Yield Recalculation	406,884		406,884		-		21,661		16,166		7,098		_		-		60,326
6906.21	State of the Basin Report	158,423	1	158,423		-		-		3,468		22,000		19,000		18,000		16,000
6906.27	IEUA - HCP Meetings and Technical Review	17,810	1	17,810		-		-		-		-		-		3,000		3,000
6906.15	IEUA - Integrated Model Meetings and Technical I	19,960	1	19,960		2,360	1	2,647		7,114		4,296		2,500		2,500		2,500
7103.3	GW and SW Qality - Engineering Services	199,243	1	199,243		19,277		24,783		27,251		34,275		13,475		9,050		7,575
7103.5	GW and SW Quality - Laboratory Services	62,884	1	62,884		1,634		18,212		11,761		11,242		2,000		1,050		2,132
7104.3 7104.8	GW Level - Engineering Services GW Level - Contract Services	240,328 10,000	1	240,328 10,000		8,399		12,464		22,193		18,894		25,194 5.000		25,532		14,424
7104.90	GW Level - Capital Services	8,000	1	8,000				_		972		-		1,000		_		2,700
7107.2	Ground Level - Engineering Services	71,789		96,611		4,488		3,593		2,692		7,691		4,500		5,800		9,476
7107.3	Ground Level - SAR Imagery	86,632	1	86,632		12,000		-		-,		-,		-		-		18,632
7107.6	Ground Level - Contract Services	71,500	1	92,227		9,371	1	_		_		_		_		_		-
7107.8	Ground Level - Capital Equipment	12,692	1	12,692		-		_		_		170		1,000		1,000		1,000
7108.31	IEUA - Prado Basin Habitat Monitoring	77,159	1	77,159		_		184		921		3,400		17,950		40,000		24,250
7108.6	IEUA - PBHSP - Outside Pro	10,000		10,000				8,933				-		_		10,000		- 1
7109.3	Recharge & Well Monitoring - Engineering Serv.	25,248	1	25,248		-		1,448		-		_		2.000		2,000		2,000
7202.2	Comp Recharge - Engineering Services	91,640	1	91,640		2,011		2,060		8,854		650		7.007		4,200		4,200
7303	OBMP - Engineering Services - Desalters	9,760	1	9,760		-,		-		-		-		813		813		813
7402	OBMP - Engineering Services - MZ1	104,910	1	104,910		24,826		22,200		17,059		3,362		500		500		2,000
7402.1	OBMP - Engineering Services - Northwest MZ1	173,138		1.703,417		1.620		5,160		19,923		16,200		43,129		111,200		133,000
7403	OBMP - Contract Services - MZ1	10,000		10,000		-,020	1	-		-		-		-				-
7502	OBMP - Engineering Services - WQC	87,912		87,912		856		1,416		15,950		10,500		_		-		7,222
7510	IEUA - Update Recycled Water Permit - Salinity	89,353		108,178		-		-		3.751		22,000		35.000		45,000		45,000
7602	Storage Management/Conjuctive Use	105,348		105,348		49,881		18,396		25,634						-		
Totals		\$ 2,929,798	5	4,524,451	5	199,728	S		Ş		5	241,363	S	267,999	S	365,684	5	443.353

12/4/2018—2:04 PM 2018-19CBWM_Invoice_Summary_ISBM_1st Qtr Forecast—Projection Summary



Attachment 1a
Chino Basin Watermaster: Invoice Projections for Engineering Tasks for Fiscal Year 2018/19
As of September 30, 2018

	CHARLES THE PARTY OF THE PARTY	100000000000000000000000000000000000000	TROUGH OF		100	MIN COMPANY		Less IEUA Portion of Cost Share			
		Projected	Projected	Projected	Projected	Projected	Total	Total	Under / (Over)	YTD % Billed	Projected %
Acct#	Description	Feb-19	Mar-19	Apr-19	May-19	Jun-19	Projected	Projected	Rev. Budget	Rev. Budget	Rev. Budget
6906	OBMP Engineering	S 41,197	\$ 49,397	\$ 41,100	\$ 36,900	\$ 36,900	\$ 514,565	\$ 514,565	S (7,191)	18%	101%
6906.1	OBMP - Watermaster Model Applications	3,757	-	-	-	-	58,544	58,544	-	0%	100%
6906.9	2018 RMPU Recharge Master Update	-	-	-	-	-	57,095	57,095	(2,699)	105%	105%
6906.26	2019 OBMP Update	17,291	17,291	17,291	17,291	17,291	158,872	158,872	-	4%	100%
6906.73	2020 Safe Yield Recalculation	60,326	60,326	60,326	60,326	60,326	406,884	406,884	-	9%	100%
6906.21	State of the Basin Report	12,000	11,000	20,000	21,000	15,955	158,423	158,423	-	2%	100%
6906.27	IEUA - HCP Meetings and Technical Review	3,000	3,000	3,000	3,000	3,000	21,000	10,500	7,310	0%	59%
6906.15	IEUA - Integrated Model Meetings and Technical	2,500	2,500	2,500	2,500	2,500	36,417	18,209	1,752	61%	91%
	GW and SW Qality - Engineering Services	22,593	20,000	5,925	8,594	20,708	213,505	213,505	(14,262)	36%	107%
	GW and SW Quality - Laboratory Services	-	1,050	2,132	-	1,050	52,263	52,263	10,621	50%	83%
	GW Level - Engineering Services GW Level - Contract Services	22,577	23,932	14,052	22,121 5,000	24,668	234,450 10,000	234,450 10,000	5,878	18% 0%	98% 100%
7104.9	GW Level - Capital Services	_	-		4,000	_	8.672	8,672	(672)	12%	108%
7107.2	Ground Level - Engineering Services	10,976	8,976	14,543	7,800	10,276	90,809	90,809	5,802	11%	94%
7107.3	Ground Level - SAR Imagery	10,510	56,000	14,545	1,000	10,210	86.632	86,632	5,002	14%	100%
7107.6	Ground Level - Contract Services	4.950	4,950	37,000	15,000	20,956	92,227	92,227	_	10%	100%
7107.8	Ground Level - Capital Equipment	1.000	1,000	1,000	1,000	1,000	8,170	8,170	4,522	0%	64%
7108.31	IEUA - Prado Basin Habitat Monitoring	27,820	22,078	12,600	5,500	500	155,202	77,601	(442)	1%	101%
7108.6	IEUA - PBHSP - Outside Pro		-	-	-	-	18.933	9,466	534	89%	95%
7109.3	Recharge & Well Monitoring - Engineering Serv.	1,000	6,000	6,000	4,000	-	24,448	24,448	800	6%	97%
7202.2	Comp Recharge - Engineering Services	7,007	4,200	4,200	7,007	4,200	55,596	55,596	36,044	14%	61%
7303	OBMP - Engineering Services - Desalters	813	813	813	813	813	6,507	6,507	3,253	0%	67%
7402	OBMP - Engineering Services - MZ1	5,500	6,000	5,500	6,000	6,500	99,948	99,948	4,962	61%	95%
7402.1	OBMP - Engineering Services - Northwest MZ1	1,231,420	35,618	31,700	45,900	38,720	1,713,590	1,713,590	(10,173)	2%	101%
7403	OBMP - Contract Services - MZ1		-	-	-	-	-	-	10,000	0%	0%
7502	OBMP - Engineering Services - WQC	10,395	21,360	8,930	5,705	5,000	87,335	87,335	577	21%	99%
7510	IEUA - Update Recycled Water Permit - Salinity	40,000	35,000	35,000	35,000	32,050	327,801	108,174	4	3%	100%
7602	Storage Management/Conjuctive Use	-	-	-	-	-	93,911	93,911	11,437	89%	89%
Totals		\$ 1,526,122	\$ 390,492	\$ 323,612	\$ 314,457	S 302,414	\$ 4,791,796	\$ 4,456,394	\$ 68,057	14%	98%

Note: Billed includes MWH Laboratory invoices paid directly by Watermaster.

12/4/2018–2:04 PM 2018-19CBWM_Invoice_Summary_ISBM_1st Qtr Forecast-Projection Summary



Watermaster does not plan to present any Budget Transfers or Budget Amendments at this time.

The Fiscal Year 2018/19 Progress and Estimated Cost at Completion for the Period July 1, 2018 through September 30, 2018 report from Wildermuth Environmental, Inc. is provided. Please access this link:

Watermaster's function is to administer and enforce provisions of the Judgment and subsequent orders of the Court, and to develop and implement an Optimum Basin Management Program

https://cbwm.syncedtool.com/shares/file/f76c63c4c92aa9/?modal=1

The second ECAC report is scheduled to be issued in mid-February 2019 for the period July 1, 2018 through December 31, 2018.

July 2018:

The breakdown of the total Task Order amount of \$2,929,798 includes direct labor costs for Wildermuth Environmental, Inc. (87.2%) along with other direct charges such as equipment rental, laboratory fees, travel costs, reproduction costs, and outside professional services (12.8%).

The approved "Original" Engineering Services budget of \$2,929,798 was increased by "Carry Over" funding in the amount of \$1,594,653 to the "Amended" amount of \$4,524,451 for FY 2018/19 as provided in the Engineering Services Task Order. All of the "Carry Over" funding is for projects or activities that have bridged previous fiscal years and are expected to be completed in the FY 2018/19 timeframe or future years. The Carry-Over amount of \$1,594,653 from FY 2017/18 to the FY 2018/19 budget are provided in detail as follows:

- 1. 7107.2 Ground-Level Engineering Services of \$24,822. The Watermaster's Subsidence Management Plan includes a "long-term pumping test" in the Managed Area to test the Guidance Level that was budgeted for in FY 2017/18. The test was not performed in FY 2017/18. This carryover budget will support the monitoring of injection, production, groundwater levels, and ground motion associated with the test, if it is performed in FY 2018/19.
- 7107.6 Ground-Level Contract Services of \$20,727. The Watermaster's Subsidence Management Plan includes a "long-term pumping test" in the Managed Area to test the Guidance Level that was budgeted for in FY 2017/18. The test was not performed in FY 2017/18. This carryover budget will support the monitoring of injection, production, groundwater levels, and ground motion associated with the test, if it is performed in FY 2018/19.
- 3. 7402.1 OBMP Engineering Services Northwest MZ-1 for \$1,530,279. The installation of the Pomona Extensometer has been delayed until FY 2018/19 and the monitoring program in Northwest MZ-1 has not yet been fully implemented. The carryover request will support the efforts to drill, construct, equip, test, and document the installation of the Pomona Extensometer, and complete the installation of the monitoring network in Northwest MZ-1.
- 4. 7510 IEUA Update Recycled Water Permit-Salinity for \$18,825. The Salinity Management effort is a 2.5-year project and is being cost shared with IEUA. FY 2017/18 was the first year of implementation. The unspent budget in FY 2017/18 is necessary to complete the total project.

PRADO BASIN HABITAT SUSTAINABILITY PROGRAM

Ongoing Costs

Program costs that are ongoing (Ongoing Costs) will be cost-shared between Watermaster and IEUA, split on a 50/50 basis, subject to the following limitation: in each fiscal year, neither Watermaster nor IEUA shall be obligated to reimburse the other for Ongoing Costs that exceed the amount that the reimbursing party has budgeted for Ongoing Costs in that fiscal year, except as agreed upon by both parties in writing or as amended during the fiscal year. The first year expenses (FY 2016/17) to be cost shared were approximately \$300,000, with projected future years (FY 2017/18 and forward) estimated at approximately \$150,000. For the purposes of the agreement, Ongoing Costs are defined as the costs associated with the following Program activities:

- 1. A Riparian Habitat Monitoring Program, including, but not limited to, the following sub-tasks:
 - a. Design and implement a site–specific vegetation monitoring program with the United States Bureau of Reclamation (USBR) and Orange County Water District, pursuant to which USBR will perform site-specific vegetation surveys.

- b. Manage and perform custom flight to collect a high resolution air photo of the Prado Basin Region.
- c. Collect, check, and upload historical air photos and vegetation survey data in the Prado Basin region.
- d. Collect, check, and upload historical Landsat data in the Prado Basin region.
- 2. A Climate Monitoring Program, including, but not limited to, the following sub-task:
 - a. Collect, check, and upload climatic data on an annual basis
- Preparation of the AMP Annual Report (Annual Report), including, but not limited to, the following subtasks:
 - a. Water level monitoring, vegetation survey, photo monitoring, landsat data, climate data and analysis of the components.
 - b. Analyze data and prepare an administrative draft of the Annual Report for Watermaster/IEUA.
 - c. Incorporate the Watermaster and IEUA comments and prepare a draft Annual Report for review by the PBHSC.
 - d. Meet with PBHSC to review draft Annual Report.
 - e. Incorporate PBHSC comments and finalize the Annual Report.
- 4. Annual license fees for monitoring wells.
- 5. Project management and administration activities associated with the Program undertaken by a Party's consultant, including, but not limited to, the following sub-tasks:
 - a. Ad-Hoc Meetings
 - b. Preparation of scope and budget for the Program
 - c. Project administration and financial reporting
- 6. Other costs required to fulfill the requirements of Peace II Subsequent EIR mitigation measure 4.4-3. Watermaster shall be responsible for the costs associated with the Groundwater Level Monitoring Program, Groundwater Quality Monitoring Program, and Surface Water Monitoring Program.

Watermaster and IEUA shall each have responsibility for its own administrative costs, excluding the tasks and expenses included under Set-Up Costs and Ongoing Costs.

Watermaster and IEUA will meet to review the cost-sharing structure under this agreement and negotiate necessary adjustments in good faith on at least an annual basis.

The Peace II SEIR does not explicitly state a duration for the monitoring and mitigation program. It is logical to assume that the program will last until the drawdown impacts, if any, on the riparian habitat from Peace II activities are fully manifested and not predicated to worsen, and that mitigation measures, if any are required, are fully implemented. This is not a perpetual agreement. Upon termination of the monitoring and any necessary mitigation obligations, the parties may elect to terminate the cost share agreement.

	-	Vildermuth vironmental, lnc.	Ę	50% Billing "TO" IEUA	50% Billing "FROM" IEUA	Costs For atermaster
Jul. 2018 - May 2019	\$	133,333.95	\$	(66,666.98)	\$ -	\$ 66,666.98
Totals	\$	133,333.95	\$	(66,666.98)	\$ -	\$ 66,666.98
		7108.31		7108.31	7108.31	
Maximum Costs	\$	174,318.00	\$	87,159.00	\$ 87,159.00	\$ 87,159.00

PREVIOUSLY REPORTED ACTIONS (Descending Order) None:

OTHER INCOME AND EXPENSE

There were no other significant items to report within the category of Other Income and Expenses for the month ending May 31, 2019.

PREVIOUSLY REPORTED ACTIONS (Descending Order)

July 2018

Per section VI.D.3 of the Groundwater Storage Program Funding Agreement No. 49960 in the Chino Basin with The Metropolitan Water District of Southern California, the FY 2018/19 annual administrative fee invoice was issued on July 6, 2018 in the amount of \$167,712.36 under invoice number 2018-DYY. Payment in the amount of \$167,712.36 was received and deposited on August 7, 2018.

"CARRY OVER" FUNDING BACKGROUND OF "CARRY OVER" FUNDING

Once the FY 2017/18 period as of June 30, 2018 was closed, the amount of unfinished capital projects and related engineering costs was calculated and the "Carry Over" funding amount was added to the current FY 2018/19 budget. The Total "Carry Over" funding amount of \$4,728,140.07 was posted to the accounts as of July 1, 2018. The total amount of \$4,728,140.07 consisted of \$3,068,940.82 from Capital Improvement Projects, \$1,594,653.00 from Engineering Services, and \$64,546.25 from Administration Services (\$3,068,940.82 + \$1,594,653.00 + \$64,546.25 = \$4,728,140.07).

CURRENT MONTH - MAY 2019

As of May 31, 2019, the total (YTD) amount remaining of the "Carried Over" funding is \$1,658,923.23 (\$4,728,140.07 - \$3,069,216.84 = \$1,658,923.23).

The following details are provided:

"Carried	Over"	Expenses	At June	30.	2018

			GL Account		
Blomquist Report - Update	\$ 7,500.00	Α	6061.6	FY 2017/18	ADMIN
Grd Level - MVWD SCADA Reimbursement	\$ 57,046.25	В	7107.63	FY 2017/18	ADMIN
Ground Level - Engineering Services	\$ 24,822.00	С	7107.2 ²	FY 2017/18	ENG
Ground Level - Contract Services	\$ 20,727.00	D	7107.6 ³	FY 2017/18	ENG
PE4 - Northwest MZ-1 Area Project	\$ 1,530,279.00	Е	7402.1 4	FY 2017/18	ENG
PE6&7-IEUA Salinity Mgmt. Plan	\$ 18,825.00	F	7510 ⁵	FY 2017/18	ENG
Jurupa Pumping Station (TO #5)	\$ 37,981.33	G	7209.1 1	FY 2013/14	PROJ
Wineville Basin Proof of Concept (TO #6)	\$ 35,397.53	Н	7209.2 1	FY 2013/14	PROJ
RMPU Amendment (TO #1)	\$ 589,923.18	l	7690.15	FY 2016/17.	PROJ
East Declez Basin (TO #1)	\$ 1,171.33	J	7690.16 1	FY 2016/17	PROJ
Hickory Basin Recharge Improvement Project	\$ 3,877.00	Κ	7690.3 1	FY 2013/14	PROJ
San Sevaine Recharge Improvement Project (TO #8)	\$ 106,590.18	L	7690.4	FY 2014/15	PROJ
San Sevaine Recharge Improvement Project (TO #8)	\$ 1,126,900.00	L	7690.4	FY 2015/16	PROJ
San Sevaine Recharge Improvement Project (TO #8)	\$ 1,065,600.00	L	7690.4	FY 2016/17	PROJ
CB20 Turnout Noise Abatement Project	\$ 859.80	Μ	7690.5 1	FY 2013/14	PROJ
GWR SCADA Upgrades (TO #4)	\$ 36,615.05	Ν	7690.61	FY 2014/15	PROJ
GWR SCADA Upgrades (TO #4)	\$ 38,675.00	Ν	7690.61	FY 2015/16	PROJ
Upper Santa Ana River HCP (TO #7)	\$ 15,062.88	0	7690.7	FY 2014/15	PROJ
Upper Santa Ana River HCP (TO #7)	\$ 5,000.00	0	7690.7	FY 2015/16	PROJ
Lower Day Basin RMPU (TO #2)	\$ 5,287.54	Р	7690.8	FY 2016/17	PROJ
Total Balance, June 30, 2018	\$ 4,728,140.07				

"Carried Over" Balance, July 1, 2018	\$ 4,728,140.07			
Less: (Invoices Received To Date FY 2018/19)				
Grd Level - MVWD SCADA Reimbursement	\$ (57,046.25)	В	7107.63	
Ground Level - Engineering Services	\$ (24,822.00)	С	7107.2 ²	
Ground Level - Contract Services	\$ (20,727.00)	D	7107.6 ³	
PE4 - Northwest MZ-1 Area Project	\$ (1,530,279.00)	Ε	7402.1 4	
PE6&7-IEUA Salinity Mgmt. Plan	\$ (18,825.00)	F	7510 ⁵	
Jurupa Pumping Station (TO #5)	\$ (37,981.33)	G	7209.1 1	Budget Transfer T-18-07-01 (OUT)
Wineville Basin Proof of Concept (TO #6)	\$ (35,397.53)	Н	7209.2 1	Budget Transfer T-18-07-01 (OUT)
RMPU Amendment (TO #1)	\$ 690,258.97	I	7690.15	Budget Transfer T-18-07-01 (IN)
RMPU Amendment (TO #1)	\$ (1,223,387.58)	1	7690.15	Invoices Paid
Hickory Basin Recharge Improvement Project	\$ (3,877.00)	K	7690.3 1	Budget Transfer T-18-07-01 (OUT)
San Sevaine Recharge Improvement Project (TO #8)	\$ (106,590.18)	L	7690.4	Budget Transfer T-18-07-01 (OUT)
San Sevaine Recharge Improvement Project (TO #8)	\$ (1,126,900.00)	L	7690.4	Budget Transfer T-18-07-01 (OUT)
San Sevaine Recharge Improvement Project (TO #8)	\$ (1,065,600.00)	L.	7690.4	Budget Transfer T-18-07-01 (OUT)
CB20 Turnout Noise Abatement Project	\$ (859.80)	М	7690.5 1	Budget Transfer T-18-07-01 (OUT)
GWR SCADA Upgrades (TO #4)	\$ (29,590.05)	Ν	7690.61	
Lower Day Basin RMPU (TO #2)	\$ 414,540.85	Р	7690.8	Budget Transfer T-18-07-01 (IN)
Lower Day Basin RMPU (TO #2)	\$ (164,539.96)	Ρ	7690.8	Invoices Paid
Funds on Hold for Projects	\$ 1,272,406.02	Q	7690.9	Budget Transfer T-18-07-01 (IN)
Updated Balance as of May 31, 2019	\$ 1,658,923.23			

Project completed with funds available for (1) reallocation to another project, (2) paydown debt service, (3) maintain as extra funding, or (4) distribution to the Appropriative Pool as a credit through the Assessment invoicing.

⁵ Watermaster's portion of the unused FY 2017/18 budget to finalize the 2.5 year project to Update Recycled Water Permit with IEUA.

Updated Balance as of May 31, 2019						
Blomquist Report - Update	\$	7,500.00	Α	6061.6	FY 2017/18	ADMIN
Grd Level - MVWD SCADA Reimbursement	\$	-	В	7107.63	FY 2017/18	ADMIN
Ground Level - Engineering Services	\$	-	С	7107.2 ²	FY 2017/18	ENG
Ground Level - Contract Services	\$	-	D	7107.6 ³	FY 2017/18	ENG
PE4 - Northwest MZ-1 Area Project	\$	-	Ε	7402.1 4	FY 2017/18	ENG
PE6&7-IEUA Salinity Mgmt. Plan	\$	-	F	7510 5	FY 2017/18	ENG
Jurupa Pumping Station (TO #5)	\$	-	G	7209.1 1	FY 2013/14	PROJ
Wineville Basin Proof of Concept (TO #6)	\$	-	Н	7209.2 1	FY 2013/14	PROJ
RMPU Amendment (TO #1)	\$	56,794.57	1	7690.15	FY 2016/17	PROJ
East Declez Basin (TO #1)	\$	1,171.33	J	7690.16 1	FY 2016/17	PROJ
Hickory Basin Recharge Improvement Project		-	K	7690.3 1	FY 2013/14	PROJ
San Sevaine Recharge Improvement Project (TO #8)	\$	-	L	7690.4	FY 2014/15	PROJ
San Sevaine Recharge Improvement Project (TO #8)	\$	-	L	7690.4	FY 2015/16	PROJ
San Sevaine Recharge Improvement Project (TO #8)	\$	-	L	7690.4	FY 2016/17	PROJ
CB20 Turnout Noise Abatement Project	\$	-	М	7690.5 1	FY 2013/14	PROJ
GWR SCADA Upgrades (TO #4)	\$	7,025.00	Ν	7690.61	FY 2014/15	PROJ
GWR SCADA Upgrades (TO #4)	\$	38,675.00	Ν	7690.61	FY 2015/16	PROJ
Upper Santa Ana River HCP (TO #7)	\$	15,062.88	0	7690.7	FY 2014/15	PROJ
Upper Santa Ana River HCP (TO #7)	\$	5,000.00	0	7690.7	FY 2015/16	PROJ
Lower Day Basin RMPU (TO #2)	\$	255,288.43	Р	7690.8	FY 2016/17	PROJ
Funds on Hold for Projects	\$	1,272,406.02	Q	7690.9	Budget Transfe	r T-18-07-01 (IN)
Updated Balance as of May 31, 2019	\$	1,658,923.23				

Watermaster's function is to administer and enforce provisions of the Judgment and subsequent orders of the Court, and to develop and implement an Optimum Basin Management Program

² Engineering work not completed in FY 2017/18 to perform ground level surveys for the long-term pumping test.

³ Outside professionals work not completed in FY 2017/18 to perform ground level surveys for the long-term pumping test.

⁴ Work not completed in FY 2017/18 for installation of the Pomona extensometer and monitoring program for the Northwest MZ-1 area.

ADMINISTRATION SERVICES:

Unspent funds related to ongoing projects and associated activities from the Administration Services budget from FY 2017/18 in several accounts totaling \$64,546.25 were "Carried Over" into the current FY 2018/19 budget. These funds were from the Blomquist Report-Update [A] in the amount of \$7,500 in account (6061.6); and Ground Level – MVWD SCADA Reimbursement [B] in the amount of \$57,046.25 in account (7107.63).

ENGINEERING SERVICES:

Unspent funds related to ongoing projects and associated activities from the Engineering Services budget from FY 2017/18 in several accounts totaling \$1,594,653 were "Carried Over" into the current FY 2018/19 budget. These funds were from the Ground Level - Engineering Services [C] in the amount of \$24,822 in account (7107.2); Ground Level - Contract Services [D] in the amount of \$20,727 in account (7107.6); PE4 — Northwest MZ-1 Area Project [E] in the amount of \$1,530,279 in account (7402.1); and PE6&7-IEUA Salinity Management Plan [F] in the amount of \$18,825 in account (7510).

COMPLETED PROJECTS WITH FUNDING AVAILABLE:

Several projects were completed during FY 2017/18 or in prior years and have remaining funds available to be either (1) reallocated to other project(s) that need additional funding, (2) keep amounts on reserve for future Capital Improvement Projects, (3) pay down the debt service; or (4) refunded back to the Appropriative Pool when the Assessment package is invoiced. The funding amounts available are as follows: Jurupa Pumping Station [G] in the amount of \$37,981.33 (account 7209.1); Wineville Basin Proof of Concept [H] in the amount of \$35,397.53 (account 7209.2); East Declez Basin [J] in the amount of \$1,171.33 (account 7690.16); Hickory Basin Recharge Improvement Project [K] in the amount of \$3,877.00 (account 7690.3); and CB20 Turnout Noise Abatement Project [M] in the amount of \$859.80 (account 7690.5). The total amount available is \$79,286.99 (\$37,981.33 + \$35,397.53 + \$1,171.33 + \$3,877.00 + \$859.80 = \$79,286.99).

ONGOING RECHARGE IMPROVEMENT PROJECTS:

The RMPU Amendment-Task Order #1 [I] has a remaining budget from FY 2016/17 of \$589,923.18 in account (7690.15); the San Sevaine Recharge Improvement Project-Task Order #8 [L] has a remaining funded budget balance of \$2,299,090.18 in account (7690.4); the GWR SCADA Upgrades-Task Order #4 [N] has a remaining funded budget balance of \$75,290.05 in account (7690.61); the Upper Santa Ana River HCP-Task Order #7 [O] has a remaining funded balance of \$20,062.88 in account (7690.7); and the Lower Day Basin RMPU-Task Order #2 [P] has a remaining funded budget balance of \$5,287.54 in account (7690.8). The total funded budget for these combined projects is \$2,989,653.83.

As invoices are received from the vendors and booked against these items listed above, the "Carried Over" balance will be reduced throughout the current fiscal year. At August 31, 2019, any remaining balances of the FY 2018/19 and prior years funding (if any), along with any new FY 2018/19 expenses, will then be "Carried Over" into the FY 2019/20 budget.

AUDIT FIELD WORK

FY 2018/19:

The auditors from the audit firm of Fedak & Brown LLP were at Watermaster on May 28, 2019 for an onsite visit at the Watermaster office. This was the start of the interim field work for the period of July 1, 2018 through May 31, 2019. The final field work for the period of May 1, 2019 through June 30, 2019 has been scheduled for the week of August 26, 2019. The Annual Financial and Audit Reports are scheduled for presentation to the Watermaster Board by Fedak & Brown LLP at the October 24, 2019 Board meeting. The Annual Financial and Audit Reports for FY 2018/19 are scheduled for posting to the Watermaster website no later than October 31, 2019.

PREVIOUSLY REPORTED ACTIONS (Descending Order)

March 31, 2019:

FY 2018/19:

The auditors from the audit firm of Fedak & Brown LLP are scheduled for an onsite visit at the Watermaster office during the first part of June 2019. A definite time has not been determined by the audit firm. This will be the start of the interim field work for the period of July 1, 2018 through May 31, 2019. The final field work for the period of May 1, 2019 through June 30, 2019 will be scheduled for the week of August 26, 2019. The Annual Financial and Audit Reports are scheduled for presentation to the Watermaster Board by Fedak & Brown LLP at the October 24, 2019 Board meeting. The Annual Financial and Audit Reports for FY 2018/19 are scheduled for posting to the Watermaster website no later than October 31, 2019.

October 2018:

FY 2017/18:

The auditors from the audit firm of Fedak & Brown LLP were onsite at the Watermaster offices on April 17, 2018. This was the start of the interim field work for the period of July 1, 2017 through February 28, 2018. The final field work for the period of March 1, 2018 through June 30, 2018 was completed during August 7, 2018 through August 8, 2018. The Annual Financial and Audit Reports were presented to the Watermaster Board by Fedak & Brown LLP at the October 25, 2018 Board meeting. The Annual Financial and Audit Reports for FY 2017/18 were posted to the Watermaster website on the afternoon of October 25, 2018.

FY 2018/19 EXHIBIT "G" NON-AGRICULTURAL POOL SALE OF WATER

To date, all Exhibit "G" transactions are completed and no new activity for the month to report.

PREVIOUSLY REPORTED ACTIONS (Descending Order) April 2019:

The invoice to the one Appropriator (Jurupa Community Services District) who purchased Exhibit "G" water from the Overlying (Non-Agricultural) Pool members was issued on March 31, 2019 totaling \$131,000. Payment was received on April 9, 2019 from Jurupa Community Services District. Upon the payment clearing the bank, final payment to the three Overlying (Non-Agricultural) Pool members were issued on May 3, 2019.

March 2019:

Pursuant to Exhibit "G" of the Restated Judgment, members of the Overlying (Non-Agricultural) Pool may annually transfer water to members of the Appropriative Pool through a Watermaster clearinghouse process. Watermaster purchases water from the Overlying (Non-Agricultural) Pool members, which Watermaster then transfers to the members of the Appropriative Pool based on the prescribed process. Members of the Appropriative Pool purchasing water through the process must complete their payments to Watermaster by June 30 of the fiscal year.

On November 28, 2018, Monte Vista Water District notified Watermaster of the availability of 38.542 acrefeet of water for purchase. On December 28, 2018 NRG California South LP notified Watermaster of the availability of 2,000 acre-feet of water for purchase. On December 29, 2018 California Speedway Corporation notified Watermaster of the availability of 925 acre-feet of water for purchase. The total volume offered by all three NAP members was 2,963.542 acre-feet. The purchase price was \$655.00 per acrefoot, which was approved by both the NAP and Appropriative Pool, and is a court-approved temporary substitution for the rate of 92% of MWD's Replenishment Rate. This was the amount of water available for purchase and the applicable rate in 2019 under Exhibit "G."

The invoice to the one Appropriator (Jurupa Community Services District) who purchased Exhibit "G" water from the Non-Agricultural Pool members was issued on March 31, 2019 totaling \$131,000. Upon receipt of payment from Jurupa Community Services District, and once the payment has cleared the bank, Watermaster will issue payments to the three Overlying (Non-Agricultural) Pool members as follows:

A second of the	Volume	% of Volume		**	The exploration of the form of the contract of	1	er e e e e e e e e e e e e e e e e e e	er transpers and a
	Made	Made	Allocated		Amount	8 10 10 10 10 10 10 10 10 10 10 10 10 10		
;	Available	Available	200.000 AF		Payable			:
			200.000					
MVWD Non-Ag	38.542	1.30%	2.601	\$	1,703.71			
NRG CA South LP	2,000.000	67.49%	134.974	\$	88,407.72			
CA Speedway Corp.	925.000	31.21%	62.425	\$	40,888.57			
·	2,963.542	100.00%	200.000	\$	131,000.00			

Water to be allocated pro-rata based on total volume of water made available - see Restated Judgment, Exhibit "G", ¶ 9 e

ASSESSMENT INVOICING

CURRENT MONTH - MAY 2019

To date, all assessment invoice payments have been received. No Assessment activity for the month to report.

PREVIOUSLY REPORTED ACTIONS (Descending Order)

January 2019:

The Non-Agricultural Pool approved a Special Assessment of \$35,000 for ongoing legal services during a Confidential Session on January 10, 2019. The additional amount of \$35,000 was allocated based upon 2017-2018 actual production (same as the initial \$60,000 invoiced on November 15, 2018). The action of the Pool increased the FY 2018/19 budget (account 8567) from \$60,000 to \$95,000. Watermaster staff created and emailed the Special Assessment invoices on Monday, January 14, 2019. The Assessment invoices were due 30 days from invoice date, with all payments to be received by Watermaster on or before the close of business Thursday, February 14, 2019. As in prior years, payments could be made by either check, wire transfer, or ACH payment. To date, all payments have been received.

December 2018:

The Watermaster Board approved the FY 2018-2019 Assessment Package (Production Year 2017-2018) at the November 15, 2018 meeting. Watermaster staff created and emailed the Assessment invoices on Thursday, November 15, 2018 (Non-Agricultural Pool) and Friday, November 16, 2018 (Appropriative Pool). The Assessment invoices were due 30 days from invoice date, with all payments to be received by Watermaster on or before the close of business Monday, December 17, 2018. As in prior years, payments could be made by either check, wire transfer, or ACH payment.

As of December 17, 2018, all but one payment had been received. The one late payment from TAMCO in the amount of \$1,768.92 was received on January 15, 2019. Per the Judgment, a late payment fee of \$13.57 was assessed on January 15, 2019 and payment on the late fee was received by TAMCO on January 31, 2019.

November 2018:

The Watermaster Board approved the FY 2018-2019 Assessment Package (Production Year 2017-2018) at the November 15, 2018 meeting. Watermaster staff created and emailed the Assessment invoices on Thursday, November 15, 2018 (Non-Agricultural Pool) and Friday, November 16, 2018 (Appropriative Pool). The Assessment invoices were due 30 days from invoice date, with all payments to be received by Watermaster on or before the close of business Monday, December 17, 2018. As in prior years, payments could be made by either check, wire transfer, or ACH payment.

As of December 17, 2018, all but one payment had been received. The one late payment from TAMCO in the amount of \$1,768.92 has not been received as of the report date. Watermaster is in contact with the

representatives from TAMCO (now CMC Steel California), and they assure Watermaster that payment is being processed and will be issued. It appears that with the change in ownership from TAMCO to CMC Steel California, a delay in processing with the accounts payable office in Dallas resulted in the late payment. Upon receipt of the payment, a late payment invoice will be generated and issued to CMC Steel California.

Per the Judgment Section VI, 55 (c) <u>Delinquency</u>. Any delinquent assessment shall bear interest at 10% per annum (or such greater rate as shall equal the average current cost of borrowed funds to the Watermaster) from the due date thereof. Such delinquent assessment and interest may be collected in a show-cause proceeding herein instituted by the Watermaster, in which case the Court may allow Watermaster its reasonable costs of collection, including attorney's fees.

October 2018:

The Watermaster Board approved the FY 2018-2019 Assessment Package (Production Year 2017-2018) at the November 15, 2018 meeting. Watermaster staff created and emailed the Assessment invoices on Thursday, November 15, 2018 (Non-Agricultural Pool) and Friday, November 16, 2018 (Appropriative Pool). The Assessment invoices are due 30 days from invoice date, with all payments to be received by Watermaster on or before the close of business Monday, December 17, 2018. As in prior years, payments can be made by either check, wire transfer, or ACH payment.

This year's Assessment invoicing included the standard Assessment amounts per the Assessment Package, along with any Special Assessments and "Excess Cash Reserve" refund credits. The Appropriative Pool had a Special Assessment of \$75,000 as approved during the budgeting process. The \$75,000 was allocated to the Appropriative Pool members based upon a prorated formula of 50% Operating Safe Yield (OSY) and 50% physical production numbers from FY 2017/18.

The Non-Agricultural Pool had a Special Assessment of \$60,000 as approved during a Confidential Session on April 12, 2018. The \$60,000 was allocated to the Non-Agricultural Pool members based upon the actual production numbers from 2017/18.

For this fiscal year, there were no refunds due regarding the Excess Cash Reserve refunds to the Appropriative Pool members and the Non-Agricultural Pool members. The Excess Cash Reserve-Recharge Debt Payment refund of \$57,732 was refunded to the Appropriative Pool members based upon the pro rata share of FY 2017/18 Recharge Debt Assessments paid. The refunds were applied as credits on the Assessment invoices and allocated based upon last year's percentage of assessments paid.

September 2018:

The FY 2018/19 Assessment Package (Draft) was presented at Workshop #1 on Tuesday, October 23, 2018 at 1:00pm. Workshop #2 for the FY 2018/19 Assessment Package (Draft) was held on Tuesday, October 30, 2018 at 1:00pm.

The FY 2018/19 Assessment Package is scheduled for presentation to the Appropriative and Non-Agricultural Pools on Thursday, November 8, 2018 and to the Agricultural Pool on Tuesday, November 13, 2018. The FY 2018/19 Assessment Package will be presented to the Advisory Committee and Board on Thursday, November 15, 2018.

If the FY 2018/19 Assessment Package is approved by the Advisory Committee and adopted by the Board on Thursday, November 15, 2018, the Assessment invoices will be issued by Watermaster no later than Friday, November 16, 2018 with payment due 30-days after invoice date. Payments will be due to Watermaster on Monday, December 17, 2018. As past practice, payment can be made to Watermaster by either a wire transfer or check. Per the judgment, late fees could be assessed for any payment not received as of 5:00pm on Monday, December 17, 2018.

August 2018:

The FY 2018/19 Assessment Package (Draft) is scheduled for presentation at Workshop #1 on Tuesday, October 23, 2018 at 1:00pm. If needed, the FY 2018/19 Assessment Package (Draft) is also scheduled for presentation at Workshop #2 on Tuesday, October 30, 2018 at 1:00pm.

The FY 2018/19 Assessment Package is scheduled for presentation to the Pools on Thursday, November 8, 2018 and to the Advisory Committee and Board on Thursday, November 15, 2018.

If the FY 2018/19 Assessment Package is approved by the Advisory Committee and adopted by the Board on Thursday, November 15, 2018, the Assessment invoices will be issued by Watermaster no later than Friday, November 16, 2018 with payment due 30-days after invoice date. Payments will be due to Watermaster on Monday, December 17, 2018. As past practice, payment can be made to Watermaster by either a wire transfer or check. Per the judgment, late fees could be assessed for any payment not received as of 5:00pm on Monday, December 17, 2018.

To date, all assessment invoice payments have been received. No Assessment activity for the month to report.

ATTACHMENTS

1. Financial Report - B5

THIS PAGE

HAS
INTENTIONALLY
BEEN LEFT
BLANK
FOR PAGINATION

CHINO BASIN WATERMASTER Budget vs. Actual Current Month, Year-To-Date and Fiscal Year-End

1/12th (8.33%) of the Total Budget

11/12th (91.67%) of the Total Budget

100% of the Total Budget

i	1/12th (8.33%) of the Total Budget			get	11/12th (91.6/%) of the Total Budget				100% of the Total Budget			
		For The Month				ear-To-Date as o					of June 30, 2019	
8	Actual	Budget	\$ Over(Under)	% of Budget	Actual	Budget	\$ Over(Under)	% of Budget	Projected	Budget	\$ Over(Under)	% of Budget
<u>Income</u>									1			
4010 · Local Agency Subsidies	0.00	0.00	0.00	0.0%	167,712.36	167,712.00	0.36	100.0%	167,712.36	167,712.00	0.36	100.0%
4110 · Admin Asmnts-Approp Pool	0.00	0.00	0.00	0.0%	8,298,614.95	8,306,750.00	-8,135.05	99.9%	8,298,614.95	8,306,750.00	-8,135.05	99.9%
4120 · Admin Asmnts-Non-Agri Pool	0.00	0.00	0.00	0.0%	392,157.18	388,795.00	3,362.18	100.87%	392,157.18	388,795.00	3,362.18	100.87%
4700 · Non Operating Revenues	8.55	0.00	8.55	100.0%	163,800.35	47,977.00	115,823.35	341.41%	223,800.35	63,968.00	159,832.35	349.86%
4900 · Miscellaneous Income	0.00	0.00	0.00	0.0%	121.01	0.00	121.01	100.0%	121.01	0.00	121.01	100.0%
Total Income	8.55	0.00	8.55	100.0%	9,022,405.85	8,911,234.00	111,171.85	101.25%	9,082,405.85	8,927,225.00	155,180.85	101.74%
Gross Profit	8.55	0.00	8.55	100.0%	9,022,405.85	8,911,234.00	111,171.85	101.25%	9,082,405.85	8,927,225.00	155,180.85	101.74%
<u>Expense</u>					1							
6010 · Admin. Salary/Benefit Costs	112,997.58	92,451.00	20,546.58	122.22%	1,049,983.00	979,853.00	70,130.00	107.16%	1,122,759.58	1,062,695.00	60,064.58	105.65%
6020 · Office Building Expense	9,266.97	8,983.00	283.97	103.16%	99,444.19	102,766.00	-3,321.81	96.77%	111,378.08	112,399.00	-1,020.92	99.09%
6030 · Office Supplies & Equip.	2,764.99	2,125.00	639.99	130.12%	26,997.87	30,750.00	-3,752.13	87.8%	31,614.00	32,500.00	-886.00	97.27%
6040 · Postage & Printing Costs	2,661.62	5,019.00	-2,357.38	53.03%	36,791.61	43,304.00	-6,512.39	84.96%	45,692.38	47,142.00	-1,449.62	96.93%
6050 · Information Services	11,380.12	11,678.00	-297.88	97.45%	147,114.04	157,028.00	-9,913.96	93.69%	164,154.24	168,656.00	-4,501.76	97.33%
6060 · Contract Services	3,605.00	600.00	3,005.00	600.83%	40,170.07	45,125.00	-4,954.93	89.02%	44,085.42	45,125.00	-1,039.58	97.7%
6070 · Watermaster Legal Services	40,758.37	13,002.00	27,756.37	313.48%	432,640.67	143,014.00	289,626.67	302.52%	441,286.39	156,015.00	285,271.39	282.85%
6080 · Insurance	0.00	0.00	0.00	0.0%	36,482.67	28,815.00	7,667.67	126.61%	37,547.67	30,315.00	7,232.67	123.86%
6110 · Dues and Subscriptions	365.00	200.00	165.00	182.5%	31,201.94	34,440.00	-3,238.06	90.6%	34,414.50	34,590.00	-175.50	99.49%
6140 · WM Admin Expenses	608.50	450.00	158.50	135.22%	2,248.32	3,000.00	-751.68	74.94%	2,332.83	3,350.00	-1,017.17	69.64%
ന് ₆₁₅₀ · Field Supplies	118.64	0.00	118.64	100.0%	1,380.87	1,462.00	-81.13	94.45%	1,430.94	1,550.00	-119.06	92.32%
6170 · Travel & Transportation	1,846.12	2,355.00	-508.88	78.39%	17,556.79	22,470.00	-4,913.21	78.13%	22,442.09	24,170.00	-1,727.91	92.85%
6190 · Training, Conferences, Seminars	1,529.00	3,165.00	-1,636.00	48.31%	27,440.56	35,292.00	-7,851.44	77.75%	36,870.89	37,857.00	-986.11	97.4%
6200 - Advisory Comm - WM Board	2,105.69	4,256.00	-2,150.31	49.48%	34,919.61	43,575.00	-8,655.39	80.14%	44,982.36	47,539.00	-2,556.64	94.62%
6300 · Watermaster Board Expenses	11,003.90	13,596.00	-2,592.10	80.94%	143,486.15	165,851.00	-22,364.85	86.52%	171,971.96	178,980.00	-7,008.04	96.08%
8300 · Appr PI-WM & Pool Admin	8,519.61	12,112.00	-3,592.39	70.34%	127,793.60	128,874.00	-1,080.40	99.16%	142,293.60	145,552.00	-3,258.40	97.76%
8400 · Agri Pool-WM & Pool Admin	2,851.32	5,541.00	-2,689.68	51.46%	36,561.80	56,881.00	-20,319.20	64.28%	57,986.73	62,054.00	-4,067.27	93.45%
8467 · Ag Legal & Technical Services	14,712.50	17,083.00	-2,370.50	86.12%	309,554.23	187,917.00	121,637.23	164.73%	370,314.39	205,000.00	165,314.39	180.64%
8470 · Ag Meeting Attend -Special	1,075.00	1,850.00	-775.00	58.11%	13,350.00	20,350.00	-7,000.00	65.6%	15,600.00	22,200.00	-6,600.00	70.27%
8471 · Ag Pool Expense	0.00	0.00	0.00	0.0%	14,018.00	67,500.00	-53,482.00	20.77%	14,018.00	85,000.00	-70,982.00	16.49%
8485 · Ag Pool - Misc. Exp Ag Fund	0.00	0.00	0.00	0.0%	0.00	300.00	-300.00	0.0%	0.00	400.00	-400.00	0.0%
8500 · Non-Ag PI-WM & Pool Admin	6,315.79	12,388.00	-6,072.21	50.98%	132,360.01	132,700.00	-339.99	99.74%	182,856.09	144,837.00	38,019.09	126.25%
9400 · Depreciation Expense	0.00	0.00	0.00	0.0%	0.00	0.00	0.00	0.0%	0.00	0.00	0.00	0.0%
9500 · Allocated G&A Expenditures	-19,422.95	-34,935.00	15,512.05	55.6%	-207,605.91	-384,288.00	176,682.09	54.02%	-251,077.61	-419,223.00	168,145.39	59.89%
6900 · Optimum Basin Mgmt Plan	148,127.05	179,554.00	-31,426.95	82.5%	1,693,129.26	1,974,803.00	-281,673.74	85.74%	2,123,536.99	2,152,735.00	-29,198.01	98.64%
9501 · G&A Expenses Allocated-OBMP	4,403.36	10,044.00	-5,640.64	43.84%	43,185.76	110,488.00	-67,302.24	39.09%	58,747.39	120,532.00	-61,784.61	48.74%
7101 · Production Monitoring	2,756.07	5,735.00	-2,978.93	48.06%	53,190.36	59,880.00	-6,689.64	88.83%	55,618.62	64,875.00	-9,256.38	85.73%
7102 · In-line Meter Installation	0.00	31,772.00	-31,772.00	0.0%	0.00	348,551.00	-348,551.00	0.0%	0.00	380,107.00	-380,107.00	0.0%
7103 · Grdwtr Quality Monitoring	8,053.60	22,661.00	-14,607.40	35.54%	221,013.81	302,496.00	-81,482.19	73.06%	249,510.24	324,329.00	-74,818.76	76.93%
7104 · Gdwtr Level Monitoring	17,170.19	28,122.00	-10,951.81	61.06%	279,802.26	306,164.00	-26,361.74	91.39%	320,792.77	333,553.00	-12,760.23	96.17%
7105 · Sur Wtr Qual Monitoring	0.00	0.00	0.00	0.0%	0.00	0.00	0.00	0.0%	0.00	0.00	0.00	0.0%
7106 · Wtr Level Sensors Installation	0.00	0.00	0.00	0.0%	0.00	0.00	0.00	0.0%	0.00	0.00	0.00	0.0%
7107 · Ground Level Monitoring	78,441.81	40,852.00	37,589.81	192.02%	266,720.57	404,553.25	-137,832.68	65.93%	370,014.28	424,094.25	-54,079.97	87.25%
~		-,				1,						•

CHINO BASIN WATERMASTER Budget vs. Actual Current Month, Year-To-Date and Fiscal Year-End

1/12th (8.33%) of the Total Budget

11/12th (91.67%) of the Total Budget

100% of the Total Budget

1			Title Total Buug	501		1/1211 (91.07/6		uget	100% of the fotal Budget			
		For The Month	of May 2019		Ye	ear-To-Date as o	f May 31, 2019		Fis	cal Year End as	of June 30, 2019	
	Actual	Budget	\$ Over(Under)	% of Budget	Actual	Budget	\$ Over(Under)	% of Budget	Projected	Budget	\$ Over(Under)	% of Budget
7108 · Hydraulic Control Monitoring	6,164.50	8,102.00	-1,937.50	76.09%	77,070.99	112,712.00	-35,641.01	68.38%	85,663.34	120,704.00	-35,040.66	70.97%
7109 · Recharge & Well Monitoring Prog	1,328.90	2,104.00	-775.10	63.16%	7,183.70	23,144.00	-15,960.30	31.04%	19,345.20	25,248.00	-5,902.80	76.62%
7200 · PE2- Comp Recharge Pgm	4,650.65	12,978.00	-8,327.35	35.84%	984,596.84	1,322,136.00	-337,539.16	74.47%	1,333,003.68	1,334,437.00	-1,433.32	99.89%
7300 · PE3&5-Water Supply/Desalte	0.00	1,827.00	-1,827.00	0.0%	1,474.40	19,294.00	-17,819.60	7.64%	19,423.20	20,934.00	-1,510.80	92.78%
7400 · PE4- Mgmt Plan	26,508.83	8,590.00	17,918.83	308.6%	1,846,983.24	1,834,271.00	12,712.24	100.69%	1,863,233.24	1,842,746.00	20,487.24	101.11%
7500 · PE6&7-CoopEfforts/SaltMgmt	6,222.79	15,702.00	-9,479.21	39.63%	95,856.70	191,022.00	-95,165.30	50.18%	196,626.25	206,603.00	-9,976.75	95.17%
7600 - PE8&9-StorageMgmt/Conj Use	580.54	3,250.00	-2,669.46	17.86%	100,920.77	124,045.00	-23,124.23	81.36%	125,978.43	127,048.00	-1,069.57	99.16%
7690 · Recharge Improvement Debt Pymt	0.00	0.00	0.00	0.0%	1,998,102.59	3,649,525.82	-1,651,423.23	54.75%	3,634,525.82	3,649,525.82	-15,000.00	99.59%
7700 · Inactive Well Protection Prgm	0.00	41.00	-41.00	0.0%	0.00	458.00	-458.00	0.0%	0.00	500.00	-500.00	0.0%
9502 · G&A Expenses Allocated-Projects	15,019.59	24,891.00	-9,871.41	60.34%	164,420.15	273,800.00	-109,379.85	60.05%	192,330.22	298,691.00	-106,360.78	64.39%
Total Expense	534,490.65	568,144.00	-33,653.35	94.08%	10,387,541.49	13,104,322.07	-2,716,780.58	79.27%	13,493,304.21	13,655,365.07	-162,060.86	98.81%
Net Ordinary Income	-534,482.10	-568,144.00	33,661.90	94.08%	-1,365,135.64	-4,193,088.07	2,827,952.43	32.56%	-4,410,898.36	-4,728,140.07	317,241.71	93.29%
Other Income												- 1
4210 · Approp Pool-Replenishment	0.00	0.00	0.00	0.0%	788,271.21	0.00	788,271.21	100.0%	788,271.21	0.00	788,271.21	100.0%
4220 · Non-Ag Pool-Replenishment	0.00	0.00	0.00	0.0%	7,968.12	0.00	7,968.12	100.0%	7,968.12	0.00	7,968.12	100.0%
4225 - Interest Income	0.00	0.00	0.00	0.0%	6,949.00	0.00	6,949.00	100.0%	11,000.00	0.00	11,000.00	100.0%
4226 · LAIF Fair Market Value	0.00	0.00	0.00	0.0%	0.00	0.00	0.00	0.0%	0.00	0.00	0.00	0.0%
- □4600 · Groundwater Sales	0.00	0.00	0.00	0.0%	131,000.00	0.00	131,000.00	100.0%	131,000.00	0.00	131,000.00	100.0%
1 4715 · Gain on Sale of Assets	0.00	0.00	0.00	0.0%	0.00	0.00	0.00	0.0%	0.00	0.00	0.00	0.0%
Total Other Income	0.00	0.00	0.00	0.0%	934,188.33	0.00	934,188.33	100.0%	938,239.33	0.00	938,239.33	100.0%
Other Expense				1								
5010 · Groundwater Replenishment	0.00	0.00	0.00	0.0%	488,109.70	0.00	488,109.70	100.0%	796,000.00	0.00	796,000.00	100.0%
5100 · Other Water Purchases	131,000.00	0.00	131,000.00	100.0%	131,000.00	0.00	131,000.00	100.0%	131,000.00	0.00	131,000.00	100.0%
9200 · Interest Expense	0.00	0.00	0.00	0.0%	0.00	0.00	0.00	0.0%	0.00	0.00	0.00	0.0%
9251 · Other Post Employment Benefits	0.00	0.00	0.00	0.0%	0.00	0.00	0.00	0.0%	0.00	0.00	0.00	0.0%
9996 · Refund-Excess Reserves-Approp.	0.00	0.00	0.00	0.0%	0.00	0.00	0.00	0.0%	0.00	0.00	0.00	0.0%
9997 · Refund-Excess Reserves-NonAg	0.00	0.00	0.00	0.0%	0.00	0.00	0.00	0.0%	0.00	0.00	0.00	0.0%
9998 · Refund-Recharge Debt-Approp.	0.00	0.00	0.00	0.0%	57,732.00	0.00	57,732.00	100.0%	57,732.00	0.00	57,732.00	100.0%
9999 · To/(From) Reserves	0.00	0.00	0.00	0.0%	0.00	0.00	0.00	0.0%	0.00	0.00	0.00	0.0%
Total Other Expense	131,000.00	0.00	131,000.00	100.0%	676,841.70	0.00	676,841.70	100.0%	984,732.00	0.00	984,732.00	100.0%
Net Other Income	-131,000.00	0.00	-131,000.00	100.0%	257,346.63	0.00	257,346.63	100.0%	-46,492.67	0.00	-46,492.67	100.0%
Net Income	-665,482.10	-568,144.00	-97,338.10	117.13%	-1,107,789.01	-4,193,088.07	3,085,299.06	26.42%	-4,457,391.03	-4,728,140.07	270,749.04	94.27%
						×						

Note: Please see the staff report (Financial Report-B5) for additional detailed information on the account categories.

CHINO BASIN WATERMASTER I. CONSENT CALENDAR C. APPLICATION FOR RECHARGE – FONTANA WATER COMPANY (MAR)



CHINO BASIN WATERMASTER

9641 San Bernardino Road, Rancho Cucamonga, Ca 91730 Tel: 909.484.3888 Fax: 909.484.3890 www.cbwm.org

PETER KAVOUNAS, P.E. General Manager

STAFF REPORT

DATE:

July 18, 2019

TO:

Advisory Committee

SUBJECT:

Application for Recharge - Fontana Water Company (MAR) (Consent Calendar Item I.C.)

SUMMARY

<u>Issue</u>: On June 5, 2019, Fontana Water Company submitted an Application for Recharge for up to 100 acre-feet to be recharged to a pilot project located at a vineyard south of Beech Avenue and east of Cherry Avenue in the City of Fontana.

<u>Recommendation:</u> Recommend to the Watermaster Board to approve Fontana Water Company's Application for Recharge and direct Watermaster staff to account for this supplemental water recharged in Fontana Water Company's existing Local Supplemental Storage account.

Financial Impact: None

Future Consideration

Advisory Committee – July 18, 2019: Recommend to the Watermaster Board to approve. Watermaster Board – July 25, 2019: Approval [Within WM Duties and Powers]

ACTIONS:

Agricultural Pool – June 12, 2019: Unanimously recommended Advisory Committee to recommend to the Watermaster Board to approve.

Appropriative Pool – June 13, 2019: Unanimously recommended Advisory Committee to recommend to the Watermaster Board to approve subject to changes which they deem appropriate.

Non-Agricultural Pool – June 13, 2019: Unanimously recommended Advisory Committee to recommend to the Watermaster Board to approve.

Advisory Committee - July 18, 2019:

Watermaster Board - July 25, 2019:

Watermaster's function is to administer and enforce provisions of the Judgment and subsequent orders of the Court, and to develop and implement an Optimum Basin Management Program

BACKGROUND

The Court approved the Peace Agreement, the OBMP Implementation Plan and the goals and objectives identified in the OBMP Phase I Report on July 13, 2000, and ordered Watermaster to proceed in a manner consistent with the Peace Agreement. Under the Peace Agreement, Watermaster approval is required for Applications to store, recapture, recharge or transfer water, as well as for Applications for credits or reimbursements and storage and recovery programs.

Where there is no Material Physical Injury (MPI), Watermaster must approve the application. Where the request for Watermaster approval is submitted by a Party to the Judgment, there is a rebuttable presumption that most of the proposed activities do not result in MPI to a Party to the Judgment or the Basin (Storage and Recovery Programs do not have this presumption).

DISCUSSION

On June 5, 2019, Fontana Water Company (FWC) submitted an Application for Recharge for up to 100 acre-feet. The Application states that the method of recharge is surface spreading into a vineyard located along the south side of Beech Avenue and east of Cherry Avenue in the City of Fontana (Attachment 1). The Application identifies the source of water to be treated Lytle Creek Surface Water. Attached to the Application is a Certificate of Analysis for the water quality (Attachment 2). This recharge event is part of a pilot test to explore the feasibility of supplemental recharge taking place in an agricultural setting.

The pilot test will take place at a property owned by the Intex Corporation, currently being utilized to dry farm grapes used for wine production. The land owner has indicated support for this pilot project. The Inland Empire Utilities Agency has drafted preliminary earthwork plans to the property to enhance water capture. The concept for the pilot test was presented at the Recharge Investigation and Projects Committee on October 18, 2018 and received support to move forward. At the suggestion of a committee member, staff reached out to UC Riverside and Cal Poly Pomona to see if there were any academic interests that may align with the project. At this time, neither institution has expressed interest in the project.

FWC intends to recharge the water into the pilot test area to offset over-production during fiscal years 2019/20 and 2020/21. The amount recharged will be subject to evaporative losses. The net recharged amount, consistent with that of other Parties that have submitted Applications for Recharge and have Local Storage Agreements, will be placed in its Local Supplemental Storage account and will be tracked by Watermaster Staff. Per the Peace II Agreement, storage losses will be applied to all water placed into a Local Supplemental Storage Account in a manner consistent with all other water held in storage. The total volume held in local storage accounts is pending a future determination, and the recommendation as written is intended to be consistent with prior recharge and storage application recommendations.

Should the water not be used in the fiscal year for over-production, the water will be placed into storage. An Application to Recapture Water in Storage will need to be submitted, prior to recapture. If the method and location of recapture from storage is to exchange with other groundwater producers in the Basin, when such an exchange is proposed, Fontana Water Company and the other Party will need to submit appropriate water transfer forms, which include the recapture plan.

Wildermuth Environmental, Inc. (WEI) performed a MPI analysis of the Application for Recharge. WEI prepared a letter, dated June 7, 2019, which states that there will be no MPI due to FWC's proposed recharge as described in the June 5, 2019 recharge application (Attachment 3).

There is no financial impact to Watermaster associated with the approval of FWC's Recharge Application.

On June 12, 2019 the Agricultural Pool unanimously recommended Advisory Committee approval. On June 13, 2019 the Appropriative and Non-Agricultural Pool unanimously recommended Advisory Committee approval.

ATTACHMENTS

- Fontana Water Company Recharge Application (MAR) Dated June 5, 2019
- Weck Laboratories, Inc Certificate of Analysis, Title 22 Monitoring Report June 7, 2019 letter from WEI to Watermaster: "Analysis of Material Physical Injury for the Fontana Water Company (FWC) Recharge Application, as submitted to the Chino Basin Watermaster on June 5, 2019 (hereafter June 5, 2019 recharge application for the vineyard pilot)"

THIS PAGE

HAS
INTENTIONALLY
BEEN LEFT
BLANK
FOR PAGINATION



FONTANA WATER COMPANY

A DIVISION OF SAN GABRIEL VALLEY WATER COMPANY

15966 ARROW ROUTE • P.O. BOX 987, FONTANA, CALIFORNIA 92334 • (909) 822-2201

June 5, 2019

Mr. Peter Kavounas General Manager Chino Basin Watermaster 9641 San Bernardino Road Rancho Cucamonga, California 91730

Subject: Fiscal Year 2019/2020 Recharge Application - Fontana Water Company

Dear Mr. Kavounas:

Enclosed herewith is Fontana Water Company's Application for Recharge dated June 5, 2019.

In order to provide Fontana Water Company with the most flexibility to utilize its water supply assets and provide support for a collaborative project with IEUA, Watermaster and Intex Corporation, we submit the attached application to Watermaster to recharge supplemental water delivered into the Chino Basin. The quantity of water recharged by Fontana Water Company may include up to 100 acre feet. This application to recharge water into the Vineyard located South of Beech Avenue and East of Cherry Avenue is intended to serve as a pilot test and will offset a portion of Fontana Water Company's over-production during the 2019-2020 fiscal year.

The supplemental water that Fontana Water Company is requesting to be recharged is currently treated at Fontana Water Company's Sandhill Treatment Plant. The water will be delivered through the company's distribution system to the proposed recharge area. The supplemental water is treated to potable standards and is not anticipated to pose any adverse impacts to existing water quality. Prior to recharging any water into the proposed recharge area, land owner and Watermaster shall agree to indemnify, hold harmless and defend Fontana Water Company and its employees from and against any claim, cause of action or any liability, loss, damage or expense arising from water delivered to the proposed recharge area for this pilot test and any future recharge events.

Please acknowledge receipt of this letter and enclosure by signing the enclosed copy. If you have any question or need additional information please contact me at (909) 201-7338.

Very truly yours,

Cristopher I. Fealy, P.E. Water Resources Manager

CIF:bf
Enclosure
ACKNOWLEDGEMENT
Receipt of this letter and enclosure is hereby acknowledged.
CHINO BASIN WATERMASTER
By:

Title:

Date:



FONTANA WATER COMPANY

A DIVISION OF SAN GABRIEL VALLEY WATER COMPANY

15966 ARROW ROUTE • P.O. BOX 987, FONTANA, CALIFORNIA 92334 • (909) 822-2201

June 5, 2019

Mr. Peter Kavounas General Manager Chino Basin Watermaster 9641 San Bernardino Road Rancho Cucamonga, California 91730

Subject: Fiscal Year 2019/2020 Recharge Application - Fontana Water Company

Dear Mr. Kavounas:

Enclosed herewith is Fontana Water Company's Application for Recharge dated June 5, 2019.

In order to provide Fontana Water Company with the most flexibility to utilize its water supply assets and provide support for a collaborative project with IEUA, Watermaster and Intex Corporation, we submit the attached application to Watermaster to recharge supplemental water delivered into the Chino Basin. The quantity of water recharged by Fontana Water Company may include up to 100 acre feet. This application to recharge water into the Vineyard located South of Beech Avenue and East of Cherry Avenue is intended to serve as a pilot test and will offset a portion of Fontana Water Company's over-production during the 2019-2020 fiscal year.

The supplemental water that Fontana Water Company is requesting to be recharged is currently treated at Fontana Water Company's Sandhill Treatment Plant. The water will be delivered through the company's distribution system to the proposed recharge area. The supplemental water is treated to potable standards and is not anticipated to pose any adverse impacts to existing water quality. Prior to recharging any water into the proposed recharge area, land owner and Watermaster shall agree to indemnify, hold harmless and defend Fontana Water Company and its employees from and against any claim, cause of action or any liability, loss, damage or expense arising from water delivered to the proposed recharge area for this pilot test and any future recharge events.

Please acknowledge receipt of this letter and enclosure by signing the enclosed copy. If you have any question or need additional information please contact me at (909) 201-7338.

Cristopher I. Fealy, P.E. Water Resources Manager

CIF:bf
Enclosure
ACKNOWLEDGEMENT
Receipt of this letter and enclosure is hereby acknowledged.

CHINO BASIN WATERMASTER

By: ______
Title: _____
Date:

Form 2a - Application for Supplemental Water Recharge

Applicant Information	Applicant Information and Recharge Request										
Person	Fontana Water Company (FWC)	Date Requested	6/5/2019								
Contact (individual)	Cris Fealy	Date Approved									
Street Address	15966 Arrow Route	Proposed Period of Time Covered by	09/2019 to 09/2020								
City	Fontana Water Comapny	Recharge Application (mm/yyyy to									
State	CA	mm/yyyy)									
Zip Code	92335	Requested Total Amount of Recharge	up to 100								
Telephone	909-822-2201	Over the Application Period (AF)									
Fax	909-823-5046	Approved Total Amount of Recharge									
Email	cifealy@fontanawater.com	Over the Application Period (AF)									

Sou	ırc	e(s) of Supply (check box and provide supporting information)	
()	State Water Project	
()	Colorade River Aqueduct	
(,	()		eated Lytle Creek Water from Sandhill Treatment Plant (14)
()	Recycled Water (identify source and attach source water quality characterization including TDS and TN; use as many sheets as necessary)	
()	Other (identify source and attach source water quality characterization including TDS and TN; use as many sheets as necessary)	

	as necessary)	
Meth	od of Recharge (check box and provide supporting information)	
(✓)	Surface Spreading	
	Recharge Basin Name(s)	Vineyard Pilot - S/Beech Ave & E/Cherry Ave
	Expected Period of Recharge (mm/dd to mm/dd)	Varies
	Depth to Water in Recharge Area (ft-bgs)	Unknown
	Water Quality in Recharge Area (attach characterization)	Treated to Potable Standards.
()	Injection	
	Well Names and Locations (attach well completion report if not on file with the Watermaster)	
	Expected Period of Recharge (mm/dd to mm/dd)	
	Depth to Water in Recharge Area (ft-bgs)	
	Water Quality in Recharge Area (attach characterization)	
()	In-Lieu Exchange	
	Treatment Plant and Turnout	
	Share of Safe Yield (percent and AFY)	
	Carryover Right, if Applicable (AF)	
	Water in Storage (AF)	
	Pumping Capacity (mgd or AFM)	
	Expected Period of Recharge (mm/dd to mm/dd)	
	Depth to Water in Area Impacted by In-Lieu Recharge (ft-bgs)	
	Water Quality in Area Impacted by In-Lieu Recharge (attach characterization)	

Form 2a - Application for Supplemental Water Recharge

Material Physical Injury		
Is the applicant aware of any potential material physical injury to a Party to the Judgment of the Basin that may be caused by the action covered by the Application?	YES	NO
If yes what are the proposed mitigation measures, if any, that might reasonably be imposed not result in Material Physical Injury to a Party or the Basin (provide list of mitigation measu attach one to this application)		
BY: U/5/2019 Applicant Date		
To Be Completed by Watermaster		
Is the Person a Party to the Judgment that has:	2 th 2 (Tab)	
Previously contributed to the implementation of the OBMP?	YES	NO
Is in compliance with their continuing covenants under the Peace Agreement?	YES	NO
(If answer to previous question is NO)		
Paid or delivered to Watermaster "financial equivalent" consideration to offset the past performance prior to the OBMP implementation?	YES	NO
Promised continued future compliance with Watermaster Rules and Regulations?	YES	NO
Date of Approval from Appropriative Pool (mm/dd/yyyy)		
Date of Approval from Overlying Non-Ag Pool (mm/dd/yyyy)	*	
Date of Approval from Overlying Ag Pool (mm/dd/yyyy)		
Hearing Date (if any) (mm/dd/yyyy)		
Date of Approval by Advisory Committee (mm/dd/yyyy)		
Date of Approval from Board (mm/dd/yyyy)		
Recharge Agreement Number		



Certificate of Analysis

FINAL REPORT

Work Orders: 9A02106

Report Date:

2/01/2019

Received Date:

1/2/2019

Turnaround Time:

Normal

Phones:

(909) 201-7331

Fax:

(626) 582-1571

P.O. #:

Billing Code:

Attn: John Catone

Client: San Gabriel Valley Water Company - Fontana

P. O. Box 6010 El Monte, CA 91734

Project: Sandhill Treated Title 22 Monitoring

Dear John Catone:

Enclosed are the results of analyses for samples received 1/2/2019 with the Chain-of-Custody document. The samples were received in good condition, at 2.5 °C and on ice. All analysis met the method criteria except as noted in the case narrative or in the report with data qualifiers.



Sample Results

Sample:	3076- Sandhill Treated 361004	41-076				Sample	ed: 01/02/19 10:00 by E	ric Tarango
	9A02106-01 (Water)							
Analyte			Result MDL	MRL	Units	Dil	Analyzed	Qualifier
Method: _Va	rious	Batch ID: [CALC]	Instr: [CALC]	Prepared: (01/09/19 13:54		Analyst: jan	
Total Anio	ins		4.8	0.070	meq/l	1	01/09/19 13:15	
Total Catio	ons		4.6	0.038	meq/l	1	01/11/19 15:24	
Total hard	ness as CaCO3		105	0,662	mg/l	1	01/11/19 15:24	
Method: AW	/WA	Batch ID: W9A1679	Instr: _ANALYST	Prepared: (01/30/19 12:31		Analyst: jea	
Aggressiv	ve Index		11.6		N/A	1	01/30/19 12:51	
Method: EPA	A 140.1	Batch ID: W9A0094	Instr: WB05	Prepared: (01/02/19 18:36		Analyst: sar	
Threshold	l Odor Number		1.0	1.0	T.O.N.	1	01/02/19 19:48	
Method: EPA	A 1613B	Batch ID: W9A0200	Instr: GCMS15	Prepared: (01/04/19 09:40		Analyst: EFC	
2,3,7,8-TC	CDD (Dioxin)		ND	5.00	pg/l	1	01/18/19 17:05	
Method: EPA	A 180.1	Batch ID: W9A0162	Instr: TURB01	Prepared: (01/03/19 13:47		Analyst: anb	
Turbidity			ND	0.10	NTU	1	01/03/19 14:31	
Method: EPA	A 200.7	Batch ID: W9A0504	Instr: ICP03	Prepared: (01/09/19 13:54		Analyst: mtt	
Boron, To	tal		97	10	ug/l	1	01/11/19 15:24	
Calcium,	Total		22.6	0.100	mg/l	1	01/11/19 15:24	
Iron, Total			ND	10	ug/l	1	01/11/19 15:24	
Magnesiu	m, Total		11.8	0.100	mg/l	1	01/11/19 15:24	
Potassiun	n, Total		3.4	0.10	mg/l	1	01/11/19 15:24	
Sodium, T	otal		56	0.50	mg/l	1	01/11/19 15:24	
Method: EPA	200.8	Batch ID: W9A0129	Instr: ICPMS05	Prepared: (01/03/19 10:02		Analyst: jea	
Aluminum	, Total		28	5.0	ug/l	1	01/16/19 13:46	
Antimony,	Total		ND	0,50	ug/l	1	01/16/19 13:46	
9A02106								Page 1 of 8



FINAL REPORT



Sample Results

(Continued)

Sample: 3076- Sandhill Treated 3610 9A02106-01 (Water)	0041-076				Sample	ed: 01/02/19 10:00 by ((Eric Tarange Continued
Analyte		Result MDL	MRL U	nits	Dil	Analyzed	Qualifie
Method: EPA 200.8 (Continued) Arsenic, Total	Batch ID: W9A0129	Instr: ICPMS05 0.84	Prepared: 01/03/1	19 10:02 1 g/l	1	Analyst: jea 01/07/19 17:03	
Barium, Total		27	0.50 u	g/l	1	01/16/19 13:46	
Beryllium, Total		ND	0.10 u	ıg/l	1	01/16/19 13:46	
Cadmium, Total		ND	0.10	ıg/l	1	01/16/19 13:46	
Chromium, Total		ND	0.20 u	ıg/l	1	01/07/19 17:03	
Copper, Total		0.94	0.50 u	ıg/l	1	01/16/19 13:46	
Lead, Total		ND	0.20 u	ıg/l	1	01/16/19 13:46	
Manganese, Total		ND	0.20 u	ıg/i	1	01/16/19 13:46	
Nickel, Total		0.87	0.80	ıg/l	1	01/16/19 13:46	
Selenium, Total		0.40	0.40 u	ıg/l	1	01/07/19 17:03	
Silver, Total		ND	0.20 u	ıg/l	1	01/16/19 13:46	
Thallium, Total		ND	0.20 L	ıg/l	1	01/16/19 13:46	
Zinc, Total		ND		ıg/l	1	01/16/19 13:46	
	D-4-1-1D-14040154	Instr: HG03	Prepared: 01/03/	10 12:56		Analusti aza	
Method: EPA 245.1 Mercury, Total	Batch ID: W9A0154	ND		19 12:56 1g/l	1	Analyst: gza 01/09/19 11:56	
Method: EPA 300.0	Batch ID: W9A0187	Instr: LC12	Prepared: 01/04/	19 08:02		Analyst: jan	
Chloride, Total		94	0.50 n	ng/l	1	01/04/19 11:00	
Fluoride, Total		ND	0.10 n	ng/l	1	01/04/19 11:00	
Sulfate as SO4		26	0.50 n	ng/l	1	01/04/19 11:00	
Method: EPA 314.0 Perchlorate	Batch ID: W9A0113	Instr: LC08_Chan ND 0,95	Prepared: 01/03/	19 08:44 ıg/l	1	Analyst: jan 01/04/19 10:12	
Method: EPA 335.4	Batch ID: W9A0143	Instr: AA01	Prepared: 01/03/	19 10:54		Analyst: HET	
Cyanide, Total	24401121113110113	ND		ıg/l	1	01/07/19 12:13	
Method: EPA 353.2 Nitrate as N	Batch ID: W9A0081	Instr: AA01 0.27	Prepared: 01/02/ 0.20 n	19 16:54 ng/l	1	Analyst: het 01/03/19 17:03	
Nitrite as N		ND	100	ıg/l	1	01/03/19 17:03	
NO2+NO3 as N		270	200 ι	ıg/l	1	01/03/19 17:03	
Method: EPA 504.1	Batch ID: W9A0193	Instr: GC03	Prepared: 01/04/	19 10:15		Analyst: ars	
1,2-Dibromo-3-chloropropane	Batti IB. WSA0133	ND	-	ıg/l	1	01/04/19 18:43	
1,2-Dibromoethane (EDB)		ND	0.020	ıg/l	1	01/04/19 18:43	
Method: EPA 508	Batch ID: W9A0195	Instr: GC07	Prepared: 01/04/	19 09:03		Analyst: adm	
4,4'-DDD	Bateli ib. WSA0133	ND	•	ıg/l	1	01/15/19 01:14	
4,4'-DDE		ND	0.010	ıg/l	1	01/15/19 01:14	
4.4'-DDT		ND	0.010 ι	ıg/l	1	01/15/19 01:14	
Aldrin		ND	0.010 L	ıg/l	1	01/15/19 01:14	
alpha-BHC		ND	0.010	ıg/l	1	01/15/19 01:14	
Aroclor 1016		ND		ıg/l	1	01/15/19 01:14	
Aroclor 1221		ND		ıg/l	1	01/15/19 01:14	
Aroclor 1232		ND		ıg/l	1	01/15/19 01:14	
Aroclor 1242		ND		ıg/l	1	01/15/19 01:14	
02106							Page 3



FINAL REPORT



9A02106

Sample Results

(Continued)

Page 3 of 8

Canala 2076 Canadail Treated 2610041	076					Sample	ed: 01/02/19 10:00 by E	ric Tarango
Sample: 3076- Sandhill Treated 3610041-	076					Sample		ontinued)
9A02106-01 (Water)		Result	MDL	MRL	Units	Dil	Analyzed	Qualifier
Analyte Method: EPA 508 (Continued)	Batch ID: W9A0195	Instr: GC07	WIDL		1/04/19 09:03	211	Analyst: adm	quaimen
Aroclor 1248	Butch ID. WON0193	ND		0,10	ug/l	1	01/15/19 01:14	
Aroclor 1254		ND		0.10	ug/l	1	01/15/19 01:14	
Aroclor 1260		ND		0.10	ug/l	1	01/15/19 01:14	
beta-BHC		ND		0.010	ug/l	1	01/15/19 01:14	
Chlordane (tech)		ND		0.10	ug/l	1	01/15/19 01:14	
Chlorothalonil		ND		0,050	ug/l	1	01/15/19 01:14	
delta-BHC		ND		0.010	ug/l	1	01/15/19 01:14	
Dieldrin		ND		0.010	ug/l	1	01/15/19 01:14	
Endosulfan I		ND		0.010	ug/l	1	01/15/19 01:14	
Endosulfan II		ND		0.010	ug/l	1	01/15/19 01:14	
Endosulfan sulfate		ND		0.010	ug/l	1	01/15/19 01:14	
Endrin		ND		0.010	ug/l	1	01/15/19 01:14	
Endrin aldehyde		ND		0.010	ug/l	1	01/15/19 01:14	
gamma-BHC (Lindane)		ND		0.010	ug/l	1	01/15/19 01:14	
Heptachlor		ND		0.010	ug/l	1	01/15/19 01:14	
Heptachlor epoxide		ND		0.010	ug/l	1	01/15/19 01:14	
Hexachlorobenzene		ND		0.050	ug/l	1	01/15/19 01:14	
Hexachlorocyclopentadiene		ND		0.050	ug/l	1	01/15/19 01:14	
Methoxychlor		ND		0.010	ug/l	1	01/15/19 01:14	
PCBs, Total		ND		0,50	ug/l	1	01/15/19 01:14	
Propachlor		ND		0.050	ug/l	1	01/15/19 01:14	
Toxaphene		ND		1.0	ug/l	1	01/15/19 01:14	
Trifluralin		ND		0.010	ug/l	1	01/15/19 01:14	
Surrogate(s)								
Decachlorobiphenyl		98%		70-130	Conc: 0.0	977	01/15/19 01:14	
Tetrachloro-meta-xylene		95%		70-130	Conc: 0.0	952	01/15/19 01:14	
Method: EPA 515.3	Batch ID: W9A0266	Instr: GC08		Prepared: 0	1/07/19 09:43		Analyst: ars	
2,4,5-T	Butch ID. WSA0200	ND		0.20	ug/l	1	01/15/19 22:26	
2,4,5-TP (Silvex)		ND		0.20	ug/l	1	01/15/19 22:26	
2,4-D		ND		0.40	ug/l	1	01/15/19 22:26	
2,4-DB		ND		2.0	ug/l	1	01/15/19 22:26	
3,5-Dichlorobenzoic acid		ND		1.0	ug/l	1	01/15/19 22:26	
Acifluorfen		ND		0.40	ug/l	1	01/15/19 22:26	
Bentazon		ND		2.0	ug/l	1	01/15/19 22:26	
Dalapon		ND		0.40	ug/l	1	01/15/19 22:26	
DCPA		ND		0.10	ug/l	1	01/15/19 22:26	
Dicamba		ND		0.60	ug/l	1	01/15/19 22:26	
Dichloroprop		ND		0.30	ug/l	1	01/15/19 22:26	
Dinoseb		ND		0.40	ug/l	1	01/15/19 22:26	
Pentachlorophenol		ND		0,20	ug/l	1	01/15/19 22:26	
The second control of the second sec								



FINAL REPORT



Sample Results

(Continued)

Sample: 3076- Sandhill Treated 361	10041-076					Sample	ed: 01/02/19 10:00 by E	ric Tarango
9A02106-01 (Water)							(C	ontinued)
Analyte		Result	MDL	MRL	Units	Dil	Analyzed	Qualifier
Method: EPA 515.3 (Continued)	Batch ID: W9A0266	Instr: GC08		-	01/07/19 09:43		Analyst: ars	
Picloram		ND		0.60	ug/l	1	01/15/19 22:26	
Surrogate(s) 2,4-DCAA		113%		70-130	Conc: 1	11.3	01/15/19 22:26	
Method; EPA 524.2	Batch ID: W9A0597	Instr: GCMS14		Prepared: 0	01/10/19 12:00		Analyst: enf	
1,1,1,2-Tetrachloroethane		ND	0,10	0.50	ug/l	1	01/10/19 23:19	
1,1,1-Trichloroethane		ND	0.11	0,50	ug/l	1	01/10/19 23:19	
1,1,2,2-Tetrachloroethane		ND	0.20	0.50	ug/l	1	01/10/19 23:19	
1,1,2-Trichloroethane		ND	0.19	0.50	ug/l	1	01/10/19 23:19	
1,1-Dichloroethane		ND	0.12	0.50	ug/l	1	01/10/19 23:19	
1,1-Dichloroethene		ND	0.16	0.50	ug/l	1	01/10/19 23:19	
1,1-Dichloropropene		ND	0.14	0.50	ug/l	1	01/10/19 23:19	
1,2,3-Trichlorobenzene		ND	0.19	0.50	ug/l	1	01/10/19 23:19	
1,2,4-Trichlorobenzene		ND	0.17	0.50	ug/l	1	01/10/19 23:19	
1,2,4-Trimethylbenzene		ND	0.20	0.50	ug/l	1	01/10/19 23:19	
1,2-Dichloroethane		ND	0.12	0.50	ug/l	1	01/10/19 23:19	
1,2-Dichloropropane		ND	0.13	0.50	ug/l	1	01/10/19 23:19	
1,3,5-Trimethylbenzene		ND	0.17	0.50	ug/l	1	01/10/19 23:19	
1,3-Dichloropropane		ND	0.11	0.50	ug/l	1	01/10/19 23:19	
1,3-Dichloropropene, Total		ND	0.15	0.50	ug/l	1	01/10/19 23:19	
2,2-Dichloropropane		ND	0.17	0.50	ug/l	1	01/10/19 23:19	
2-Butanone		ND	0.72	5.0	ug/l	1	01/10/19 23:19	
2-Chloroethyl vinyl ether		ND	0.61	1.0	ug/l	1	01/10/19 23:19	
2-Chlorotoluene		ND	0.15	0.50	ug/l	1	01/10/19 23:19	
2-Hexanone		ND	1.2	5.0	ug/l	1	01/10/19 23:19	
4-Chlorotoluene		ND	0.15	0.50	ug/l	1	01/10/19 23:19	
4-Methyl-2-pentanone		ND	0.56	5,0	ug/l	1	01/10/19 23:19	
Benzene		ND	0.15	0.50	ug/l	1	01/10/19 23:19	
Bromobenzene		ND	0.15	0.50	ug/l	1	01/10/19 23:19	
Bromochloromethane		ND	0.15	0,50	ug/l	1	01/10/19 23:19	
Bromodichloromethane		8.4	0.090	0.50	ug/l	1	01/10/19 23:19	
Bromoform		7.0	0.19	0.50	ug/l	1	01/10/19 23:19	
Bromomethane		ND	0.49	0.50	ug/l	1	01/10/19 23:19	
Carbon tetrachloride		0.32	0.12	0.50	ug/l	1	01/10/19 23:19	
Chlorobenzene		ND	0.15	0.50	ug/l	1	01/10/19 23:19	
Chloroethane		ND	0.17	0.50	ug/l	1	01/10/19 23:19	
Chloroform		3.1	0.12	0.50	ug/l	1	01/10/19 23:19	
Chloromethane		ND	0.11	0.50	ug/l	1	01/10/19 23:19	
cis-1,2-Dichloroethene		ND	0,11	0.50	ug/l	1	01/10/19 23:19	
cis-1,3-Dichloropropene		ND	0.11	0.50	ug/l	1	01/10/19 23:19	
Dibromochloromethane		14	0.20	0.50	ug/l	1	01/10/19 23:19	

9A02106

Page 4 of 8



FINAL REPORT



(Continued)

Sample: 3076- Sandhill Treated 361004 9A02106-01 (Water)	41-076					Sample	ed: 01/02/19 10:00 by E C)	ric Tarango ontinued)
Analyte		Result	MDL	MRL	Units	Dil	Analyzed	Qualifier
Method: EPA 524.2 (Continued)	Batch ID: W9A0597	Instr: GCMS14		Prepared: 0	1/10/19 12:00		Analyst: enf	
Dibromomethane		ND	0.20	0.50	ug/l	1	01/10/19 23:19	,
Dichlorodifluoromethane (Freon 12)		ND	0.12	0.50	ug/l	1	01/10/19 23:19	
Di-isopropyl ether		ND	0.80	2.0	ug/l	1	01/10/19 23:19	
Ethyl tert-butyl ether		ND	0.40	2.0	ug/l	1	01/10/19 23:19	
Ethylbenzene		ND	0.21	0.50	ug/l	1	01/10/19 23:19	
Freon 113		ND	0.27	5.0	ug/l	1	01/10/19 23:19	
Hexachlorobutadiene		ND	0.40	0.50	ug/l	1	01/10/19 23:19	
Isopropylbenzene		ND	0.18	0.50	ug/l	1	01/10/19 23:19	
m,p-Xylene		ND	0.33	0.50	ug/l	1	01/10/19 23:19	
m-Dichlorobenzene		ND	0.14	0.50	ug/l	1	01/10/19 23:19	
Methyl tert-butyl ether (MTBE)		ND	0.19	2.0	ug/l	1	01/10/19 23:19	
Methylene chloride		ND	0.14	0.50	ug/l	1	01/10/19 23:19	
Naphthalene		ND	0.42	0.50	ug/l	1	01/10/19 23:19	
n-Butylbenzene		ND	0.29	0.50	ug/l	1	01/10/19 23:19	
n-Propylbenzene		ND	0.18	0.50	ug/l	1	01/10/19 23:19	
o-Dichlorobenzene		ND	0.19	0.50	ug/l	1	01/10/19 23:19	
o-Xylene		ND	0.20	0.50	ug/l	1	01/10/19 23:19	
p-Dichlorobenzene		ND	0.18	0.50	ug/l	1	01/10/19 23:19	
p-Isopropyltoluene		ND	0.25	0.50	ug/l	1	01/10/19 23:19	
sec-Butylbenzene		ND	0.24	0.50	ug/l	1	01/10/19 23:19	
Styrene		ND	0.19	0.50	ug/l	1	01/10/19 23:19	
Tert-amyl methyl ether		ND	0.59	2.0	ug/l	1	01/10/19 23:19	
tert-Butylbenzene		ND	0.18	0.50	ug/l	1	01/10/19 23:19	
Tetrachloroethene		ND	0.18	0.50	ug/l	1	01/10/19 23:19	
THMs, Total		32	0,60	2.0	ug/l	1	01/10/19 23:19	
Toluene		ND	0.14	0.50	ug/l	1	01/10/19 23:19	
trans-1,2-Dichloroethene		ND	0.11	0.50	ug/l	1	01/10/19 23:19	
trans-1,3-Dichloropropene		ND	0,15	0.50	ug/l	1	01/10/19 23:19	
Trichloroethene		ND	0,18	0.50	ug/l	1	01/10/19 23:19	
Trichlorofluoromethane		ND	0.18	0.50	ug/l	1	01/10/19 23:19	
Vinyl chloride		ND	0.18	0.50	ug/l	1	01/10/19 23:19	
Xylenes, Total		ND	0.33	1.0	ug/l	1	01/10/19 23:19	
Surrogate(s)								
1,2-Dichlorobenzene-d4		101%		70-130	Conc: 1		01/10/19 23:19	
4-Bromofluorobenzene	•	93%		70-130	Conc: 9	.27	01/10/19 23:19	
Method: EPA 525.2	Batch ID: W9A0540	Instr: GCMS16			1/10/19 10:30	00	Analyst: rmr	
Alachlor		ND		0.10	ug/l	1	01/23/19 19:32	
Atrazine		ND		0.10	ug/l	1	01/23/19 19:32	
Benzo (a) pyrene		ND		0.10	ug/l	1	01/23/19 19:32	
Bis(2-ethylhexyl)adipate		ND		5,0	ug/l	1	01/23/19 19:32	
A02106								Page 5 of



FINAL REPORT



(Continued)

Sample: 3076- Sandhill Treated 3610041	-076				Sample	ed: 01/02/19 10:00 by E	
9A02106-01 (Water)							ontinued
Analyte		Result MDL	MRL	Units	Dil	Analyzed	Qualifie
Method: EPA 525.2 (Continued) Bis(2-ethylhexyl)phthalate	Batch ID: W9A0540	Instr: GCMS16 ND	Prepared: 01 3.0	l/10/19 10:30 ug/l	1	Analyst: rmr 01/23/19 19:32	
Bromacil		ND	0.50	ug/l	1	01/23/19 19:32	
Butachlor		ND	0.10		1	01/23/19 19:32	
Captan		ND	1.0	ug/l	1	01/23/19 19:32	
Chlorpropham		ND	0.10	ug/l	1	01/23/19 19:32	
				ug/l			
Cyanazine		ND	0.10	ug/l	1	01/23/19 19:32	
Diazinon		ND	0.10	ug/l	1	01/23/19 19:32	
Dimethoate		ND	0.20	ug/l	1	01/23/19 19:32	
Diphenamid		ND	0.10	ug/l	1	01/23/19 19:32	
Disulfoton		ND	0.10	ug/l	1	01/23/19 19:32	
EPTC		ND	0.10	ug/l	1	01/23/19 19:32	
Metolachlor		ND	0.10	ug/l	1	01/23/19 19:32	
Metribuzin		ND	0.10	ug/l	1	01/23/19 19:32	
Molinate		ND .	0.10	ug/l	1	01/23/19 19:32	
Prometon		ND	0.10	ug/l	1	01/23/19 19:32	
Prometryn		ND	0.10	ug/l	1	01/23/19 19:32	
Simazine		ND	0.10	ug/l	1	01/23/19 19:32	
Terbacil		ND	2.0	ug/l	1	01/23/19 19:32	
Thiobencarb		ND	0.10	ug/l	1	01/23/19 19:32	
Trithion		ND	0.10	ug/l	1	01/23/19 19:32	
Surrogate(s) 1,3-Dimethyl-2-nitrobenzene		107%	70-130	Conc: 5.	34	01/23/19 19:32	
Perylene-d12		86%	50-120	Conc: 4.	32	01/23/19 19:32	
Triphenyl phosphate		95%	70-130	Conc: 4.	77	01/23/19 19:32	
Method: EPA 531.1 3-Hydroxycarbofuran	Batch ID: W9A0549	Instr: LC10 ND	Prepared: 01	/10/19 10:19 ug/l	1	Analyst: pjs 01/11/19 02:48	
Aldicarb		ND	2.0	ug/l	1	01/11/19 02:48	
Aldicarb sulfone		ND	2.0	ug/l	1	01/11/19 02:48	
Aldicarb sulfoxide		ND	2.0	ug/l	1	01/11/19 02:48	
Carbaryl		ND	2.0	ug/l	1	01/11/19 02:48	
Carbofuran		ND	2.0	ug/l	1	01/11/19 02:48	
Methiocarb		ND	2.0	ug/l	1	01/11/19 02:48	
Methomyl		ND	2.0	ug/l	1	01/11/19 02:48	
Oxamyl		ND	2.0	ug/l	1	01/11/19 02:48	
Propoxur (Baygon)		ND	2.0	ug/l	1	01/11/19 02:48	
					·		
Method: EPA 547 Glyphosate	Batch ID: W9A0476	Instr: LC10 ND	Prepared: 01 5.0	/09/19 10:49 ug/l	1	Analyst: pjs 01/09/19 20:02	
Method: EPA 548.1 Endothall	Batch ID: W9A0348	Instr: GCMS06 ND	Prepared: 01 45	/08/19 11:54 ug/l	1	Analyst: rmr 01/11/19 10:01	
Method: EPA 549.2	Batch ID: W9A0349	Instr: LC11	Prepared: 01	/09/19 08:56		Analyst: pjs	
02106							Page 6



FINAL REPORT



Sample Results

(Continued)

9A02106-01 (Water) Analyte	(Continued)
Method: EPA 549.2 (Continued) Batch ID: W9A0349 Instr: LC11 Prepared: 01/09/19 08:56 Analyst: pjs	
	d Qualmer
Diquat ND 4.0 ug/l 1 01/10/19 1	18:40
Method: SM 2120B Batch ID: W9A0158 Instr: _ANALYST Prepared: 01/03/19 13:34 Analyst: aem	
Color ND 3,0 Color Units 1 01/03/19 1	13:44
Method: SM 2320B Batch ID: W9A0327 Instr: PH01 Prepared: 01/07/19 18:41 Analyst: anb	
Alkalinity as CaCO3 83 2.0 mg/l 1 01/09/19 1	13:15
Bicarbonate Alkalinity as HCO3 94 2.0 mg/l 1 01/09/19 1	13:15
Carbonate Alkalinity as CaCO3 6,2 2,0 mg/l 1 01/09/19	13:15
Hydroxide Alkalinity as CaCO3 ND 2.0 mg/l 1 01/09/19	13:15
Method: SM 2330B Batch ID: W9A1565 Instr: _ANALYST Prepared: 01/29/19 09:18 Analyst: rrl	
Langelier Index @ 60 C 0.255 -10.0 N/A 1 01/29/19 1	10:17
Langelier Index @ Source Temp -0.337 -10.0 N/A 1 01/29/19 1	10:17
Method: SM 2510B Batch ID: W9A0209 Instr: PH01 Prepared: 01/04/19 11:13 Analyst: anb	
Specific Conductance (EC) 430 2.0 umhos/cm 1 01/04/19	13:33
Method: SM 2540C Batch ID: W9A0131 Instr: OVEN01 Prepared: 01/03/19 10:08 Analyst: nll	
Total Dissolved Solids 320 10 mg/l 1 01/04/19 1	15:35
Method: SM 4500H+-B Batch ID: W9A0122 Instr: AA02 Prepared: 01/03/19 09:05 Analyst: anb	
pH 7.89 0.10 Units 1 01/03/19 1	10:25
Method: SM 5540C Batch ID: W9A0167 Instr: UVVIS04 Prepared: 01/03/19 14:36 Analyst: nll	
MBAS ND 0.050 mg/l 1 01/03/19 1	19:45
Method: SM 7110C Batch ID: W9A0276 Instr: RAD02 Prepared: 01/07/19 10:35 Analyst: sap	
Gross Alpha 1.00 pCi/L 1 01/08/19 1	10:38
Uncertainty: 0.121 MDA: 0.033	
Method: SRL 524M-TCP Batch ID: W9A0109 Instr: GCMS04 Prepared: 01/03/19 08:01 Analyst: enf	
1,2,3-Trichloropropane ND 0,0050 ug/l 1 01/03/19 2	21:43

9A02106



FINAL REPORT



WECK LABORATORIES, INC.

Notes and Definitions

ltem	Definition
•	The recommended holding time for this analysis is only 15 minutes. The sample was analyzed as soon as it was possible but it was received and analyzed past holding time.
MS-03	Multiple analyses indicate the percent recovery is out of acceptance limits due to a possible matrix effect,
MS-05	The spike recovery and/or RPD were outside acceptance limits for the MS and/or MSD due to possible matrix interference. The LCS and/or LCSD were within acceptance limits showing that the laboratory is in control and the data is acceptable.
QC-2	This QC sample was reanalyzed to complement samples that require re-analysis on different date. See analysis date.
Q-ME	Acceptable QC with marginal exceedance
ND	NOT DETECTED at or above the Method Reporting Limit (MRL). If Method Detection Limit (MDL) is reported, then ND means not detected at or above the MDL.
Dil	Dilution
dry	Sample results reported on a dry weight basis
RPD	Relative Percent Difference
% Rec	Percent Recovery
Source	Sample that was matrix spiked or duplicated.
MDL	Method Detection Limit
MRL	The minimum levels, concentrations, or quantities of a target variable (e.g., target analyte) that can be reported with a specified degree of confidence. The MRL is also known as Limit of Quantitation (LOQ) and Detection Limit for Reporting (DLR)
MDA	Minimum Detectable Activity
NR	Not Reportable
TIC	Tentatively Identified Compound (TIC) using mass spectrometry. The reported concentration is relative concentration based on the nearest internal

Any remaining sample(s) will be disposed of one month from the final report date unless other arrangements are made in advance.

An Absence of Total Coliform meets the drinking water standards as established by the California State Water Resources Control Board (SWRCB)

All results are expressed on wet weight basis unless otherwise specified.

standard. If the library search produces no matches at, or above 85%, the compound is reported as unknown.

All samples collected by Weck Laboratories have been sampled in accordance to laboratory SOP Number MIS 002.



Analyses Accreditation Summary

Analyte		CAS#	Not By NELAP	By ANAB
AWWA in Water Aggressive Index			✓	
SRL 524M-TCP in Water 1,2,3-Trichloropropane		96-18-4	✓	
Reviewed by:	Water Boards	1961 50 2014		ACIL STORY GUALTY SERVIT ANALY
Valerie Rejuso				

ELAP-CA #1132 • EPA-UCMR #CA00211 • Guam-EPA #17-008R • ISO 17025 #L2457.01 • LACSD #10143 • NELAP-CA #04229CA • NJ-DEP #CA015 • NV-DEP #NAC 445A • SCAQMD #93LA1006

This is a complete final report. The information in this report applies to the samples analyzed in accordance with the chain-of-custody document. Weck Laboratories certifies that the test results meet all requirements of TNI unless noted by qualifiers or written in the Case Narrative. This analytical report must be reproduced in its entirety.

9A02106

Project Manager

Page 8 of 8



June 7, 2019

Chino Basin Watermaster Attention: Mr. Peter Kavounas, General Manager 9641 San Bernardino Road Rancho Cucamonga, CA 91730

Subject: Analysis of Material Physical Injury for the Fontana Water Company (FWC) Recharge Application, as submitted to the Chino Basin Watermaster on June 5, 2019 (hereafter June 5, 2019 recharge application for the vineyard)

Dear Mr. Kavounas,

Pursuant to your direction, Wildermuth Environmental, Inc. (WEI) conducted a material physical injury (MPI) analysis of the FWC's June 5, 2019 recharge application for the vineyard. This MPI analysis has been done pursuant to the Watermaster Rules and Regulations and the Peace Agreement. Specifically, Article 10 of Watermaster Rules and Regulations (paragraph 10.10) requires that:

"[...] Watermaster prepare a written summary and analysis (which will include an analysis of the potential for material physical injury) of the Application and provide the Parties with a copy of the written summary and advanced notice of the date of Watermaster's scheduled consideration and possible action on any pending Applications."

Per the Peace Agreement (page 8), material physical injury is defined as:

"[...] material injury that is attributable to Recharge, Transfer, storage and recovery, management, movement or Production of water or implementation of the OBMP, including, but not limited to, degradation of water quality, liquefaction, land subsidence, increases in pump lift and adverse impacts associated with rising groundwater"

The MPI analysis presented herein is based on our professional experience and judgment in the Chino Basin, including the collection and analysis of monitoring data, past evaluation of Chino Basin storage programs, groundwater modeling of various groundwater management alternatives in the Chino Basin, and prior MPI analyses.

23692 Birtcher, Lake Forest California 92630

FWC's June 5, 2019 recharge application for the vineyard

The FWC proposes to recharge up to 100 acre-feet (af) of Lytle Creek water at a working vineyard located south of Beech Avenue and east of Cherry Avenue, east of the San Sevaine basins (the vineyard) during the period of September 2019 through September 2020. Figure 1 shows the location of the vineyard and surrounding wells with available groundwater level or water quality data. The recharge water would be treated to potable standards and diverted into the vineyard from the FWC distribution system. Note that FWC submitted, and Watermaster approved, a similar application in October 2018 to recharge up to 100 af of Lytle Creek water into the vineyard during the period of January 2019 through September 2019. As of June 6, 2019, FWC has not recharged any water in the Vulcan Basin as part of their July 2017 and 2018 recharge applications.

The scope of this analysis is to determine if the proposed recharge event of up to 100 af of Lytle Creek water by the FWC, as proposed in its June 5, 2019 recharge application for the vineyard, has the potential to cause MPI.

Groundwater Level Impacts (liquefaction, land subsidence, and increases in pump lift)

The proposed recharge event will produce a localized increase in groundwater levels in the vicinity of the vineyard where the recharge occurs, followed by a return to the groundwater levels that would occur had the water not been recharged. The current depth to groundwater beneath the vineyard is presently about 640 feet below ground surface (bgs); groundwater-level data at IEUA's San Sevaine 1-1 monitoring well, located southeast of the vineyard, suggests that there is perched groundwater near the vineyard with at a depth to groundwater of about 235 feet bgs. There will be no adverse liquefaction or land subsidence impacts from the groundwater level changes caused by the recharge and storage proposed by the FWC.

Balance of Recharge and Discharge in Every Area and Subarea

Per the June 5, 2019 recharge application for the vineyard, FWC intends to use the proposed recharge water to partially offset its overproduction in MZ3. The vineyard is located in MZ2. Figures 2-2c and 3-2d from the 2018 Recharge Master Plan Update¹ (WEI, 2018) show the estimated change in groundwater levels for the period 2000 through 2017 and the projected change in groundwater levels from 2017 through 2050, respectively. Review of these maps indicate that for the period 2000 through 2050, groundwater levels are projected to decline more in the northern part of MZ2 than the northern part of MZ3. The proposed recharge will contribute to improving the balance of recharge and discharge in MZ2.

http://www.cbwm.org/docs/engdocs/2018%20RMPU/20180914 2018 RMPU final.pdf

Total Dissolved Solids and Nitrate Concentration of the Recharge Water

The Regional Water Quality Control Plan (Basin Plan) for the Santa Ana River Watershed has total dissolved solids (TDS) and nitrate (expressed as nitrogen) concentration objectives in the Chino-North Groundwater Management Zone (GMZ) of 420 milligrams per liter (mg/L) and 5 mg/L, respectively. The proposed recharge event will occur in the Chino-North GMZ. Pursuant to the Basin Plan, Watermaster and the IEUA are required to manage recharge in spreading basins in the Chino Basin such that the five-year, volumeweighted average TDS and nitrate concentration of the recycled water, imported water, supplemental native water, and new stormwater recharged across all recharge basins will not exceed the Basin Plan objectives. We reviewed historical water quality data for Lytle Creek including recent data provided by the FWC in their June 5, 2019 recharge application for the vineyard. This characterization indicates that the TDS and nitrate concentrations of the water proposed to be recharged are generally less than 320 mg/L and 1 mg/L, respectively. The current ambient TDS and nitrate concentrations in the Chino-North GMZ are 360 mg/L and 10.3 mg/L, respectively, and therefore the proposed recharge event will not encroach on the current assimilative capacity or interfere with Watermaster and the IEUA's regulatory obligations. In fact, the proposed recharge event will be helpful in complying with Watermaster and the IEUA's maximum benefit commitment in the Basin Plan. There will be no adverse TDS or nitrate concentration impacts caused by the proposed recharge event.

Water Quality Impacts on Other Pumpers

The water quality of the proposed recharge water is comparable to State Water Project water, and the proposed recharge event will improve the general water quality in MZ2 and the Basin. The proposed recharge will not change the direction and/or speed of movement of known contaminant plumes. Water quality data in the surrounding wells were reviewed to determine if there were regulated agricultural chemicals that would be associated with vineyard operations as an indicator of what contaminants (e.g., 1,2-dibromo-3-chloropropane, a fumigant known to be used in vineyards prior to the 1980s) could be stored in the vadose zone and potentially leached out during the proposed recharge activity. No contaminants were found. There will be no adverse water quality impacts caused by the proposed recharge event based on the available water quality data.

Conclusion and Recommendations

There will be no MPI due to the FWC-proposed recharge event as described in their June 5, 2019 recharge application for the vineyard.

Please call us if you have any questions or concerns regarding this MPI analysis.

Very truly yours,

Wildermuth Environmental, Inc.

Carolina Sanchez, PE

Carolina Sanche

Principal Engineer

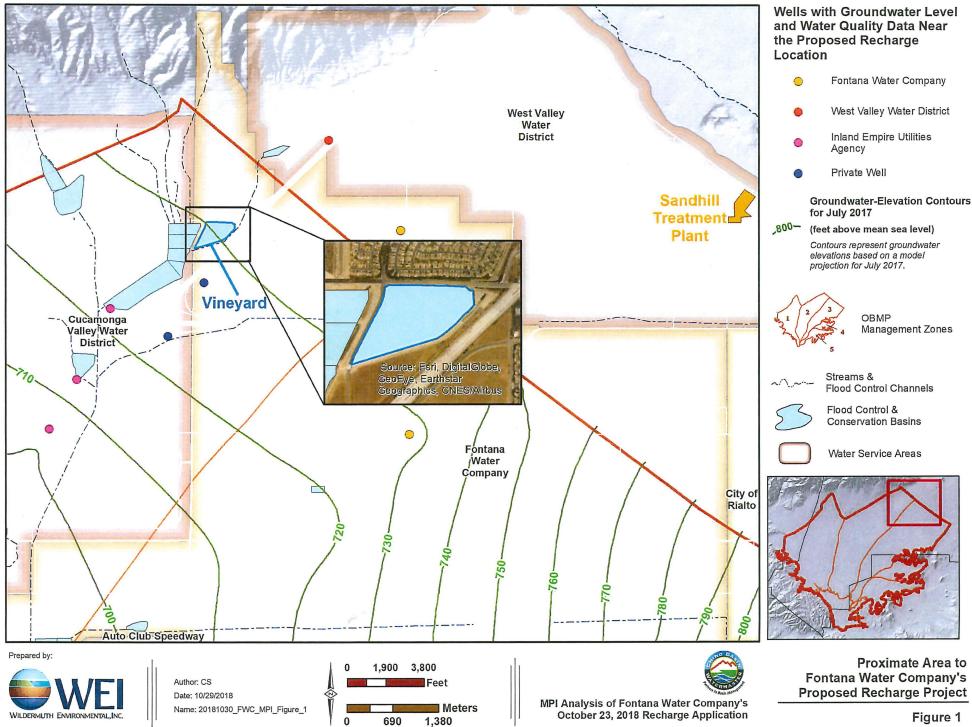


Figure 1

THIS PAGE

HAS
INTENTIONALLY
BEEN LEFT
BLANK
FOR PAGINATION

CHINO BASIN WATERMASTER
I. <u>CONSENT CALENDAR</u> D. APPLICATION FOR RECHARGE – FONTANA WATER COMPANY (VULCAN)



CHINO BASIN WATERMASTER

9641 San Bernardino Road, Rancho Cucamonga, Ca 91730 Tel: 909,484,3888 Fax: 909,484,3890 www.cbwm.org

PETER KAVOUNAS, P.E. General Manager

STAFF REPORT

DATE:

July 18, 2019

TO:

Advisory Committee

SUBJECT:

Application for Recharge - Fontana Water Company (Vulcan) (Consent Item I.D.)

SUMMARY

<u>Issue</u>: On June 5, 2019, Fontana Water Company submitted an Application for Recharge for up to 300.000 acre-feet to be recharged into the Vulcan Basin.

<u>Recommendation:</u> Recommend to the Watermaster Board to approve Fontana Water Company's Application for Recharge and direct Watermaster staff to account for this supplemental water recharged in Fontana Water Company's existing Local Supplemental Storage account.

Financial Impact: None

Future Consideration

Advisory Committee – July 18, 2019: Recommend to the Watermaster Board to approve. Watermaster Board – July 25, 2019: Approval [Within WM Duties and Powers]

ACTIONS:

Agricultural Pool – June 12, 2019: Unanimously recommended Advisory Committee to recommend to the Watermaster Board to approve.

Appropriative Pool – June 13, 2019: Unanimously recommended Advisory Committee to recommend to the Watermaster Board to approve subject to changes which they deem appropriate.

Non-Agricultural Pool – June 13, 2019: Unanimously recommended Advisory Committee to recommend to the Watermaster Board to approve.

Advisory Committee - July 18, 2019:

Watermaster Board - July 25, 2019:

Watermaster's function is to administer and enforce provisions of the Judgment and subsequent orders of the Court, and to develop and implement an Optimum Basin Management Program

BACKGROUND

The Court approved the Peace Agreement, the OBMP Implementation Plan and the goals and objectives identified in the OBMP Phase I Report on July 13, 2000 and ordered Watermaster to proceed in a manner consistent with the Peace Agreement. Under the Peace Agreement, Watermaster approval is required for Applications to store, recapture, recharge or transfer water, as well as for Applications for credits or reimbursements and storage and recovery programs.

Where there is no Material Physical Injury, Watermaster must approve the application. Where the request for Watermaster approval is submitted by a Party to the Judgment, there is a rebuttable presumption that most of the proposed activities do not result in Material Physical Injury to a Party to the Judgment or the Basin (Storage and Recovery Programs do not have this presumption).

DISCUSSION

On June 5, 2019, Fontana Water Company (FWC) submitted an Application for Recharge for up to 300 acre-feet, valid from September 1, 2019 and expiring September 1, 2020. The Application states that the method of recharge is percolation into the Vulcan basin (Attachment 1). The Application identifies the source of water to be treated Lytle Creek Surface Water, meaning, water from the Lytle creek water will be treated to potable standards at FWC's treatment plant and delivered through their distribution system. Attached to the Application is a Certificate of Analysis for the water quality (Attachment 2).

If approved, FWC intends to recharge the water in to the Vulcan Basin as a test project to monitor and determine percolation rates of an existing basin not currently being utilized to recharge supplemental water within the Chino Basin. This recharge, consistent with that of other Parties that have submitted Applications for Recharge and that have Local Storage Agreements, will be placed in its Local Supplemental Storage account and will be tracked by Watermaster. Per the Peace II Agreement, losses will be applied to all water placed into a Local Supplemental Storage Account in a manner consistent with all other water held in storage. The total volume held in local storage accounts is pending a future determination, and the recommendation as written is intended to be consistent with prior recharge and storage application recommendations.

FWC intends to use the captured water to offset its overproduction within the current fiscal year. The amount recharged will be subject to evaporative losses. Wildermuth Environmental, Inc. (WEI) performed a Material Physical Injury analysis of the Application for Recharge. WEI prepared a letter, dated July 7, 2019, which states that there will be no Material Physical Injury from the proposed Application for the recharge of treated Lytle Creek Surface Water (Attachment 3). The letter states that Watermaster should require the Fontana Water Company to keep the recharge confined to a previously established one-acre area within the Vulcan Basin. FWC will also need to monitor the amount of water discharged to the Vulcan Basin, as well as sample and analyze the water quality at the point of delivery to the Vulcan Basin. These data should be provided to Watermaster as they are required for Watermaster accounting, regulatory reporting, and other groundwater management purposes.

There is no financial impact to Watermaster associated with the approval of FWC's Recharge Application.

On June 12, 2019 the Agricultural Pool unanimously recommended Advisory Committee approval. On June 13, 2019 the Appropriative and Non-Agricultural Pool unanimously recommended Advisory Committee approval.

ATTACHMENTS

- 1. Fontana Water Company Recharge Application (Vulcan) Dated June 5, 2019
- 2. Weck Laboratories, Inc Certificate of Analysis, Title 22 Monitoring Report

Fontana Water Company Application for F	Recharge (Vulcan)
Page 3 of 3	

July 18, 2019

3. June 7, 2019 letter from WEI to Watermaster: "Analysis of Material Physical Injury for the Fontana Water Company (FWC) Recharge Application, Submitted to the Chino Basin Watermaster on June 5, 2019 (hereafter June 5, 2019 recharge application for Vulcan Basin)"

THIS PAGE

HAS
INTENTIONALLY
BEEN LEFT
BLANK
FOR PAGINATION



FONTANA WATER COMPANY

A DIVISION OF SAN GABRIEL VALLEY WATER COMPANY

15966 ARROW ROUTE • P.O. BOX 987, FONTANA, CALIFORNIA 92334 • (909) 822-2201

June 5, 2019

Mr. Peter Kavounas General Manager Chino Basin Watermaster 9641 San Bernardino Road Rancho Cucamonga, California 91730

Subject: Fiscal Year 2019/2020 Recharge Application - Fontana Water Company

Dear Mr. Kavounas:

Enclosed herewith is Fontana Water Company's Application for Recharge dated June 5, 2019.

In order to provide Fontana Water Company with the most flexibility to utilize its water supply assets, we respectfully request Watermaster to recharge supplemental water treated at Fontana Water Company's Sandhill Surface Water Treatment Plant (Sandhill) and delivered into the Chino Basin. The quantity of water recharged by Fontana Water Company may include up to 300 acre feet. This application to recharge water into the Vulcan Basin is intended to offset a portion of Fontana Water Company's over-production during the 2019-2020 fiscal year.

The supplemental water that Fontana Water Company is requesting to be recharged is currently treated at Fontana Water Company's Sandhill Treatment Plant. The water will be delivered through the company's distribution system to the recharge facility. The supplemental water is treated to potable standards and is not anticipated to pose any adverse impacts to existing water quality.

Please acknowledge receipt of this letter and enclosure by signing the enclosed copy. If you have any question or need additional information please contact me at (909) 201-7338.

Cristopher I) Fealy, P.E. Water Resources Manager

CIF:bf
Enclosure
ACKNOWLEDGEMENT
Receipt of this letter and enclosure is hereby acknowledged.

CHINO BASIN WATERMASTER

By: _____

Title: ____

Date:





FONTANA WATER COMPANY

A DIVISION OF SAN GABRIEL VALLEY WATER COMPANY

15966 ARROW ROUTE • P.O. BOX 987, FONTANA, CALIFORNIA 92334 • (909) 822-2201

June 5, 2019

Mr. Peter Kavounas General Manager Chino Basin Watermaster 9641 San Bernardino Road Rancho Cucamonga, California 91730

Subject: Fiscal Year 2019/2020 Recharge Application - Fontana Water Company

Dear Mr. Kayounas:

Enclosed herewith is Fontana Water Company's Application for Recharge dated June 5, 2019.

In order to provide Fontana Water Company with the most flexibility to utilize its water supply assets, we respectfully request Watermaster to recharge supplemental water treated at Fontana Water Company's Sandhill Surface Water Treatment Plant (Sandhill) and delivered into the Chino Basin. The quantity of water recharged by Fontana Water Company may include up to 300 acre feet. This application to recharge water into the Vulcan Basin is intended to offset a portion of Fontana Water Company's over-production during the 2019-2020 fiscal year.

The supplemental water that Fontana Water Company is requesting to be recharged is currently treated at Fontana Water Company's Sandhill Treatment Plant. The water will be delivered through the company's distribution system to the recharge facility. The supplemental water is treated to potable standards and is not anticipated to pose any adverse impacts to existing water quality.

Please acknowledge receipt of this letter and enclosure by signing the enclosed copy. If you have any question or need additional information please contact me at (909) 201-7338.

Cristopher I. Fealy, P.E. Water Resources Manager

CIF:bf
Enclosure
ACKNOWLEDGEMENT
Receipt of this letter and enclosure is hereby acknowledged.

CHINO BASIN WATERMASTER

By:	
Title:	
Date:	

Form 2a - Application for Supplemental Water Recharge

Applicant Information and Recharge Request						
Person	Fontana Water Company (FWC)	Date Requested	6/5/19			
Contact (individual)	Cris Fealy	Date Approved				
Street Address	15966 Arrow Route	Proposed Period of Time Covered by	09/2019 to 09/2020			
City	Fontana Water Comapny	Recharge Application (mm/yyyy to				
State	CA	mm/yyyy)				
Zip Code	92335	Requested Total Amount of Recharge	up to 300			
Telephone	909-822-2201	Over the Application Period (AF)				
Fax	909-823-5046	Approved Total Amount of Recharge				
Email	cifealy@fontanawater.com	Over the Application Period (AF)				

Sour	ce	e(s) of Supply (check box and provide supporting information)
()	State Water Project
()	Colorade River Aqueduct
(✓)	Local Supplemental (identify source and attach source water quality characterization including TDS and TN; use as many sheets as necessary) Treated Lytle Creek Water from Sandhill Treatment Plant (F14)
()	Recycled Water (identify source and attach source water quality characterization including TDS and TN; use as many sheets as necessary)
()	Other (identify source and attach source water quality characterization including TDS and TN; use as many sheets as necessary)

(1	as necessary)	
0.0-4			
	-	od of Recharge (check box and provide supporting information)	
(🗸)	Surface Spreading	
		Recharge Basin Name(s)	Vulcan Basin
		Expected Period of Recharge (mm/dd to mm/dd)	Varies
		Depth to Water in Recharge Area (ft-bgs)	Unknown
		Water Quality in Recharge Area (attach characterization)	Treated to Potable Standards.
()	Injection	
		Well Names and Locations (attach well completion report if not on file with the Watermaster)	
		•	
		Expected Period of Recharge (mm/dd to mm/dd)	
		Depth to Water in Recharge Area (ft-bgs)	
		Water Quality in Recharge Area (attach characterization)	
()	In-Lieu Exchange	
		Treatment Plant and Turnout	
		Share of Safe Yield (percent and AFY)	
		Carryover Right, if Applicable (AF)	
		Water in Storage (AF)	
		Pumping Capacity (mgd or AFM)	
		Expected Period of Recharge (mm/dd to mm/dd)	
		Depth to Water in Area Impacted by In-Lieu Recharge (ft-bgs)	
		Water Quality in Area Impacted by In-Lieu Recharge (attach characterization)	

Form 2a - Application for Supplemental Water Recharge

Material Physical Injury		
Is the applicant aware of any potential material physical injury to a Party to the Judgment or the Basin that may be caused by the action covered by the Application?	YES	NO
If yes what are the proposed mitigation measures, if any, that might reasonably be imposed not result in Material Physical Injury to a Party or the Basin (provide list of mitigation measurattach one to this application) Fontana Water Company will utilize only the previously approved 1-acre recharge area to company will utilize only the previously approved 1-acre recharge area to company will utilize only the previously approved 1-acre recharge area to company will utilize only the previously approved 1-acre recharge area to company will utilize only the previously approved 1-acre recharge area to company will utilize only the previously approved 1-acre recharge area to company will utilize only the previously approved 1-acre recharge area to company will utilize only the previously approved 1-acre recharge area to company will utilize only the previously approved 1-acre recharge area to company will utilize only the previously approved 1-acre recharge area to company will utilize only the previously approved 1-acre recharge area to company will utilize only the previously approved 1-acre recharge area to company will utilize only the previously approved 1-acre recharge area to company will utilize only the previously approved 1-acre recharge area to company will utilize only the previously approved 1-acre recharge area to company will utilize only the previously approved 1-acre recharge area to company will utilize only the previously approved 1-acre recharge area to company will utilize only the previously approved 1-acre recharge area to company will utilize only the previously approved 1-acre recharge area to company will utilize the previously approved 1-acre recharge area to company will utilize the previously approved 1-acre recharge area to company will utilize the previously approved 1-acre recharge area to company will utilize the previously approved 1-acre recharge area to company will utilize the previously approved 1-acre recharge area to company will utilize the previously approved 1-acre recharge	res and ratio	nal either below or
BY: Applicant G S 2019 Date		
To Be Completed by Watermaster		
Is the Person a Party to the Judgment that has:		
Previously contributed to the implementation of the OBMP?	YES	NO
Is in compliance with their continuing covenants under the Peace Agreement?	YES	NO
(If answer to previous question is NO)		
Paid or delivered to Watermaster "financial equivalent" consideration to offset the past performance prior to the OBMP implementation?	YES	NO
Promised continued future compliance with Watermaster Rules and Regulations?	YES	NO
Date of Approval from Appropriative Pool (mm/dd/yyyy)		
Date of Approval from Overlying Non-Ag Pool (mm/dd/yyyy)		
Date of Approval from Overlying Ag Pool (mm/dd/yyyy)		
Hearing Date (if any) (mm/dd/yyyy)		
Date of Approval by Advisory Committee (mm/dd/yyyy)		
Date of Approval from Board (mm/dd/yyyy)		
Recharge Agreement Number		



FINAL REPORT

Work Orders: 9A02106

Report Date:

2/01/2019

Received Date:

1/2/2019

Turnaround Time:

Normal

Phones:

(909) 201-7331

Fax:

(626) 582-1571

P.O. #:

Billing Code:

Attn: John Catone

Client: San Gabriel Valley Water Company - Fontana

P. O. Box 6010 El Monte, CA 91734

Project: Sandhill Treated Title 22 Monitoring

Dear John Catone:

Enclosed are the results of analyses for samples received 1/2/2019 with the Chain-of-Custody document. The samples were received in good condition, at 2.5 °C and on ice. All analysis met the method criteria except as noted in the case narrative or in the report with data qualifiers.



Sample Results

Sample:	3076- Sandhill Treated 361004	1-076				Sample	ed: 01/02/19 10:00 by E	ric Tarango
	9A02106-01 (Water)							
Analyte			Result MDL	MRL	Units	Dil	Analyzed	Qualifier
Method: _Var	rious	Batch ID: [CALC]	Instr: [CALC]	Prepared: (1/09/19 13:54		Analyst: jan	
Total Anior	ns		4.8	0.070	meq/l	1	01/09/19 13:15	
Total Catio	ns		4.6	0.038	meq/l	1	01/11/19 15:24	
Total hardr	ness as CaCO3		105	0.662	mg/l	1	01/11/19 15:24	
Method: AW\	WA	Batch ID: W9A1679	Instr: _ANALYST	Prepared: (1/30/19 12:31		Analyst: jea	
Aggressive	e Index		11.6		N/A	1	01/30/19 12:51	
Method: EPA	140.1	Batch ID: W9A0094	Instr: WB05	Prepared: (1/02/19 18:36		Analyst: sar	
Threshold	Odor Number		1.0	1.0	T.O.N.	1	01/02/19 19:48	
Method: EPA	1613B	Batch ID: W9A0200	Instr: GCMS15	Prepared: (01/04/19 09:40		Analyst: EFC	
2,3,7,8-TCI	DD (Dioxin)		ND	5.00	pg/l	1	01/18/19 17:05	
Method: EPA	180.1	Batch ID: W9A0162	Instr: TURB01	Prepared: (1/03/19 13:47		Analyst: anb	
Turbidity			ND	0.10	NTU	1	01/03/19 14:31	
Method: EPA	200.7	Batch ID: W9A0504	Instr: ICP03	Prepared: (1/09/19 13:54		Analyst: mtt	
Boron, Tot	al		97	10	ug/l	1	01/11/19 15:24	
Calcium, T	otal		22.6	0.100	mg/l	1	01/11/19 15:24	
Iron, Total			ND	10	ug/l	1	01/11/19 15:24	
Magnesiun	n, Total		11.8	0.100	mg/l	1	01/11/19 15:24	
Potassium	, Total		3.4	0.10	mg/l	1	01/11/19 15:24	
Sodium, To	otal		56	0.50	mg/l	1	01/11/19 15:24	
Method: EPA	200.8	Batch ID: W9A0129	Instr: ICPMS05	Prepared: 0	1/03/19 10:02		Analyst: jea	
Aluminum,	Total		28	5.0	ug/l	1	01/16/19 13:46	
Antimony, 7	Total .		ND	0,50	ug/l	1	01/16/19 13:46	
9A02106								Page 1 of 8



WECK LABORATORIES, INC.

Certificate of Analysis

FINAL REPORT



Sample Results

(Continued)

Sample: 3076- Sandhill Treated 3610041	-076			Sampl	ed: 01/02/19 10:00 by Eric Tarango
9A02106-01 (Water)					(Continued)
Analyte		Result MDL	MRL Units	Dil	Analyzed Qualifier
Method: EPA 200.8 (Continued) Arsenic, Total	Batch ID: W9A0129	Instr: ICPMS05 0.84	Prepared: 01/03/19 10:02 0.40 ug/l	1	Analyst: jea 01/07/19 17:03
Barium, Total		27	0.50 ug/l	1	01/16/19 13:46
Beryllium, Total		ND	0.10 ug/l	1	01/16/19 13:46
Cadmium, Total		ND	0.10 ug/l	. 1	01/16/19 13:46
Chromium, Total		ND	0.20 ug/l	1	01/07/19 17:03
Copper, Total		0.94	0.50 ug/l	1	01/16/19 13:46
Lead, Total		ND	0.20 ug/l	1	01/16/19 13:46
Manganese, Total		ND	0.20 ug/l	1	01/16/19 13:46
Nickel, Total		0.87	0,80 ug/l	1	01/16/19 13:46
Selenium, Total		0.40	0.40 ug/l	1	01/07/19 17:03
Silver, Total		ND	0,20 ug/l	1	01/16/19 13:46
Thallium, Total		ND	0,20 ug/l	1	01/16/19 13:46
Zinc, Total		ND	5.0 ug/l	1	01/16/19 13:46
Method: EPA 245.1	Batch ID: W9A0154	Instr: HG03	Prepared: 01/03/19 12:56		Analyst: gza
Mercury, Total	buten is. Wante 134	ND	0.050 ug/l	1	01/09/19 11:56
Method: EPA 300.0	Batch ID: W9A0187	Instr: LC12	Prepared: 01/04/19 08:02		Analyst: jan
Chloride, Total		94	0.50 mg/l	1	01/04/19 11:00
Fluoride, Total		ND	0.10 mg/l	1	01/04/19 11:00
Sulfate as SO4		26	0.50 mg/l	1	01/04/19 11:00
Method: EPA 314.0	Batch ID: W9A0113	Instr: LC08_Chan	Prepared: 01/03/19 08:44		Analyst: jan
Perchlorate		ND 0.95	2.0 ug/l	1	01/04/19 10:12
Method: EPA 335.4	Batch ID: W9A0143	Instr: AA01	Prepared: 01/03/19 10:54		Analyst: HET
Cyanide, Total		ND	5.0 ug/l	1	01/07/19 12:13
Method: EPA 353.2	Batch ID: W9A0081	Instr: AA01	Prepared: 01/02/19 16:54		Analyst: het
Nitrate as N		0.27	0.20 mg/l	1	01/03/19 17:03
Nitrite as N		ND	100 ug/l	1	01/03/19 17:03
NO2+NO3 as N		270	200 ug/l	1	01/03/19 17:03
Method: EPA 504.1	Batch ID: W9A0193	Instr: GC03	Prepared: 01/04/19 10:15		Analyst: ars
1,2-Dibromo-3-chloropropane		ND	0,010 ug/l	1	01/04/19 18:43
1,2-Dibromoethane (EDB)		ND	0.020 ug/l	1	01/04/19 18:43
Method: EPA 508	Batch ID: W9A0195	Instr: GC07	Prepared: 01/04/19 09:03		Analyst: adm
4,4'-DDD		ND	0.010 ug/l	1	01/15/19 01:14
4,4'-DDE		ND	0.010 ug/l	1	01/15/19 01:14
4,4´-DDT		ND .	0,010 ug/l	1	01/15/19 01:14
Aldrin		ND	0.010 ug/l	1	01/15/19 01:14
alpha-BHC		ND	0.010 ug/l	1	01/15/19 01:14
Aroclor 1016		ND	0.10 ug/l	1	01/15/19 01:14
Aroclor 1221		ND	0.10 ug/l	1	01/15/19 01:14
Aroclor 1232		ND	0.10 ug/l	1	01/15/19 01:14
Aroclor 1242		ND	0.10 ug/l	1	01/15/19 01:14
9A02106					Page 2 of



WECK LABORATORIES. INC.

Certificate of Analysis

FINAL REPORT



9A02106

Sample Results

(Continued)

Page 3 of 8

Samuel 2076		76					Cample	ed: 01/02/19 10:00 by E	ric Tarango
	5- Sandhill Treated 3610041-0	76					Sample		ontinued)
	2106-01 (Water)		D- mla	MDI	MRL	Units	Dil	Analyzed	Qualifier
Analyte Method: EPA 508 (Co	natiousd\	Batch ID: W9A0195	Result Instr: GC07	MDL		1/04/19 09:03	DII	Analyst: adm	Quantier
Aroclor 1248	ontinued)	Batch ID. WSA0153	ND		0.10	ug/l	1	01/15/19 01:14	
Aroclor 1254			ND		0.10	ug/l	1	01/15/19 01:14	
Aroclor 1260			ND		0.10	ug/l	1	01/15/19 01:14	
beta-BHC			ND		0.010	ug/l	1	01/15/19 01:14	
Chlordane (tech)			ND		0.10	ug/l	1	01/15/19 01:14	
Chlorothalonil			ND		0.050	ug/l	1	01/15/19 01:14	
delta-BHC			ND		0.010	ug/l	1	01/15/19 01:14	
Dieldrin			ND		0.010	ug/l	1	01/15/19 01:14	
Endosulfan I			ND		0.010	ug/l	1	01/15/19 01:14	
Endosulfan II			ND		0.010	ug/l	1	01/15/19 01:14	
Endosulfan sulfate	2		ND		0.010	ug/l	1	01/15/19 01:14	
Endrin	•		ND		0.010	ug/l	1	01/15/19 01:14	
			ND		0.010	ug/l	1	01/15/19 01:14	
Endrin aldehyde	dano		ND		0.010		1	01/15/19 01:14	
gamma-BHC (Line	Jane)		ND			ug/l	1	01/15/19 01:14	
Heptachlor					0.010	ug/l			
Heptachlor epoxid			ND		0.010	ug/l	1	01/15/19 01:14	
Hexachlorobenze			ND		0.050	ug/l	1	01/15/19 01:14	
Hexachlorocyclop	entadiene		ND		0.050	ug/l	1	01/15/19 01:14	
Methoxychlor			ND		0.010	ug/l	1	01/15/19 01:14	
PCBs, Total			ND		0.50	ug/l	1	01/15/19 01:14	
Propachlor			ND		0.050	ug/l	1	01/15/19 01:14	
Toxaphene			ND		1.0	ug/l	1	01/15/19 01:14	
Trifluralin			ND		0.010	ug/l	1	01/15/19 01:14	
Surrogate(s) Decachlorobipher	nyl		98%		70-130	Conc: 0.0	977	01/15/19 01:14	
Tetrachloro-meta-	xylene		95%		70-130	Conc: 0.0	952	01/15/19 01:14	
Method: EPA 515.3		Batch ID: W9A0266	Instr: GC08		Prepared: 0	1/07/19 09:43		Analyst: ars	
2,4,5-T			ND		0.20	ug/l	1	01/15/19 22:26	
2,4,5-TP (Silvex)			ND		0.20	ug/l	1	01/15/19 22:26	
2,4-D			ND		0.40	ug/l	1	01/15/19 22:26	
2,4-DB			ND		2.0	ug/l	1	01/15/19 22:26	
3,5-Dichlorobenzo	nic acid		ND		1.0	ug/l	1	01/15/19 22:26	
Acifluorfen			ND		0.40	ug/l	1	01/15/19 22:26	
Bentazon			ND		2.0	ug/l	1	01/15/19 22:26	
Dalapon			ND		0,40	ug/l	1	01/15/19 22:26	
DCPA			ND		0.10	ug/l	1	01/15/19 22:26	
Dicamba			ND		0.60	ug/l	1	01/15/19 22:26	
Dichloroprop			ND		0.30	ug/l	1	01/15/19 22:26	
Dinoseb			ND		0.40	ug/l	1	01/15/19 22:26	
Pentachloropheno	ıl		ND		0.20	ug/l	1	01/15/19 22:26	
			,,,,						



WECK LABORATORIES, INC.

Certificate of Analysis

FINAL REPORT



9A02106

Sample Results

(Continued)

Page 4 of 8

Cample	2076 Candbill Trantad 2640044	076					Sample	ed: 01/02/19 10:00 by E	ric Tarango
	3076- Sandhill Treated 3610041	-0/0					Sample		ontinued)
	9A02106-01 (Water)		Result	MDL	MRL	Units	Dil	Analyzed	Qualifier
Analyte Method: EPA 51	15.3 (Continued)	Batch ID: W9A0266	Instr: GC08	IVIUL	Prepared: 01		DII	Analyst: ars	quanner
Picloram	is.s (continued)	Batch ID. WANDESS	ND		0.60	ug/l	1	01/15/19 22:26	
Sunogate(s) 2,4-DCAA			113%		70-130	Conc: 1	1.3	01/15/19 22:26	
Method: EPA 52	24.2	Batch ID: W9A0597	Instr: GCMS14	1	Prepared: 01	/10/19 12:00		Analyst: enf	
1,1,1,2-Tetrac	chloroethane		ND	0.10	0.50	ug/l	1	01/10/19 23:19	
1,1,1-Trichlor	oethane		ND	0.11	0.50	ug/l	1	01/10/19 23:19	
1,1,2,2-Tetrac	chloroethane		ND	0.20	0.50	ug/l	1	01/10/19 23:19	
1,1,2-Trichlor	oethane		ND	0.19	0.50	ug/l	1	01/10/19 23:19	
1,1-Dichloroe	thane ·		ND	0.12	0.50	ug/l	1	01/10/19 23:19	
1,1-Dichloroe	thene		ND	0.16	0.50	ug/l	1	01/10/19 23:19	
1,1-Dichlorop	propene		ND	0.14	0.50	ug/l	1	01/10/19 23:19	
1,2,3-Trichlor	obenzene		ND	0.19	0,50	ug/l	1	01/10/19 23:19	
1,2,4-Trichlor	obenzene		ND	0.17	0.50	ug/l	1	01/10/19 23:19	
1,2,4-Trimeth	ylbenzene		ND	0.20	0.50	ug/l	1	01/10/19 23:19	
1,2-Dichloroe	thane.		ND	0.12	0.50	ug/l	1	01/10/19 23:19	
1,2-Dichlorop	oropane		ND	0.13	0.50	ug/l	1	01/10/19 23:19	
1,3,5-Trimeth	ylbenzene		ND	0.17	0.50	ug/l	1	01/10/19 23:19	
1,3-Dichlorop	propane		ND	0.11	0.50	ug/l	1	01/10/19 23:19	
1,3-Dichlorop	ropene, Total		ND	0.15	0.50	ug/l	1	01/10/19 23:19	
2,2-Dichlorop	propane		ND	0.17	0.50	ug/l	1	01/10/19 23:19	
2-Butanone			ND	0.72	5.0	ug/l	1	01/10/19 23:19	
2-Chloroethyl	I vinyl ether		ND	0.61	1.0	ug/l	1	01/10/19 23:19	
2-Chlorotolue	ene		ND	0.15	0.50	ug/l	1	01/10/19 23:19	
2-Hexanone			ND	1.2	5.0	ug/l	1	01/10/19 23:19	
4-Chlorotolue	ene		ND	0.15	0.50	ug/l	1	01/10/19 23:19	
4-Methyl-2-pe	entanone		ND	0.56	5.0	ug/l	1	01/10/19 23:19	
Benzene			ND	0.15	0.50	ug/l	1	01/10/19 23:19	
Bromobenzer	ne		ND	0.15	0.50	ug/l	1	01/10/19 23:19	
Bromochloror	methane		ND	0.15	0.50	ug/l	1	01/10/19 23:19	
Bromodichlo	romethane		8.4	0.090	0.50	ug/l	1	01/10/19 23:19	
Bromoform			7.0	0.19	0.50	ug/l	1	01/10/19 23:19	
Bromomethar	ne		ND	0.49	0.50	ug/l	1	01/10/19 23:19	
Carbon tetrac	chloride		0.32	0.12	0.50	ug/l	1	01/10/19 23:19	
Chlorobenzer	ne		ND	0.15	0.50	ug/l	1	01/10/19 23:19	
Chloroethane	•		ND	0.17	0.50	ug/l	1	01/10/19 23:19	
Chloroform			3.1	0.12	0.50	ug/I	1	01/10/19 23:19	
Chloromethar	ne		ND	0.11	0.50	ug/l	1	01/10/19 23:19	
cis-1,2-Dichlo	proethene		ND	0.11	0.50	ug/l	1	01/10/19 23:19	
cis-1,3-Dichlo	propropene		ND	0.11	0.50	ug/l	1	01/10/19 23:19	
Dibromochlo	romethane		14	0.20	0.50	ug/l	1	01/10/19 23:19	

14859 Clark Avenue,City of Industry CA, 91745. [Phone (626) 336-2139.]. Fac: (626) 336-2634. www.wecklabs.com.



FINAL REPORT



9A02106

Sample Results

(Continued)

Page 5 of 8

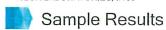
Sample: 3076- Sandh	ill Treated 3610041-076					Sampl	ed: 01/02/19 10:00 by E	ric Tarango
9A02106-01	(Water)						(Co	ontinued)
Analyte		Result	MDL	MRL	Units	Dil	Analyzed	Qualifier
Method: EPA 524.2 (Continue	d) Batch ID: W9A0597	Instr: GCMS14		-	1/10/19 12:00		Analyst: enf	
Dibromomethane		ND	0.20	0,50	ug/l	1	01/10/19 23:19	
Dichlorodifluoromethane (Freon 12)	ND	0.12	0.50	ug/l	1	01/10/19 23:19	
Di-isopropyl ether		ND	0.80	2.0	ug/l	1	01/10/19 23:19	
Ethyl tert-butyl ether		ND	0.40	2.0	ug/l	1	01/10/19 23:19	
Ethylbenzene		ND	0.21	0.50	ug/l	1	01/10/19 23:19	
Freon 113		ND	0.27	5.0	ug/l	1	01/10/19 23:19	
Hexachlorobutadiene		ND	0.40	0.50	ug/l	1	01/10/19 23:19	
Isopropylbenzene		ND	0,18	0,50	ug/l	1	01/10/19 23:19	
m,p-Xylene		ND	0.33	0.50	ug/l	1	01/10/19 23:19	
m-Dichlorobenzene		ND	0.14	0.50	ug/l	1	01/10/19 23:19	
Methyl tert-butyl ether (MT	BE)	ND	0.19	2.0	ug/l	1	01/10/19 23:19	
Methylene chloride		ND	0.14	0.50	ug/l	1	01/10/19 23:19	
Naphthalene		ND	0.42	0.50	ug/l	1	01/10/19 23:19	
n-Butylbenzene		ND	0.29	0.50	ug/l	1	01/10/19 23:19	
n-Propylbenzene		ND	0.18	0.50	ug/l	1	01/10/19 23:19	
o-Dichlorobenzene		ND	0.19	0.50	ug/l	1	01/10/19 23:19	
o-Xylene		ND	0.20	0.50	ug/l	1	01/10/19 23:19	
p-Dichlorobenzene		ND	0.18	0.50	ug/I	1	01/10/19 23:19	
p-Isopropyltoluene		ND	0.25	0.50	ug/l	1	01/10/19 23:19	
sec-Butylbenzene		ND	0.24	0.50	ug/l	1	01/10/19 23:19	
Styrene		ND	0.19	0.50	ug/l	1	01/10/19 23:19	
Tert-amyl methyl ether		ND	0.59	2.0	ug/l	1	01/10/19 23:19	
tert-Butylbenzene		ND	0.18	0.50	ug/l	1	01/10/19 23:19	
Tetrachloroethene		ND	0.18	0,50	ug/l	1	01/10/19 23:19	
THMs, Total		32	0.60	2.0	ug/l	1	01/10/19 23:19	
Toluene		ND	0.14	0.50	ug/l	1	01/10/19 23:19	
trans-1,2-Dichloroethene		ND	0.11	0.50	ug/l	1	01/10/19 23:19	
trans-1,3-Dichloropropene		ND	0.15	0,50	ug/l	1	01/10/19 23:19	
Trichloroethene		ND	0.18	0,50	ug/l	1	01/10/19 23:19	
Trichlorofluoromethane		ND	0.18	0.50	ug/l	1	01/10/19 23:19	
Vinyl chloride		ND	0.18	0.50	ug/l	1	01/10/19 23:19	
Xylenes, Total		ND	0.33	1,0	ug/l	1	01/10/19 23:19	
Surrogate(s)								
1,2-Dichlorobenzene-d4		101%		70-130	Conc: 1	0.1	01/10/19 23:19	
4-Bromofluorobenzene		93%		70-130	Conc: 9.	.27	01/10/19 23:19	
Method: EPA 525.2	Batch ID: W9A0540	Instr: GCMS16		Prepared: 0	1/10/19 10:30		Analyst: rmr	
Alachlor		ND		0.10	ug/l	1	01/23/19 19:32	
Atrazine		ND		0.10	ug/l	1	01/23/19 19:32	
Benzo (a) pyrene		ND		0.10	ug/l	1	01/23/19 19:32	
Bis(2-ethylhexyl)adipate		ND		5.0	ug/l	1	01/23/19 19:32	



WECK LABORATORIES, INC.

Certificate of Analysis

FINAL REPORT



(Continued)

Sample: 3076- Sandhill Treated 36100	41-076				Sample	ed: 01/02/19 10:00 by E	ric Tarango
9A02106-01 (Water)						(C	ontinued)
Analyte		Result MDL	MRL	Units	Dil	Analyzed	Qualifier
Method: EPA 525.2 (Continued)	Batch ID: W9A0540	Instr: GCMS16	Prepared: 01	/10/19 10:30		Analyst: rmr	
Bis(2-ethylhexyl)phthalate		ND	3.0	ug/l	1	01/23/19 19:32	
Bromacil		ND	0.50	ug/l	1	01/23/19 19:32	
Butachlor		ND	0.10	ug/l	1	01/23/19 19:32	
Captan		ND	1.0	ug/l	1	01/23/19 19:32	
Chlorpropham		ND	0.10	ug/l	1	01/23/19 19:32	
Cyanazine		ND	0.10	ug/l	1	01/23/19 19:32	
Díazinon		ND	0.10	ug/l	1	01/23/19 19:32	
Dimethoate		ND	0.20	ug/l	1	01/23/19 19:32	
Diphenamid		ND	0.10	ug/l	1	01/23/19 19:32	
Disulfoton		ND	0.10	ug/l	1	01/23/19 19:32	
EPTC		ND	0.10	ug/l	1	01/23/19 19:32	
Metolachlor		ND	0.10	ug/l	1	01/23/19 19:32	
Metribuzin		ND	0.10	ug/l	1	01/23/19 19:32	
Molinate		ND	0,10	ug/l	1	01/23/19 19:32	
Prometon		ND	0.10	ug/l	1	01/23/19 19:32	
Prometryn		ND	0.10	ug/l	1	01/23/19 19:32	
Simazine		ND	0,10	ug/l	1	01/23/19 19:32	
Terbacil		ND	2.0	ug/l	1	01/23/19 19:32	
Thiobencarb		ND	0.10	ug/l	1	01/23/19 19:32	
Trithion		ND	0.10	ug/l	1	01/23/19 19:32	
Surrogate(s)				-5			
1,3-Dimethyl-2-nitrobenzene		107%	70-130	Conc: 5.	34	01/23/19 19:32	
Perylene-d12		86%	50-120	Conc: 4.	32	01/23/19 19:32	
Triphenyl phosphate		95%	70-130	Conc: 4.	77	01/23/19 19:32	
Method: EPA 531.1	Batch ID: W9A0549	Instr: LC10	Prepared: 01	/10/19 10:19		Analyst: pjs	
3-Hydroxycarbofuran		ND	2.0	ug/l	1	01/11/19 02:48	
Aldicarb		ND	2.0	ug/l	1	01/11/19 02:48	
Aldicarb sulfone		ND	2.0	ug/l	1	01/11/19 02:48	
Aldicarb sulfoxide		ND	2.0	ug/l	1	01/11/19 02:48	
Carbaryl		ND	2.0	ug/l	1	01/11/19 02:48	
Carbofuran		ND	2.0	ug/l	1	01/11/19 02:48	
Methiocarb		ND	2.0	ug/l	1	01/11/19 02:48	
Methomyl		ND	2.0	ug/l	1	01/11/19 02:48	
Oxamyl		ND	2.0	ug/l	1	01/11/19 02:48	
Propoxur (Baygon)		ND	2.0	ug/l	1	01/11/19 02:48	
Method: EPA 547	Batch ID: W9A0476	Instr: LC10	Prepared: 01	/09/19 10:49		Analyst: pjs	
Glyphosate	Dutell ID. (YSA0470	ND	5.0	ug/l	1	01/09/19 20:02	
Method: EPA 548.1	Batch ID: W/000248	Instr: GCMS06	Prepared: 01	/08/19 11·5 <i>A</i>		Analyst: rmr	
Endothall	Batch ID: W9A0348	ND	45	ug/	1	01/11/19 10:01	
Backbods EDA EAO 2	Patch ID: WOADSAD						
Method: EPA 549.2	Batch ID: W9A0349	Instr: LC11	Prepared: 01	סכנסט בו ובטן		Analyst: pjs	
9A02106							Page 6 of 8



FINAL REPORT




Sample Results

(Continued)

Sample: 3076- Sandhill Treate	ed 3610041-076			Sample	d: 01/02/19 10:00 b	y Eric Tarango
9A02106-01 (Water)						(Continued)
Analyte		Result MDL	MRL Units	Dil	Analyzed	Qualifier
Method: EPA 549.2 (Continued)	Batch ID: W9A0349	Instr: LC11	Prepared: 01/09/19 08:56		Analyst: pjs	
Diquat		ND	4.0 ug/l	1	01/10/19 18:40	
Method: SM 2120B	Batch ID: W9A0158	Instr: _ANALYST	Prepared: 01/03/19 13:34		Analyst: aem	
Color		ND	3.0 Color Units	1	01/03/19 13:44	
Method: SM 2320B	Batch ID: W9A0327	Instr: PH01	Prepared: 01/07/19 18:41		Analyst: anb	
Alkalinity as CaCO3		83	2.0 mg/l	1	01/09/19 13:15	
Bicarbonate Alkalinity as HCO3		94	2.0 mg/l	1	01/09/19 13:15	
Carbonate Alkalinity as CaCO3		6.2	2.0 mg/l	1	01/09/19 13:15	
Hydroxide Alkalinity as CaCO3		ND	2.0 mg/l	1	01/09/19 13:15	
Method: SM 2330B	Batch ID: W9A1565	Instr: _ANALYST	Prepared: 01/29/19 09:18		Analyst: rrl	
Langelier Index @ 60 C		0.255	-10.0 N/A	1	01/29/19 10:17	
Langelier Index @ Source Temp		-0.337	-10.0 N/A	1	01/29/19 10:17	
Method: SM 2510B	Batch ID: W9A0209	Instr: PH01	Prepared: 01/04/19 11:13		Analyst: anb	
Specific Conductance (EC)		430	2.0 umhos/cm	1	01/04/19 13:33	
Method: SM 2540C	Batch ID: W9A0131	Instr: OVEN01	Prepared: 01/03/19 10:08		Analyst: nll	
Total Dissolved Solids		320	10 mg/l	1	01/04/19 15:35	
Method: SM 4500H+-B	Batch ID: W9A0122	Instr: AA02	Prepared: 01/03/19 09:05		Analyst: anb	
pH		7.89	0.10 Units	1	01/03/19 10:25	•
Method: SM 5540C	Batch ID: W9A0167	Instr: UVVIS04	Prepared: 01/03/19 14:36		Analyst: nll	
MBAS		ND	0.050 mg/l	1	01/03/19 19:45	
Method: SM 7110C	Batch ID: W9A0276	Instr: RAD02	Prepared: 01/07/19 10:35		Analyst: sap	
Gross Alpha		1.00	pCi/L	1	01/08/19 10:38	
Uncertainty: 0.121	MDA: 0.033					
Method: SRL 524M-TCP	Batch ID: W9A0109	Instr: GCMS04	Prepared: 01/03/19 08:01		Analyst: enf	
1,2,3-Trichloropropane		ND	0.0050 ug/l	1	01/03/19 21:43	

9A02106



Definition

Certificate of Analysis

FINAL REPORT



Item

WECK LABORATORIES, INC.

Notes	and	Defin	itions
140100	arra	DOME	ICIOIIO

•	The recommended holding time for this analysis is only 15 minutes. The sample was analyzed as soon as it was possible but it was received and analyzed past holding time.
MS-03	Multiple analyses indicate the percent recovery is out of acceptance limits due to a possible matrix effect.
MS-05	The spike recovery and/or RPD were outside acceptance limits for the MS and/or MSD due to possible matrix interference. The LCS and/or LCSD were within acceptance limits showing that the laboratory is in control and the data is acceptable.
QC-2	This QC sample was reanalyzed to complement samples that require re-analysis on different date. See analysis date.
Q-ME	Acceptable QC with marginal exceedance
ND	NOT DETECTED at or above the Method Reporting Limit (MRL). If Method Detection Limit (MDL) is reported, then ND means not detected at or above the MDL.
Dil	Dilution
dry	Sample results reported on a dry weight basis
RPD	Relative Percent Difference
% Rec	Percent Recovery
Source	Sample that was matrix spiked or duplicated.
MDL	Method Detection Limit
MRL	The minimum levels, concentrations, or quantities of a target variable (e.g., target analyte) that can be reported with a specified degree of confidence. The MRL is also known as Limit of Quantitation (LOQ) and Detection Limit for Reporting (DLR)

MDA Minimum Detectable Activity

NR Not Reportable

TIC Tentatively Identified Compound (TIC) using mass spectrometry. The reported concentration is relative concentration based on the nearest internal standard. If the library search produces no matches at, or above 85%, the compound is reported as unknown.

Any remaining sample(s) will be disposed of one month from the final report date unless other arrangements are made in advance.

An Absence of Total Coliform meets the drinking water standards as established by the California State Water Resources Control Board (SWRCB)

All results are expressed on wet weight basis unless otherwise specified.

All samples collected by Weck Laboratories have been sampled in accordance to laboratory SOP Number MIS 002.



Analyses Accreditation Summary

Analyte	CAS#	Not By NELAP	By ANAB
AWWA in Water Aggressive Index		✓	
SRL 524M-TCP in Water 1,2,3-Trichloropropane	96-18-4	✓	
Reviewed by:	Water Boards		ACIL CONTOUR QUITTY SENSE MANO

NJ-DEP #CA015 • NV-DEP #NAC 445A • SCAQMD #93LA1006

Valerie Rejuso Project Manager



This is a complete final report. The information in this report applies to the samples analyzed in accordance with the chain-of-custody document. Weck Laboratories certifies that the test results meet all requirements of TNI unless noted by qualifiers or written in the Case Narrative. This analytical report must be reproduced in its entirety.

9A02106

Page 8 of 8



June 7, 2019

Chino Basin Watermaster Attention: Mr. Peter Kavounas, General Manager 9641 San Bernardino Road Rancho Cucamonga, CA 91730

Subject: Analysis of Material Physical Injury for the Fontana Water Company (FWC) Recharge Application, as submitted to the Chino Basin Watermaster on June 5, 2019 (hereafter June 5, 2019 recharge application for Vulcan Basin)

Dear Mr. Kavounas,

Pursuant to your direction, Wildermuth Environmental, Inc. (WEI) conducted a material physical injury (MPI) analysis of the FWC's June 5, 2019 recharge application for Vulcan Basin. This MPI analysis has been done pursuant to the Watermaster Rules and Regulations and the Peace Agreement. Specifically, Article 10 of Watermaster Rules and Regulations (paragraph 10.10) requires that:

"[...] Watermaster prepare a written summary and analysis (which will include an analysis of the potential for material physical injury) of the Application and provide the Parties with a copy of the written summary and advanced notice of the date of Watermaster's scheduled consideration and possible action on any pending Applications."

Per the Peace Agreement (page 8), material physical injury is defined as:

"[...] material injury that is attributable to Recharge, Transfer, storage and recovery, management, movement or Production of water or implementation of the OBMP, including, but not limited to, degradation of water quality, liquefaction, land subsidence, increases in pump lift and adverse impacts associated with rising groundwater."

The MPI analysis presented herein is based on our professional experience and judgment in the Chino Basin, including the collection and analysis of monitoring data, past evaluation of Chino Basin storage programs, groundwater modeling of various groundwater management alternatives in the Chino Basin, and prior MPI analyses.

FWC's June 5, 2019 recharge application for Vulcan Basin

The FWC proposes to recharge up to 300 acre-feet (af) of Lytle Creek water into the Vulcan Basin during the period September 2019 through September 2020. The water would be treated to potable standards and diverted into the Vulcan Basin from the FWC distribution system. The FWC proposes to use the same one to two-acre part of the basin that was used by Vulcan and FWC for a recharge event in 2015. Note that FWC submitted, and Watermaster approved, a similar application in July 2017 and 2018 to recharge up to 300 af of Lytle Creek water into the Vulcan Basin during the combined period of September 2017 through September 2019. As of June 6, 2019, FWC has not recharged any water in the Vulcan Basin as part of their July 2017 and 2018 recharge applications.

The scope of this analysis is to determine if the proposed recharge event of up to 300 af of Lytle Creek water by the FWC, as proposed in its June 5, 2019 recharge application for Vulcan Basin, has the potential to cause MPI.

Groundwater Level Impacts (liquefaction, land subsidence, and increases in pump lift)

The proposed recharge event will produce a localized increase in groundwater levels in the vicinity of the Vulcan Basin where the recharge occurs, followed by a return to the groundwater levels that would occur had the water not been recharged. The current depth to groundwater beneath the Vulcan Basin is presently about 490 feet below ground surface (bgs). There will be no adverse liquefaction or land subsidence impacts from the groundwater level changes caused by the recharge and storage proposed by the FWC.

Balance of Recharge and Discharge in Every Area and Subarea

Per the June 5, 2019 recharge application for Vulcan Basin, FWC intends to use the proposed recharge water to partially offset its overproduction that will occur from its production in MZ3. The Vulcan Basin is located in MZ3. In the absence of the proposed recharge event, the FWC would meet its replenishment obligation from transfers of water from other appropriators that produce groundwater in MZ1 and MZ2 and Watermaster replenishment that may or may not occur in MZ3. The proposed recharge event will improve the balance of recharge and discharge in MZ3.

Total Dissolved Solids and Nitrate Concentration of the Recharge Water

The 2004 Regional Water Quality Control Plan (Basin Plan) for the Santa Ana River Watershed has total dissolved solids (TDS) and nitrate (expressed as nitrogen) concentration objectives in the Chino-North Groundwater Management Zone (GMZ) of 420 milligrams per liter (mg/L) and 5 mg/L, respectively. The proposed recharge event will occur in the Chino-North GMZ. Pursuant to the Basin Plan, Watermaster and the IEUA are required to manage recharge in spreading basins in the Chino Basin such that the five-

¹ Note that the latest groundwater-level data available at the nearest well to the Vulcan Basin (Fontana Well 3A) is from January 2017. An analysis of other wells in the vicinity suggests that groundwater-level elevations in Mach 2019 are similar to those observed in January 2017.

year, volume-weighted average TDS and nitrate concentration of the recycled water, imported water, supplemental native water, and new stormwater recharged across all recharge basins will not exceed the Basin Plan objectives. The FWC provided a recent characterization of Lytle Creek water quality in their June 7, 2018 recharge application. This characterization indicates that the TDS and nitrate concentrations of the water proposed to be recharged are generally less than 320 mg/L and 1 mg/L, respectively. The current ambient TDS and nitrate concentrations in the Chino-North GMZ are 360 mg/L and 10.3 mg/L, respectively, and therefore the proposed recharge event will not encroach on the current assimilative capacity or interfere with Watermaster and the IEUA's regulatory obligations. In fact, the proposed recharge event will be helpful in complying with the Basin Plan. There will be no adverse TDS or nitrate concentration impacts caused by the proposed recharge event.

Water Quality Impacts on Other Pumpers

The water quality of the proposed recharge water is comparable to State Water Project water, and the proposed recharge event will improve the general water quality in MZ3 and the Basin. The proposed recharge will not change the direction and/or speed of movement of known contaminant plumes. There will be no adverse water quality impacts caused by the proposed recharge event.

Conclusion and Recommendations

There will be no MPI due to the FWC proposed recharge event as described in their June 5, 2019 recharge application for Vulcan Basin.

We recommend that Watermaster consider requiring the following conditions on the approval of the recharge application:

- 1. The berm system used to constrain the recharge area be improved such that it will not fail due to seepage pressure or overtopping during the FWC proposed recharge event. The berm system failed during the 2015 recharge event.
- 2. Require the recharge water be conveyed from the source to the proposed recharge area in a closed system to ensure that the recharge water does not contact soil outside of the proposed recharge area.

Please call us if you have any questions or concerns regarding this MPI analysis.

Very truly yours,

Wildermuth Environmental, Inc.

Carolina Sanchez, PE

Carolnia Sanche

Senior Engineer

CHINO BASIN WATERMASTER

I. CONSENT CALENDAR

E. CONSIDERATION OF APPLICATION FOR LOCAL STORAGE AGREEMENTS – OVERLYING (NON-AGRICULTURAL) POOL



CHINO BASIN WATERMASTER

9641 San Bernardino Road, Rancho Cucamonga, Ca 91730 Tel: 909.484.3888 Fax: 909.484.3890 www.cbwm.org

PETER KAVOUNAS, P.E. General Manager

STAFF REPORT

DATE:

July 18, 2019

TO:

Advisory Committee

SUBJECT:

Consideration of Local Storage Agreements - Overlying (Non-Agricultural) Pool

(Consent Calendar Item I.E.)

SUMMARY

<u>Issue</u>: Consideration of Local Storage Agreements – Storage of Excess Carryover Water by members of the Non-Agricultural Pool in amounts to be determined and as of the close of Fiscal Year 2018/19 (June 30, 2019).

Recommendation: Recommend to the Watermaster Board to approve the storage agreements.

Financial Impact: None

Future Consideration

Advisory Committee – July 18, 2019: Recommend to the Watermaster Board to approve the storage agreements as presented. Watermaster Board – July 25, 2019: Approve the storage agreements as presented.

ACTIONS:

Agricultural Pool – June 12, 2019: Unanimously recommended Advisory Committee approval.

Appropriative Pool – June 13, 2019: Unanimously recommended Advisory Committee approval.

Non-Agricultural Pool – June 13, 2019: Unanimously recommended its representatives to support at Advisory Committee and Watermaster Board subject to changes they deem necessary.

Advisory Committee – July 18, 2019:

Watermaster Board – July 25, 2019:

BACKGROUND

The Court approved the Peace Agreement, the Implementation Plan and the goals and objectives identified in the OBMP Phase I Report on July 13, 2000, and ordered Watermaster to proceed in a manner consistent with the Peace Agreement. Under the Peace Agreement, Watermaster approval is required for applications to store, recapture, recharge or transfer water, as well as for applications for credits or reimbursements and storage and recovery programs.

Where there is no material physical injury, Watermaster must approve the transaction. Where the request for Watermaster approval is submitted by a party to the Judgment, there is a rebuttable presumption that most of the transactions do not result in Material Physical Injury to a party to the Judgment or the Basin (Storage and Recovery Programs do not have this presumption).

The following applications for a Local Storage Agreement based on quantities following the close of Fiscal Year 2018/19 and was noticed on June 6, 2019 (Attachment 1).

• Consideration of Local Storage Agreements –Storage of Excess Carryover Water by the Non-Agricultural Pool in amounts to be determined, and as of the close of Fiscal Year 2018/19.

DISCUSSION

On June 5, 2019, and following action taken at its May 9, 2019 meeting, the Non-Agricultural Pool submitted a "universal" application (Form 1) for Overlying (Non-Agricultural) Pool Excess Carryover "for each member, a quantity equal to the surplus carryover of such member as of midnight on the evening of June 30, 2019" (Attachment 2).

The 500,000 ac-ft Safe Storage Capacity threshold analyzed in the OBMP Implementation Plan PEIR has been re-examined and revised to 600,000 ac-ft, through June 30, 2021. The total water in stored water accounts is 533,497.6 ac-ft.

Paragraph 5.2(b)(iv) of the Peace Agreements states "Watermaster shall approve the Local Storage agreement so long as: (1) the total quantity of Supplemental Water authorized to be held in Local Storage under all then existing Local Storage agreements for all parties to the Judgment does not exceed the cumulative total of 50,000 acre-feet... Watermaster may approve a proposed agreement with conditions that mitigate any threatened or potential Material Physical Injury." The Second Amendment to Peace Agreement Section 2 increases the cumulative total from 50,000 acre-feet to 100,000 acre-feet. The water held in local supplemental storage accounts is 116,853.8 ac-ft.

Pursuant to the Peace Agreement, standard losses will be applied to all water placed into Local Supplemental Storage Accounts in a manner consistent with all other water held in storage.

With the recent Safe Yield Reset and related Court Orders, Watermaster is currently revising five Assessment Packages (Fiscal Years 2014/15 through 2018/19). As a result, the above-mentioned quantities in storage accounts may fluctuate.

The application for local storage agreement was unanimously supported by all three Pools at its June 2019 meetings, and is presented to the Advisory Committee to recommend Watermaster Board approval at its July 2019 meeting.

ATTACHMENTS

- Storage Agreement Application as noticed on June 6, 2019 (click on link below to access): https://cbwm.syncedtool.com/shares/file/25e5bc84c51f2f/
- 2. Form 1 Application for Local Storage Agreement including Attachment

Storage Agreements as noticed on June 6, 2019 (click on link below to access):

https://cbwm.syncedtool.com/shares/file/25e5bc84c51f2f/

THIS PAGE

HAS
INTENTIONALLY
BEEN LEFT
BLANK
FOR PAGINATION

APPLICATION FOR LOCAL STORAGE AGREEMENT

LOCAL STORAGE AGREEMENT										
APPLI	CANT									
Non-Agricultural Pool Committee, for its members Name of Party					une 5, 2019 Date Requested Date Approved					
Various					r each member, a quantity ual to the surplus carryover of					
Street Ac	ldress				ch member as of midnight on					
Various		CA Various Zip Code		the evening of June 30, 2019.						
City	¥7.	State	Zip Code	Sec	e Attachment.					
Telephone: Various				Am	ount Requested	Amount Approved				
				Fac	esimile: <u>Various</u>					
ТҮРЕ	OF WATER TO	BE PLA	CED IN STORAG	GE						
[X]	[X] Excess Carry Over [] Local Supplemental or Imported [] Both									
PURP	OSE OF STORAG	GE - Che	ck all that may a	pply						
[]	Stabilize or reduce future water costs/assessments.									
[]	Facilitate utilization of other available sources of supply.									
[]	Facilitate repleni	shment u	nder certain well s	ites.						
[]			r a changed future	_						
[X]	Other, explain Any purpose authorized or otherwise permitted under the Judgment and/or other governing documents									
METH	OD AND LOCAT	ION OI	FPLACEMENT	IN S	TORAGE - Check and attach	all that may apply				
[]	Recharge (Form	2)			N/A: This application applies only to surplus carryover					
[]	Transfer of Right	ransfer of Right to Water in Storage (Form 3) of members of the Non-A		of members of the Non-Agric						
[]	Transfer from another party to the Judgment (Form 5)			t	carryover consists of unproduced ground water.					
METH	OD AND LOCAT	TION OI	F RECAPTURE I	FRO	M STORAGE - Check and at	tach all that may apply				
[]	Pump from my wells (Form 4)				Other: Any method permitted under the Judgment					
[]	Transfer to anoth (Form 3)	er party t	to the Judgment		and/or other governing documents.					
WATE	R QUALITY AN	D WATI	ER LEVELS							
What is	the existing water	quality a	and what are the ex	kistin	g water levels in the areas that a	re likely to be affected?				
For info	ormation about the	water qu	ality and water lev	els o	f the Basin, please see					
http://w	ww.cbwm.org/rep	enginee	ring.htm and http://	//cbw	m.org/rep_eng_maps.htm					
MATE	RIAL PHYSICA	L INJUR	XY							
Is the A	pplicant aware of	any poter	itial Material Phys	ical I	njury to a party to the Judgmen	t or the Basin that may be				

caused by the action covered by the application? Yes [] No [X]

If yes, what are the proposed mitigation measures, if any, that might reasonably be imposed to ensure that the action does not result in Material Physical Injury to a party to the Judgment or the Basin?						
ADDITIONAL INFORMATION ATTACHED Yes [X] No []						
Applicant, Chair, Non-Agricultural Pool Committee, as authorized by affirmative action of the Committee at its regular meeting on May 9, 2019						
TO BE COMPLETED BY WATERMASTER:						
DATE OF APPROVAL FROM NON-AGRICULTURAL POOL:						
DATE OF APPROVAL FROM AGRICULTURAL POOL:						
DATE OF APPROVAL FROM APPROPRIATIVE POOL:						
HEARING DATE, IF ANY:						
DATE OF ADVISORY COMMITTEE APPROVAL:						
DATE OF BOARD APPROVAL: Agreement #						

ATTACHMENT

This is an application for storage agreements authorized by the Non-Agricultural Pool Committee on behalf of the members of the Non-Agricultural Pool for surplus carryover of such members as of June 30, 2019.

In Section 8 of the Judgment, the Court determined that the members of the Non-Agricultural Pool were owners of an overlying water right. [Judgment, Section 8.] The allocation of Safe Yield to members of the Non-Agricultural Pool is not subject to adjustment for changes in Safe Yield. [Judgment, Section 44.]

If a member of the Non-Agricultural Pool produces less than its assigned share of Operating Safe Yield in any year, such unproduced water is considered "carryover," and may be produced by such member in a subsequent year. [Judgment, Exhibit G, Section 7.] The first water produced by such member during any such subsequent year is deemed to be produced from any such carryover. [Judgment, Exhibit G, Section 7.] If the quantity of carryover of any member of the Non-Agricultural Pool in a year exceeds its production in such year, then such unproduced water is considered "surplus carryover." [Judgment, Exhibit G, Section 7.] Section 7 of Exhibit G provides that members of the Non-Agricultural Pool shall execute storage agreements with Watermaster "as a condition of preserving such surplus carryover."

The applicant understands that, at least in some instances, and for reasons unknown to the applicant, the term "surplus carryover" is referred to as "excess carryover." For that reason, the applicant has checked the box marked "excess carryover" on this form.

The applicant understands that Watermaster reports the quantity of carryover and excess carryover of each member of the Non-Agricultural Pool in the annual assessment packages. The most recent annual assessment package is available on Watermaster's website. http://www.cbwm.org/rep_finance.htm. Based on Section 7 of Exhibit G to the Judgment, as described in the immediately preceding paragraph, the quantity added to the surplus carryover of each member of the Non-Agricultural Pool for the year ended June 30, 2019 is equal to or less than the carryover of such member for the year ended June 30, 2018.

Carryover becomes surplus carryover on June 30 of each year. In order to "preserve such surplus carryover," the Non-Agricultural Pool Committee desires that members of the Non-Agricultural Pool have storage agreements in place on or prior to June 30 of each year, or, where doing so prior to June 30 is not feasible, as soon as practicable thereafter.

THIS PAGE

HAS
INTENTIONALLY
BEEN LEFT
BLANK
FOR PAGINATION

CHINO BASIN WATERMASTER

II. BUSINESS ITEMS

A. OBMP UPDATE STATUS REPORT - COURT PLEADING



CHINO BASIN WATERMASTER

9641 San Bernardino Road, Rancho Cucamonga, Ca 91730 Tel: 909.484.3888 Fax: 909.484.3890 www.cbwm.org

PETER KAVOUNAS, P.E. General Manager

STAFF REPORT

DATE:

July 18, 2019

TO:

Advisory Committee

SUBJECT:

OBMP Update Status Report - Court Pleading (Business Item II.A)

SUMMARY

<u>Issue</u>: Watermaster has initiated a process to update the Optimum Basin Management Program. It desires to update the Court regarding the process and to schedule a hearing at which the Court can have any questions regarding the process answered.

<u>Recommendation:</u> Provide advice and assistance to Watermaster regarding the draft Status Report Regarding Update to the Optimum Basin Management Program.

<u>Financial Impact</u>: There is no financial impact associated with this recommendation.

Future Consideration

Advisory Committee – July 18, 2019: Advice and Assistance

Watermaster Board - July 25, 2019: Approval [WM Discretionary Action]

ACTIONS:

Appropriative Pool – July 11, 2019: no action taken; the item was presented for Advice and Assistance Non-Agricultural Pool – July 11, 2019: no action taken; the item was presented for Advice and Assistance Agricultural Pool – July 11, 2019: no action taken; the item was presented for Advice and Assistance Advisory Committee – July 181, 2019: Watermaster Board – July 25, 2019:

BACKGROUND

Watermaster has initiated a process to update the Optimum Basin Management Program with the advice and assistance of the Parties and interested Stakeholders. Multiple listening sessions have been held and Watermaster's consultant is presently drafting an initial Technical Memorandum regarding the anticipated contents of the OBMP Update. Upon the completion of the OBMP Update process, Watermaster will seek the Court's approval and direction.

DISCUSSION

Watermaster legal counsel has drafted a Status Report Regarding Update to the Optimum Basin Management Program to inform the Court of the OBMP Update process, propose bi-annual briefing to the Court on the status of process, and requesting the opportunity to appear before the Court to briefly summarize its progress to date, its proposed schedule, and to answer any questions the Court may have. Watermaster requests the advice and assistance of the Parties and Committees in drafting its Status Report for filling with the Court.

The item was presented to all three Pools during their July 11, 2019 meetings. Legal Counsel responded to questions and asked for any input to be provided by the time of the July 25, 2019 Board meeting.

ATTACHMENTS

1. Draft Chino Basin Watermaster Status Report Regarding Update to the Optimum Basin Management Program

		ATTACHMENT 1						
1 2 3 4 5 6 7 8	SCOTT S. SLATER (State Bar No. 117317) SSlater@bhfs.com BRADLEY J. HERREMA (State Bar No. 228 BHerrema@bhfs.com CHRISTOPHER R. GUILLEN (State Bar No. CGuillen@bhfs.com BROWNSTEIN HYATT FARBER SCHR. 1021 Anacapa Street, 2nd Floor Santa Barbara, CA 93101-2102 Telephone: 805.963.7000 Facsimile: 805.965.4333 Attorneys for CHINO BASIN WATERMASTER	o. 299132) ECK, LLP						
9	SUPERIOR COURT OF THE STATE OF CALIFORNIA							
10	FOR THE COUNTY	Y OF SAN BERNARDINO						
11 12 13	CHINO BASIN MUNICIPAL WATER DISTRICT, Plaintiff,	Case No. RCV RS 51010 [Assigned for All Purposes to the Honorable Stanford E. Reichert]						
141516	v. CITY OF CHINO, ET AL., Defendants.	CHINO BASIN WATERMASTER STATUS REPORT REGARDING UPDATE TO THE OPTIMUM BASIN MANAGEMENT PROGRAM						
17 18 19		Date: Time: Dept: S35 [Filed concurrently herewith: Declaration of						
2021		Bradley J. Herrema in Support of Chino Basin Watermaster Status Report Regarding Update to the Optimum Basin Management Program]						
22								
23								
24								
25								
26								
27								
28		. 1						
	CHINO BASIN WATERMASTER STATUS REPORT REGARDING UPDATE TO THE OPTIMUM BASIN MANAGEMENT PLAN							

1

3

4

5

6

7

8

9

10

11

12

13

14

15

16

17

18

19

20

21

22

23

24

25

26

27

28

The Chino Basin Watermaster ("Watermaster") is granted discretionary powers to develop an Optimum Basin Management Program ("OBMP") for the Basin. In the 20th year following this Court's approval of the Basin's first OBMP, Watermaster is now moving forward to refresh and update its Basin management strategies to account for physical, economic, and regulatory changes ("OBMP Update"). Watermaster intends to develop this OBMP Update with stakeholder involvement and ongoing oversight of the Court. Watermaster proposes that Court be briefed no less frequently than bi-annually to ensure that the substantial ongoing efforts (engineering, legal, outreach, and participation) are open, transparent, and consistent with the Court's direction. Watermaster respectfully requests an opportunity to appear before the Court to briefly summarize its progress to date, its proposed schedule, and to answer any questions the Court may have.

I. **BACKGROUND**

Pursuant to the Restated Judgment, Watermaster administers and oversees the implementation of the Restated Judgment. (Restated Judgment, ¶ 16.) The Restated Judgment additionally provides that Watermaster is granted discretionary powers, with the advice of the Pools and the Advisory Committee, to prepare an OBMP to maximize the beneficial use of the resources of the Chino Basin. (Restated Judgment, ¶ 41.) The goals and objectives of the OBMP were initially developed and reduced to writing by the Parties in 1999. In 2000, the Parties to the Restated Judgment ("Parties") executed the Peace Agreement, a contract among the Parties that enabled the development of the OBMP Implementation Plan. The document establishes a roadmap, complete with the time frames for Watermaster to implement tasks and projects in accordance with the Peace Agreement.

In 2007, the OBMP Implementation Plan received its first significant amendments to account for the change in recycled water use strategies for the Basin and to incorporate the final expansion of the Chino Basin Desalters and Basin Re-Operation in support of this effort. Both the original OBMP Implementation Plan and its 2007 amendment were subjected to ongoing review and reporting by the Court.

II. THE NEED FOR THE OBMP UPDATE

The OBMP Implementation Plan was initially adopted more than 20 years ago, and it was

1

3

5

7

8

9

10

11

12

13

14

15

16

17

18

19

20

21

22

23

24

25

26

27

28

last amended more than a decade ago. Since that time, Watermaster's understanding of the Basin has increased, and the present understanding of the hydrology and hydrogeology of the Chino Basin has led to the identification of new water management challenges. Climate change, salt and nutrient management, and environmental considerations have intensified water management challenges. Changes in the law, increased outside interest in Chino Basin management, external funding opportunities, and improved science and technology have led to the refinement of the Basin management goals. These drivers are described in more detail in the 2020 OBMP Update PowerPoint presentation that was provided to the Watermaster Board at is January 24, 2019 regular meeting. (Declaration of Bradley J. Herrema in Support of Chino Basin Watermaster Status Report Regarding Update to the Optimum Basin Management Plan, (hereafter "Herrema Decl."), at [¶], and attached as Exhibit "1" thereto.)

As Watermaster has the discretion to prepare an OBMP pursuant to paragraph 41, with the advice of the Advisory and Pool Committees, Watermaster is intending to proceed with the update in the same manner. An update will likely require one or more agreements, and include environmental review of any project components in accordance California Environmental Quality Act (CEQA). Like the original, the OBMP Update will set forth the framework for Watermaster basin management strategies and project implementation for the next several decades.

III. OBMP UPDATE PROCESS AND SCHEDULE

In order to obtain information and feedback from the parties and other Chino Basin stakeholders, Watermaster has planned a series of eight public listening sessions throughout 2019 to support the OBMP Update. To date, four Listening Sessions have been held (January 15, 2019, February 12, 2019, March 21, 2019, May 16, 2019) to articulate the issues, needs, and wants of the Judgement parties; draft goals; discuss drivers, trends, and implications; and discuss feedback and recommendations for activities to be included in the OBMP Update. Listening Sessions 5 through 8 are planned to be held between July 2019 and November 2019 to finalize the OBMP management goals, articulate impediments to achieving the goals and ways to remove the impediments, and develop an agreement among the Parties to fund and implement the OBMP, as updated. Watermaster anticipates the OBMP Update will be finalized in January 2020.

Based on this timeframe for completion of the OBMP Update itself, an agreement among the Parties for the implementation of the updated OBMP is expected to be finalized in March 2020. The CEQA review process for the updated OBMP can begin in February 2020. As it has in the past, it is expected that the Inland Empire Utilities Agency he IEUA will prepare the appropriate CEQA documentation for the OBMP Update. During this process, regular meetings with the Court will enable Watermaster to receive any feedback, including specific direction to facilitate the successful completion of this important effort. Ultimately, Watermaster will seek the Court's approval of the updated OBMP, along with any further direction it may wish to provide.

IV. **CONCLUSION**

Watermaster respectfully requests the Court to take notice of this Status Report and Watermaster's proposed process to update the OBMP. Watermaster plans to apprise the Court of its progress on the OBMP Update again before the end of 2019 and at least twice a calendar year until it is complete. Watermaster seeks the opportunity to summarize its efforts, discuss calendar and deliverables to the Court's satisfaction.

BRADLEY J. HERREMA

CHINO BASIN WATERMASTER

III. REPORTS/UPDATES

E. INLAND EMPIRE UTILITIES AGENCY

- 1. MWD Update (Written)
- 2. State and Federal Legislative Reports (Written)
- 3. Community Outreach/Public Relations Report (Written)





CHINO BASIN WATERMASTER ADVISORY COMMITTEE

July 18, 2019

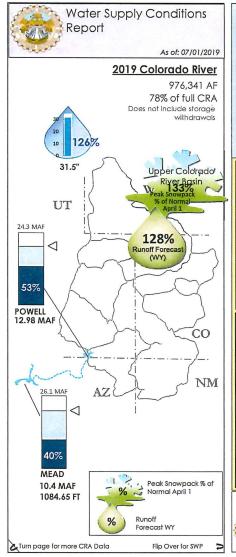
INLAND EMPIRE UTILITIES AGENCY REPORTS

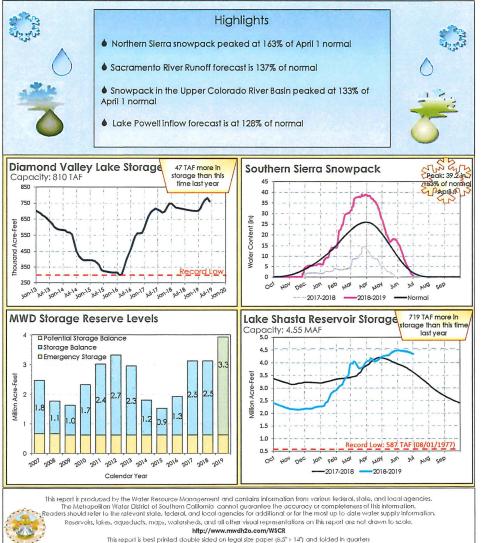
The following items are provided for receive and file.

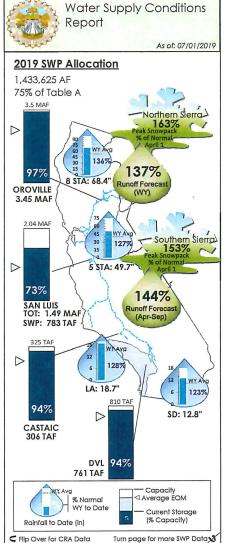
- Water Supply Conditions
- State and Federal Legislative Reports
- Community Outreach/Public Relations Report

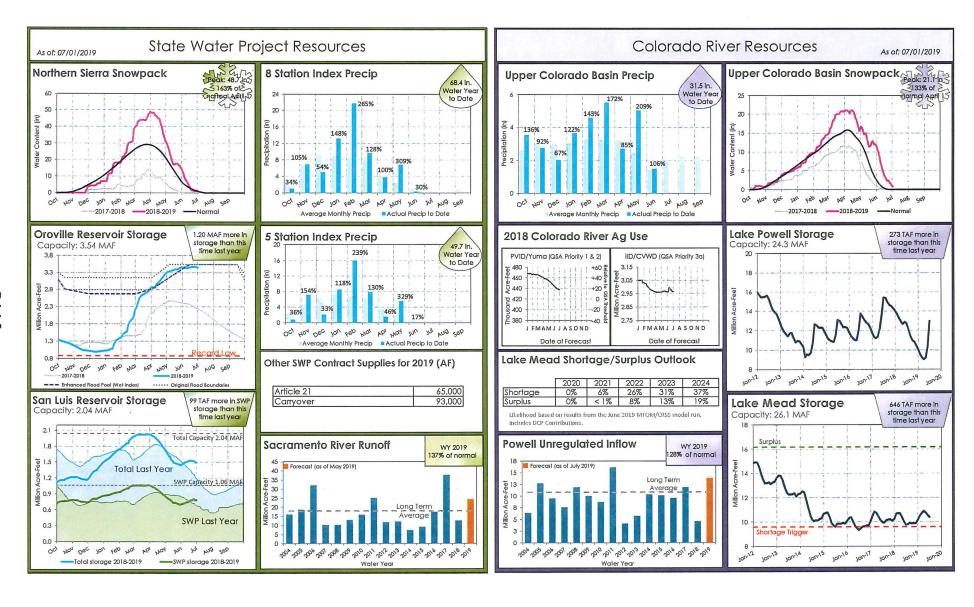
THIS PAGE

HAS
INTENTIONALLY
BEEN LEFT
BLANK
FOR PAGINATION











June 27, 2019

To:

Inland Empire Utilities Agency

From:

Michael Boccadoro

Beth Olhasso Maddie Munson

RE:

June Report

Overview:

The final State Water Project Allocation number has come in at 75 percent. The initial November allocation was 10 percent. Reservoirs remain well above average for this time of year and only four percent of the state is experiencing abnormally dry conditions.

The first state agency to hold a public meeting on the Governor's Executive Order directing state agencies to create a Water Resilience Portfolio was held by the California Water Commission. The panel of presenters included representatives from the Public Policy Institute of California, UC Santa Barbara and River Partners. Their focus was on how climate change is affecting water supply, and what the state can do about it. They all offered broad suggestions about regional cooperation and increasing groundwater storage, but there was very little discussion about actual concepts to be included in the portfolio. They will hold another listening session in August.

The most significant water legislation still pending before the Legislature is Senate Bill 1. The measure seeks to backstop federal environmental rollbacks. SB 1, by President pro Tem Toni Atkins (D-San Diego), is facing some serious opposition by a strong coalition of water, business and agricultural interests, including the State Water Contractors, MWD, the California Chamber of Commerce, the California Farm Bureau Federation, and others. The concern if that the bill could freeze regulations and permits in place a of January 2017. If this were to occur, the voluntary settlement agreements (VSAs) between the state, water users and the environmental community that have been in the works for many months would fall apart. The VSAs are important to state water contractors because they are an alternative to the unimpaired flows proceedings that proceeded the VSAs at the State Water Resources Control Board. Because this is a priority bill of the pro Tem's, it is especially difficult.

The FY 2019-2020 budget was passed by the Legislature, but there are still some lingering issues being worked out in the trailer bill process. The big news is that the Safe and Affordable Drinking Water issue seems to be near completion. The final agreement is for a \$130 million continuous appropriation from the Greenhouse Gas Reduction Fund (GGRF), however the implementing legislation to create the funds must still be passed.

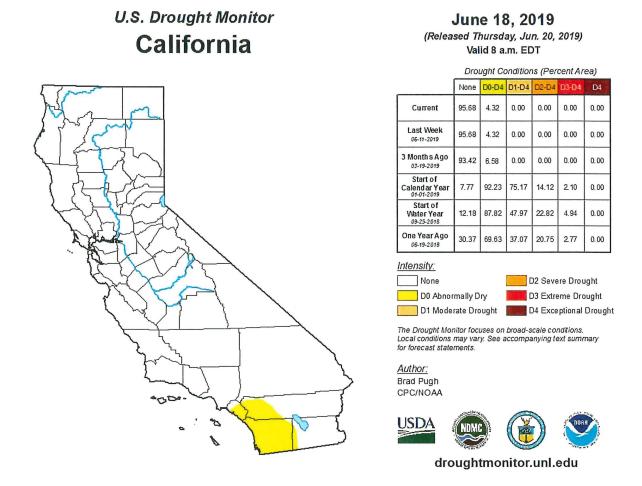
The legislature is in the final push to meet the second house policy committee deadline, July 12, before they go on a month-long recess. They will return on August 12 for four weeks of session before adjourning until January.

THIS PAGE

HAS
INTENTIONALLY
BEEN LEFT
BLANK
FOR PAGINATION

Inland Empire Utilities Agency Status Report – June 2019

Water Supply Conditions



The Department of Water Resources (DWR) recently increased the 2019 State Water Project (SWP) allocation to 75 percent from 70 percent. This is the final allocation for the calendar year. The initial allocation in November 2018 was 10 percent.

California's reservoirs continue to remain above their historical average thanks to the more than 30 atmospheric rivers since the start of the water year. Earlier this month, the statewide Sierra snowpack was 202 percent of normal. It's California's fifth largest snowpack dating back to 1950.

Lake Oroville, the SWP's largest reservoir, is currently at 98 percent of capacity and 118 percent of average for this time of year.

Even in wet years, a 100 percent allocation is rare due to Delta pumping restrictions to protect threatened and endangered fish species. The last time the Project was able to allocate 100 percent was 2006.

The 2019 allocation of 75 percent amounts to 3,145,105 acre-feet of water.

Last year at this time, about 70 percent of the state was experiencing abnormally dry conditions. This year, that number is only 4 percent of the state in dry conditions.

CA Water Commission Conducts Listening Session on Water Resilience Portfolio

The first state agency to hold a public meeting on the Governor's Executive Order directing state agencies to create a Water Resilience Portfolio was held by the California Water Commission. The Director of the Governor's Water Portfolio Program, Nancy Vogel, offered no detail on an outline of the plan or any specific topics to be discussed. She was in attendance to listen to stakeholders.

The Public Policy Institute of California (PPIC) was the first panelist and focused on the effects of climate change on California water supply and management. They cited, and used the same presentation, from their September 2018 report "Managing Drought in a Changing Climate." Their recommendations include:

- Planning ahead for climate change at the local and regional levels by strengthening Urban Water Management Plans and Groundwater Sustainability Plans.
- Upgrading the water grid by improving capacity and conveyance and storage; modernize and integrate operations.
- Updating water allocation roles for equitable and efficient allocation during dry times and promote capture and storage during wet years. This includes controversial environmental water budgets.

John King from River Partners spoke about integrated flood management, mostly in the San Joaquin Valley.

Bob Wilkinson, professor emeritus from UCSB, offered broad comments aimed at framing considerations for developing resilience strategies. He focused on the benefits of multi-benefit approaches and asked the question if the goal is to get more water or is it funding ways to meet demands for water services in cost-effective, equitable ways while avoiding environmental impacts and restoring natural systems.

One of Chairman Quintero's significant points was the need for integrated water management. While he didn't specifically talk about the IRWM program, he talked extensively about the importance of regional collaboration.

The Water Commission will meet again in August for another listening session. Panelists have not been announced. Statewide organizations such as ACWA and WateReuse are working on proposals to submit to the administration.

SB 1 (Atkins)

As previously reported, SB 1 by pro Tem Atkins, is an attempt to backstop any environmental regulations the Trump administration tries to roll back. The State Water Contractors and other water agencies have raised serious concerns about key provisions of the bill. A coalition of business (California Chamber of Commerce) and water interests has formed to try to secure amendments to address those concerns.

The main opposition argument is that the language would handcuff the CA Department of Fish and Wildlife (DFW) from being able to apply new science, new adaptive management practices or consider current hydrologic conditions, by locking in the current biological opinions, incidental take permits in

place as of January 19, 2017. It would also allow the state to add federally listed endangered species to the California Endangered Species Act, bypassing the whole public process.

Locking these permits in place would essentially end any discussion of voluntary settlement agreements (VSAs). The VSA process began after the State Water Resources Control Board issued a draft plan for 40 percent unimpaired flows on the San Joaquin River (a second phase would consider unimpaired flows on the Sacramento River). Massive backlash led to the start of talks to create VSAs. VSA talks have been fruitful and are close to completion. The VSAs will rely on a series of measures to sustainably manage flows, restore habitat and protect native species. If the 2017 rules are locked into place, the VSAs would fall apart and the state would have to start at the beginning the unimpaired flows process again.

The proponents of the bill, lead by the Defenders of Wildlife, are believed to be seeking these changes because they are unhappy with the VSAs and because they would like to get two species, orca whales and steelhead trout, listed under the CA Endangered Species Act.

Because this bill is by the pro Tem, and clearly a top priority for her as it is the first bill introduced in the year, opponents know that defeating the bill is unlikely. The oppose unless amended coalition, including MWD, ACWA and the State Water Contractors, has offered a set of amendments that would take care of their opposition without compromising the pro Tem's goal of protecting California from any rollback on environmental regulations. The Newsom administration has gotten involved because of the implications for the VSAs and is trying to bring parties together to come up with a solution.

The bill is moving through the Assembly, with members asking some tough questions, but ultimately supporting the bill because it is a priority of the pro Tems. At this point in the legislative process it seems the only way to get the necessary changes is with the help of the administration, who has a vested interested in seeing the VSAs succeed.

Legislative Update

June was a busy legislative month with bills in their second house policy committees and the 2019-2020 budget passing before the June 15 deadline. Policy committees are feverishly meeting to report out bills ahead of the July 12 deadline, which coincides with the start of the month-long summer recess. When members come back on August 12, they will have exactly one month to finish business before the first year of the two-year session ends and members return to their districts until January.

Clean, Safe and Affordable Drinking Water:

One of the big-ticket negotiation items between the Senate, Assembly and the Governor was how to tackle the safe and affordable drinking water issue. As reported in previous reports, the Governor released a trailer bill language that closely follow SB 623 (Monning, 2018). The trailer bill language, similar to SB 623, included a \$00.95 per month charge on residential water customers, with the charge increasing for commercial and industrial customers. The proposal also included fees on agriculture and enforcement protection for ag. The Governor's trailer bill proposal was debated in both budget sub committees but neither house adopted that option.

The Senate passed a majority-vote option that was expected to come from Pro Tem, Toni Atkins. This proposal was a \$150 million per year continuous appropriation from the General Fund. There were no enforcement protection provisions for ag. The Senate tied SB 200 (Monning) and SB 414 (Caballero) to the appropriation as well. SB 200 is the technical bill that would establish the fund and set rules for its use. SB 414 is Eastern MWD's Small System Water Authority Act of 2019.

The Assembly deferred action to the legislative process. Their vehicle is AB 217 (E. Garcia, D-Coachella). AB 217 originally included several options for funding including a trust, a residential fee, and fees on agriculture. The latest version of the bill included a fee for residential and commercial water users and a fee on agriculture. The bill differs from the Governor's proposal because it does not include enforcement protections for agriculture and in fact allows the Attorney General to access the funds collected from ag to be used to prosecute individual dairy or ag operations for legacy contamination. The ag community has been supporting the Governor's proposal and is now in strong opposition to AB 217.

Negotiations over the issue were left to the "Big Three," the Governor, the Speaker and the Pro Tem as they worked out the final major issues of the budget.

The final compromise approved by the conference committee:

- FY 19-20—in main budget bill
 - o \$100 million in Greenhouse Gas Reduction Funds for Safe Drinking Water
 - o \$30 million General Fund for Safe Drinking Water
- FY 2020-FY 2035- In Budget Trailer Bill
 - o 5% GGRF continuous appropriation from GGRF
 - o General fund backstop if GGRF does not produce \$130 million
 - o \$130 million cap
- \$3.4 million General Find for SWRCB administrative costs

After the Budget Conference Committee met and voted out the compromise version of the safe and affordable drinking water package, all that was left to do was pas the trailer bill that had the continuous appropriation language. Both the Senate and the Assembly introduced trailer bills on the matter with different details. Both contained the funding pieces described above, but the Assembly added language that would permit for systems with secondary contaminants to apply for the funding. Secondary contaminants are any chemical in water, basically allowing any water system to apply for this funding. While water agencies are always looking for new sources of funding, most agree that this \$130 million is to solve the safe and affordable drinking water issue specifically, and are therefore supporting the Senate version of the trailer bill.

On Thursday, June 26 (the day this report was submitted) the Senate voted to amend SB 200. (Monning). The amendments are not in print yet, but it is believed that SB 200 is the final compromise between the two houses and will be substantially similar to the Senate trailer bill. It is also believed that the bill will be heard in the Assembly Safety and Toxic Materials Committee on July 2. An urgency clause was added to the bill, making it a 2/3 vote. With the belief that this is the final compromise, it is expected that the bill will pass.

SB 414 (Caballero): Small System Water Authority Act of 2019: SB 414 is Eastern Municipal Water District's re-introduction of AB 2050 (Caballero) from 2018. The bill seeks to address the drinking water issue by enhancing long-term sustainable systems. SB 414 looks at how to manage districts with failing water systems and establish a new category of public water agency by way of merging formerly non-compliant drinking water systems in order to sustainably provide the technical, managerial, and financial capabilities necessary to ensure the consistent delivery of safe drinking water. A similar measure was vetoed in 2018. The bill got tied to the Senate package for safe and affordable drinking water, but was ultimately not considered in the final package, so it is back on the regular policy committee track. The bill has its first Assembly hearing in the Environmental Safety and Toxic Materials Committee on July 2.

Recycled Water:

AB 292 (Quirk): AB 292 builds on previous legislation, AB 574 (Quirk, 2017) which IEUA supported, and recent work by the SWRCB to remove the terms "direct potable reuse" and "indirect potable reuse" in state code in order to better align the terms with how the water agencies are using recycled water. AB 574 (Quirk) created four distinct types of potable reuse projects — "Indirect Potable Reuse for Groundwater Recharge", "Reservoir Water Augmentation", and Direct Potable Reuse, which includes two subcategories, "Raw Water Augmentation" and "Treated Drinking Water Augmentation." With the more precise definitions added by AB 574, the terms "indirect" and "direct" only add to confusion about potable reuse and proposed projects. The term "Direct Potable Reuse" also implies that purified recycled water is going directly into the drinking water supply, which is not the case with Raw Water Augmentation projects. For example, opponents of a groundwater recharge project in the Central Coast incorrectly labeled the project "Direct Potable Reuse" and the confusion in the statute made this difficult to correct. This bill is sponsored by WateReuse California. The bill passed out of the Assembly without a single no vote. Senate Environmental Quality also passed the bill out unanimously and will be considered by the Natural Resources and Water Committees on July 9.

AB 1180 (Friedman): AB 1180 will require the SWRCB to update the state's non-potable recycled water regulations by 2023. These regulations have not been revised since 2000. An update to these regulations, incorporating the knowledge and lessons learned from nearly two decades of non-potable water recycling, will help the state to achieve its ambitious goals for recycled water use. The bill also promotes recycled water use for dual plumbed building and for commercial, industrial and institutional (CII) uses by requiring the Water Board, through its update of Title 17 backflow regulations, to include the use of a change over device, such as a swivel ell. This bill is also sponsored by WateReuse. The bill passed out of the Assembly without a single no vote and was passed out of the Senate Environmental Quality Committee on June 5.

State Water Project:

SB 204 (Dodd): SB 204 originally sought to insert additional transparency and the sharing of information regarding future State Water Project Contract Amendments, If successful, this bill would have significantly delayed action on water conveyance and would be detrimental to any future SWP contract amendments. MWD and the State Water Contractors sought amendments to limit the timelines set in the bill so there wouldn't be an open-ended window in which the contracts could be delayed. The bill had an initial hearing in the Senate Natural Resources and Water Committee where it faced serious pushback, mostly from Southern California members. After the pushback the Senator agreed to work with stakeholders, something he was reluctant to do before the hearing, as the bill moves through the process. The Senator failed to address MWD and SWC concerns and they moved to a full oppose position. The author took significant amendments to get out of the Senate Appropriations Committee. The amendments remove the provisions requiring hearings by the budget committee before contracts can be approved, among other amendments. The amendments satisfied concerns of MWD and the Contractors and they have removed their opposition. The bill was scheduled for a hearing in the Assembly Water, Parks and Wildlife Committee, but it was abruptly cancelled because the bill was made into a two-year bill. WCA will continue to track this bill very closely next year to ensure the unacceptable provisions aren't reinserted into the bill.

THIS PAGE

HAS
INTENTIONALLY
BEEN LEFT

BLANK
FOR PAGINATION



Date:

June 26, 2019

To:

Inland Empire Utilities Agency

From:

John Withers, Jim Brulte

Re:

June 2019 Activity Report

- 1. This month Jim Brulte and John Withers participated in the monthly senior staff meeting which was attended by senior Executive Management Team staff.
- 2. Regional Contract
 - Reviewed the activities to date regarding the regional contract
 - Discussed the various stakeholders and the concerns by stakeholder members
 - Discussed the regional water allocation issue and impacts and perception by member agencies
- 3. Biennial Budget
 - Discussed recycled water interties
 - Reviewed issues raised by advisory committee related to water ownership
- 4. Chino Basin Program
 - Reviewed the preliminary design report workshops
 - Discussed the upcoming joint IEUA/Watermaster Board meeting
- 5. Rate Study
 - Discussed third workshop
 - Discussed proposed draft connection fees and approach to implementation and political adoption process
- 6. Discussed personnel changes and potential impacts on IEUA
- 7. Member Questions and Answers
 - Answered questions from IEUA Board members and the GM since the meeting

THIS PAGE

HAS
INTENTIONALLY
BEEN LEFT

BLANK

FOR PAGINATION

INNOVATIVE FEDERAL STRATEGIES, LLC

Comprehensive Government Relations

MEMORANDUM

To:

Kathy Besser

From:

Letitia White, Jean Denton, Drew Tatum, Shavenor Winters

Date:

June 28, 2019

Re:

June Monthly Legislative Update

Status of FY20 Appropriation Bills, The House Passes Minibuses

The House has continued to make significant progress on the fiscal year 2020 appropriations bills, passing 10 of the 12 measures before the end of June.

Earlier this month, the House passed the first fiscal year 2020 appropriations minibus consisting of the Defense, Labor-HHS, State-Foreign Ops and Energy and Water Appropriations bills by a vote of 226 to 203. No Republicans voted for the package and 7 Democrats joined them in opposition.

The measure now heads to the Senate.

The House also voted on and passed its second fiscal year 2020 minibus appropriations package (H.R. 3055) including the Agriculture-FDA, Commerce-Justice-Science, Interior-Environment, Military Construction-VA and Transportation-HUD appropriation bills. In total, 290 amendments were made in order for floor consideration. Among the amendments made in order, the following were ultimately adopted with the final bill:

- An amendment to shift funding to oppose the Federal Bureau of Prisons' (BOP) use of contracted private prison facilities for detention and immigration enforcement;
- An amendment to bar the use of funds to enforce the Trump administration's "zero-tolerance" immigration policy, which directs the Justice Department to prosecute all illegal crossings at the U.S.-Mexico border; and,
- An amendment to shift \$5 million within state and local law enforcement funds for targeted violence prevention training.

The House passed the bill by a vote of 227 to 194. A united Republican Conference was joined by only one Democrat in opposing the legislation.

The House also passed the fiscal year 2020 Financial Services appropriations bill (H.R. 3351). The \$24.6 billion bill would boost funding for the Treasury and the Internal Revenue Service.

The two measures that have not yet received consideration on the floor of the House include the Legislative Branch and Homeland Security Appropriations bills.

House leadership has kept open the possibility that it will take up the Legislative Branch appropriations bill (H.R. 2779) soon. The legislation was originally included in the first fiscal

year 2020 appropriations minibus, but it was pulled over disagreements surrounding an automatic cost of living adjustment for Members of Congress.

Speaker Nancy Pelosi (D-CA) also left the door open to consider the Homeland Security appropriations bill as well, but it is expected to face hurdles to receive enough votes from Democrats if Republicans remain united in their opposition to the appropriations bills.

The House passed measures now head to the Senate, where the Senate Appropriations Committee continues to make slow progress as it has yet to introduce a single fiscal year 2020 appropriations bill. Senate Appropriations Committee Chairman Richard Shelby (R-AL) has indicated he planned to see if a budget caps deal could be reached before his committee moved forward marking up appropriations measures. Since the Senate did not reach an agreement before the July 4th recess began, Shelby indicated the Senate would likely "deem" a topline number so the committee could begin markups.

A table with the status of the 12 annual spending bills is included below:

	Approved by the	Approved by		
	House	Senate	Passed	Passed
	Appropriations	Appropriations	Full	Full
Spending Bill	Committee	Committee	House	Senate
Agriculture	6/4	n/a	6/25	n/a
CJS	5/22	n/a	6/25	n/a
Defense	5/21	n/a	6/19	n/a
Energy and Water	5/21	n/a	6/19	n/a
Financial Services	6/11	n/a	6/26	n/a
Homeland Security	5/11	n/a	n/a	n/a
Interior	5/22	n/a	6/25	n/a
Labor/HHS	5/8	n/a	6/19	n/a
Legislative Branch	5/9	n/a	n/a	n/a
MilCon/VA	5/9	n/a	6/25	n/a
State-Foreign Ops	5/16	n/a	6/19	n/a
Transportation-HUD	6/4	n/a	6/25	n/a

White House Threatens Veto of House Minibus Packages

The White House has released several Statement of Administration Policy (SAP) announcements in recent weeks, which are official statements from the administration that signal the administration's support or opposition of legislation before the House and Senate.

The White House SAP took issue with several provisions included the House's first passed fiscal year 2020 appropriations minibus consisting of the Defense, Labor-HHS, State-Foreign Ops and Energy and Water Appropriations. The Administration expressed concern over "problematic language that would prohibit the transfer and execution of funds to improve Nation's border security, and that would otherwise impede immigration enforcement", charter schools, and several defense and foreign operation funding streams, and issued a veto threat.

IFS Monthly Report 2 | Page

In addition, the White House is also threatening to veto H.R. 3055, the second minibus appropriations package consisting of Commerce, Justice, Science, Agriculture, Rural Development, Food and Drug Administration, Interior, Environment, Military Construction, Veterans Affairs, Transportation, and Housing and Urban Development Appropriation bills.

In the SAP, the Administration contends that Democrats and the minibus are using a misguided framework, wherein increases to defense spending must be matched or exceeded by increases to non-defense spending. In addition, the Administration took issue on the "problematic provisions implicating key Administration priorities, including provisions that would prohibit the use of FY 2020 or prior-year military construction funding to design, construct, or carry out projects along the southern border".

Within the appropriations bill that would fund the Department of Interior, the Administration is concerned that the bill provides no funding to support the reorganization of DOI, an initiative focused on making DOI more efficient and responsive to the public. The Administration strongly opposes efforts to block these important and bold reforms.

The SAP also highlights the Administration's opposition to the \$3.6 billion provided in the bill for the Community Development Block Grant program, as it feels the program is not well-targeted to the most distressed areas and has not demonstrated measurable impacts on communities.

The SAP addresses other grievances within the minibus, including grants related to the California High Speed Rail Authority, and should the bill be brought to the White House as is, President Trump's advisors would recommend that he veto the measure.

Senate Defense Authorization Makes Changes to PFAS Regulations

Right before the Senate adjourned for the July 4th recess, lawmakers passed their version of the annual National Defense Authorization Act, 2020 by a vote of 86-8. Due to do the amount of time it takes the Senate to dispense with amendments, only three amendments were considered to the legislation while it was on the floor, and only two of the amendments were adopted.

Of the adopted amendments, the Senate cleared a substitute amendment that included the next of more than two dozen amendments offered by lawmakers. Senate leaders from both sides of the isle worked together to clear a package of amendments that enjoyed bipartisan support, which considerably reduced the amount of time it would take the Senate to consider the legislation.

Included in the substitute amendment was sweeping language to address per- and polyfluoroalkyl substances, or PFAS. These chemical are used in nonstick coating, firefighting foams, and some food packaging. They are especially valuable as a protective coating because of their resistance to breaking down in the environment.

That same resistance poses a contamination problem for drinking water supplies, particularly in areas near military bases where the PFAS chemical are used in firefighting foam during training exercise. Exposure to these chemicals has been linked to health problems such as low birth

IFS Monthly Report 3 | Page

weight, testicular and kidney cancer, and liver damage, plus immune system and thyroid effects, according to studies cited by the EPA.

The amendment includes provisions that would force the EPA to set nationwide drinking water regulations for at least some PFAS chemicals within two years. The agency has been working on PFAS contamination issues for years, but hasn't yet determined whether it will set nationwide standards, let alone when.

If and when the agency sets these standards, every water utility in the country would have to test their water for the presence of PFAS chemicals and then take action if PFAS concentrations rise too high.

Additionally, the Senate's defense bill would add PFAS chemicals to the Environmental Protection Agency's Toxics Release Inventory, which would require companies using or transporting these chemicals to report this activity to the agency.

It would also require the U.S. Geological Survey to sample water bodies nationwide to determine the extent of PFAS contamination. And it would also allow the Defense Department to partner with civilian water utilities to clean up water contamination.

The Senate ultimately didn't adopt an amendment to the bill that would have forced the Air Force to reimburse utilities for the costs of PFAS clean up, a major issue in states such as New Mexico, which is currently suing the Air Force over aquifer contamination there.

The bill also doesn't require the EPA to designate PFAS chemicals as hazardous substances, which would make it easier to recover cleanup costs from the military through the federal Superfund process.

The House Armed Services Committee approved its own version of this annual defense bill (H.R. 2500) several weeks ago, and it also includes some provisions that affect PFAS regulation. But that bill isn't expected to come to the House floor until after the Independence Day recess.

Congressional Leaders, White House Officials Fail to Reach Budget Deal

Congressional leaders from both parties and senior White House officials emerged from a meeting in Speaker Nancy Pelosi's office on Wednesday, June 19 without a deal on raising spending caps and the debt limit.

The meeting included Speaker Pelosi, Senate Democratic Leader Chuck Schumer (D-NY), Senate Majority Leader Mitch McConnell (R-KY) and House Minority Leader Kevin McCarthy (R-CA), as well as senior lawmakers from the Senate and House Appropriations committees.

Treasury Secretary Steven Mnuchin and acting White House Chief of Staff Mick Mulvaney represented the White House.

Congress and the White House have a few more months to go before the new fiscal year starts on October 1, but lawmakers are eager to take the prospect of another government shutdown off the table sooner rather than later.

In a joint statement, Speaker Pelosi and Leader Schumer seemed to put the blame on the administration for impeding progress. "If the House and Senate could work their will without interference from the President, we could come to a good agreement much more quickly," the statement said.

If an agreement isn't reached to raise the spending caps, an automatic sequestration of government funds could lower government funding levels by some 10 percent in the next fiscal year. Additionally, absent an agreement, the House and Senate would unlikely be able to agree to spending legislation, which could trigger a government shutdown or require the passage of a continuing resolution (CR)—putting federal spending on autopilot.

Secretary Mnuchin, who attended the meeting, laid out the GOP's Plan B if no deal is reached. That plan would freeze current spending levels and prevent deep spending cuts from going into effect if no agreement is reached before the end of September.

Pelosi and Schumer said they were committed to avoiding a CR but ensuring the full faith and credit of the U.S. government.

The deadline for addressing the debt limit is expected sometime in September. Failure to act on it would cause the U.S. government to default on its debt, which would lead to extreme volatility in global financial markets.

Some Republican lawmakers would prefer Secretary Mnuchin take the lead in representing the White House, as they see him being more amenable to a two-year spending deal that would also raise the debt limit.

Acting Chief of Staff Mulvaney, on the other hand, is viewed as resistant to striking a two-year deal, which would take the prospect of another government shutdown off the table until after the 2020 election. Mulvaney was a founding member of the conservative House Freedom Caucus and an outspoken critic of big budget deals that swell the federal deficit.

U.S.-Mexico Border Strain and Immigration Takes Center Stage

The head of U.S. Border Patrol defended using military personnel at the U.S.-Mexico border, saying extra resources are needed "as long as we face this crisis" of an influx of migrants.

Speaking at a House Homeland Security hearing earlier this month, Border Patrol Chief Carla Provost said apprehensions and drug seizures at the border have become "overwhelming." She said agency officers are already working 50 hours a week, and in some cases, she must ask them to work more in a physically and emotionally demanding role.

U.S. Customs and Border Protection reported 593,507 apprehensions at the border from October through May, including 332,981 traveling in family units.

Committee Democrats led by Border Security Subcommittee Chairwoman Kathleen Rice of New York acknowledged the influx of migrants, but questioned agency decisions "to take trained border patrol agents away from their jobs that they are trained to do and have them do different things that independent contractors could be hired to do."

Congress has passed the Administration's spending request to bolster resources at the U.S.-Mexico border to address the ongoing humanitarian crisis.

However, following the passage of the Senate border bill supplemental appropriation, Speaker Nancy Pelosi (D-CA) presented the Senate with changes by releasing an amended Senate bill that limits how long children can be held, enforces high standards for "influx" facilities, and requires immediate notification of any child deaths in U.S. custody. However, House Democrats failed to gain concessions from the Senate and White House on their border funding bill leaving the House to rely mostly on Republican votes to pass the Senate's \$4.6 billion version of the bill. The House passed the measure 305-102, with 176 Republicans and 129 Democrats supporting the measure. The Senate passed the measure 84-8 on Wednesday.

Adding to the immigration policy discussions, this month the President threatened to deport "millions" of undocumented immigrants. However, the President called off the deportations hours before they were set to begin citing, a request from Democrats. He also explained via a tweet that he had "delayed the Illegal Immigration Removal Process (Deportation) for two weeks to see if the Democrats and Republicans can get together and work out a solution to the Asylum and Loophole problems at the Southern Border."

Prior to that, U.S. Immigration and Customs Enforcement agents had been poised to start attempting to act on final deportation orders for approximately 2,000 people in 10 cities.

August Recess Under Threat

The lack of a spending deal with fewer than 20 legislative days remaining until the August recess is prompting some GOP senators to discuss the possibility of cutting short the Senate's August break.

Senator David Perdue (R-GA), who is up for reelection next year, said he will ask Senate Majority Leader Mitch McConnell to consider trimming the annual recess in order to tackle government spending bills.

The effort to shorten the recess was successful in 2018 after Perdue and other lawmakers sounded the alarm on a pileup of spending measures. This year, the Senate is even further behind schedule on its to-do list.

Senators have done little legislating this year and still have on their agenda the highway reauthorization and the annual appropriations bills.

IFS Monthly Report 6 | P a g e

"We only have 19 working days between now and the end of July. If we don't stay here in August at least some of the time, it's hard for me to believe we're going to get all of this appropriated by Sept. 30," Perdue said, citing the end of the fiscal year.

McConnell canceled much of the August recess last year after coming under pressure from colleagues who said the Senate needed to catch up on its backlog of work.

As discussed above, the Senate Appropriations Committee hasn't advanced any spending bills this year, while the House Appropriations panel has already voted on all 12 annual spending measures.

The Senate committee last year had voted on seven of the annual spending bills by mid-June and all 12 by the end of June.

This year's Senate is far behind that pace largely because of a failure to reach a deal with the White House and Democrats in the House on budget caps. The House has moved ahead despite the lack of top-line fiscal numbers.

The Senate has spent most of 2019 voting on Trump's judicial and executive branch nominees.

States Work to Block Military Funds for Border Wall

California and New Mexico are asking a federal judge to permanently block President Trump from using military funds to build a border wall in those states.

In a court filing, attorneys for the states asked Judge Haywood Gilliam to rule against the Trump administration in their efforts to build a border wall in their states, claiming that it will cause lasting harm to the environment and will infringe upon those states' rights.

The filing notes that Gilliam found in a prior ruling that states seeking to stop Trump from using military funds for a border wall are likely to win their lawsuit. The motion relates to \$2.5 billion in Department of Defense (DOD) funds that the president has tapped to build the border wall.

California and New Mexico both request that this Court declare that the transfer and use of DOD funds toward Defendants' proposed border wall is unlawful and unconstitutional," the court document reads, calling for Gilliam to issue an injunction.

Gilliam, an Obama appointee, ruled last month to grant a preliminary injunction to stop Trump from using some Pentagon funds for a border wall. The president declared a national emergency earlier this year to divert those dollars toward a border wall.

Trump issued the order at the end of a record 35-day-long partial government shutdown after Congress refused to include his requested amount of funding for border security in a government spending bill.

IFS Monthly Report 7 | Page

Innovative Federal Strategies LLC

Several lawsuits have been filed to challenge Trump's authority to divert the military funds, arguing that only Congress has the authority to allocate federal funds.

Disaster Bill Passes House and Senate, Signed by President

The House on Monday, June 3, passed a \$19.1 billion disaster relief package, finally sending legislation to the White House that had been repeatedly blocked by lone Republican lawmakers over the Memorial Day recess.

The legislation was approved in a 354-58 vote.

The measure includes funding for communities hit by various natural disasters across the country. It also includes \$900 million in aid to Puerto Rico, funding that was initially opposed by President Trump as being too much.

The measure passed the Senate in an 85-8 vote in late May.

President Donald Trump on Thursday, June 6 signed a \$19.1 billion disaster aid bill after delays stalled the measure from getting passed.

Grijalva Asks Trump to Explain Vacancies at the Interior Department

House Natural Resources Chairman Raul Grijalva (D-AZ) has asked President Donald Trump to explain why 59 percent of leadership positions at the Interior Department have yet to be filled.

Among those empty slots are directors of the Bureau of Land Management, National Park Service, U.S. Fish and Wildlife Service, Bureau of Ocean Energy Management, and the Office of Surface Mining Reclamation and Enforcement. The Interior Department also still doesn't have a deputy secretary or special trustee for American Indians.

The White House didn't immediately respond to a request for comment after the release of the June 12 letter.

The administration is "abdicating its constitutional duty to nominate qualified individuals into these important roles, instead enlisting individuals in 'acting capacity' who are more loyal to a political agenda than the missions of the agencies and departments they should be leading," Grijalva wrote.

The Arizona Democrat asked Trump to send a detailed timeline of all Interior nominations that are either vacant or held by someone in an acting capacity. Some Interior nominees have begun moving through the Senate confirmation process.

For example, Robert Wallace, Trump's pick to become the assistant secretary for fish, wildlife, and parks, had two confirmation hearings earlier this month.

Daniel Jorjani, the administration's nominee for the department's solicitor, and Mark Greenblatt, the Interior inspector general nominee, both had a Senate confirmation hearing in May.

IFS Monthly Report 8 | Page

Innovative Federal Strategies LLC

Farmers Ask EPA to Curb How Water Law Affects Some Streams

Farmers and ranchers want the Trump administration to only apply federal clean water protections in an upcoming rule to streams that run at least three months a year.

Todd Fornstrom, president of the Wyoming Farm Bureau, made a case for a clearer definition of "intermittently flowing streams" in his written testimony to the Senate Environment and Public Works Committee June 12. The committee is examining the administration's 2018 rewrite of the Obama-era rule defining the scope of the Clean Water Act over waterways.

Fornstrom—who testified on behalf of the American Farm Bureau Federation—argued that a more precise definition was needed to provide clarity on what's covered by the Environmental Protection Agency. He said the farmers and ranchers would face less federal overreach if the phrase "certain times of the year" in the Obama-era rule is replaced with a concrete duration of time of continuous surface flow, for example 90 days.

The EPA and the U.S. Army Corps of Engineers are sifting through hundreds of comments to rewrite the 2015 regulation, which defined where Clean Water Act protections would apply.

The December 2018 proposal, which the agencies expect to issue in August in final form, stopped short of defining intermittent streams. Instead, they described it as "surface water flowing continuously during certain times of a typical year."

Meanwhile, the Obama administration's 2015 Clean Water Rule only remains in effect in about half the country, and is blocked in the other half, including Wyoming.

THIS PAGE

HAS
INTENTIONALLY
BEEN LEFT
BLANK
FOR PAGINATION

	Bill Number (linked to the legislation on Congress.gov)	Sponsor/ Cosponsor	Title and/or Summary	Summary/Status	Latest Action
P137	n/a		Status of the 12 annual appropriations bills in the House	The House has passed 10 of its 12 annual appropriations bills in three pieces of legislation. The first 9 passed in 2 separate minibus packages and the final bill went on its own. The two remaining bills have advanced through the House Appropriations Committee and await action by the full House.	H.R.2740, First minibus (passed 226 - 203): Defense; Energy and Water: Labor-HHS; and State-Foreign Operations. H.R.3055, Second minibus (passed 227 - 194): Agriculture; Commerce-Justice-Science; Military Construction - VA; Interior-Environment; and Transportation-HUD. H.R. 3351, Stand alone legislation (passed 224-196): Financial Services. Not yet completed: Homeland Security; and Legislative Branch.
	n/a		Status of the 12 annual appropriations bills in the Senate	The Senate has not yet introduced or passed any of its twelve annual appropriations bills.	Senate Appropriations Committee Chairman Richard Shelby indicated that if an agreement was not reached before the July 4th recess, the Senate would likely "deem" a topline number to begin considering appropriations bills.

	Bill Number (linked to the legislation on Congress.gov)	Sponsor/ Cosponsor	Title and/or Summary	Summary/Status	Latest Action
	H.R. 1764	Rep. John Garamendi (D-CA)	The bill to amend the Federal Water Pollution Act	The legislation would amend the Federal Water Pollution Control Act with respect to permitting terms, and for other purposes.	Introduced on March 15 and then referred to the Subcommittee on Water Resources and Environment. This legislation has bipartisan cosponsorship.
P138	S. 1790	Sen. Jim Inhofe (R-OK)	2020 Note: Included a rider on PFAS	The National Defense Authorization Act, 2020 is the annual authorization for Defense programs. This year, the legislation included legislation aimed at addressing the risks and challenges associated with per- and polyfluoroalkyl substances (PFAS). This provision will ensure that the EPA sets a national drinking water standard for PFAS and PFOS. It will also require industrial manufactures and users to notify the public when PFAS chemicals are released into the environment. The EPA will also have to issue guidance on how to dispose of and destroy PFAS. The legislation also provides authorization for funding for monitoring and sampling, and requires better interagency coordination on PFAS chemicals.	Passed the Senate on Thursday, June 27, 2019, though an amendment vote was held the following day.

	Bill Number (linked to the legislation on Congress.gov)	Sponsor/ Cosponsor	Title and/or Summary	Summary/Status	Latest Action
	H.R.1497	Water Quality Protection and Job Creation Act of 2019	Rep. Peter DeFazio (D-OR)	Reauthorizes sections of the Federal Water Pollution Control Act that provide grants to States and interstate agencies, including: State Management Assistance: Section 106(a); Watershed Pilot Projects: Section 122(c); Alternative Water Source Projects Pilot Program: Section 220(d); Sewer Overflow and Stormwater Reuse Municipal Grants: Section 221(f)1); and State Water Pollution Control Revolving Funds.	Introduced on March 6 and referred to the House Committee on Transportation, Subcommittee on Water Resources and Environment
P139	H.R. 1508	Rep. Blumenauer (D-OR)	Move America Act of 2019	The measure would amend the Internal Revenue Code of 1986 to provide for Move America bonds and Move America credits.	Introduced on March 5 and then referred to the House Committee on Ways and Means. Note: All tax issues are likely to be addressed as part of a larger tax package. The Ways and Means Committee is considering forming a tax extenders package, which would be the most likely venue for this legislation.

	Bill Number (linked to the legislation on Congress.gov)	Sponsor/ Cosponsor	Title and/or Summary	Summary/Status	Latest Action
P140	H.R. 2960 / S	Rep. Marcy Kaptur (D-OH) / Sen. Lamar Alexander (R-TN)	Energy and Water Development Appropriations Act, 2020	FY20 Energy and Water Appropriations bill includes funding for the Department of Energy, Bureau of Reclamation (Interior), Army Corps of Engineers, and other federal agencies.	The House marked up and reported their version of the Energy and Water bill & report on May 23. It was placed on the Union Calendar. The bill was included in the House's first minibus that consisted of the Defense, Labor-HHS, State-Foreign Ops and Energy and Water Appropriations bills. It passed the House by a vote of 226 to 203. The Senate Appropriations Committee is likely to follow suit within the next several weeks. Consideration on the Senate floor likely will not occur until later this summer. As in the House, the Senate bills will likely be packaged into minibus appropriations bills, but the consent of each could be different.

Bill Number (linked to the legislation on Congress.gov)	Sponsor/ Cosponsor	Title and/or Summary	Summary/Status	Latest Action
H.R. 3052 / S	Rep. Betty McCollum (D-MN) / Sen. Lisa Murkowski (R-AK)	Interior, Environment, and Related Agencies Appropriations Act, 2020	The Interior-Environment Appropriations bill includes funding for the Environmental Protection Agency, Department of the Interior (except the Bureau of Reclamation), Bureau of Land Management, Land and Water Conservation Fund, National Park Service, U.S. Fish and Wildlife Service, and the U.S. Forest Service.	The House marked and reported their version of the Interior Appropriations bill & report on May 22. The measure was included in the House's second minibus which consisted of the Agriculture-FDA, Commerce-Justice-Science, Interior-Environment, Military Construction-VA and Transportation-HUD appropriation bills. The legislation passed the House by a vote of 227 to 194. As in the House, the Senate bills will likely be packaged into minibus appropriations bills, but the consent of each could be different.

	Bill Number (linked to the legislation on Congress.gov)	Sponsor/ Cosponsor	Title and/or Summary	Summary/Status	Latest Action
P142	H.R. 3163 / S	Rep. David Price (D-NC) / Sen. Susan Collins		The Transportation-HUD Appropriations bill includes funding for the Departments of Transportation, Housing and Urban Development, and various other federal agencies.	The House marked and reported their version of the Transportation, Housing, and Urban Development Appropriations bill & report on June 4. The measure was included in the House's second minibus which consisted of the Agriculture-FDA, Commerce-Justice-Science, Interior-Environment, Military Construction-VA and Transportation-HUD appropriation bills. The legislation passed the House by a vote of 227 to 194. The Senate Appropriations Committee is likely to follow suit later this summer. As in the House, the Senate bills will likely be packaged into minibus appropriations bills, but the consent of each could be different.

	Bill Number (linked to the legislation on Congress.gov)	Sponsor/ Cosponsor	Title and/or Summary	Summary/Status	Latest Action
P143	H.R.3055 / S	Sen. Jerry Moran (R-KS) / Rep. Jose Serrano (D-NY)	Commerce, Justice, Science, and Related Agencies Appropriations Act, 2020	The Commerce-Justice-Science Appropriations bill contains funding for the Department of Commence (including NOAA and the Census), the Department of Justice, the office of Science and Technology Policy, and related agencies.	The House marked and reported their version of the CJS Appropriations bill on June 3. The measure served as the legislative vehicle for the House's second minibus which consisted of the Agriculture-FDA, Commerce-Justice-Science, Interior-Environment, Military Construction-VA and Transportation-HUD appropriation bills. The legislation passed the House by a vote of 227 to 194. The Senate Appropriations Committee is likely to follow suit later this summer. As in the House, the Senate bills will likely be packaged into minibus appropriations bills, but the consent of each could be different.
	H.R. 1744	Rep. Mark Takano (D-CA)	S.T.O.R.A.G.E. Act (Storage Technology for Operational Readiness And Generating Energy Act) Energy Storage Systems by Electric Utilities	The bill would provide for the consideration of energy storage systems by electric utilities as part of a supply side resource process, and for other purposes.	The bill was introduced on March 13 and the referred to the Committee on Energy and Commerce, and in addition to the Committee on Science, Space, and Technology.
	S. 146	Sen. John Hoeven (R-ND)	Move America Act of 2019	A bill to amend the Internal Revenue Code of 1986 to provide for Move America bonds and Move America credits- which provide tools to finance additional transportation, water, and information infrastructure capital investments, through an approach that provides assistance for financing of infrastructure to all States, rural and urban.	Introduced in the Senate on January 16th

	Bill Number (linked to the legislation on Congress.gov)	Sponsor/ Cosponsor	Title and/or Summary	Summary/Status	Latest Action
	H.R.1162	Rep. Grace Napolitano (D-CA)	Water Recycling Investment and Improvement Act	This legislation would create a competitive grant program for the funding of water recycling and reuse projects by raising the authorization cap for the Title XVI program from \$50 million to \$500 million. The legislation would also raise the authorization cap from \$20 million to \$30 million for the Reclamation Wastewater and Groundwater Study and Facilities Act.	Introduced in the House on February 13. The House Natural Resources Subcommittee on Water, Oceans, and Wildlife held a hearing on the legislation on June 13.
P144	H.R.579	Rep. Scott Tipton (R-CO)	Water Rights Protection Act of 2019	This bill would prohibit the conditioning of any permit, lease, or other use agreement on the transfer of any water right to the United States by the Secretaries of the Interior and Agriculture, and for other purposes.	Introduced in the House on January 15th. Referred to the Conservation and Forestry Subcommittee of the Agriculture Committee on 2/7 and to the Water, Oceans, and Wildlife Subcommittee of the House Natural Resources Committee on 2/4. A similar amendment was submitted to the House Rules Committee for consideration in the Interior-Environment Appropriations bill, but was not made in order by the Committee for floor consideration.

	Bill Number (linked to the legislation on Congress.gov)	Sponsor/ Cosponsor	Title and/or Summary	Summary/Status -	Latest Action
	H. R. 855	Rep. Scott Peters (D-CA)	Resiliency of our Nation on the Ground Act) Act	The bill would work to minimize the economic and social costs resulting from losses of life, property, well-being, business activity, and economic growth associated with extreme weather events by ensuring that the United States is more resilient to the impacts of extreme weather events in the short- and long-term, and for other purpose	Introduced in the House and referred to the Subcommittee on Economic Development, Public Buildings, and Emergency Management on February 7th.
	S. 361/H.R. 807	Sen. Cory Gardner (R-CO) / Rep. Ken Buck (R-CO)	Water and Agriculture Tax Reform Act of 2019	The measure would work to amend the Internal Revenue Code of 1986 to facilitate water leasing and water transfers to promote conservation and efficiency.	Introduced referred to the Committee on Finance (Senate) and Ways and Means Committee (House).
ם	H.R. 420	Rep. Earl Blumenauer (D-OR)	Regulate Marijuana Like Alcohol Act	The bill would decriminalize marijuana and sets up legal framework to regulate marijuana.	Introduced in the House on January 8th
145	S.420 /H.R. 1120	Sen. Ron Wyden (D-OR) / Rep. Earl Blumenauer (D-OR)		A bill to amend the Internal Revenue Code of 1986 to provide for the taxation and regulation of marijuana products, and for other purposes.	The bill was introduced in the Senate on February 14th and was referred to the Subcommittee on Conservation and Forestry. Introduced in the House on February 14th and was referred to the Subcommittee on Conservation and Forestry.
	H.R.34	Rep. Eddie Bernice Johnson (D-TX)	Energy and Water Research Integration Act of 2019	The legislation would ensure consideration of water intensity in the Department of Energy's energy research, development, and demonstration programs to help guarantee efficient, reliable, and sustainable delivery of energy and clean water resources.	The bill was introduced in the House on January 3rd. It was marked up and ordered to be reported by the House Science and Technology Committee on May 1, 2019.

	Bill Number (linked to the legislation on Congress.gov)	Sponsor/ Cosponsor	Title and/or Summary	Summary/Status	Latest Action
	H.R. 2313	Rep. Jared Huffman (D-CA)	Water Conservation Rebate Tax Parity Act	The measure would amend the Internal Revenue Code of 1986 to expand the exclusion for certain conservation subsidies to include subsidies for water conservation or efficiency measures and storm water management measures.	The bill was introduced in the House on April 12 and then referred to the Committee on Ways and Means. Note: All tax issues are likely to be addressed as part of a larger tax package. The Ways and Means Committee is considering forming a tax extenders package, which would be the most likely venue for this legislation.
P146	S.1419	Sen. James Lankford (R-OK)	Early Participation in Regulations Act	The legislation would direct agencies to issue advanced notices for rules costing	On May 13, the bill was introduced into the Senate. It was then referred to the Committee on Homeland Security and Governmental Affairs. On July 19 the Committee on Homeland Security and Governmental Affairs ordered the measure to be reported favorably with an amendment in the nature of a substitute. The legislation has bipartisan cosponsorship.

	Bill Number (linked to the legislation on Congress.gov)	Sponsor/ Cosponsor	Title and/or Summary	Summary/Status	Latest Action
	S. 1344	Sen. Cory Booker (D-NJ) and Tim Scott (R-SC)	Reinstate Opportunity Zone Data Mandates	The reporting requirements were part of	The legislation was introduced in the Senate on May 7, 2019. The legislation has bipartisan cosponsorship.
			Enacted Le	gislation	
P147	H.J.Res.31	Rep. Lucille Roybal-Allard (D-CA)		Homeland Security Appropriations bill. The Homeland Security section contained approximately \$1.3 billion for border fending in the Rio Grande Valley of Texas and slight reduction in funding for ICE	The bill was introduced on January 22nd and was passed by both the Senate and the House before being signed into law on February 15th. This bill's enactment finalized full year funding for all federal agencies for fiscal year 2019 through September 30, 2019.

Bill Number (linked to the legislation on Congress.gov)	Sponsor/ Cosponsor	Title and/or Summary	Summary/Status	Latest Action
S.47	Sen. Lisa Murkowski (R-AK)	Natural Resources Management Act (renamed the John D. Dingell, Jr. Conservation, Management, and Recreation Act) Included the following provisions: California Desert Protection and Recreation Act of 2019 Bureau of Reclamation Transparency Act Santa Ana River Wash Plan Land Exchange Act	lands. Specifically, the bill addresses: Land conveyances, exchanges, acquisitions, withdrawals, and transfers; the Santa Ana River Wash Plan Land Exchange Act; national parks, monuments, memorials, wilderness areas, other conservation and recreation areas; and federal reclamation projects. For California, the legislation	Introduced in the Senate on January 8th. The legislation passed the Senate by a vote 92 - 8 on February 12th. The measure was then taken up by the House and passed by a vote of 363-62. The bill was signed into law by President Trump on March 12, 2019.

Bill Number (linked to the legislation on Congress.gov)	Sponsor/ Cosponsor	Title and/or Summary	Summary/Status	Latest Action	
H.R. 2157	Rep. Nita Lowey (D- NY)	Supplemental Appropriations Act, 2019	federal departments and agencies for expenses related to the consequences of recent wildfires, hurricanes, volcanos, earthquakes, typhoons, and other natural disasters. The funding provided by this bill is designated as emergency spending, which is	The Senate rejected the underlying legislation by failing to invoke cloture on the legislation as well as a substitute amendment due to disagreements over Puerto Rico and, after several attempts, later passed an alternative supplemental supplemental measure totaling \$19.1 billion. The House passed the \$19.1 billion disaster relief package by a vote of 354-	
			levennt from discretionary spending limits	58 on June 3. The measure was signed into law on June 6.	

THIS PAGE

HAS
INTENTIONALLY
BEEN LEFT
BLANK
FOR PAGINATION

IEUA BILL POSITIONS—June 27, 2019

Bill Number	Author/Sponsor	Title and/or Summary	Summary	IEUA Position
AB 292	Quirk WateReuse	Recycled water: raw water and groundwater augmentation	This bill would eliminate the definition of "direct potable reuse" and instead would substitute the term "groundwater augmentation" for "indirect potable reuse for groundwater recharge" in these definitions. The bill would revise the definition of "treated drinking water augmentation."	SUPPORT Sen Nat. Resources and Water
AB 405	Rubio	Sales and use taxes: exemption: water treatment	Would exempt from Sales and Use Tax the gross receipts from the sale in this state of, and the storage, use, or other consumption in this state of, chemicals used to treat water, recycled water, or wastewater regardless of whether those chemicals or other agents become a component part thereof and regardless of whether the treatment takes place before or after the delivery to consumers.	SUPPORT Held in Approps
AB 533	Holden MWD	Income taxes: exclusion: water conservation or efficiency programs: water runoff management improvement programs	This bill, for taxable years beginning on or after January 1, 2019, and before January 1, 2024, would provide an exclusion from gross income for any amount received as a rebate, voucher, or other financial incentive issued by a water service provider for any water conservation or efficiency program or water runoff management improvement program, as provided.	SUPPORT Held in Approps
AB 557	Wood	Atmospheric Rivers: Research, Mitigation, and Climate Forecasting Program	Would appropriate \$9,250,000 from the General Fund to the Department of Water Resources in the 2019–20 fiscal year to operate the Atmospheric Rivers: Research, Mitigation, and Climate Forecasting Program.	SUPPORT Held in Approps
AB 654	Rubio	Public records: utility customers: disclosure of personal information	Would authorize a local agency to disclose the name, utility usage data, and home address of utility customers to an officer or employee of another governmental agency when the disclosure is not necessary for the performance of the other governmental agency's official duties but is to be used for scientific, educational, or research purposes, and the requesting agency receiving the disclosed material agrees to maintain it as confidential in accordance with specified criteria.	SUPPORT 2- year bill

AB 756	Christina Garcia	Public water systems: perfluoroalkyl substances and polyfluoroalkyl substances.	Would authorize the State Water Resources Control Board to order a public water system to monitor for perfluoroalkyl substances and polyfluoroalkyl substances. The bill would require a community water system or a nontransient noncommunity water system, upon a detection of these substances, to report that detection, as specified. The bill would require a community water system or a nontransient noncommunity water system where a detected level of these substances exceeds the response level to take a water source where the detected levels exceed the response level out of use or provide a prescribed public notification.	OPPOSE Senate Appropriations Committee
AB 841	Ting	Drinking water: contaminants: perfluoroalkyl and polyfluoroalkyl substances	Would require the Office of Environmental Health Hazard Assessment to adopt and complete a work plan within prescribed timeframes to assess which substances in the class of perfluoroalkyl and polyfluoroalkyl substances should be identified as a potential risk to human health, as provided. The bill would require the office, as part of those assessments, to determine which of the substances are appropriate candidates for notification levels to be adopted by the state board. The bill would require the Office of Environmental Health Hazard Assessment, by January 1, 2022, to provide to the Legislature an update on the assessment.	SUPPORT 2- Year Bill
AB 1180	Friedman WateReuse	Recycled Water	The California Safe Drinking Water Act requires the State Water Resources Control Board to administer provisions relating to the regulation of drinking water to protect public health. Current law requires, on or before January 1, 2020, the state board to adopt standards for backflow protection and cross-connection control through the adoption of a policy handbook, as specified. This bill would require that handbook to include provisions for the use of a swivel or changeover device to supply potable water to a dual-plumbed system during an interruption in recycled water service.	SUPPORT Senate Appr

AB 1194	Frazier	Sacramento-San Joaquin Delta: Delta Stewardship Council	Would increase the membership of the Delta Stewardship Council to 13 members, including 11 voting members and 2 nonvoting members	OPPOSE
				2-year bill
AB 1204	Rubio	Public water systems: primary drinking water standards: implementation date.	Would require the adoption or amendment of a primary drinking water standard for a contaminant in drinking water not regulated by a federal primary drinking water standard or that is more stringent than a federal primary drinking water standard to take effect 3 years after the date on which the state board adopts or amends the primary drinking water standard. The bill would authorize the state board to delay the effective date of the primary drinking water standard adoption or amendment by no more than 2 additional years as necessary for capital improvements to comply with a maximum contaminant level or treatment technique.	2-year bill
AB 1588	Gloria	Drinking water and wastewater operator certification programs	Current law requires the State Water Resources Control Board to issue a water treatment operator certificate and water distribution operator certificate by reciprocity to any person holding a valid, unexpired, comparable certification issued by another state, the United States, prescribed territories or tribal governments, or a unit of any of these. Current law requires the board to classify types of wastewater treatment plants for the purpose of determining the levels of competence necessary to operate them. This bill would require the board to evaluate opportunities to issue a water treatment operator certificate or water distribution operator certificate by reciprocity, or a wastewater certificate by examination waiver, to persons who performed duties comparable to those duties while serving in the United States military, as specified.	SUPPORT Senate Veterans Affairs Committee 7/9
AB 1672	Bloom	Product labeling: flushable products	Current law regulates the labeling requirements on various consumer products. This bill would express the intent of the Legislature to enact legislation to prohibit the sale or advertisement of any nonwoven disposable product labeled as "flushable" or "sewer and septic safe" if that product fails to meet specified performance standards.	SUPPORT 2-Year Bill

ACA 1	Aguiar-Curry	Local government financing: affordable housing and public infrastructure: voter approval	The California Constitution prohibits the ad valorem tax rate on real property from exceeding 1% of the full cash value of the property, subject to certain exceptions. This measure would create an additional exception to the 1% limit that would authorize a city, county, city and county, or special district to levy an ad valorem tax to service bonded indebtedness incurred to fund the construction, reconstruction, rehabilitation, or replacement of public infrastructure, affordable housing, or permanent supportive housing, or the acquisition or lease of real property for those purposes, if the proposition proposing that tax is approved by 55% of the voters of the city, county, or city and county, as applicable, and the proposition includes specified accountability requirements.	SUPPORT Assembly Floor
SB 1	Atkins Defenders of Wildlife	California Environmental, Public Health, and Workers Defense Act of 2019	Current state law regulates the discharge of air pollutants into the atmosphere. The Porter-Cologne Water Quality Control Act regulates the discharge of pollutants into the waters of the state. The California Safe Drinking Water Act establishes standards for drinking water and regulates drinking water systems. The California Endangered Species Act requires the Fish and Game Commission to establish a list of endangered species and a list of threatened species, and generally prohibits the taking of those species. This bill would require specified agencies to take prescribed actions regarding certain federal requirements and standards pertaining to air, water, and protected species, as specified.	OPOSE UNLESS AMENDED Assembly Natural Resources 7/8 Assembly Judiciary
SB 200	Monning	Safe and Affordable Drinking Water Fund	Would establish the Safe and Affordable Drinking Water Fund in the State Treasury to help water systems provide an adequate and affordable supply of safe drinking water in both the near and the long term. The bill would authorize the board to provide for the deposit into the fund of federal contributions, voluntary contributions, gifts, grants, and bequests and would provide that moneys in the fund are available, upon appropriation by the Legislature, to the board to fund grants, loans, contracts, or services to assist eligible recipients.	Assembly Environmental Safety and Toxic Materials Committee 7/2

SB 204	Dodd	State Water Project:	Would require the Department of Water Resources to	WATCH
		Contracts	provide at least 10 days' notice to the Joint Legislative	
			Budget Committee and relevant policy and fiscal	
	Delta Interests		committees of the Legislature before holding public	
	Denta interests		sessions to negotiate any potential amendment of a long-	
			term water supply contract that is of project-wide	2- year bill
			significance with substantially similar terms intended to be	
			offered to all contractors, or that would permanently	
			transfer a contractual water amount between contractors.	
SB 307	Roth	Water conveyance: use	This bill would prohibit a transferor of water from using a	OPPOSE
		of facility with unused	water conveyance facility that has unused capacity to	
		capacity	transfer water from a groundwater basin underlying desert	
	National Parks		lands, as defined, that is in the vicinity of specified federal	
	Conservation		lands or state lands to outside of the groundwater basin	
	Association		unless the State Lands Commission, in consultation with	
			the Department of Fish and Wildlife, finds that the transfer	Assembly Appropriations
			of the water will not adversely affect the natural or cultural	Appropriations
			resources of those federal and state lands.	`~
SB 414	Caballero	Small System Water	Would create the Small System Water Authority Act of	
		Authority Act of 2019	2019 and state legislative findings and declarations relating	CLIDDODT
		-	to authorizing the creation of small system water	SUPPORT
			authorities that will have powers to absorb, improve, and	
			competently operate noncompliant public water systems.	
			The bill, no later than March 1, 2020, would require the	Assembly
			state board to provide written notice to cure to all public	Environmental Safety and Toxic Materials
			agencies, private water companies, or mutual water	Materials
			companies that operate a public water system that has	Committee 7/2
	Eastern MWD/		either less than 3,000 service connections or that serves	
	CMUA		less than 10,000 people, and are not in compliance, for the	
			period from July 1, 2018, through December 31, 2019,	
			with one or more state or federal primary drinking water	
			standard maximum contaminant levels, as specified.	
SB 332	Hertzberg	Ocean Discharge	Would declare, except in compliance with the bill's	OPPOSE
	1101 12001 8	Joedin Discharge	provisions, that the discharge of treated wastewater from	UNLESS
			ocean outfalls is a waste and unreasonable use of water.	AMENDED
			The bill would require each wastewater treatment facility	
			that discharges through an ocean outfall and affiliated	
ı			ina anona geo na ough an ocean oujun ana ajjinaen	

	٠	
_		į
c	3	
2	_	
L	,	ì

	NRDC		water suppliers to reduce the facility's annual flow as compared to the average annual wastewater discharge baseline volume, as prescribed, by at least 50% on or before January 1, 2030, and by at least 95% on or before January 1, 2040. The bill would subject the owner or operator of a wastewater treatment facility, as well as the affiliated water suppliers, to a civil penalty of \$2,000 per acre-foot of water above the required reduction in overall volume discharge for the failure to meet these deadlines.	Held in Approps
SB 669	Caballero ACWA/CMUA	Safe Drinking Water Trust	Would establish the Safe Drinking Water Fund in the State Treasury and would provide that moneys in the fund are continuously appropriated to the State Water Resources Control Board. The bill would require the state board to administer the fund to assist community water systems in disadvantaged communities that are chronically noncompliant relative to the federal and state drinking water standards and do not have the financial capacity to pay for operation and maintenance costs to comply with those standards, as specified.	Held in Approps
AJR 8	Quirk	Invasive species: federal Nutria Eradication and Control Act of 2003	Would urge the United States Congress to specifically add California to the Nutria Eradication and Control Act of 2003 and to authorize an appropriation of \$4,000,000 to help the state implement a nutria eradication program.	SUPPORT Senate Floor Consent Calendar



Date: July 17, 2019

To: The Honorable Board of Directors From: Shivaji Deshmukh, General Manager

Committee: Community & Legislative Affairs 07/10/19

Executive Contact: Kathy Besser, Executive Manager of Ext. Aff. & Policy Dev./AGM

Subject: Public Outreach and Communication

Executive Summary:

July is recognized as Smart Irrigation Month - IEUA staff will be promoting Smart Irrigation Month in July. Hose nozzles will be available for residents within IEUA's service area. Residents will be given the opportunity to follow IEUA on one of the Agency's social media platforms in order to receive an outdoor water saving kit. Marketing and outreach focused on smart irrigation tips will be distributed through a press release, social media and advertisements.

IEUA's Water Discovery Field Trip Program for school year 2018/2019 was successful: 104 schools made reservations and 5,121 students participated in the program.

Student and Community Earth Day videos can be viewed on IEUA's YouTube channel.

Staff's Recommendation:

This is an informational item for the Board of Directors to receive and file.

Budget Impact Budgeted (Y/N): Y Amendment (Y/N): N Amount for Requested Approval: Account/Project Name:

Fiscal Impact (explain if not budgeted):

Prin	r Bo	ard	A 4	rtin	n·
	טענ	aiu.	/ ~ \	LIU	

N/A

Environmental Determination:

Statutory Exemption

N/A

Business Goal:

IEUA is committed to providing a reliable and cost-effective water supply and promoting sustainable water use throughout the region.

IEUA is committed to enhancing and promoting environmental sustainability and the preservation of the region's heritage.

Attachments:

Attachment 1 - Background

Board-Rec No.: 19167



Background

Subject: Public Outreach and Communication

July

- July, Smart Irrigation Month
- July 1, Automatic Water Softener Presentation, Rotary Club of Fontana, 12:00 p.m. 1:30 p.m., Sierra Lakes Golf Club: 16600 Clubhouse Drive, Fontana
- July 23, Water Education Water Awareness Committee (WEWAC) Presentation for Digital Art Contest First Place Winner from Los Osos High School; CVWD Board Meeting, 6:00 p.m., CVWD Board Room: 10440 Ashford Street, Rancho Cucamonga

August

- August 7, Blood Drive, 8:00 a.m. 1:00 p.m., HQB Event Room
- August 9, San Bernardino County Water Conference, 7:30 a.m. 9:00 a.m. (Registration, Breakfast and Networking); 9:00 a.m. – 1:00 p.m. (Conference), DoubleTree Hotel-Ontario: 222 North Vineyard Avenue, Ontario

Media and Outreach

- IEUA staff will be promoting *Smart Irrigation Month* in July. Hose nozzles will be available for residents within IEUA's service area. Residents will be given the opportunity to follow IEUA on one of the Agency's social media platforms in order to receive an outdoor water saving kit. Marketing and outreach focused on smart irrigation tips will be distributed through a press release, social media and advertisements.
- IEUA staff hosted an External Affairs Workgroup meeting on June 26 with member agency representatives to discuss communication needs, both area-specific and regional. Staff is working with members to develop a communication toolkit focused primarily on the region's water-use efficiency programs.
- Staff is working on the development of an Agency video that features Regional Water Recycling Plant No. 5 and highlights the treatment process.
- A Kick the Habit ad ran in the Champion's Healthy Living section on June 15.
- A Kick the Habit ad ran in the Daily Bulletin on June 23.
- A Smart Irrigation Month ad ran in the Daily Bulletin on June 30.
- A Smart Irrigation Month ad will run in the La Opinion on July 19.
- The Kick the Habit digital banner ad continues to run in the Fontana Herald News.
- Student and Community Earth Day videos can be viewed on IEUA's YouTube channel.
- June: 13 posts were published to the IEUA Facebook page, 13 posts were published to IEUA's Instagram and 13 tweets were sent on the @IEUAwater Twitter handle.
 - o The top three Facebook posts, based on reach and engagement, in the month of June were:
 - 6/19: Fun groundwater facts!
 - 6/4: Board Meeting
 - 6/20: Construction Management training

- o The top three tweets, based on reach and engagement, in the month of June were:
 - 6/19: Fun groundwater facts!
 - 6/20: Construction Management training
 - 6/17: IEUA is hiring
- The top three Instagram posts, based on reach and engagement, in the month of June were:
 - 6/19: Fun groundwater facts!
 - 6/13: IEUA is hiring
 - 6/20: Construction Management training

For the month of June, there were 7,991 searches for a park in IEUA's service area on Yelp, where Chino Creek Wetlands and Education Park was viewed 688 times on a mobile device.

Education and Outreach Updates

- IEUA's Water Discovery Field Trip Program for school year 2018/2019 was successful: 104 schools made reservations and 5,121 students participated in the program.
- Staff is currently reviewing Garden in Every School® applications. Schools will be notified of their application status by mid-July.

Association Membership Activities

• 6/18/19: Director Steve Elie and Randy Lee attended the NWRI Annual Board of Directors Work Plan & Budget Meeting.

CHINO BASIN WATERMASTER

IV. <u>INFORMATION</u>

1. Cash Disbursements for June 2019

	Туре	Date	Num	Name	Memo	Account	Paid Amount
	Bill Pmt -Check	06/04/2019	21503	BROWNSTEIN HYATT FARBER SCHRECK		1012 · Bank of America Gen'l Ckg	
	Bill	04/30/2019	760472		760472	6078 · BHFS Legal - Miscellaneous	18,086.85
					Angelica BK	6078 · BHFS Legal - Miscellaneous	337.50
					Mileage/Parking Expense	8375 · BHFS Legal - Appropriative Pool	13.05
					Mileage/Parking Expense	8475 · BHFS Legal - Agricultural Pool	13.05
					Mileage/Parking Expense	8575 · BHFS Legal - Non-Ag Pool	13.04
					Mileage/Parking Expense	6078 · BHFS Legal - Miscellaneous	39.14
					Mileage/Parking Expense	6375 · BHFS Legal - Board Meeting	39.14
	Bill	04/30/2019	760473		Sexual Harrassment Training	6073 · BHFS Legal - Personnel Matters	3,291.30
					760473	6078 · BHFS Legal - Miscellaneous	490.05
					457(f) Plan Regulations	6073 · BHFS Legal - Personnel Matters	388.35
					GM Evaluation	6073 · BHFS Legal - Personnel Matters	457.65
	Bill	04/30/2019	760474		760474	6907.34 · Santa Ana River Water Rights	799.20
	Bill	04/30/2019	760475		760475	6907.33 · Desalter/Hydraulic Control	1,425.60
	Bill	04/30/2019	760476		760476	6907.36 · Santa Ana River Habitat	178.20
	Bill	04/30/2019	760477		760477	6275 · BHFS Legal - Advisory Committee	579.15
					Mileage/Parking Expense	6275 · BHFS Legal - Advisory Committee	39.13
Ъ	Bill	04/30/2019	760478		760478	6375 · BHFS Legal - Board Meeting	5,386.50
					Lodging 04/25/19	6375 · BHFS Legal - Board Meeting	225.00
61	Bill	04/30/2019	760479		760479	8375 · BHFS Legal - Appropriative Pool	1,381.05
	Bill	04/30/2019	760480		760480	8475 · BHFS Legal - Agricultural Pool	891.00
	Bill	04/30/2019	760481		760481	8575 · BHFS Legal - Non-Ag Pool	1,069.20
	Bill	04/30/2019	760482		760482	6071 · BHFS Legal - Court Coordination	1,069.20
					Delivery/Ground Transportation	6071 · BHFS Legal - Court Coordination	150.00
	Bill	04/30/2019	760483		760483	6072 · BHFS Legal - Rules & Regs	3,198.15
	Bill	04/30/2019	760484		760484	6077 · BHFS Legal - Party Status Maint	26.55
	Bill	04/30/2019	760485		760485	6907.39 · Recharge Master Plan	1,429.65
	Bill	04/30/2019	760486		760486	6907.41 · Prado Basin Habitat Sustain	846.45
	Bill	04/30/2019	760487		760487	6907.42 · Initial Safe Yield Recalc	1,650.60
	Bill	04/30/2019	760488		760488	6907.45 · OBMP Update	2,932.20
	Bill	04/30/2019	760489		760489	6078.13 · Assessment Packages-Updates	7,257.60
	Bill	04/30/2019	760490		760490	6078.25 · Ely 3 Basin Investigation	405.00
	Bill	04/30/2019	760491		760491	6907.46 · Upper SAR Integrated Model	550.80
TOTA	L						54,659.35
	Bill Pmt -Check	06/04/2019	ACH 060419	CALPERS	1394905143	1012 · Bank of America Gen'l Ckg	
	Bill	05/14/2019	1394905143		Medical Insurance Premium - June 2019	60182.1 · Medical Insurance	8,287.63
TOTA	L						8,287.63
	Bill Pmt -Check	06/07/2019	ACH 060719	PUBLIC EMPLOYEES' RETIREMENT SYSTEM	Payor #3493	1012 · Bank of America Gen'l Ckg	

	Туре	Date	Num	Name	Memo	Account	Paid Amount
	General Journal	05/31/2019	05/31/2019	PUBLIC EMPLOYEES' RETIREMENT SYSTEM	CalPERS Retirement for 05/19/19-06/01/19	2000 · Accounts Payable	7,444.83
TOTAL	-						7,444.83
	Bill Pmt -Check	06/11/2019	21504	ACCENT COMPUTER SOLUTIONS, INC.	128387	1012 · Bank of America Gen'l Ckg	
	Bill	06/04/2019	128387		Office 365 Business Premium Pro	6054 · Computer Software	123.75
TOTAL	_					•	123.75
	Bill Pmt -Check	06/11/2019	21505	ADVANCED OFFICE SMART OFFICE SOLUTION	DI AR865829	1012 · Bank of America Gen'l Ckg	
	Bill	05/22/2019	AR865829		Staples for color copier - acct. # 28019	6031.7 · Other Office Supplies	118.10
TOTAL	-				·		118.10
	Bill Pmt -Check	06/11/2019	21506	APPLIED COMPUTER TECHNOLOGIES	3042	1012 · Bank of America Gen'l Ckg	
	Bill	05/31/2019	3042		Database Consulting Services - May 2019	6052.2 · Applied Computer Technol	3,449.60
TOTAL	-						3,449.60
	Bill Pmt -Check	00/44/2040	24507	DOMOGOCK DODERT	David Marshay Communication	4042 Book of America Contl Ckg	
	Bill Bill	06/11/2019	21507 5/16 Personnel Comm	BOWCOCK, ROBERT	Board Member Compensation 5/16/19 Personnel Committee Meeting	1012 · Bank of America Gen'l Ckg 6311 · Board Member Compensation	125.00
TOTAL		05/16/2019	5/16 Personner Comm		3/16/19 reisonner Committee weeting	6311 - Board Member Compensation	125.00
	-						125.00
Р1	Bill Pmt -Check	06/11/2019	21508	CENTURYLINK	80724054	1012 · Bank of America Gen'l Ckg	
62	Bill	05/29/2019	80724054		5/17/19-6/16/19	6053 · Internet Expense	1,060.44
TOTAL	_						1,060.44
	Bill Pmt -Check	06/11/2019	21509	FILIPPI, GINO	Board Member Compensation	1012 · Bank of America Gen'l Ckg	
	Bill	05/02/2019	5/02 WQ Colloquium		5/02/19 WQ Colloquium	6311 · Board Member Compensation	125.00
	Bill	05/23/2019	5/23 Board Mtg		5/23/19 Board meeting	6311 · Board Member Compensation	125.00
TOTAL	-						250.00
	Bill Pmt -Check	06/11/2019	21510	GEYE, BRIAN	Board Member Compensation	1012 · Bank of America Gen'l Ckg	
	Bill	05/23/2019	5/23 Board Mtg		5/23/19 Board Meeting	6311 · Board Member Compensation	125.00
	Bill	05/31/2019	4/23 Budget Wkshp		4/23/19 Budget Workshop #1	6311 · Board Member Compensation	125.00
TOTAL		00.0112010	nze zaaget i menp			•	250.00
	Bill Pmt -Check	06/11/2019	21511	IN-SITU, INC.	00126873	1012 · Bank of America Gen'l Ckg	
	Bill	05/23/2019	00126873		00126873	7104.6 · Grdwtr Level-Supplies	592.94
TOTAL	- -						592.94
	Bill Pmt -Check	06/11/2019	21512	KUHN, BOB	Board Member Compensation	1012 · Bank of America Gen'l Ckg	405
	Bill	05/16/2019	5/16 Advisory Comm		5/16/19 Advisory Committee meeting	6311 · Board Member Compensation	125.00
	Bill	05/20/2019	5/20 Personnel Comm		5/20/19 Personnel Committee Meeting	6311 Board Member Compensation	125.00
	Bill	05/21/2019	5/21 Board Agenda		5/21/19 Board Agenda preview conference call	6311 · Board Member Compensation	125.00

	Туре	Date	Num	Name	Memo	Account	Paid Amount
	Bill	05/23/2019	5/23 Board Mtg		5/23/19 Board Meeting	6311 · Board Member Compensation	125.00
TOTA	L						500.00
	Bill Pmt -Check	06/11/2019	21513	LOEB & LOEB LLP	1829019	1012 · Bank of America Gen'i Ckg	
	Bill	04/30/2019	1829019		Non-Ag Pool Legal Services - April 2019	8567 · Non-Ag Legal Service	858.60
TOTA	L						858.60
	Bill Pmt -Check	06/11/2019	21514	PIERSON, JEFFREY	Board and Ag Pool Member Compensation	1012 · Bank of America Gen'l Ckg	
	Bill	05/07/2019	5/07 Ad Hoc Comm		5/07/19 Ad Hoc Committee	6311 · Board Member Compensation	125.00
	Bill	05/09/2019	5/09 Ag Pool Mtg		5/09/19 Ag Pool Meeting	8470 · Ag Meeting Attend -Special	125.00
	Bill	05/16/2019	5/16 Advisory Comm		5/16/19 Advisory Committee Meeting	8470 · Ag Meeting Attend -Special	125.00
	Bill	05/16/2019	5/16 Personnel Comm		5/16/19 Personnel Committee Meeting	6311 · Board Member Compensation	125.00
	Bill	05/20/2019	5/20 Personnel Comm		5/20/19 Personnel Committee Meeting	6311 · Board Member Compensation	125.00
	Bill	05/21/2019	5/21 Board Agenda CC		5/21/19 Board Agenda CC	6311 · Board Member Compensation	125.00
	Bill	05/23/2019	5/23 Board Mtg		5/23/19 Board Meeting	6311 · Board Member Compensation	125.00
TOTA	L						875.00
	•						
	Bill Pmt -Check	06/11/2019	21515	PREMIERE GLOBAL SERVICES	27870234	1012 · Bank of America Gen'l Ckg	
7	Bill	05/30/2019	27870234		Pools agenda prep call on 4/30	8312 · Meeting Expenses	2.07
16					Pools agenda prep call on 4/30	8412 · Meeting Expenses	2.07
ယ်					Pools agenda prep call on 4/30	8512 · Meeting Expense	2.08
					Non-Ag Pool meeting call on 5/09	8512 · Meeting Expense	7.45
					OBMP LS 4 call on 5/16	6909.1 · OBMP Meetings	14.92
					Fee - General	6022 · Telephone	39.00
				•	Fee - Confidential	6022 · Telephone	39.00
					WM coordination call on 4/29	6909.1 · OBMP Meetings	30.73
					WM coordination call on 5/06	6909.1 · OBMP Meetings	17.04
					Pools agenda prep call on 5/07	8312 · Meeting Expenses	2.07
					Pools agenda prep call on 5/07	8412 Meeting Expenses	2.07
					Pools agenda prep call on 5/07	8512 · Meeting Expense	2.07
					Last minute check for pool mtgs call on 5/08	8312 · Meeting Expenses	2.86
					Last minute check for pool mtgs call on 5/08	8412 · Meeting Expenses	2.86
					Last minute check for pool mtgs call on 5/08	8512 · Meeting Expense	2.87
					WM coordination call on 5/13	6909.1 · OBMP Meetings	6.24
					WM coordination call on 5/20	6909.1 · OBMP Meetings	14.94
					Personnel Committee meeting call on 5/20	6141.3 · Admin Meetings	17.38
					Personnel Committee meeting call on 5/20	6141.3 · Admin Meetings	6.24
					Board agenda preview call on 5/21	6312 · Meeting Expenses	9.39
					Board meeting last minute check call on 5/22	6312 · Meeting Expenses	6.24
					Service Charge	6022 · Telephone	78.00
					Service fee	6022 · Telephone	21.23
						•	

	Туре	Date	Num	Name	Memo	Account	Paid Amount
TOTA	AL .						328.82
	Bill Pmt -Check	06/11/2019	21516	READY REFRESH BY NESTLE	0023230253	1012 · Bank of America Gen'l Ckg	00.55
TOT	Bill	05/29/2019	0023230253		Office Water Bottle - May 2019	6031.7 · Other Office Supplies	39.55
TOTA	AL .						39.55
	Bill Pmt -Check	06/11/2019	21517	RR FRANCHISING, INC.	72371	1012 · Bank of America Gen'l Ckg	
	Bill	06/01/2019	72371		Monthly service June 2019	6024 · Building Repair & Maintenance	740.00
TOTA	AL					_	740.00
	Bill Pmt -Check	06/11/2019	21518	STATE COMPENSATION INSURANCE FUND	1970970-18	1012 · Bank of America Gen'l Ckg	
	Bill	06/01/2019	1970970-18		Monthly premium 5/26/19-6/26/19	60183 · Worker's Comp Insurance	552.42
TOTA	AL		•				552.42
	Bill Pmt -Check	06/11/2019	21519	TELLEZ-FOSTER, EDGAR	Employee Reimbursement	1012 ⋅ Bank of America Gen'l Ckg	
	Bill	05/31/2019	21010	TELEBER GOTEN, EDOAR	ETF Reimburse - Ops Staff Meeting 5/31/19	6141.3 · Admin Meetings	93.56
TOTA		00,01,2010					93.56
70	Bill Pmt -Check	06/11/2019	21520	UNION 76	7076-2245-3035-5049	1012 · Bank of America Gen'l Ckg	
	Bill	05/31/2019	7076224530355049		May 2019	6175 · Vehicle Fuel	194.64
42	4L					_	194.64
	Bill Pmt -Check	06/11/2019	21521	VISION SERVICE PLAN	00-101789-0001	1012 · Bank of America Gen'l Ckg	
	Bill	05/29/2019	00101789		Vision Insurance Premium - June 2019	60182.2 · Dental & Vision Ins	88.20
TOTA	AL						88.20
	Bill Pmt -Check	06/11/2019	21522	WESTERN MUNICIPAL WATER DISTRICT	Board Member Compensation	1012 ⋅ Bank of America Gen'l Ckg	
	Bill	05/23/2019	5/23 Board Mtg		523/19 Board Meeting - Stockton	6311 · Board Member Compensation	125.00
	Bill	05/31/2019	4/25 Board Mtg		4/25/19 Board Meeting- Stockton	6311 Board Member Compensation	125.00
TOT	AL		· ·		•		250.00
	Bill Pmt -Check	06/11/2019	21523	WILDERMUTH ENVIRONMENTAL INC		1012 · Bank of America Gen'l Ckg	
	Bill	04/30/2019	2019117		2019117	7510 · PE6&7-IEUA Salinity Mgmt. Plan	3,369.82
	Bill	04/30/2019	2019118		2019118	6906.31 · OBMP-Pool, Adv. Board Mtgs	9,002.31
	Bill	04/30/2019	2019119		2019119	6906.32 · OBMP-Other General Meetings	5,999.65
	Bill	04/30/2019	2019120		2019120	6906.71 · OBMP-Data ReqCBWM Staff	47,039.60
	Bill	04/30/2019	2019121		2019121	6906.72 · OBMP-Data ReqNon CBWM Staff	231.80
	Bill	04/30/2019	2019122		2019122	6906 OBMP Engineering Services	1,242.00
	Bíll	04/30/2019	2019123		20191233	6906.26 · 2019 OBMP Update	11,404.80
	Bill	04/30/2019	2019124		2019124	6906.73 · OBMP-2020 Safe Yield Recalc	62,991.00
	Bill	04/30/2019	2019125		2019125	6906.15 · Integrated Model Mtgs-IEUA Cost	2,244.25

	Туре	Date	Num	Name	Memo	Account	Paid Amount
	Bill	04/30/2019	2019126		2019126	6906.21 · State of the Basin Report	16,743.90
	Bill	04/30/2019	2019127		2019127	7103.3 · Grdwtr Qual-Engineering	7,030.92
	Bill	04/30/2019	2019128		2019128	7104.3 · Grdwtr Level-Engineering	16,013.36
					Blaine Tech Services, Inc.	7104.8 · Grdwtr Level-Contracted Serv	570.00
	Bill	04/30/2019	2019129		Guida Surveying	7107.6 · Grd Level-Contract Svcs	56,692.36
					WSP USA Inc.	7107.6 · Grd Level-Contract Svcs	1,477.78
					2019129	7107.2 · Grd Level-Engineering	1,906.04
	Bill	04/30/2019	2019130		2019130	7402 · PE4-Engineering	2,547.00
	Bill	04/30/2019	2019131		2019131	7402.10 · PE4 - Northwest MZ1 Area Proj.	17,436.37
	Bill	04/30/2019	2019132		2019132	7108.31 · Hydraulic Control - PBHSP	26,708.80
	Bill	04/30/2019	2019133		2019133	7109.3 · Recharge & Well - Engineering	1,122.00
	Bill	04/30/2019	2019134		2019134	7202.2 · Engineering Svc	1,008.90
	Bill	04/30/2019	2019135		2019135	7502 · PE6&7-Engineering	4,909.60
	Bill	04/30/2019	2019136		2019136	6906.16 · CBEWP-100% IEUA Cost	4,257.80
TOTA	-						301,950.06
	Bill Pmt -Check	06/11/2019	21524	YUKON DISPOSAL SERVICE	21136525395	1012 · Bank of America Gen'l Ckg	
	Bill	06/04/2019	21136525395		June 2019	6024 · Building Repair & Maintenance	117.14
™165	Bill Pmt -Check	06/12/2019	21525	INLAND EMPIRE UTILITIES AGENCY	90024217	1012 · Bank of America Gen'l Ckg 7206 · Comp Recharge-O&M	117.14 309,167.25
	Bill	07/01/2019	90024217		GW Recharge O&M Cost Reimbursement	7206 · Comp Recharge-Oaw	- Police
TOTA	L						309,167.25
	Bill Pmt -Check	06/13/2019	21526	ACCENT COMPUTER SOLUTIONS, INC.	128707	1012 · Bank of America Gen'l Ckg	
	Bill	06/10/2019	128707		Replacement Latitude 5590	6055 · Computer Hardware	964.03
TOTA	L		•		·		964.03
	Bill Pmt -Check	06/13/2019	21527	ACWA JOINT POWERS INSURANCE AUTHORI	10614774	1012 ⋅ Bank of America Gen'l Ckg	
	Bill	06/04/2019	0614774		Prepayment - July 2019	1409 · Prepaid Life, BAD&D & LTD	228.15
	-	00.0 1120.10			June 2019	60191 · Life & Disab.Ins Benefits	228.15
TOTA	L						456.30
	Bill Pmt -Check	06/13/2019	21528	BANK OF AMERICA	XXXX-XXXX-XXXX-9341	1012 ⋅ Bank of America Gen'l Ckg	
	Bill	05/31/2019	XXXX-XXXX-XXXX-934		50% deposit on laptop-CFO	6055 · Computer Hardware	924.93
	5	55/5 (/25/5	, , , , , , , , , , , , , , , , , , , ,		Miscellaneous office supplies	6031.7 · Other Office Supplies	14.44
				•	Miscellaneous field supplies	6151 · Small Tools & Equipment	61.43
					Miscellaneous field supplies	6151 · Small Tools & Equipment	44.97
					Miscellaneous field supplies	6151 · Small Tools & Equipment	7.42
					Toll roads account replenishment	6174 · Public Transportation	28.79
					Miscellaneous office supplies	6031.7 · Other Office Supplies	190.34
					Missocianious onioc supplies	COST. Carol Cines Supplies	, 55,5

	Type	Date	Num	Name	Memo	Account	Paid Amount
					USB charging/power-Boardroom	6024 · Building Repair & Maintenance	266.92
					Transfer cables	6054 · Computer Software	86.26
					JW renewal of CAP Certification fee	6111 · Membership Dues	95.95
					RAM for workstation	6055 · Computer Hardware	110.01
					Miscellaneous office supplies	6031.7 · Other Office Supplies	300.89
					Staff luncheon	6141.3 · Admin Meetings	133.89
					JJ regCalPERS Educational Forum 2019	6193.2 · Conference - Registration Fee	430.80
					Miscellaneous office supplies	6031.7 · Other Office Supplies	31.97
					Miscellaneous office supplies	6031.7 · Other Office Supplies	29.66
					Miscellaneous office supplies	6031.7 · Other Office Supplies	26.85
					PK meeting w/B. Bowcock	6312 · Meeting Expenses	17.73
					PK meeting w/V. Jew, J. Bosler	8312 · Meeting Expenses	43.66
					PK meeting w/E. Ulloa	6312 · Meeting Expenses	27.36
					Miscellaneous office supplies	6031.7 · Other Office Supplies	32.61
					Miscellaneous office supplies	6031.7 · Other Office Supplies	56.61
					Miscellaneous office supplies	6031.7 · Other Office Supplies	62.36
					Lunch for 5/16/19 Personnel Committee mtg.	6141.3 · Admin Meetings	95.95
					Miscellaneous office supplies	6031.7 · Other Office Supplies	12.47
70					Lunch for training session w/Dave Ceppos	6141.3 · Admin Meetings	70.05
16					Miscellaneous office supplies	6031.7 · Other Office Supplies	33.82
တ်					Miscellaneous office supplies	6031.7 · Other Office Supplies	12.47
					Miscellaneous office supplies	6031.7 · Other Office Supplies	34.37
					Miscellaneous office supplies	6031.7 · Other Office Supplies	9.93
					CG membership fee for IAAP	6111 · Membership Dues	143.92
					Lunch for training session w/Dave Ceppos	6141.3 · Admin Meetings	67.28
					Miscellaneous office supplies	6031.7 · Other Office Supplies	27.29
					Miscellaneous office supplies	6031.7 · Other Office Supplies	28.09
					Miscellaneous office supplies	6031.7 · Other Office Supplies	34.51
					Miscellaneous office supplies	6031.7 · Other Office Supplies	49.44
					Miscellaneous office supplies	6031.7 · Other Office Supplies	10.32
					PK meeting w/M. Litchfield	8312 · Meeting Expenses	44.21
					Lunch for ground level monitoring committee	7107.9 · Grd Level-Other	29.92
TOTAL	-						3,729.89
	Bill Pmt -Check	06/13/2019	21529	CORELOGIC INFORMATION SOLUTIONS	81967057	1012 · Bank of America Gen'l Ckg	
	Bill	05/31/2019	81967057		81967057	7103.7 · Grdwtr Qual-Computer Svc	62.50
					81967057	7101.4 · Prod Monitor-Computer	62.50
TOTAL	-						125.00
	Bill Pmt -Check	06/13/2019	21530	DE HAAN, HENRY	Ag Pool Member Compensation	1012 · Bank of America Gen'l Ckg	
	Bill	05/31/2019	4/11 Ag Pool Mtg		4/11/19 Ag Pool Meeting	8411 · Ag Pool Member Compensation	25.00
		33,3112010	., , .g . ooi mig				

	Туре	Date	Num	Name	Memo	Account	Paid Amount
			Prince of the second se		4/11/19 Ag Pool Meeting	8470 · Ag Meeting Attend -Special	100.00
TOTA	L						125.00
	Bill Pmt -Check	06/13/2019	21531	EGOSCUE LAW GROUP, INC.	12337	1012 · Bank of America Gen'l Ckg	
	Bill	05/31/2019	12337		Ag Pool Legal Services - May 2019	8467 · Ag Legal & Technical Services	14,712.50
TOTA	L						14,712.50
	Bill Pmt -Check	06/13/2019	21532	FEDAK & BROWN LLP	Audit Firm - Progress Billing	1012 · Bank of America Gen'l Ckg	
	Bill	05/31/2019	21002	FEDAR & BROWN LLF	May 2019	6062 · Audit Services	3,605.00
TOTA		00/01/2010			May 2010	JUST MARIE GOLVIDOS	3,605.00
10171							0,000.00
	Bill Pmt -Check	06/13/2019	21533	FEENSTRA, BOB	Ag Pool Member Compensation	1012 · Bank of America Gen'l Ckg	
	Bill	05/13/2019	5/13 Ag Pool Mtg		5/13/19 Ag Pool Meeting	8470 · Ag Meeting Attend -Special	125.00
	Bill	05/16/2019	5/16 OBMP Update Mtg		5/16/19 OBMP Update LS4	8470 · Ag Meeting Attend -Special	125.00
	Bill	05/16/2019	5/16 Bd/Pool Chairs		5/16/19 Board and Pool Chairs meeting	8470 · Ag Meeting Attend -Special	125.00
	Bill	05/16/2019	5/16 Personnel Comm		5/16/19 Personnel Committee meeting	8470 · Ag Meeting Attend -Special	125.00
	Bill	05/23/2019	5/23 Board Mtg		5/23/19 Board meeting	8470 · Ag Meeting Attend -Special	125.00
TOTA	L						625.00
P							
16	Bill Pmt -Check	06/13/2019	21534	INLAND EMPIRE UTILITIES AGENCY	1800004216	1012 ⋅ Bank of America Gen'l Ckg	
7	Bill	06/06/2019	1800004216		Lower Day improvement projects inv. #8	7690.8 · Lower Day Basin RMPU (TO #2)	16,641.53
TOTA	L						16,641.53
						total B. I. Chin in Confliction	
	Bill Pmt -Check	06/13/2019	21535	JOHN J. SCHATZ	Appropriative Pool Legal Services	1012 · Bank of America Gen'l Ckg	4,930.00
	Bill	05/31/2019			May 2019	8367 · Legal Service	4,930.00 844.65
TOTA	1				Third Party Expenses	8367 · Legal Service	5,774.65
TOTA	.L						5,774.05
	Bill Pmt -Check	06/13/2019	21536	KESSLER ALAIR INSURANCE SERVICES, INC.	. 773743	1012 · Bank of America Gen'l Ckg	
	Bill	06/03/2019	773743		D&O Coverage - June - 30 days	6085 · Business Insurance Package	1,027.87
					D&O Coverage - July - 31 days	1401 · Prepaid Insurance-Pkg	1,062.13
TOTA	L			,		named at the state of the state	2,090.00
	Bill Pmt -Check	06/13/2019	21537	MONTE VISTA WATER DIST	Reimbursement Payments	1012 · Bank of America Gen'l Ckg	
	Bill	05/31/2019	SCADA		SCADA Installation, Monitoring Reimburse	7107.63 · Grd Level-MVWD SCADA Reimburs	3,343.75
-	Bill	05/31/2019	SCADA		SCADA Installation, Monitoring Reimburse	7107.63 · Grd Level-MVWD SCADA Reimburs	1,343.75
TOTA	L						4,687.50
					De IIII de Company	4040 Danie of America Coall Cha	
	Bill Pmt -Check	06/13/2019	21538	PRECIADO, VICTOR	Board Member Compensation	1012 · Bank of America Gen'l Ckg	125.00
	Bill	05/31/2019	4/25 Board Mtg		4/25/19 Board Meeting	6311 · Board Member Compensation	125.00 125.00
TOTA	.L						125.00

	Туре	Date	Num	Name	Memo	Account	Paid Amount
	General Journal	06/13/2019	06/13/2019	ADP, LLC	ADP Tax Service for 03/31/19-0261325-00	1012 · Bank of America Gen'l Ckg	
					ADP Tax Service for 03/31/19-0261325-00	1012 · Bank of America Gen'l Ckg	38.00
TOTAL	-						38.00
	General Journal	06/14/2019	06/14/2019	ADP, LLC	ADP Payroll Service for 06/01/19-536758970	1012 · Bank of America Gen'l Ckg	
					ADP Payroll Service for 06/01/19-536758970	1012 · Bank of America Gen'l Ckg	161.55
TOTAL	-						161.55
	General Journal	06/20/2019	06/20/2019	Payroll and Taxes for 06/02/19-06/15/19	Payroll and Taxes for 06/02/19-06/15/19	1012 · Bank of America Gen'l Ckg	
					Direct Deposits for 06/02/19-06/15/19	1012 · Bank of America Gen'l Ckg	31,580.56
					Payroll Taxes for 06/02/19-06/15/19	1012 · Bank of America Gen'l Ckg	10,185.69
				ICMA-RC	457(f) EE Deductions for 06/02/19-06/15/19	1012 · Bank of America Gen'l Ckg	5,166.72
				ICMA-RC	401(a) EE Deductions for 06/02/19-06/15/19	1012 · Bank of America Gen'l Ckg	1,481.89
TOTAL	-						48,414.86
	Bill Pmt -Check	06/20/2019	ACH062019	PUBLIC EMPLOYEES' RETIREMENT SYSTEM	Payor #3493	1012 · Bank of America Gen'l Ckg	
	General Journal	06/15/2019	06/15/2019	PUBLIC EMPLOYEES' RETIREMENT SYSTEM	CalPERS Retirement for 06/02/19-06/15/19	2000 · Accounts Payable	7,444.83
T Q TAL	-						7,444.83
83	General Journal	06/21/2019	06/21/2019	ADP, LLC	ADP Tax Service for 03/31/19-537143236	1012 · Bank of America Gen'l Ckg	
					ADP Tax Service for 03/31/19-537143236	1012 · Bank of America Gen'l Ckg	19.80
TOTAL	-						19.80
	Bill Pmt -Check	06/24/2019	21539	CUCAMONGA VALLEY WATER DISTRICT	Office Lease	1012 · Bank of America Gen'l Ckg	
	Bill	06/18/2019			Office lease due July 1, 2019	1422 · Prepaid Rent	6,866.54
TOTAL	-						6,866.54
	Bill Pmt -Check	06/24/2019	21540	FRONTIER COMMUNICATIONS	909-484-3890-050914-5	1012 · Bank of America Gen'l Ckg	
	Bill	06/18/2019	9094838900509145		Office fax	6022 · Telephone	146.01
TOTAL	-						146.01
	Bill Pmt -Check	06/24/2019	21541	GREAT AMERICA LEASING CORP.	24995275	1012 · Bank of America Gen'l Ckg	
	Bill	06/18/2019	24995275		Invoice for June 2019	6043.1 · Ricoh Lease Fee	2,661.62
TOTAL	-						2,661.62
	Bill Pmt -Check	06/24/2019	21542	HUITSING, JOHN	Ag Pool Member Compensation	1012 · Bank of America Gen'i Ckg	
	Bill	05/09/2019	5/09 Ag Pool Mtg		5/09/19 Ag Pool Meeting	8411 · Ag Pool Member Compensation	25.00
					5/09/19 Ag Pool Meeting	8470 · Ag Meeting Attend -Special	100.00
TOTAL	-			•			125.00

	Туре	Date	Num	Name	Memo	Account	Paid Amount
	Bill Pmt -Check	06/24/2019	21543	LEGAL SHIELD	111802	1012 · Bank of America Gen'l Ckg	
	Bill	06/13/2019	111802		Employee deductions - June 2019	60194 · Other Employee Insurance	51.80
TOTAL	-						51.80
	Bill Pmt -Check	06/24/2019	21544	STAULA, MARY L	Retiree Medical	1012 · Bank of America Gen'l Ckg	
	Bill	07/01/2019			Retiree Medical	60182.4 · Retiree Medical	25.87
TOTAL	-						25.87
	Bill Pmt -Check	06/24/2019	21545	THREE VALLEYS MUNICIPAL WATER DIST	LB581	1012 · Bank of America Gen'l Ckg	
	Bill	05/30/2019	LB581		PK, JJ, ETF,AN-5/30/19 TVMWD Leadership	6193.2 · Conference - Registration Fee	80.00
TOTAL							80.00
	Bill Pmt -Check	06/24/2019	21546	UNITED HEALTHCARE	0505296443	1012 · Bank of America Gen'l Ckg	
	Bill	06/18/2019	052505296443		Dental Insurance Premium - July 2019	60182.2 · Dental & Vision Ins	744.12
TOTAL	-						744.12
	Bill Pmt -Check	06/24/2019	21547	UNIVERSITY OF LA VERNE	Certified Administrative Professional	1012 · Bank of America Gen'l Ckg	
	Bill	06/19/2019			Registration-CG-CAP Program	6193.2 · Conference - Registration Fee	2,299.00
T O TAL	-						2,299.00
69	Bill Pmt -Check	06/24/2019	21548	VERIZON WIRELESS	9831452616	1012 · Bank of America Gen'l Ckg	
_	Bill	06/14/2019	9831452616		Acet #470810953-00001	6022 Telephone	297.53
TOTAL	-						297.53
	Bill Pmt -Check	06/25/2019	ACH 062519	PUBLIC EMPLOYEES' RETIREMENT SYSTEM	Payor #3493	1012 · Bank of America Gen'l Ckg	
	Bill	06/01/2019	15688644		Annual Unfunded Accrued Liability-Plan 3299	60180 · Employers PERS Expense	5,456.55
TOTAL	-						5,456.55
	Bill Pmt -Check	06/26/2019	21549	KESSLER ALAIR INSURANCE SERVICES, INC	. Chino Basin Watermaster	1012 · Bank of America Gen'l Ckg	
	Bill	06/26/2019	ChinoBW	,	Business Insurance - 5 days	6085 · Business Insurance Package	163.53
					Business Insurance - 360 days	1401 · Prepaid Insurance-Pkg	11,773.87
TOTAL	-						11,937.40
	General Journal	06/28/2019	19/06/17	ADP, LLC	ADP Tax Service for 06/15/19-537615084	1012 · Bank of America Gen'l Ckg	
					ADP Tax Service for 06/15/19-537615084	1012 · Bank of America Gen'l Ckg	161.55
TOTAL	-						161.55
	General Journal	06/28/2019	06/28/2019	Special Payroll-06/30/19	Special Payroll-06/30/19	1012 · Bank of America Gen'l Ckg	
					Direct Deposits for 06/30/19	1012 · Bank of America Gen'l Ckg	7,387.38
					Payroll Taxes for 06/30/19	1012 · Bank of America Gen'l Ckg	2,757.62
TOTAL	-						10,145.00

	Туре	Date	Num	Name	Memo	Account	Paid Amount
	Bill Pmt -Check	06/28/2019	21550	ACCENT COMPUTER SOLUTIONS, INC.	128808	1012 · Bank of America Gen'l Ckg	
	Bill	07/01/2019	128808		Monthly service - July 2019	6052.4 · IT Managed Services	4,116.00
					Overwatch - July 2019	6052.5 · IT Data Backup/Storage	699.00
					Omni Cloud - July 2019	6052.5 · IT Data Backup/Storage	117.00
			4		Office 365 Business premium - July 2019	6052.4 · IT Managed Services	244.75
					Image Office Storage (per GB, per month)	6052.5 · IT Data Backup/Storage	876.82
TOTAI	-						6,053.57
	Bill Pmt -Check	06/28/2019	21551	BROWNSTEIN HYATT FARBER SCHRECK	VOID:	1012 · Bank of America Gen'l Ckg	0.00
TOTAL	-						0.00
	Bill Pmt -Check	06/28/2019	21552	CALIFORNIA STATE UNIVERSITY - SACRAME	N 1081405	1012 · Bank of America Gen'l Ckg	
	Bill	06/17/2019	1081405		Faciltation training w/Dave Ceppos	6193 · Employee Training	3,495.00
TOTAI	-			•			3,495.00
	Bill Pmt -Check	06/28/2019	21553	CD CATERING & EVENT SERVICES	9767	1012 · Bank of America Gen'l Ckg	
	Bill	06/27/2019	9767		Lunch for 6/27/19 Watermaster Board meeting	6312 · Meeting Expenses	600.69
T G TAI							600.69
70	Bill Pmt -Check	06/28/2019	21554	CENTURYLINK	81638452	1012 · Bank of America Gen'l Ckg	
	Bill	06/24/2019	81638452		6/17/19-7/16/19	6053 · Internet Expense	1,060.44
TOTA	L						1,060.44
	Bill Pmt -Check	06/28/2019	21555	EMPOWER LAB	1092	1012 · Bank of America Gen'l Ckg	
	Bill	05/31/2019	1092		5/29/19 mtg w/PK	6193 · Employee Training	500.00
TOTA	L						500.00
	Bill Pmt -Check	06/28/2019	21556	LOEB & LOEB LLP	1831436	1012 · Bank of America Gen'l Ckg	
	Bill	05/31/2019	1831436		Non-Ag Pool Legal Services - May 2019	8567 · Non-Ag Legal Service	4,149.90
TOTA	L						4,149.90
	Bill Pmt -Check	06/28/2019	21557	NELSON, ANNA	Employee Reimbursement	1012 · Bank of America Gen'l Ckg	
	Bill	06/28/2019			Lunch meetings	6141.3 · Admin Meetings	174.36
					Mileage reimbursement for lunch meetings	6173 · Airfare/Mileage	134.32
TOTA	L						308.68
	Bill Pmt -Check	06/28/2019	21558	STANDARD INSURANCE CO.	Policy # 00-649299-0009	1012 · Bank of America Gen'l Ckg	
	Bill	06/24/2019	006492990009		Policy # 00-649299-0009	60191 · Life & Disab.Ins Benefits	857.37
TOTA	L						857.37

	Туре	Date	Num	Name	Memo	Account	Paid Amount
	Bill Pmt -Check	06/28/2019	21559	VERIZON WIRELESS	982025775	1012 · Bank of America Gen'l Ckg	
	Bill	06/24/2019	9832025775		Acct #642073270-00001	7103.7 · Grdwtr Qual-Computer Svc	100.04
TOTA	-						100.04
	Bill Pmt -Check	06/28/2019	21560	VISION SERVICE PLAN	00-101789-0001	1012 · Bank of America Gen'l Ckg	
	Bill	06/27/2019	00101789		Vision Insurance Premium - July 2019	60182.2 · Dental & Vision Ins	88.20
TOTA	-						88.20
TOTA	Bill Pmt -Check	06/28/2019	21561	WILDERMUTH ENVIRONMENTAL INC	VOID:	1012 · Bank of America Gen'l Ckg	0.00
						Total Disbursements:	860,069.20

THIS PAGE

HAS
INTENTIONALLY
BEEN LEFT
BLANK
FOR PAGINATION