

NOTICE OF MEETING

Thursday, September 19, 2019

9:00 a.m. - Advisory Committee Meeting

AT THE CHINO BASIN WATERMASTER OFFICES 9641 San Bernardino Road Rancho Cucamonga, CA 91730 (909) 484-3888

Thursday, September 19, 2019

9:00 a.m. - Advisory Committee Meeting

AGENDA

CHINO BASIN WATERMASTER ADVISORY COMMITTEE MEETING

9:00 a.m. – September 19, 2019

Ms. Teri Layton, Chair

Mr. Brian Geye, Vice-Chair

At The Offices Of

Chino Basin Watermaster

9641 San Bernardino Road

Rancho Cucamonga, CA 91730

<u>AGENDA</u>

CALL TO ORDER

AGENDA – ADDITIONS/REORDER

I. CONSENT CALENDAR

Note: All matters listed under the Consent Calendar are considered to be routine and non-controversial and will be acted upon by one motion in the form listed below. There will be no separate discussion on these items prior to voting unless any members, staff, or the public requests specific items be discussed and/or removed from the Consent Calendar for separate action.

A. MINUTES

Approve as presented:

1. Minutes of the Advisory Committee Meeting held July 18, 2019 (Page 1)

B. FINANCIAL REPORTS

Receive and file as presented:

- 1. Cash Disbursements for the month of June 2019 (Page 5)
- 2. Watermaster VISA Check Detail for the month of June 2019 (Page 19)
- 3. Combining Schedule for the Period July 1, 2018 through June 30, 2019 (Page 23)
- 4. Treasurer's Report of Financial Affairs for the Period June 1, 2019 through June 30, 2019 (*Page 27*)
- 5. Budget vs. Actual Report for the Period July 1, 2018 through June 30, 2019 (Page 31)
- 6. Cash Disbursements for the month of July 2019 (Page 61)
- 7. Watermaster VISA Check Detail for the month of July 2019 (Page 77)
- 8. Combining Schedule for the Period July 1, 2019 through July 31, 2019 (Page 81)
- 9. Treasurer's Report of Financial Affairs for the Period July 1, 2019 through July 31, 2019 (*Page 85*)
- 10. Budget vs. Actual Report for the Period July 1, 2019 through July 31, 2019 (Page 89)

C. OBMP SEMI-ANNUAL STATUS REPORTS 2019-1 (Page 107)

Recommend to the Watermaster Board to adopt the Semi-Annual OBMP Status Report 2019-1, along with filing a copy with the Court, subject to any necessary non-substantive changes.

D. FISCAL YEAR 2018/19 BUDGET TRANSFER (FORM T-19-06-01) (Page 111)

Approve Fiscal Year 2018/19 Budget Transfer (Form T-19-06-01) as presented.

II. BUSINESS ITEMS

A. REVISED 2014/15 THROUGH 2018/19 ASSESSMENT PACKAGES (Page 119)

Approve the Revised 2014/15 through 2018/19 Assessment Packages along with the assessment of Desalter Replenishment Obligation.

B. RESOLUTION TO LEVY REPLENISHMENT AND ADMINISTRATIVE ASSESSMENTS FOR REVISED 2014/15 THROUGH 2018/19 ASSESSMENT PACKAGES (Page 135)

Review Resolution 2019-05 as presented, and offer advice to Watermaster.

III. REPORTS/UPDATES

A. LEGAL COUNSEL REPORT

- 1. Rules and Regulations 2019 Update
- 2. December 13, 2019 Hearing

B. ENGINEER REPORT

- 1. GLMC Activities
- 2. Safe Yield Recalculation
- 3. PFAS Monitoring

C. CFO REPORT

1. September 2019 Assessment Invoicing and Payments

D. GM REPORT

- 1. Water Activity Reports
- 2. Status report: OBMP Update (Page 145)
- 3. Status report: Storage Management Plan
- 4. Ely 3 Basin
- 5. Other

E. INLAND EMPIRE UTILITIES AGENCY (Page 149)

- 1. MWD Update (Written) (Page 151)
- 2. State and Federal Legislative Reports (Written) (Page 155)
- 3. Community Outreach/Public Relations Report (Written) (Page 171)

F. METROPOLITAN MEMBER AGENCY REPORTS

IV. INFORMATION

1. Cash Disbursements for August 2019 (Page 177)

V. <u>COMMITTEE MEMBER COMMENTS</u>

VI. OTHER BUSINESS

VII. CONFIDENTIAL SESSION - POSSIBLE ACTION

A Confidential Session may be held during the Advisory Committee meeting for the purpose of discussion and possible action.

VIII. FUTURE MEETINGS AT WATERMASTER

9/19/19 Thu	8:00 a.m.	Appropriative Poo	ol Strategic Planning	(Confidential Session Only)

9/19/19 Thu 9:00 a.m. Advisory Committee

9/26/19 Thu 9:00 a.m. Ground-Level Monitoring Committee

9/26/19 Thu 11:00 a.m. Watermaster Board

ADJOURNMENT

I. CONSENT CALENDAR

A. MINUTES

1. Advisory Committee Meeting held on July 18, 2019

DRAFT MINUTES CHINO BASIN WATERMASTER ADVISORY COMMITTEE MEETING

July 18, 2019

The Advisory Committee meeting was held at the offices of the Chino Basin Watermaster located at 9641 San Bernardino Road, Rancho Cucamonga, CA on July 18, 2019.

ADVISORY COMMITTEE MEMBERS PRESENT

APPROPRIATIVE POOL

Teri Layton, Chair San Antonio Water Company Ron Craig City of Chino Hills Dave Crosley City of Chino

Eric Tarango for Josh Swift Fontana Union Water Company Fontana Water Company

Cris Fealy City of Pomona Chris Diggs

Eduardo Espinoza for John Bosler Cucamonga Valley Water District

Monte Vista Water District Van Jew Courtney Jones for Scott Burton City of Ontario

Jurupa Community Services District Chris Berch

City of Upland Steve Ledbetter for Rosemary Hoerning

NON-AGRICULTURAL POOL

Brian Geve, Vice-Chair California Speedway Corporation

AGRICULTURAL POOL

Jeff Pierson, 2nd Vice-Chair Crops

Pete Hall State of California - CIM Bob Feenstra Dairy

WATERMASTER BOARD MEMBERS PRESENT

Eunice Ulloa City of Chino City of Pomona Darron Poulsen

WATERMASTER STAFF PRESENT

Peter Kavounas General Manager Joseph Joswiak Chief Financial Officer Edgar Tellez Foster Senior Environmental Engineer Janine Wilson Senior Accountant Frank Yoo Water Resources Senior Associate Justin Nakano Water Resources Senior Associate

WATERMASTER CONSULTANTS PRESENT

Brad Herrema Brownstein Hyatt Farber Schreck, LLP Andy Malone Wildermuth Environmental, Inc. Carolina Sanchez Wildermuth Environmental, Inc.

OTHERS PRESENT

Matthew Litchfield Three Valleys Municipal Water District San Antonio Water Company Brian Lee Cucamonga Valley Water District Praseetha Krishnan Inland Empire Utilities Agency Shaun Stone

Andy Campbell Inland Empire Utilities Agency

Three Valleys Municipal Water District David De Jesus Chino Basin Water Conservation District Elizabeth Skrzat

Monte Vista Water District Justin Scott-Coe

Rick Rees Wood plc

CALL TO ORDER

Chair Layton called the Advisory Committee meeting to order at 9:00 a.m.

AGENDA – ADDITIONS/REORDER

(0:00:30) Chair Layton requested to pull Consent Calendar Items I.C. and I.D. for separate discussion.

I. CONSENT CALENDAR

A. MINUTES

Approve as presented:

1. Minutes of the Advisory Committee Meeting held June 20, 2019

B. FINANCIAL REPORTS

Receive and file as presented:

- 1. Cash Disbursements for the month of May 2019
- 2. Watermaster VISA Check Detail for the month of May 2019
- 3. Combining Schedule for the Period July 1, 2018 through May 31, 2019
- 4. Treasurer's Report of Financial Affairs for the Period May 1, 2019 through May 31, 2019
- 5. Budget vs. Actual Report for the Period July 1, 2018 through May 31, 2019

C. APPLICATION FOR RECHARGE – FONTANA WATER COMPANY (MAR)

Recommend to the Watermaster Board to approve Fontana Water Company's Application for Recharge and direct Watermaster staff to account for this supplemental water recharged in Fontana Water Company's existing Local Supplemental Storage account.

D. APPLICATION FOR RECHARGE – FONTANA WATER COMPANY (VULCAN)

Recommend to the Watermaster Board to approve Fontana Water Company's Application for Recharge and direct Watermaster staff to account for this supplemental water recharged in Fontana Water Company's existing Local Supplemental Storage account.

E. CONSIDERATION OF APPLICATION FOR LOCAL STORAGE AGREEMENTS – OVERLYING (NON-AGRICULTURAL) POOL

Recommend to the Watermaster Board to approve the storage agreements.

(0:02:58) Motion introduced for Consent Calendar excluding Items I.C. and I.D. Discussion ensued.

(0:03:38)

Motion by Mr. Dave Crosley, seconded by Vice-Chair Brian Geye, and by unanimous vote **Moved to approve Consent Calendar Items I.C. and I.D. as presented.**

Discussion ensued regarding Consent Calendar Items I.C. and I.D.

(0:13:27)

Motion by Mr. Ron Craig, seconded by Mr. Jeff Pierson, and by unanimous vote

Moved to approve Consent Calendar Items I.A, I.B., and I.E. as presented.

II. BUSINESS ITEMS

A. OBMP UPDATE STATUS REPORT-COURT PLEADING

Provide advice and assistance to Watermaster regarding the draft Status Report Regarding Update to the Optimum Basin Management Program.

(0:03:58) Mr. Herrema gave a report.

III. REPORTS/UPDATES

A. LEGAL COUNSEL REPORT

1. Rules and Regulations 2019 Update

(0:05:59) Mr. Herrema gave a report. A discussion ensued.

B. ENGINEER REPORT

- 1. GLMC Activities
- 2. 2020 Safe Yield Reset

(0:07:57) Mr. Malone announced that his report is unchanged from last week's Pool meetings, and he reminded the Committee that the 2020 Safe Yield Reset Peer Review Meeting will be held at the offices Wildermuth Environmental, Inc. on Tuesday, July 23, 2019.

C. CFO REPORT

1. Audit of FY 2017/18 Groundwater Recharge O&M Expenses

(0:08:43) Mr. Joswiak announced that his report is unchanged from last week's Pool meetings. The Committee declined receiving the report.

D. GM REPORT

- 1. Status Report: OBMP Update
- 2. Status Report: Storage Management Plan
- 3. Status Report: Revised Assessment Package Process
- 4. Ely 3 Basin
- 5. Business Plan
- 6. Other

(0:09:05) Mr. Kavounas gave a report and announced that Watermaster will not be holding the regularly scheduled Pool Committee, Advisory Committee and Board meetings during August 2019.

E. INLAND EMPIRE UTILITIES AGENCY

- 1. MWD Update (Written)
- 2. State and Federal Legislative Reports (Written)
- 3. Community Outreach/Public Relations Report (Written)

(0:11:17) Mr. Campbell from Inland Empire Utilities Agency gave a Dry Year Yield update.

F. METROPOLITAN MEMBER AGENCY REPORTS

(0:12:55) Mr. Litchfield announced that Three Valleys Municipal Water District had no reports for the month.

IV. INFORMATION

1. Cash Disbursements for June 2019

V. COMMITTEE MEMBER COMMENTS

(0:13:12) Mr. Jew clarified that Chair Layton call for a vote regarding Mr. Craig's motion regarding the Consent Calendar, excluding Items I.C. and I.D. The action is shown in sequence above.

VI. OTHER BUSINESS

None

VII. CONFIDENTIAL SESSION - POSSIBLE ACTION

None

Approved:_____

Α	n	10	n	ı	P	N	N/	E	N	Т
~ ▲	ı,			u	\boldsymbol{r}	ıv	IWI		ıv	

Chair Layton adjourned the Advisory Committee meeting at 9:14 a.m.

Secretary:

Р4

I. CONSENT CALENDAR

B. FINANCIAL REPORTS

- 1. Cash Disbursements for the month of June 2019
- 2. Watermaster VISA Check Detail for the month of June 2019
- 3. Combining Schedule for the Period July 1, 2018 through June 30, 2019
- 4. Treasurer's Report of Financial Affairs for the Period June 1, 2019 through June 30, 2019
- 5. Budget vs. Actual Report for the Period July 1, 2018 through June 30, 2019
- 6. Cash Disbursements for the month of July 2019
- 7. Watermaster VISA Check Detail for the month of July 2019
- 8. Combining Schedule for the Period July 1, 2019 through July 31, 2019
- 9. Treasurer's Report of Financial Affairs for the Period July 1, 2019 through July 31, 2019
- 10. Budget vs. Actual Report for the Period July 1, 2019 through July 31, 2019



9641 San Bernardino Road, Rancho Cucamonga, Ca 91730 Tel: 909.484.3888 Fax: 909.484.3890 www.cbwm.org

PETER KAVOUNAS, P.E. General Manager

STAFF REPORT

DATE:

September 19, 2019

TO:

Advisory Committee

SUBJECT:

Cash Disbursement Report - Financial Report B1 (June 30, 2019)

(Consent Calendar Item I.B.1.)

SUMMARY

Issue: Record of Cash Disbursements for the month of June 2019.

Recommendation: Receive and file Cash Disbursements for June 2019 as presented.

Financial Impact: Funds disbursed were included in the FY 2018/19 "Amended" Watermaster

Budget.

Future Consideration

Advisory Committee - September 19, 2019: Receive and File

Watermaster Board - September 26, 2019: Receive and File (Normal Course of Business)

ACTIONS:

Appropriative Pool – September 12, 2019: Received and filed
Non-Agricultural Pool – September 12, 2019: Moved unanimously to receive and file, without approval
Agricultural Pool – September 12, 2019: Received and filed
Advisory Committee – September 19, 2019:
Watermaster Board – September 26, 2019:

Watermaster's function is to administer and enforce provisions of the Judgment and subsequent orders of the Court, and to develop and implement an Optimum Basin Management Program

BACKGROUND

A monthly cash disbursement report is provided to keep all members apprised of Watermaster expenditures.

DISCUSSION

Total cash disbursements during the month of June 2019 were \$861,769.99.

The most significant expenditures during the month were to Brownstein Hyatt Farber Schreck in the amount of \$54,659.35 (check number 21503 dated June 4, 2019); Wildermuth Environmental, Inc. in the amount of \$301,950.06 (check number 21523 dated June 11, 2019); and Inland Empire Utilities Agency in the amount of \$309,167.25 (check number 21525 dated June 12, 2019).

ATTACHMENTS

1. Financial Report - B1

	Туре	Date	Num	Name	Memo	Account	Paid Amount
	Bill Pmt -Check	06/04/2019	21503	BROWNSTEIN HYATT FARBER SCHRECK		1012 · Bank of America Gen'l Ckg	
	Bill	04/30/2019	760472		760472	6078 · BHFS Legal - Miscellaneous	18,086.85
					Angelica BK	6078 · BHFS Legal - Miscellaneous	337.50
					Mileage/Parking Expense	8375 BHFS Legal - Appropriative Pool	13.05
					Mileage/Parking Expense	8475 · BHFS Legal - Agricultural Pool	13.05
					Mileage/Parking Expense	8575 · BHFS Legal - Non-Ag Pool	13.04
					Mileage/Parking Expense	6078 · BHFS Legal - Miscellaneous	39.14
					Mileage/Parking Expense	6375 · BHFS Legal - Board Meeting	39.14
	Bill	04/30/2019	760473		Sexual Harrassment Training	6073 · BHFS Legal - Personnel Matters	3,291.30
					760473	6078 · BHFS Legal - Miscellaneous	490.05
					457(f) Plan Regulations	6073 · BHFS Legal - Personnel Matters	388.35
					GM Evaluation	6073 · BHFS Legal - Personnel Matters	457.65
	Bill	04/30/2019	760474		760474	6907.34 · Santa Ana River Water Rights	799.20
	Bill	04/30/2019	760475		760475	6907.33 · Desalter/Hydraulic Control	1,425.60
	Bill	04/30/2019	760476		760476	6907.36 · Santa Ana River Habitat	178.20
	Bill	04/30/2019	760477		760477	6275 · BHFS Legal - Advisory Committee	579.15
					Mileage/Parking Expense	6275 · BHFS Legal - Advisory Committee	39.13
	Bill	04/30/2019	760478		760478	6375 · BHFS Legal - Board Meeting	5,386.50
Ρ7					Lodging 04/25/19	6375 · BHFS Legal - Board Meeting	225.00
7	Bill	04/30/2019	760479		760479	8375 · BHFS Legal - Appropriative Pool	1,381.05
	Bill	04/30/2019	760480		760480	8475 · BHFS Legal - Agricultural Pool	891.00
	Bill	04/30/2019	760481		760481	8575 · BHFS Legal - Non-Ag Pool	1,069.20
	Bill	04/30/2019	760482		760482	6071 · BHFS Legal - Court Coordination	1,069.20
					Delivery/Ground Transportation	6071 · BHFS Legal - Court Coordination	150.00
	Bill	04/30/2019	760483		760483	6072 · BHFS Legal - Rules & Regs	3,198.15
	Bill	04/30/2019	760484		760484	6077 · BHFS Legal - Party Status Maint	26.55
	Bill	04/30/2019	760485		760485	6907.39 · Recharge Master Plan	1,429.65
	Bill	04/30/2019	760486		760486	6907.41 · Prado Basin Habitat Sustain	846.45
	Bill	04/30/2019	760487		760487	6907.42 · Initial Safe Yield Recalc	1,650.60
	Bill	04/30/2019	760488		760488	6907.45 · OBMP Update	2,932.20
	Bill	04/30/2019	760489		760489	6078.13 · Assessment Packages-Updates	7,257.60
	Bill	04/30/2019	760490		760490	6078.25 · Ely 3 Basin Investigation	405.00
	Bill	04/30/2019	760491		760491	6907.46 · Upper SAR Integrated Model	550.80
TOTAL	-						54,659.35
	Bill Pmt -Check	06/04/2019	ACH 060419	CALPERS	1394905143	1012 · Bank of America Gen'l Ckg	
	Bill	05/14/2019	1394905143		Medical Insurance Premium - June 2019	60182.1 · Medical Insurance	8,287.63
TOTAL	-						8,287.63
	Bill Pmt -Check	06/07/2019	ACH 060719	PUBLIC EMPLOYEES' RETIREMENT SYSTEM	Payor #3493	1012 · Bank of America Gen'l Ckg	

	Туре	Date	Num	Name	Memo	Account	Paid Amount
	General Journal	05/31/2019	05/31/2019	PUBLIC EMPLOYEES' RETIREMENT SYSTEM	CalPERS Retirement for 05/19/19-06/01/19	2000 · Accounts Payable	7,444.83
TOTAL							7,444.83
							•
	Bill Pmt -Check	06/11/2019	21504	ACCENT COMPUTER SOLUTIONS, INC.	128387	1012 · Bank of America Gen'l Ckg	100 75
TOTAL	Bill	06/04/2019	128387		Office 365 Business Premium Pro	6054 · Computer Software	123.75 123.75
TOTAL	•						123.75
	Bill Pmt -Check	06/11/2019	21505	ADVANCED OFFICE SMART OFFICE SOLUTION	DI AR865829	1012 · Bank of America Gen'l Ckg	
	Bill	05/22/2019	AR865829		Staples for color copier - acct. # 28019	6031.7 · Other Office Supplies	118.10
TOTAL							118.10
	Bill Pmt -Check	06/11/2019	21506	APPLIED COMPUTER TECHNOLOGIES	3042	1012 · Bank of America Gen'l Ckg	
TOTAL	Bill	05/31/2019	3042		Database Consulting Services - May 2019	6052.2 · Applied Computer Technol	3,449.60
TOTAL	•						3,449.60
	Bill Pmt -Check	06/11/2019	21507	BOWCOCK, ROBERT	Board Member Compensation	1012 ⋅ Bank of America Gen'l Ckg	
	Bill	05/16/2019	5/16 Personnel Comm		5/16/19 Personnel Committee Meeting	6311 · Board Member Compensation	125.00
TOTAL							125.00
Р8	Bill Pmt -Check	06/11/2019	21508	CENTURYLINK	80724054	1012 · Bank of America Gen'l Ckg	
	Bill	05/29/2019	80724054		5/17/19-6/16/19	6053 · Internet Expense	1,060.44
TOTAL							1,060.44
	Bill Pmt -Check	06/11/2019	21509	FILIPPI, GINO	Board Member Compensation	1012 · Bank of America Gen'l Ckg	
	Bill	05/02/2019	5/02 WQ Colloquium		5/02/19 WQ Colloquium	6311 · Board Member Compensation	125.00
	Bill	05/23/2019	5/23 Board Mtg		5/23/19 Board meeting	6311 · Board Member Compensation	125.00
TOTAL							250.00
	Bill Pmt -Check	06/11/2019	21510	GEYE, BRIAN	Board Member Compensation	1012 · Bank of America Gen'l Ckg	405.00
	Bill	05/23/2019	5/23 Board Mtg		5/23/19 Board Meeting	6311 · Board Member Compensation	125.00 125.00
TOTAL	Bill	05/31/2019	4/23 Budget Wkshp		4/23/19 Budget Workshop #1	6311 · Board Member Compensation	250.00
TOTAL	•						200.00
	Bill Pmt -Check	06/11/2019	21511	IN-SITU, INC.	00126873	1012 · Bank of America Gen'i Ckg	
	Bill	05/23/2019	00126873		00126873	7104.6 · Grdwtr Level-Supplies	592.94
TOTAL	-						592.94
	Bill Pmt -Check	06/11/2019	21512	КИНИ, ВОВ	Board Member Compensation	1012 · Bank of America Gen'l Ckg	
	Bill	05/16/2019	5/16 Advisory Comm		5/16/19 Advisory Committee meeting	6311 · Board Member Compensation	125.00
	Bill	05/20/2019	5/20 Personnel Comm		5/20/19 Personnel Committee Meeting	6311 · Board Member Compensation	125.00
	Bill	05/21/2019	5/21 Board Agenda		5/21/19 Board Agenda preview conference call	6311 · Board Member Compensation	125.00

	Туре	Date	· Num	Name	Memo	Account	Paid Amount
	Bill	05/23/2019	5/23 Board Mtg		5/23/19 Board Meeting	6311 · Board Member Compensation	125.00
TOTA	L						500.00
	Bill Pmt -Check	06/11/2019	21513	LOEB & LOEB LLP	1829019	1012 · Bank of America Gen'l Ckg	
	Bill	04/30/2019	1829019		Non-Ag Pool Legal Services - April 2019	8567 · Non-Ag Legal Service	858.60
TOTA	L						858.60
	Bill Pmt -Check	06/11/2019	21514	PIERSON, JEFFREY	Board and Ag Pool Member Compensation	1012 · Bank of America Gen'l Ckg	
	Bill	05/07/2019	5/07 Ad Hoc Comm	incom, on the	5/07/19 Ad Hoc Committee	6311 · Board Member Compensation	125.00
	Bill	05/09/2019	5/09 Ag Pool Mtg		5/09/19 Ag Pool Meeting	8470 · Ag Meeting Attend -Special	125.00
	Bill	05/16/2019	5/16 Advisory Comm		5/16/19 Advisory Committee Meeting	8470 · Ag Meeting Attend -Special	125.00
	Bill	05/16/2019	5/16 Personnel Comm		5/16/19 Personnel Committee Meeting	6311 · Board Member Compensation	125.00
	Bill	05/20/2019	5/20 Personnel Comm		5/20/19 Personnel Committee Meeting	6311 · Board Member Compensation	125.00
	Bill	05/21/2019	5/21 Board Agenda CC		5/21/19 Board Agenda CC	6311 · Board Member Compensation	125.00
	Bill	05/23/2019	5/23 Board Mtg		5/23/19 Board Meeting	6311 · Board Member Compensation	125.00
TOTA		03/23/2019	3/23 Board Wilg		5/25/19 Board Meeting	0311 - Board Welliber Compensation	875.00
1017	L						075.00
	Bill Pmt -Check	06/11/2019	21515	PREMIERE GLOBAL SERVICES	27870234	1012 ⋅ Bank of America Gen'l Ckg	
	Bill	05/30/2019	27870234		Pools agenda prep call on 4/30	8312 · Meeting Expenses	2.07
Р9					Pools agenda prep call on 4/30	8412 · Meeting Expenses	2.07
9					Pools agenda prep call on 4/30	8512 · Meeting Expense	2.08
					Non-Ag Pool meeting call on 5/09	8512 · Meeting Expense	7.45
					OBMP LS 4 call on 5/16	6909.1 · OBMP Meetings	14.92
					Fee - General	6022 · Telephone	39.00
					Fee - Confidential	6022 · Telephone	39.00
					WM coordination call on 4/29	6909.1 · OBMP Meetings	30.73
					WM coordination call on 5/06	6909.1 · OBMP Meetings	17.04
					Pools agenda prep call on 5/07	8312 · Meeting Expenses	2.07
					Pools agenda prep call on 5/07	8412 · Meeting Expenses	2.07
					Pools agenda prep call on 5/07	8512 Meeting Expense	2.07
					Last minute check for pool mtgs call on 5/08	8312 Meeting Expenses	2.86
					Last minute check for pool mtgs call on 5/08	8412 · Meeting Expenses	2.86
					Last minute check for pool mtgs call on 5/08	8512 · Meeting Expense	2.87
					WM coordination call on 5/13	6909.1 · OBMP Meetings	6.24
					WM coordination call on 5/20	6909.1 · OBMP Meetings	14.94
					Personnel Committee meeting call on 5/20	6141.3 · Admin Meetings	17.38
				•	Personnel Committee meeting call on 5/20	6141.3 · Admin Meetings	6.24
					Board agenda preview call on 5/21	6312 · Meeting Expenses	9.39
					Board meeting last minute check call on 5/22	6312 · Meeting Expenses	6.24
					Service Charge	6022 · Telephone	78.00
					Service fee	6022 · Telephone	21.23
						•	

	Туре	Date	Num	Name	Memo	Account	Paid Amount
TOTAL		den i granden gelden b					328.82
	Bill Pmt -Check	06/11/2019	21516	READY REFRESH BY NESTLE	0023230253	1012 · Bank of America Gen'l Ckg	
	Bill	05/29/2019	0023230253		Office Water Bottle - May 2019	6031.7 · Other Office Supplies	39.55
TOTAL	-						39.55
	Bill Pmt -Check	06/11/2019	21517	RR FRANCHISING, INC.	72371	1012 · Bank of America Gen'l Ckg	
	Bill Bill	06/01/2019	72371	KKT KAROTIONO, INO.	Monthly service June 2019	6024 · Building Repair & Maintenance	740.00
TOTAL		00/01/2010	72011		monany convice cano be re-		740.00
701712	-						, , , , , ,
	Bill Pmt -Check	06/11/2019	21518	STATE COMPENSATION INSURANCE FUND	1970970-18	1012 · Bank of America Gen'l Ckg	
	Bill	06/01/2019	1970970-18		Monthly premium 5/26/19-6/26/19	60183 · Worker's Comp Insurance	552.42
TOTAL	-					_	552.42
	Bill Pmt -Check	06/11/2019	21519	TELLEZ-FOSTER, EDGAR	Employee Reimbursement	1012 · Bank of America Gen'l Ckg	
	Bill	05/31/2019			ETF Reimburse - Ops Staff Meeting 5/31/19	6141.3 · Admin Meetings	93.56
TOTAL	-						93.56
	Bill Pmt -Check	06/11/2019	21520	UNION 76	7076-2245-3035-5049	1012 · Bank of America Gen'l Ckg	
P <u>1</u>	Bill	05/31/2019	7076224530355049		May 2019	6175 · Vehicle Fuel	194.64
TOTAL	-						194.64
	Bill Pmt -Check	06/11/2019	21521	VISION SERVICE PLAN	00-101789-0001	1012 ⋅ Bank of America Gen'l Ckg	
	Bill	05/29/2019	00101789	VISION SERVICE I EAR	Vision Insurance Premium - June 2019	60182.2 · Dental & Vision Ins	88.20
TOTAL		00/20/2010	00101700		Vicion Medianes Fromium Cume 2015		88.20
101712	-						
	Bill Pmt -Check	06/11/2019	21522	WESTERN MUNICIPAL WATER DISTRICT	Board Member Compensation	1012 · Bank of America Gen'l Ckg	
	Bill	05/23/2019	5/23 Board Mtg		523/19 Board Meeting - Stockton	6311 · Board Member Compensation	125.00
	Bill	05/31/2019	4/25 Board Mtg		4/25/19 Board Meeting- Stockton	6311 · Board Member Compensation	125.00
TOTAL	-						250.00
	Bill Pmt -Check	06/11/2019	21523	WILDERMUTH ENVIRONMENTAL INC		1012 · Bank of America Gen'l Ckg	0.000.00
	Bill	04/30/2019	2019117		2019117	7510 · PE6&7-IEUA Salinity Mgmt. Plan	3,369.82
	Bill	04/30/2019	2019118		2019118	6906.31 · OBMP-Pool, Adv. Board Mtgs	9,002.31 5,999.65
	Bill	04/30/2019	2019119		2019119	6906.32 · OBMP-Other General Meetings	
	Bill	04/30/2019	2019120		2019120	6906.71 · OBMP-Data ReqCBWM Staff	47,039.60 231.80
	Bill	04/30/2019	2019121		2019121	6906.72 · OBMP-Data ReqNon CBWM Staff	1,242.00
	Bill	04/30/2019	2019122		2019122	6906 · OBMP Engineering Services	11,404.80
	Bill	04/30/2019	2019123		20191233	6906.26 · 2019 OBMP Update 6906.73 · OBMP-2020 Safe Yield Recalc	62,991.00
	Bill	04/30/2019	2019124		2019124	6906.15 · Integrated Model Mtgs-IEUA Cost	2,244.25
	Bill	04/30/2019	2019125		2019125	0900. TO THICE JIAICA MIDDE MILYSTICON COST	2,277.20

Туре	Date	Num	Name	Memo	Account	Paid Amount
Bill	04/30/2019	2019126		2019126	6906.21 · State of the Basin Report	16,743.90
Bill	04/30/2019	2019127		2019127	7103.3 · Grdwtr Qual-Engineering	7,030.92
Bill	04/30/2019	2019128		2019128	7104.3 · Grdwtr Level-Engineering	16,013.36
				Blaine Tech Services, Inc.	7104.8 · Grdwtr Level-Contracted Serv	570.00
Bill	04/30/2019	2019129		Guida Surveying	7107.6 · Grd Level-Contract Svcs	56,692.36
				WSP USA Inc.	7107.6 · Grd Level-Contract Svcs	1,477.78
				2019129	7107.2 · Grd Level-Engineering	1,906.04
Bill	04/30/2019	2019130		2019130	7402 · PE4-Engineering	2,547.00
Bill	04/30/2019	2019131		2019131	7402.10 · PE4 - Northwest MZ1 Area Proj.	17,436.37
Bill	04/30/2019	2019132		2019132	7108.31 · Hydraulic Control - PBHSP	26,708.80
Bill	04/30/2019	2019133		2019133	7109.3 · Recharge & Well - Engineering	1,122.00
Bill	04/30/2019	2019134		2019134	7202.2 · Engineering Svc	1,008.90
Bill	04/30/2019	2019135		2019135	7502 · PE6&7-Engineering	4,909.60
Bill	04/30/2019	2019136		2019136	6906.16 · CBEWP-100% IEUA Cost	4,257.80
ΓAL						301,950.06
Bill Pmt -Check	06/11/2019	21524	YUKON DISPOSAL SERVICE	21136525395	1012 · Bank of America Gen'l Ckg	
Bill	06/04/2019	21136525395		June 2019	6024 · Building Repair & Maintenance	117.14
ΓAL						117.14
Bill Pmt -Check	06/12/2019	21525	INLAND EMPIRE UTILITIES AGENCY	90024217	1012 · Bank of America Gen'l Ckg	
Bill	07/01/2019	90024217		GW Recharge O&M Cost Reimbursement	7206 · Comp Recharge-O&M	309,167.25
ΓAL						309,167.25
Bill Pmt -Check	06/13/2019	21526	ACCENT COMPUTER SOLUTIONS, INC.	128707	1012 ⋅ Bank of America Gen'l Ckg	
Bill	06/10/2019	128707		Replacement Latitude 5590	6055 · Computer Hardware	964.03
ΓAL						964.03
Bill Pmt -Check	06/13/2019	21527	ACWA JOINT POWERS INSURANCE AUTHORI	10614774	1012 ⋅ Bank of America Gen'l Ckg	
Bill	06/04/2019	0614774		Prepayment - July 2019	1409 · Prepaid Life, BAD&D & LTD	228.15
				June 2019	60191 · Life & Disab.Ins Benefits	228.15
ΓAL						456.30
Bill Pmt -Check	06/13/2019	21528	BANK OF AMERICA	XXXX-XXXX-XXXX-9341	1012 · Bank of America Gen'l Ckg	
Bill	05/31/2019	XXXX-XXXX-XXXX-9341	1	50% deposit on laptop-CFO	6055 · Computer Hardware	924.93
				Miscellaneous office supplies	6031.7 Other Office Supplies	14.44
				Miscellaneous field supplies	6151 · Small Tools & Equipment	61.43
				Miscellaneous field supplies	6151 · Small Tools & Equipment	44.97
				Miscellaneous field supplies	6151 Small Tools & Equipment	7.42
				Toll roads account replenishment	6174 · Public Transportation	28.79

Туј	e Date	Num	Name	Memo	Account	Paid Amount
			practice and an artist of the second	USB charging/power-Boardroom	6024 · Building Repair & Maintenance	266.92
				Transfer cables	6054 · Computer Software	86.26
				JW renewal of CAP Certification fee	6111 · Membership Dues	95.95
				RAM for workstation	6055 · Computer Hardware	110.01
				Miscellaneous office supplies	6031.7 · Other Office Supplies	300.89
				Staff luncheon	6141.3 · Admin Meetings	133.89
				JJ regCalPERS Educational Forum 2019	6193.2 · Conference - Registration Fee	430.80
				Miscellaneous office supplies	6031.7 · Other Office Supplies	31.97
				Miscellaneous office supplies	6031.7 · Other Office Supplies	29.66
				Miscellaneous office supplies	6031.7 · Other Office Supplies	26.85
				PK meeting w/B. Bowcock	6312 · Meeting Expenses	17.73
				PK meeting w/V. Jew, J. Bosler	8312 · Meeting Expenses	43.66
				PK meeting w/E. Ulloa	6312 · Meeting Expenses	27.36
				Miscellaneous office supplies	6031.7 · Other Office Supplies	32.61
				Miscellaneous office supplies	6031.7 · Other Office Supplies	56.61
				Miscellaneous office supplies	6031.7 · Other Office Supplies	62.36
				Lunch for 5/16/19 Personnel Committee mtg.	6141.3 · Admin Meetings	95.95
				Miscellaneous office supplies	6031.7 · Other Office Supplies	12.47
				Lunch for training session w/Dave Ceppos	6141.3 · Admin Meetings	70.05
P <u>1</u>				Miscellaneous office supplies	6031.7 · Other Office Supplies	33.82
2				Miscellaneous office supplies	6031.7 · Other Office Supplies	12.47
				Miscellaneous office supplies	6031.7 · Other Office Supplies	34.37
				Miscellaneous office supplies	6031.7 · Other Office Supplies	9.93
				CG membership fee for IAAP	6111 · Membership Dues	143.92
				Lunch for training session w/Dave Ceppos	6141.3 · Admin Meetings	67.28
				Miscellaneous office supplies	6031.7 · Other Office Supplies	27.29
				Miscellaneous office supplies	6031.7 · Other Office Supplies	28.09
				Miscellaneous office supplies	6031.7 · Other Office Supplies	34.51
				Miscellaneous office supplies	6031.7 · Other Office Supplies	49.44
				Miscellaneous office supplies	6031.7 · Other Office Supplies	10.32
				PK meeting w/M. Litchfield	8312 · Meeting Expenses	44.21
				Lunch for ground level monitoring committee	7107.9 · Grd Level-Other	29.92
TOTAL						3,729.89
Bill Pmt -	Check 06/13/2019	21529	CORELOGIC INFORMATION SOLUTIONS	81967057	1012 · Bank of America Gen'l Ckg	
Bill		81967057	CONCECCIONAL CHARACTER SOCIETIONS	81967057	7103.7 · Grdwtr Qual-Computer Svc	62.50
5.11	00/01/2019	31001001		81967057	7101.4 · Prod Monitor-Computer	62.50
TOTAL				0,00,001		125.00
Bill Pmt -			DE HAAN, HENRY	Ag Pool Member Compensation	1012 · Bank of America Gen'l Ckg	
Bill	05/31/2019	4/11 Ag Pool Mtg		4/11/19 Ag Pool Meeting	8411 · Ag Pool Member Compensation	25.00

	Туре	Date	Num	Name	Memo	Account	Paid Amount
					4/11/19 Ag Pool Meeting	8470 · Ag Meeting Attend -Special	100.00
TOTAL	L					_	125.00
	Bill Pmt -Check	06/13/2019	21531	EGOSCUE LAW GROUP, INC.	12337	1012 · Bank of America Gen'l Ckg	44.740.50
TOTAL	Bill	05/31/2019	12337		Ag Pool Legal Services - May 2019	8467 · Ag Legal & Technical Services	14,712.50
TOTAI	L						14,712.50
	Bill Pmt -Check	06/13/2019	21532	FEDAK & BROWN LLP	Audit Firm - Progress Billing	1012 ⋅ Bank of America Gen'l Ckg	
	Bill	05/31/2019			May 2019	6062 · Audit Services	3,605.00
TOTAI	L				,	_	3,605.00
	Bill Pmt -Check	06/13/2019	21533	FEENSTRA, BOB	Ag Pool Member Compensation	1012 · Bank of America Gen'l Ckg	
	Bill	05/13/2019	5/13 Ag Pool Mtg		5/13/19 Ag Pool Meeting	8470 · Ag Meeting Attend -Special	125.00
	Bill	05/16/2019	5/16 OBMP Update Mtg		5/16/19 OBMP Update LS4	8470 · Ag Meeting Attend -Special	125.00
	Bill	05/16/2019	5/16 Bd/Pool Chairs		5/16/19 Board and Pool Chairs meeting	8470 · Ag Meeting Attend -Special	125.00
	Bill	05/16/2019	5/16 Personnel Comm		5/16/19 Personnel Committee meeting	8470 · Ag Meeting Attend -Special	125.00
	Bill	05/23/2019	5/23 Board Mtg		5/23/19 Board meeting	8470 · Ag Meeting Attend -Special	125.00
TOTAL	L					_	625.00
P 1	Bill Pmt -Check	06/13/2019	21534	INLAND EMPIRE UTILITIES AGENCY	1800004216	1012 · Bank of America Gen'l Ckg	
ω	Bill	06/06/2019	1800004216		Lower Day improvement projects inv. #8	7690.8 · Lower Day Basin RMPU (TO #2)	16,641.53
TOTAI	L						16,641.53
	Bill Pmt -Check	06/13/2019	21535	JOHN J. SCHATZ	Appropriative Book Logal Services	1012 ⋅ Bank of America Gen'l Ckg	
	Bill	05/31/2019	21535	JOHN J. SCHATZ	Appropriative Pool Legal Services May 2019	8367 · Legal Service	4,930.00
	DIII	03/3/1/2019			Third Party Expenses	8367 · Legal Service	844.65
TOTAI	ı				mild raity Expenses	Logal del vide	5,774.65
10171	_						0,77 1.00
	Bill Pmt -Check	06/13/2019	21536	KESSLER ALAIR INSURANCE SERVICES, INC	. 773743	1012 · Bank of America Gen'l Ckg	
	Bill	06/03/2019	773743	·	D&O Coverage - June - 30 days	6085 · Business Insurance Package	1,027.87
					D&O Coverage - July - 31 days	1401 · Prepaid Insurance-Pkg	1,062.13
TOTAI	L			•			2,090.00
	Bill Pmt -Check	06/13/2019	21537	MONTE VISTA WATER DIST	Reimbursement Payments	1012 · Bank of America Gen'l Ckg	
	Bill	05/31/2019	SCADA		SCADA Installation, Monitoring Reimburse	7107.63 · Grd Level-MVWD SCADA Reimburs	3,343.75
	Bill	05/31/2019	SCADA		SCADA Installation, Monitoring Reimburse	7107.63 · Grd Level-MVWD SCADA Reimburs	1,343.75
TOTA	L						4,687.50
	•						
	Bill Pmt -Check	06/13/2019	21538	PRECIADO, VICTOR	Board Member Compensation	1012 · Bank of America Gen'l Ckg	
	Bill ·	05/31/2019	4/25 Board Mtg		4/25/19 Board Meeting	6311 · Board Member Compensation	125.00
TOTA	L						125.00

	Type	Date	Num	Name	Memo	Account	Paid Amount
	General Journal	06/13/2019	06/13/2019	ADP, LLC	ADP Tax Service for 03/31/19-0261325-00	1012 · Bank of America Gen'l Ckg	
					ADP Tax Service for 03/31/19-0261325-00	1012 · Bank of America Gen'l Ckg	38.00
TOTAL							38.00
	General Journal	06/14/2019	06/14/2019	ADP, LLC	ADP Payroll Service for 06/01/19-536758970	1012 · Bank of America Gen'l Ckg	
					ADP Payroll Service for 06/01/19-536758970	1012 · Bank of America Gen'l Ckg	161.55
TOTAL							161.55
	Check	06/17/2019	06/17/2019	Service Charge	Service Charge	1012 · Bank of America Gen'l Ckg	
					Service Charge	6039.1 · Banking Service Charges	605.34
TOTAL							605.34
	General Journal	06/20/2019	06/20/2019	Payroll and Taxes for 06/02/19-06/15/19	Payroll and Taxes for 06/02/19-06/15/19	1012 · Bank of America Gen'l Ckg	
					Direct Deposits for 06/02/19-06/15/19	1012 · Bank of America Gen'l Ckg	31,580.56
					Payroll Taxes for 06/02/19-06/15/19	1012 · Bank of America Gen'l Ckg	10,185.69
				ICMA-RC	457(f) EE Deductions for 06/02/19-06/15/19	1012 · Bank of America Gen'l Ckg	5,166.72
				ICMA-RC	401(a) EE Deductions for 06/02/19-06/15/19	1012 · Bank of America Gen'l Ckg	1,481.89
TOTAL	·					•	48,414.86
4	Bill Pmt -Check	06/20/2019	ACH062019	PUBLIC EMPLOYEES' RETIREMENT SYSTEM	Payor #3493	1012 · Bank of America Gen'l Ckg	
	General Journal	06/15/2019	06/15/2019	PUBLIC EMPLOYEES' RETIREMENT SYSTEM	CalPERS Retirement for 06/02/19-06/15/19	2000 · Accounts Payable	7,444.83
TOTAL							7,444.83
	General Journal	06/21/2019	06/21/2019	ADP, LLC	ADP Tax Service for 03/31/19-537143236	1012 · Bank of America Gen'l Ckg	
					ADP Tax Service for 03/31/19-537143236	1012 · Bank of America Gen'l Ckg	19.80
TOTAL							19.80
	Bill Pmt -Check	06/24/2019	21539	CUCAMONGA VALLEY WATER DISTRICT	Office Lease	1012 · Bank of America Gen'l Ckg	
	Bill	06/18/2019			Office lease due July 1, 2019	1422 · Prepaid Rent	6,866.54
TOTAL							6,866.54
	Bill Pmt -Check	06/24/2019	21540	FRONTIER COMMUNICATIONS	909-484-3890-050914-5	1012 · Bank of America Gen'l Ckg	
	Bill	06/18/2019	9094838900509145		Office fax	6022 · Telephone	146.01
TOTAL							146.01
	Bill Pmt -Check	06/24/2019	21541	GREAT AMERICA LEASING CORP.	24995275	1012 · Bank of America Gen'l Ckg	
	Bill	06/18/2019	24995275		Invoice for June 2019	6043.1 · Ricoh Lease Fee	2,661.62
TOTAL							2,661.62
	Bill Pmt -Check	06/24/2019	21542	HUITSING, JOHN	Ag Pool Member Compensation	1012 - Bank of America Gen'l Ckg	

	Туре	Date	Num	Name	Memo	Account	Paid Amount
	Bill	05/09/2019	5/09 Ag Pool Mtg		5/09/19 Ag Pool Meeting	8411 · Ag Pool Member Compensation	25.00
					5/09/19 Ag Pool Meeting	8470 · Ag Meeting Attend -Special	100.00
TOTAL	-						125.00
	Bill Pmt -Check	06/24/2019	21543	LEGAL SHIELD	111802	1012 ⋅ Bank of America Gen'l Ckg	
	Bill		111802	ELGAL OHIELD	Employee deductions - June 2019	60194 · Other Employee Insurance	51.80
TOTAL					Zimpleyee deddedinin tume zero	Color Caler Employee mediane	51.80
	Bill Pmt -Check	06/24/2019	21544	STAULA, MARY L	Retiree Medical	1012 · Bank of America Gen'l Ckg	
	Bill	07/01/2019			Retiree Medical	60182.4 · Retiree Medical	25.87
TOTAL	-						25.87
	Bill Pmt -Check	06/24/2019	21545	THREE VALLEYS MUNICIPAL WATER DIST	LB581	1012 · Bank of America Gen'l Ckg	
	Bill	05/30/2019	LB581	TIMEL VALLETS MONICIPAL WATER DIST	PK, JJ, ETF,AN-5/30/19 TVMWD Leadership	6193.2 · Conference - Registration Fee	80.00
TOTAL		00/00/2010	25001		11, 60, E11, AT GOOD TO TVINIVE LEGACISTIF	5 TOO.2 Connections - Regionation 1 Co	80.00
	Bill Pmt -Check	06/24/2019	21546	UNITED HEALTHCARE	0505296443	1012 · Bank of America Gen'l Ckg	
	Bill	06/18/2019	052505296443		Dental Insurance Premium - July 2019	60182.2 · Dental & Vision Ins	744.12
TOTAL	-						744.12
Ŋ	Bill Pmt -Check	06/24/2019	21547	UNIVERSITY OF LA VERNE	Certified Administrative Professional	1012 · Bank of America Gen'l Ckg	
	Bill	06/19/2019			Registration-CG-CAP Program	6193.2 · Conference - Registration Fee	2,299.00
TOTAL	-						2,299.00
	Bill Pmt -Check	06/24/2019	21548	VERIZON WIRELESS	9831452616	1012 ⋅ Bank of America Gen'l Ckg	
	Bill	06/14/2019	9831452616		Acct #470810953-00001	6022 · Telephone	297.53
TOTAL	_						297.53
	Bill Pmt -Check	06/25/2019	ACH 062519	PUBLIC EMPLOYEES' RETIREMENT SYSTEM	Payor #3493	1012 · Bank of America Gen'l Ckg	
	Bill	06/01/2019	15688644		Annual Unfunded Accrued Liability-Plan 3299	60180 · Employers PERS Expense	5,456.55
TOTAL	-						5,456.55
	Bill Pmt -Check	06/26/2019	21549	KESSLER ALAIR INSURANCE SERVICES, INC.	Chino Basin Watermaster	1012 · Bank of America Gen'l Ckg	
	Bill	06/26/2019	ChinoBW	,,,,,,,,,,,,,,,,,,,,,,,,,,,,,,,,,,,,,,,	Business Insurance - 5 days	6085 · Business Insurance Package	163.53
					Business Insurance - 360 days	1401 · Prepaid Insurance-Pkg	11,773.87
TOTAL	-				•	· -	11,937.40
	General Journal	06/28/2019	19/06/17	ADP, LLC	ADP Tax Service for 06/15/19-537615084	1012 · Bank of America Gen'l Ckg	
					ADP Tax Service for 06/15/19-537615084	1012 · Bank of America Gen'l Ckg	161.55
TOTAL	-						161.55

	Туре	Date	Num	Name	Memo	Account	Paid Amount	
	General Journal	06/28/2019	06/28/2019	Special Payroll-06/30/19	Special Payroll-06/30/19	1012 · Bank of America Gen'l Ckg		
					Direct Deposits for 06/30/19	1012 · Bank of America Gen'l Ckg	7,387.38	
					Payroll Taxes for 06/30/19	1012 · Bank of America Gen'l Ckg	2,757.62	
TOTAI	-						10,145.00	
	Bill Pmt -Check	06/28/2019	21550	ACCENT COMPUTER SOLUTIONS, INC.	128808	1012 · Bank of America Gen'l Ckg		
	Bill	07/01/2019	128808	,, ,, ,, ,, ,, ,	Monthly service - July 2019	6052.4 · IT Managed Services	4,116.00	
					Overwatch - July 2019	6052.5 · IT Data Backup/Storage	699.00	
					Omni Cloud - July 2019	6052.5 · IT Data Backup/Storage	117.00	
					Office 365 Business premium - July 2019	6052.4 · IT Managed Services	244.75	
					Image Office Storage (per GB, per month)	6052.5 · IT Data Backup/Storage	876.82	
TOTAI	_						6,053.57	
	Bill Pmt -Check	06/28/2019	21551	BROWNSTEIN HYATT FARBER SCHRECK	VOID:	1012 · Bank of America Gen'l Ckg	0.00	
TOTAI		00/20/2010	2.00.				0.00	
	Bill Pmt -Check	00/20/2040	21552	CALIFORNIA STATE UNIVERSITY - SACRAM	EN 409440E	1012 · Bank of America Gen'l Ckg		
	Bill Pilit -Check	06/28/2019	1081405	CALIFORNIA STATE UNIVERSITY - SACRAW	Faciltation training w/Dave Ceppos	6193 · Employee Training	3,495.00	
TOTA		06/17/2019	1001405		raciliation training w/Dave Ceppos	0193 · Employee Training	3,495.00	
7	_						0,400.00	
6	Bill Pmt -Check	06/28/2019	21553	CD CATERING & EVENT SERVICES	9767	1012 · Bank of America Gen'l Ckg		
	Bill	06/27/2019	9767		Lunch for 6/27/19 Watermaster Board meeting	6312 · Meeting Expenses	600.69	
TOTA	L						600.69	
	Bill Pmt -Check	06/28/2019	21554	CENTURYLINK	81638452	1012 · Bank of America Gen'l Ckg		
	Bill	06/24/2019	81638452	OLIVIORI LINIC	6/17/19-7/16/19	6053 · Internet Expense	1,060.44	
тота		00/2 1/2010	01000102		3,1,1,5,1,13,13		1,060.44	
	Bill Pmt -Check	06/28/2019	21555	EMPOWER LAB	1092	1012 · Bank of America Gen'l Ckg		
	Bill	05/31/2019	1092	EMPOWER LAD	5/29/19 mtg w/PK	6193 · Employee Training	500.00	
TOTA		05/3 1/2019	1092		SIZER EITING WIFT	C100 Employee training	500.00	
	Bill Pmt -Check	06/28/2019	21556	LOEB & LOEB LLP	1831436	1012 · Bank of America Gen'l Ckg		
	Bill	05/31/2019	1831436		Non-Ag Pool Legal Services - May 2019	8567 · Non-Ag Legal Service	4,149.90	
TOTA	L						4,149.90	
	Bill Pmt -Check	06/28/2019	21557	NELSON, ANNA	Employee Reimbursement	1012 · Bank of America Gen'l Ckg		
	Bill	06/28/2019			Lunch meetings	6141.3 · Admin Meetings	174.36	
					Mileage reimbursement for lunch meetings	6173 · Airfare/Mileage	134.32	
TOTA	L						308.68	

	Type	Date	Num	Name	Memo	Account	Paid Amount
	Bill Pmt -Check	06/28/2019	21558	STANDARD INSURANCE CO.	Policy # 00-649299-0009	1012 · Bank of America Gen'l Ckg	
	Bill	06/24/2019	006492990009		Policy # 00-649299-0009	60191 · Life & Disab.Ins Benefits	857.37
TOTAL	-						857.37
	Bill Pmt -Check	06/28/2019	21559	VERIZON WIRELESS	982025775	1012 ⋅ Bank of America Gen'l Ckg	
	Bill	06/24/2019	9832025775		Acct #642073270-00001	7103.7 · Grdwtr Qual-Computer Svc	100.04
TOTAL	-						100.04
	Bill Pmt -Check	06/28/2019	21560	VISION SERVICE PLAN	00-101789-0001	1012 · Bank of America Gen'l Ckg	
	Bill	06/27/2019	00101789		Vision Insurance Premium - July 2019	60182.2 · Dental & Vision Ins	88.20
TOTAL							88.20
	Bill Pmt -Check	06/28/2019	21561	WILDERMUTH ENVIRONMENTAL INC	VOID:	1012 ⋅ Bank of America Gen'l Ckg	0.00
TOTAL	-						0.00
	General Journal	06/30/2019	06/30/2019	Wage Works FSA Direct Debits - June 2019	Wage Works FSA Direct Debits - June 2019	1012 · Bank of America Gen'l Ckg	
					Wage Works FSA Direct Debits - June 2019	1012 · Bank of America Gen'l Ckg	509.60
					Wage Works FSA Direct Debits - June 2019	1012 · Bank of America Gen'l Ckg	509.60
					Wage Works FSA Direct Debits - June 2019	1012 · Bank of America Gen'l Ckg	76.25
T <u>O</u> TAL	-						1,095.45
7						Total Disbursements:	861,769.99

THIS PAGE

HAS

INTENTIONALLY

BEEN LEFT

BLANK

FOR PAGINATION



9641 San Bemardino Road, Rancho Cucamonga, Ca 91730 Tel: 909.484.3888 Fax: 909.484.3890 www.cbwm.org

PETER KAVOUNAS, P.E. General Manager

STAFF REPORT

DATE:

September 19, 2019

TO:

Advisory Committee

SUBJECT:

VISA Check Detail Report - Financial Report B2 (June 30, 2019)

(Consent Calendar Item I.B.2.)

SUMMARY

Issue: Record of VISA credit card payment disbursed for the month of June 2019.

Recommendation: Receive and file VISA Check Detail Report for June 2019 as presented.

<u>Financial Impact</u>: Funds disbursed were included in the FY 2018/19 "Amended" Watermaster Budget.

Future Consideration

Advisory Committee – September 19, 2019: Receive and File Watermaster Board – September 26, 2019: Receive and File (Normal Course of Business)

<u>ACTIONS:</u>

Appropriative Pool – September 12, 2019: Received and filed
Non-Agricultural Pool – September 12, 2019: Moved unanimously to receive and file, without approval
Agricultural Pool – September 12, 2019: Received and filed
Advisory Committee – September 19, 2019:
Watermaster Board – September 26, 2019:

Watermaster's function is to administer and enforce provisions of the Judgment and subsequent orders of the Court, and to develop and implement an Optimum Basin Management Program

BACKGROUND

A monthly VISA Check Detail report is provided to keep all members apprised of Watermaster expenditures charged against the General Manager and Chief Financial Officer's Bank of America VISA card.

DISCUSSION

The total cash disbursements during the month of June 2019 was \$3,729.89. The payment was processed in the amount of \$3,729.89 (by check number 21528 dated June 13, 2019). The monthly charges for June 2019 of \$3,729.89 were for routine and customary expenditures and properly documented with receipts.

ATTACHMENTS

1. Financial Report - B2

TOTAL

Туре	Type Num Date Name		Memo	Account	Paid Amount	
Bill Pmt -Check	06/13/2019	21528	BANK OF AMERICA	XXXX-XXXX-XXXX-9341	1012 · Bank of America Gen'l Ckg	
Bill	05/31/2019	XXXX-XXXX-X	XXX-9341	50% deposit on laptop-CFO	6055 · Computer Hardware	924.93
				Miscellaneous office supplies	6031.7 · Other Office Supplies	14.44
				Miscellaneous field supplies	6151 · Small Tools & Equipment	61.43
				Miscellaneous field supplies	6151 · Small Tools & Equipment	44.97
				Miscellaneous field supplies	6151 · Small Tools & Equipment	7.42
				Toll roads account replenishment	6174 · Public Transportation	28.79
				Miscellaneous office supplies	6031.7 · Other Office Supplies	190.34
				USB charging/power-Boardroom	6024 · Building Repair & Maintenance	266.92
				Transfer cables	6054 · Computer Software	86.26
				JW renewal of CAP Certification fee	6111 · Membership Dues	95.95
				RAM for workstation	6055 · Computer Hardware	110.01
				Miscellaneous office supplies	6031.7 · Other Office Supplies	300.89
				Staff luncheon	6141.3 · Admin Meetings	133.89
				JJ regCalPERS Educational Forum 2019	6193.2 · Conference - Registration Fee	430.80
				Miscellaneous office supplies	6031.7 · Other Office Supplies	61.63
				Miscellaneous office supplies	6031.7 · Other Office Supplies	26.85
				PK meeting w/B. Bowcock	6312 · Meeting Expenses	17.73
				PK meeting w/V. Jew, J. Bosler	8312 · Meeting Expenses	43.66
				PK meeting w/E. Ulloa	6312 · Meeting Expenses	27.36
				Miscellaneous office supplies	6031.7 · Other Office Supplies	32.61
				Miscellaneous office supplies	6031.7 · Other Office Supplies	56.61
				Miscellaneous office supplies	6031.7 · Other Office Supplies	62.36
				Lunch for 5/16/19 Personnel Committee mtg.	6141.3 · Admin Meetings	95.95
				Miscellaneous office supplies	6031.7 · Other Office Supplies	12.47
				Lunch for training session w/Dave Ceppos	6141.3 · Admin Meetings	70.05
				Miscellaneous office supplies	6031.7 · Other Office Supplies	33.82
				Miscellaneous office supplies	6031.7 · Other Office Supplies	12.47
				Miscellaneous office supplies	6031.7 · Other Office Supplies	34.37
				Miscellaneous office supplies	6031.7 · Other Office Supplies	9.93
				CG membership fee for IAAP	6111 · Membership Dues	143.92
				Lunch for training session w/Dave Ceppos	6141.3 · Admin Meetings	67.28
				Miscellaneous office supplies	6031.7 · Other Office Supplies	27.29
				Miscellaneous office supplies	6031.7 · Other Office Supplies	28.09
				Miscellaneous office supplies	6031.7 · Other Office Supplies	34.51
				Miscellaneous office supplies	6031.7 · Other Office Supplies	49.44
				Miscellaneous office supplies	6031.7 · Other Office Supplies	10.32
				PK meeting w/M. Litchfield	8312 · Meeting Expenses	44.21
				Lunch for ground level monitoring committee	7107.9 · Grd Level-Other	29.92
					Total Disbursements:	3,729.89

THIS PAGE

HAS

INTENTIONALLY

BEEN LEFT

BLANK

FOR PAGINATION



9641 San Bernardino Road, Rancho Cucamonga, Ca 91730 Tel: 909.484.3888 Fax: 909.484.3890 www.cbwm.org

PETER KAVOUNAS, P.E. General Manager

STAFF REPORT

DATE:

September 19, 2019

TO:

Advisory Committee

SUBJECT:

Combining Schedule of Revenue, Expenses and Changes in Net Assets for the Period July

1, 2018 through June 30, 2019 - Financial Report B3 (June 30, 2019)

(Consent Calendar Item I.B.3.)

SUMMARY

<u>Issue</u>: Record of Revenue, Expenses and Changes in Net Assets for the Period July 1, 2018 through June 30, 2019.

<u>Recommendation</u>: Receive and file Combining Schedule of Revenue, Expenses and Changes in Net Assets for the Period July 1, 2018 through June 30, 2019 as presented.

<u>Financial Impact</u>: Funds disbursed were included in the FY 2018/19 "Amended" Watermaster Budget.

Future Consideration

Advisory Committee - September 19, 2019: Receive and File

Watermaster Board - September 26, 2019: Receive and File (Normal Course of Business)

ACTIONS:

Appropriative Pool – September 12, 2019: Received and filed
Non-Agricultural Pool – September 12, 2019: Moved unanimously to receive and file, without approval
Agricultural Pool – September 12, 2019: Received and filed
Advisory Committee – September 19, 2019:
Watermaster Board – September 26, 2019:

Watermaster's function is to administer and enforce provisions of the Judgment and subsequent orders of the Court, and to develop and implement an Optimum Basin Management Program

BACKGROUND

A Combining Schedule of Revenue, Expenses and Changes in Net Assets for the period July 1, 2018 through June 30, 2019 is provided to keep all members apprised of the FY 2018/19 cumulative Watermaster revenues, expenditures and changes in net assets for the period listed.

DISCUSSION

The Combining Schedule of Revenue, Expenses and Changes in Net Assets has been created from various financial reports and statements created from Intuit QuickBooks Enterprise Solutions 18.0, the Watermaster accounting system. The Combining Schedule provided balances to the supporting documentation in the Watermaster accounting system as presented.

ATTACHMENTS:

1. Financial Report - B3

CHINO BASIN WATERMASTER COMBINING SCHEDULE OF REVENUE, EXPENSES AND CHANGES IN NET ASSETS FOR THE PERIOD JULY 1, 2018 THROUGH JUNE 30, 2019

		OPTIMUM	POOL ADMINISTRA					GASB 75		AMENDED
	WATERMASTER ADMINISTRATION		APPROPRIATIVE POOL	AG POOL	NON-AG POOL	GROUNDWATER REPLENISHMENT	LAIF VALUE ADJ	BEG. NET POSITION	GRAND TOTALS	BUDGET 2018-2019
Administrative Revenues: Administrative Assessments		iva un toementi	8,298,615	1002	392,157	THE PERIOD WENT	V/1202 / 120.]	·	8,690,772	8,695,545
Interest Revenue Mutual Agency Project Revenue	167,712		213,712	12,036	2,107				227,855 167,712	63,968 167,712
Miscellaneous Income Total Revenues	238 167,951		8,512,327	12,036	394,264			_	238 9,086,578	0 8,927,225
	107,001		0,012,021	12,000	004,204				0,000,010	0,021,220
Administrative & Project Expenditures: Watermaster Administration Watermaster Board-Advisory Committee Ag Pool Misc. Expense - Ag Fund	1,950,565 197,612			_					1,950,565 197,612	1,654,141 209,519 400
Pool Administration Optimum Basin Momt Administration		1,902,174	135,480	397,651	142,771				675,901 1,902,174	690,643 2,038,267
OBMP Project Costs Debt Service		4,227,588 516,021							4,227,588 516,021	5,412,869 580,585
Basin Recharge Improvements Total Administrative/OBMP Expenses	2,148,177	1,434,159 8,079,941	135,480	397,651	142,771				1,434,159 10,904,019	3,068,941 13,655,365
Net Administrative/OBMP Expenses	(1,980,226)	(8,079,941)	•	•	•	-	-	-	10,904,019	13,033,363
Allocate Net Admin Expenses To Pools Allocate Net OBMP Expenses To Pools	1,980,226	6,129,761	1,391,031 4,305,915.21	515,087 1,594,445	74,108 229,400.62				-	
Allocate Debt Service to App Pool		516,021	516,021	1,594,445	229,400.02				-	
Allocate Basin Recharge to App Pool		1,434,159	1,434,159						-	
Agricultural Expense Transfer* Total Expenses		_	2,507,183 10,289,789	(2,507,183)	446,279				10,904,019	13,655,365
Net Administrative Income		-	(1,777,462)	12,036	(52,016)		-	-	(1,817,442)	(4,728,140)
Other Income/(Expense)								_		
Replenishment Water Assessments Desalter Replenishment Obligation						796,239			796,239 -	0 0
Non-Ag Stored Water Purchases Exhibit "G" Non-Ag Pool Water			131,000						131,000	0
RTS Charges from IEUA			131,000			(29,084)			(29,084)	0
Interest Revenue MWD Water Purchases						10,776			10,776 -	0 0
Non-Ag Stored Water Purchases Exhibit "G" Non-Ag Pool Water			(131,000)						(131,000)	0
MWD Water Purchases			(101,1000)			(459,025)			(459,025)	0
Groundwater Replenishment LAIF - Fair Market Value Adjustment						-	36,645		36,645	0
Other Post-Employment Benefits (OPEB) Refund-Excess Reserves			-		-			-	-	0
Refund-Recharge Debt			(57,732)						(57,732)	0
Funding To/(From) Reserves Net Other Income/(Expense)		-	(57,732)	-	-	318,906	36,645	-	297,819	0
Net Transfers To/(From) Reserves		(1,519,622) __	(1,835,194)	12,036	(52,016)	318,906	36,645	_	(1,519,622)	(4,728,140)
Net Assets, July 1, 2018		0	9,661,977	493,108	80,791	(4,534)	(20,461)	(443,445)	9,767,436	
Net Assets, End of Period		=	7,826,783	505,144	28,775	314,372	16,184	(443,445)	8,247,814	8,247,814
17/18 Assessable Production 17/18 Production Percentages			76,859.928 70.246%	28,460.605 26.012%	4,094.766 3.742%				109,415.299 100.000%	

^{*}Fund balance transfer as agreed to in the Peace Agreement.

N:\Administration\Meetings - Agendas & Minutes\2019\Staff Reports\09 - September\Advisor\\20190919 - B3 Combining Schedule_June 2019.xisx\Jul2018-Jun2019

THIS PAGE

HAS

INTENTIONALLY

BEEN LEFT

BLANK

FOR PAGINATION



9641 San Bernardino Road, Rancho Cucamonga, Ca 91730 Tel: 909.484.3888 Fax: 909.484.3890 www.cbwm.org

PETER KAVOUNAS, P.E. General Manager

STAFF REPORT

DATE:

September 19, 2019

TO:

Advisory Committee

SUBJECT:

Treasurer's Report of Financial Affairs for the Period June 1, 2019 through June 30, 2019

- Financial Report B4 (June 30, 2019)

(Consent Calendar Item I.B.4.)

SUMMARY

<u>Issue</u>: Record of increases or decreases in the cash position, assets and liabilities of Watermaster for the Period of June 1, 2019 through June 30, 2019.

<u>Recommendation</u>: Receive and file Treasurer's Report of Financial Affairs for the Period June 1, 2019 through June 30, 2019 as presented.

<u>Financial Impact</u>: Funds disbursed were included in the FY 2018/19 "Amended" Watermaster Budget.

Future Consideration

Advisory Committee - September 19, 2019: Receive and File

Watermaster Board - September 26, 2019: Receive and File (Normal Course of Business)

ACTIONS:

Appropriative Pool – September 12, 2019: Received and filed
Non-Agricultural Pool – September 12, 2019: Moved unanimously to receive and file, without approval
Agricultural Pool – September 12, 2019: Received and filed
Advisory Committee – September 19, 2019:
Watermaster Board – September 26, 2019:

BACKGROUND

A Treasurer's Report of Financial Affairs for the Period June 1, 2019 through June 30, 2019 is provided to keep all members apprised of the total cash in banks (Bank of America, LAIF, and CaITRUST); cash on deposit in trust with the County of San Bernardino as a result of the Cooperation and Reimbursement Agreement between Chino Basin Watermaster and County of San Bernardino dated May 25, 2017; and cash on hand at the Watermaster office (petty cash) at the end of the period stated. The Treasurer's Report details the change (increase or decrease) in the overall cash position of Watermaster, as well as the changes (increase or decrease) to the assets and liabilities section of the balance sheet. The report also provides a detailed listing of all deposits and/or withdrawals in the California State Treasurer's Local Agency Investment Fund (LAIF) and/or CaITRUST, the most current effective yield as of the last quarter, and the ending balance in LAIF as of the reporting date.

DISCUSSION

The Treasurer's Report of Financial Affairs has been created from various financial reports and statements created from Intuit QuickBooks Enterprise Solutions 18.0, the Watermaster accounting system. The Treasurer's Report provided, balances to the supporting documentation in the Watermaster accounting system, as well as the supporting bank statements.

ATTACHMENTS

1. Financial Report - B4

CHINO BASIN WATERMASTER TREASURER'S REPORT OF FINANCIAL AFFAIRS FOR THE PERIOD JUNE 1, 2019 THROUGH JUNE 30, 2019

		DEPOSITORIES: Cash on Hand - Petty Cash Bank of America		ф	202.020	\$	500
		Governmental Checking-Demand Deposits Zero Balance Account - Payroll Trust Account - County of San Bernardino Local Agency Investment Fund - Sacramento		\$	383,936 -	383 9,470	,936 845 ,714
		TOTAL CASH IN BANKS AND ON HAND TOTAL CASH IN BANKS AND ON HAND	6/30/2019 5/31/2019			\$ 9,855 10,664	
		PERIOD INCREASE (DECREASE)				\$ (808)	,390)
	CHANGE IN CASH POSITION DUE TO:						
		Assessments Receivable				\$,617) -
; >	(Decrease)/Increase in Liabilities	Prepaid Expenses, Deposits & Other Current Assets Accounts Payable Accrued Payroll, Payroll Taxes & Other Current Liabilities Long Term Liabilities Transfer to/(from) Reserves				 (395 84 2	,988 ,447) ,751 ,768 ,833)
		PERIOD INCREASE (DECREASE)				 (808)	,390)

	Petty Cash	G	ovt'l Checking Demand	 ro Balance Account Payroll	ust Account County of n Bernardino	Local Agency vestment Funds	Totals
SUMMARY OF FINANCIAL TRANSACTIONS:							
Balances as of 5/31/2019	\$ 500	\$	543,972	\$ -	\$ 845	\$ 10,119,068	\$ 10,664,386
Deposits	-		701,734	-	-	36,645	738,380
Transfers	_		(147,190)	(103,559)	_	(685,000)	(935,749)
Withdrawals/Checks	 _		(714,580)	 103,559	 _	 ·	 (611,021)
Balances as of 6/30/2019	\$ 500	\$	383,936	\$ -	\$ 845	\$ 9,470,714	\$ 9,855,995
PERIOD INCREASE OR (DECREASE)	\$ _	\$	(160,036)	\$ -	\$ <u>-</u>	\$ (648,355)	\$ (808,390)

P30

CHINO BASIN WATERMASTER TREASURER'S REPORT OF FINANCIAL AFFAIRS FOR THE PERIOD JUNE 1, 2019 THROUGH JUNE 30, 2019

INVESTMENT TRANSACTIONS

Effective					Days to	Interest	Maturity
Date	Transaction	Depository	Activity	Redeemed	Maturity	Rate(*)	Yield
6/14/2019	Withdrawal		(685,000)				
6/30/2019	FMV		36,645				
TOTAL INVEST	TMENT TRANSAC	CTIONS	\$ (648,355)	\$0			

^{*} The earnings rate for L.A.I.F. is a daily variable rate; 2.57% was the effective yield rate at the Quarter ended June 30, 2019.

INVESTMENT STATUS June 30, 2019

Financial Institution	Princ Amo	•	Interest Rate	Maturity Date
Local Agency Investment Fund	\$ 9,4	170,714		
TOTAL INVESTMENTS	\$ 9,4	170,714		

Funds on hand are sufficient to meet all foreseen and planned Administrative and project expenditures during the next six months.

All investment transactions have been executed in accordance with the criteria stated in Chino Basin Watermaster's Investment Policy.

Respectfully submitted,

Joseph S. Joswiak

Chief Financial Officer

Chino Basin Watermaster

N:\Administration\Meetings - Agendas & Minutes\2019\Staff Reports\09 - September\Advisory\[20190919 - B4 Treasurers Report_June 2019.xlsx]June 2019



CHINO BASIN WATERMASTER

9641 San Bernardino Road, Rancho Cucamonga, Ca 91730 Tel: 909.484.3888 Fax: 909.484.3890 www.cbwm.org

PETER KAVOUNAS, P.E. General Manager

STAFF REPORT

DATE:

September 19, 2019

TO:

Advisory Committee

SUBJECT:

Budget vs. Actual Report for the Period July 1, 2018 through June 30, 2019 -

Financial Report B5 (June 30, 2019)

(Consent Calendar Item I.B.5.)

SUMMARY

<u>Issue</u>: Record of revenues and expenses of Watermaster for the Period of July 1, 2018 through June 30, 2019.

<u>Recommendation</u>: Receive and file Budget vs. Actual Report for the Period July 1, 2018 through June 30, 2019 as presented.

<u>Financial Impact</u>: Funds disbursed were included in the FY 2018/19 "Amended" Watermaster Budget.

Future Consideration

Advisory Committee – September 19, 2019: Receive and File Watermaster Board – September 26, 2019: Receive and File (Normal Course of Business)

ACTIONS:

Appropriative Pool – September 12, 2019: Received and filed
Non-Agricultural Pool – September 12, 2019: Moved unanimously to receive and file, without approval
Agricultural Pool – September 12, 2019: Received and filed
Advisory Committee – September 19, 2019:
Watermaster Board – September 26, 2019:

BACKGROUND

A Budget vs. Actual Report for the period July 1, 2018 through June 30, 2019 is provided to keep all members apprised of the total revenues and expenses for the current fiscal year. The expense section is categorized into four distinct sections. Those sections are: General and Administrative Expenses; Optimum Basin Management Program Expenses; Project Expenses; and Other Income/Expenses. The Budget vs. Actual report has been created from Intuit QuickBooks Enterprise Solutions 18.0, the Watermaster accounting system. The Budget vs. Actual report provided, balances to the supporting documentation in the Watermaster accounting system, as well as the supporting bank statements.

DISCUSSION

CURRENT MONTH - JUNE 2019

As reported during the meetings held in June, the Budget Transfer Form was scheduled for Pool, Advisory Committee, and Board approval during the meeting month of September 2019, since the meetings during the month of August were not held. By presenting the Budget Transfer Form during the meeting month of September, the accounting records would be for 12 months of actual expenses and not require any estimation of expenses at fiscal year-end. This "true-up" method will provide the most exact and accurate accounting records.

Fiscal Year 2018/19 Budget Transfer (Form T-19-06-01) was developed to assist in closing the books as of June 30, 2019 and adjust the areas of the FY 2018/19 "Amended" budget which were over budget as of June 30, 2019. As stated above, Fiscal Year 2018/19 Budget Transfer (Form T-19-06-01) in the amount of \$449,200 are submitted for approval by the Advisory Committee and adoption by the Watermaster Board for the September 2019 meetings. The (4) four budget adjustments required were as follows: (1) the Business Insurance Package - Administrative budget (account 6085) required an additional funding of \$8,000 which increased the FY 2018/19 budget from \$30,315 to \$38,315; (2) the BHFS Legal Services budget (account 6078) required an additional funding of \$81,000 which increased the total FY 2018/19 BHFS Legal Services budget from \$963,028 to \$1,044,028; (3) the BHFS Legal Services budget (account 6078) required an additional funding of \$236,000 which was reallocated from other BHFS accounts; and (4) the Agricultural Pool Legal Services budget (account 8467) required an additional funding of \$124,200 which increased the total FY 2018/19 budget (account 8467) from \$205,000 to \$329,200.

The Fiscal Year 2018/19 Budget Transfer (Form T-19-06-01) was a zero-based document, which means the reductions and additions within the general ledger accounts were equal. The Fiscal Year 2018/19 Budget Transfer (Form T-19-06-01) was recorded during the accounting period of June 30, 2019. Fiscal Year 2018/19 Budget Transfer (Form T-19-06-01) does not change the overall "Amended" FY 2018/19 Budget of \$13,655,365.07.

Year-To-Date (YTD) for the twelve months ending June 30, 2019, all but two categories were at or below the projected budget. The categories over budget were: (1) the Administration Salary/Benefits expenses (6010's) which were over budget by \$124,742 or 11.8% as a result of increased staff time and activities in the administrative functions. Please note that the overage is only in the administrative section, not with the entire consolidated staffing budget. At fiscal year-end, the vacation, sick, and administrative leave accrued balances by employee were adjusted as increases to the accrual balances and the correct ending balances have been recorded on the Balance Sheet as a Current Liability. For fiscal year-end as of June 30, 2019 the general journal adjustment amount to reconcile the accruals was \$39,559. This is a standard accounting journal entry that is completed each fiscal year. These year-end journal entries of \$39,559 increased the Watermaster Salary categories of sick leave balances by \$35,350 (account 60186.1); decreased the administrative leave balances by \$787 (account 60185.2); and increased the vacation leave balances by \$4,996 (account 60185.3) as of June 30, 2019.

The other category above budget was the Depreciation Expenses (9400's) over budget by \$15,824 or 100%. The Depreciation Expense (9400's) is booked at year-end as part of the financial reporting closing

entries. Historically, Watermaster has not budgeted for the depreciation expense at year-end because this expense is not a "cash" transaction (an expense paid to a vendor or entity), but an accounting adjustment to the balance sheet and the income statement.

Overall, the Watermaster (YTD) Actual Expenses were \$2,751,346 or 20.1% below the (YTD) Budgeted Expenses of \$13,655,365.

PREVIOUSLY REPORTED ACTIONS (Descending Order)

May 2019:

As reported during the meetings held in June, the Budget Amendment and Budget Transfer Forms are scheduled for Pool, Advisory Committee, and Board approval during the meeting month of August 2019. By presenting the Budget Amendment and Budget Transfer Forms during the meeting month of August, the accounting records would be for 12 months of actual expenses and not require any estimation of expenses at fiscal year-end. This "true-up" method will provide the most exact and accurate accounting records. The three categories requiring a Budget Amendment and Budget Transfer Forms to fund the shortfall in expenses are: (1) the Watermaster Legal Services expenses from BHFS within account category (6070's); (2) the Business Insurance expenses within account category (6080's); and (3) the Agricultural Pool Legal Services within the account category (8467's). It is anticipated that the required funding, if not available from a Budget Transfer Form, would come from the Administrative and OBMP Reserve Funds which are currently funded at \$204,620 and \$918,816 respectively.

April 2019:

As discussed at the FY 2018/19 Mid-Year Review during the February 2019 Pool and Board meetings, Watermaster is not recommending a Budget Amendment or Budget Transfer Form at this time. However, if the over budget trends listed above continue during FY 2018/19, a Budget Amendment and/or Budget Transfer Form would be required to ensure Watermaster's ability to fund the ongoing expenses.

July 2018:

During the month of July 2018, the "Carry Over" funding was calculated. The Total "Carry Over" funding amount of \$4,728,140.07 has been posted to the general ledger accounts. The total amount of \$4,728,140.07 consisted of \$3,068,940.82 from Capital Improvement Projects, \$1,594,653.00 from Engineering Services, and \$64,546.25 from Administration Services. More detailed information is provided regarding this issue under the "Carry Over" Funding section.

The Amended Budget for FY 2018/19 is \$13,615,365.07 which includes \$4,728,140.07 for the prior years "Carry Over" funding. The Original Approved budget for FY 2018/19 of \$8,887,225 was adopted by the Watermaster Board on May 24, 2018 (\$8,887,225 + \$4,728,140.07 = \$13,615,365.07).

SALARIES EXPENSE

CURRENT MONTH – JUNE 2019

As of June 30, 2019, the total (YTD) Watermaster salary expenses were \$4,406 or 0.2% below the (YTD) budgeted amount of \$1,898,209. The overall staffing budget was developed with a staffing level of ten Full-Time Equivalents (FTE's), and staffing is currently at ten Full-Time Equivalents (FTE's).

Watermaster utilizes an in-house database time and attendance system to track and record staff's actual hours worked and records those hours to a specific project or activity. This time and attendance database of captured staff hours and activities is the basis for the bi-weekly payrolls which are processed using an external payroll processing service. Watermaster staff can record time to a large number of activities but the five most used categories are as follows (1) General Administrative activities; (2) Paid Leaves of vacation, sick or holiday; (3) Pools, Advisory or Board Meeting attendance; (4) OBMP activities; and (5) OBMP Implementation Program Elements 1 through 9 activities.

When the FY 2018/19 budget was developed, basic assumptions were used in allocating how staff's time would be spent and on which of the projects or activities. The staffing dollars were then allocated into those specific areas and budgeted on a 1/12 monthly budget. When actual staffing activities vary from the budgeted assumptions, a positive or negative variance can be created. Currently, the allocations are tracking within budget.

The table summarizes the Year-To-Date (YTD) Actual Watermaster salary costs compared to the Year-To-Date (YTD) Budget as of June 30, 2019. Please be advised that the "\$ Over Budget" and the "% of Budget" columns are a comparison of the (YTD) Actual to the (YTD) Budget, not the 12-month Annual Budget. The 12-month Annual Budget column is presented only to provide the data in a full and complete format. The following details are provided:

	Jul '18 - Jun '19 Actual	Jul '18 - Jun '19 Budget	\$ Over Budget	% of Budget	FY 2018/19 Annual Budget
WM Salary Expense					-
6011 · WM Staff Salaries	1,160,496.86	993,161.00	167,335.86	116.85%	993,161.00
6011.1 · WM Staff Salaries - Overtime	10,680.50	0.00	10,680.50	100.0%	0.00
6011.4 · 457(f) NQDC Plan	28,853.71	37,034.00	-8,180.29	77.91%	37,034.00
6017· Temporary Services	0.00	21,000.00	-21,000.00	0.0%	21,000.00
6201 · Advisory Committee - WM Staff Salaries	21,760.67	25,259.00	-3,498.33	86.15%	25,259.00
6301 · Watermaster Board - WM Staff Salaries	40,785.92	40,422.00	363.92	100.9%	40,422.00
8301 · Appropriative Pool - WM Staff Salaries	37,464.99	37,577.00	-112.01	99.7%	37,577.00
8401 · Agricultural Pool - WM Staff Salaries	21,834.25	31,829.00	-9,994.75	68.6%	31,829.00
8501 · Non-Agricultural Pool - WM Staff Salaries	17,366.80	21,712.00	-4,345.20	79.99%	21,712.00
6901 · OBMP - WM Staff Salaries	80,399.05	140,931.00	-60,531.95	57.05%	140,931.00
7101.1 · Production Monitor - WM Staff Salaries	56,267.97	64,095.00	-7,827.03	87.79%	64,095.00
7102.1 · In-line Meter - WM Staff Salaries	0.00	18,657.00	-18,657.00	0.0%	18,657.00
7103.1 · Grdwater Quality - WM Staff Salaries	25,676.63	71,806.00	-46,129.37	35.76%	71,806.00
7104.1 · Grdwater Level - WM Staff Salaries	90,771.63	63,475.00	27,296.63	143.0%	63,475.00
7107.1 · GrdLevel Monitoring - WM Staff Salaries	2,304.17	5,290.00	-2,985.83	43.56%	5,290.00
7108.1 · Hydraulic Control - WM Staff Salaries	483.80	4,015.00	-3,531.20	12.05%	4,015.00
7108.11 · Prado Basin - WM Staff Salaries	0.00	5,466.00	-5,466.00	0.0%	5,466.00
7201 · Comp Recharge - WM Staff Salaries	58,296.47	58,482.00	-185.53	99.68%	58,482.00
7301 · PE3&5 - WM Staff Salaries	1,667.92	4,174.00	-2,506.08	39.96%	4,174.00
7401 · PE4 - WM Staff Salaries	20,662.50	21,919.00	-1,256.50	94.27%	21,919.00
7501 · PE6&7 - WM Staff Salaries	3,059.37	5,588.00	-2,528.63	54.75%	5,588.00
7501.1 · PE 6&7 - WM Staff Salaries (Plume)	0.00	4,925.00	-4,925.00	0.0%	4,925.00
7601 · PE8&9 - WM Staff Salaries	8,558,28	21,350.00	-12,791.72	40.09%	21,350.00
Subtotal WM Staff Costs	1,687,391.49	1,698,167.00	-10,775.51	99.37%	1,698,167.00
60185 · Vacation	91,890.87	77,067.00	14,823.87	119.24%	77,067.00
60185.2 · Comp Time Accrual Adjustment	-787.30	0.00	-787.30	100.0%	0.00
60185.3 · Vacation Accrual Adjustment	4,995.57	0.00	4,995.57	100.0%	0.00
60186 · Sick Leave	18,270.95	54,656.00	-36,385.05	33.43%	54,656.00
60186.1 · Sick Leave Accrual Adjustment	35,349.77	0.00	35,349.77	100.0%	0.00
60187 · Holidays	56,691.27	68,319.00	-11,627.73	82.98%	68,319.00
Subtotal WM Paid Leaves	206,411.13	200,042.00	6,369.13	103.18%	200,042.00
Total WM Salary Costs	1,893,802.62	1,898,209.00	-4,406.38	99.77%	1,898,209.00

PREVIOUSLY REPORTED ACTIONS (Descending Order)

August 2018:

Two candidates for the Field Operations Specialist (position #9 and position #10) were presented with a conditional offer letter dated September 7, 2018. Both candidates successfully cleared a background investigation, drug screening, and pre-employment physical. The two new Watermaster employees started employment on Tuesday, October 2, 2018. Both employees will be introduced to the Watermaster parties at the Pools, Advisory, and Board meetings during the month of October 2018.

July 2018:

The Sr. Field Operations Specialist submitted his written resignation on July 3, 2018 and left employment

of Watermaster on July 17, 2018. Watermaster staff met with the Personnel Committee on August 23, 2018 to discuss the plan to reclassify Position #10 from a Water Resources Associate to a Sr. Field Operations Specialist. The Personnel Committee unanimously approved and recommended moving forward with the new position reclassification and adjustment.

The positions of Field Operations Specialist (Position #9) and Sr. Field Operations Specialist (Position #10) are currently under recruitment. The final selection of the two top candidates, along with issuance of a conditional offer of employment will take place before September 10, 2018 with the final screening process being successful completion of a background investigation, passing a drug test, and passing a preemployment physical. The two positions are anticipated to be onboard with Watermaster as early as October 1, 2018. Both candidates will be introduced to the Watermaster parties at the Pools, Advisory, and Board meetings scheduled for October 2018.

LEGAL SERVICES
BROWNSTEIN HYATT FARBER SCHRECK EXPENSES

CURRENT MONTH - JUNE 2019

The Watermaster Legal Services budget was developed jointly by the Watermaster staff and Brownstein Hyatt Farber Schreck staff with specific assumptions regarding the tasks and legal activities that would occur during FY 2018/19. The total legal services budget was developed by multiplying the number of hours that would be required to complete the specific tasks by the hourly rate. The "Approved" budget was adopted for the original amount of \$963,028.

Fiscal Year 2018/19 Budget Transfer (Form T-19-06-01) in the amount of \$449,200 was submitted for approval by the Advisory Committee and adoption by the Watermaster Board during the meeting month of September 2019. Fiscal Year 2018/19 Budget Transfer (Form T-19-06-01) was developed to assist in closing the books as of June 30, 2019 and adjust the areas of the FY 2018/19 "Amended" budget which were over budget as of June 30, 2019. The BHFS Legal Services budget (account 6078) required an additional funding of \$81,000 which increased the total FY 2018/19 BHFS Legal Services budget from \$963,028 to \$1,044,028. The BHFS Leal Services budget (account 6078) also required an additional funding of \$236,000 which was reallocated from various other BHFS accounts.

As of June 30, 2019, the total (YTD) Watermaster Legal Services expenses (consolidating the three categories of Watermaster Administrative Legal Services, Pool/Advisory/Board Meeting legal expenses, and OBMP legal expenses) were \$5,370 or 0.5% below the (YTD) budgeted amount of \$1,044,028.

WATERMASTER ADMINISTRATIVE LEGAL SERVICES:

Overall, the Watermaster Administrative Legal Services expense (6070's) as of June 30, 2019, was \$349 or 0.07% below the budgeted amount of \$473,015. The specific items within the Administrative Legal Services expenses (6070's) which were over budget were Court Coordination (6071) over budget by \$24,842 or 56.8%; Rules and Regulations (6072) which were over budget by \$1,827 or 16.9%; Personnel Matters (6073) which were over budget by \$54,354 or 549.0%; Party Status Maintenance (6077) which were over budget by \$4,166 or 23.0%; the Assessment Packages-Updates (6078.13) which were over budget by \$10,643 or 100%; and the Ely Basin Investigation (6078.25) which were over budget by \$12,087 or 100%. Please see Note 1 on the following page for a more detailed explanation of the miscellaneous types of expenses (6078).

The specific items within the Administrative Legal Services expenses (6070's) which were under budget were the expenses for Interagency Issues (6074) under budget by \$35,640 or 100.0%; and Miscellaneous (6078) under budget by \$72,628 or 20.5%.

WATERMASTER POOLS, ADVISORY AND BOARD LEGAL SERVICES:

The Pools, Advisory Committee and the Board meeting legal expenses from BHFS are captured by month within the accounts (6275, 6375, 6375.1, 8375, 8475 and 8575). The legal service costs associated with

the Board Workshop(s) are also included as part of this group. Overall, this category of legal expenses as of June 30, 2019 was \$4,877 or 3.3% below the budgeted amount of \$145,713. Normal Brownstein Hyatt Farber Schreck meeting attendance during any given month includes attendance at all three pool meetings, one Advisory Committee meeting and one Board meeting. The legal services budget was developed with the assumption of having eleven months of meetings, intentionally excluding the month of December 2018. With regards to the Board Meeting expenses (6375), an additional Special Board Meeting was held during the month of July 2018 which increased the legal services for this specific line item category. For the month of August 2019, no Watermaster meetings were held.

OBMP LEGAL SERVICES:

The OBMP legal expenses (accounts 6907.31 through 6907.90) were below the budget for the month. As of June 30, 2019, the category of OBMP legal expenses were \$145 or 0.03% below the budgeted amount of \$425,300. The majority of expenses within this OBMP category were under budget (YTD), however, the Safe Yield Recalculation legal expenses (6907.42) were over budget by \$146,799 or 128.8%; the Upper SAR Integrated Model expenses (6907.46) were over budget by \$1,110 or 100%; and the 2020 Safe Yield Reset expenses (6907.47) were over budget by \$89 or 100%.

The table listed below summarizes the Brownstein Hyatt Farber Schreck (BHFS) expenses as of June 30, 2019 compared to the Year-To-Date (YTD) budget. Please be advised that the "\$ Over Budget" and the "% of Budget" columns are a comparison of the (YTD) Actual to the (YTD) Budget, not the 12-month Annual Budget. The 12-month Annual Budget column is presented only to provide the data in a full and complete format. The following details are provided:

	b-1140 b 140	L-1140 L 140			EV 2040/40
	Jul '18 - Jun '19 Actual	Jul '18 - Jun '19 Budget	\$ Over Budget	% of Budget	FY 2018/19 Annual Budget
6070 · Watermaster Legal Services	Actual	Duager	\$ Over Budget	76 Of Budget	Ailluai Buuget
6071 · BHFS Legal - Court Coordination	68,541.73	43,700.00	24,841.73	156.85%	43,700.00
6071 · BHFS Legal - Court Coordination	12,651.50	10,825.00	1,826.50	116.87%	10,825.00
6073 · BHFS Legal - Personnel Matters	64,253.93	9,900,00	54,353.93	649.03%	9,900.00
_	0.00	35,640.00	-35,640.00	0.0%	35,640.00
6074 · BHFS Legal - Interagency Issues 6076 · BHFS Legal - Storage Issues	0.00	0,00	-35,640.00	0.0%	0.00
•	22,316.37	18,150.00	4,166.37	122.96%	18,150.00
6077 · BHFS Legal - Party Status Maintenance 6078 · BHFS Legal - Miscellaneous (Note 1)	282,172.14	354,800.00	-72,627.86	79.53%	354,800.00
• ,	•	0.00	10.643.20	100.0%	0.00
6078.13 · BHFS - Assessment Packages-Updates	10,643.20 12,086.82	0.00	12,086.82	100.0%	0.00
6078.25 · BHFS - Ely # Basin Investigation Total 6070 · Watermaster Legal Services	472.665.69	473,015,00	-349.31	99.93%	473,015.00
Total 6070 · Watermaster Legal Services	472,000.09	473,015.00	-349.31	99.93%	473,015.00
6275 · BHFS Legal - Advisory Committee	15,824.67	16,280.00	-455.33	97.2%	16,280.00
6375 · BHFS Legal - Board Meeting	75,500.74	77,220.00	-1,719.26	97.77%	77,220.00
6375.1 · BHFS Legal - Board Workshop(s)	0.00	538.00	-538.00	0.0%	538.00
8375 · BHFS Legal - Appropriative Pool	17,018.28	17,225.00	-206.72	98.8%	17,225.00
8475 · BHFS Legal - Agricultural Pool	16,837.43	17,225.00	-387.57	97.75%	17,225.00
8575 · BHFS Legal - Non-Ag Pool	15,655.21	17,225.00	-1,569.79	90.89%	17,225.00
Total BHFS Legal Services	140,836.33	145,713.00	-4,876.67	96.65%	145,713.00
6907.3 · WM Legal Counsel					
6907.31 · Archibald South Plume	0,00	13,125.00	-13,125.00	0.0%	13,125.00
6907.32 · Chino Airport Plume	4,765.23	13,125.00	-8,359.77	36.31%	13,125.00
6907.33 · Desalter/Hydraulic Control	2,055.28	23,625.00	-21,569.72	8.7%	23,625.00
6907.34 · Santa Ana River Water Rights	12,936.48	16,275.00	-3,338.52	79.49%	16,275.00
6907.36 · Santa Ana River Habitat	9,745.67	43,300.00	-33,554.33	22.51%	43,300.00
6907.38 · Reg. Water Quality Cntrl Board	212.40	15,750.00	-15,537.60	1.35%	15,750.00
6907.39 ⋅ Recharge Master Plan	42,287.29	47,400.00	-5,112.71	89.21%	47,400.00
6907.40 · Storage Agreements	20,525.73	21,400.00	-874.27	95.92%	21,400.00
6907.41 · Prado Basin Habitat Sustainability	6,115.49	16,250.00	-10,134.51	37.63%	16,250.00
6907.42 ⋅ Safe Yield Recalculation	260,798.66	114,000.00	146,798.66	228.77%	114,000.00
6907.44 · SGMA Compliance	11,051.84	11,900.00	-848.16	92.87%	11,900.00
6907.45 · OBMP Update	53,462.62	57,200.00	-3,737.38	93.47%	57,200.00
6907.46 · Upper SAR Integrated Model	1,109.70	0.00	1,109.70	100.0%	0.00
6907.47 · 2020 Safe Yield Reset	89.10	0.00	89.10	100.0%	0.00
6907.90 · WM Legal Counsel - Unanticipated	0.00	31,950.00	-31,950.00	0.0%	31,950.00
Total 6907 · WM Legal Counsel	425,155.49	425,300.00	-144.51	99.97%	425,300.00
Total Brownstein, Hyatt, Farber, Schreck Costs	1,038,657.51	1,044,028.00	-5,370.49	99.49%	1,044,028.00

Note 1: The types of legal activities that have been charged against the "Miscellaneous" legal category account 6078 are as follows: (1) Correspondence and discussions with Watermaster staff regarding current issues/topics; (2) Correspondence with Watermaster staff regarding special projects (assessment package, replenishment obligations, annual report, audit report, business plan, etc.); (3) Brownstein's status review of ongoing Watermaster projects and issues; (4) Brownstein's update of the outstanding issues list; (5) Coordination of ongoing Watermaster projects; (6) Review of draft documents and contracts; (7) Review transfer documents; (8) Ground-Level Monitoring Committee reports/meetings; (9) Review process and criteria for SGMA reporting; (10) MVWD SCADA Agreement and installation; (11) Angelica Corporation Bankruptcy matter; (12) NRG/GENON Bankruptcy matter; (13) Pomona extensometer project, CEQA review and compliance; (14) Desalter Replenishment obligations, assessment methodologies, and ongoing issues; (15) Master Cost Sharing Agreement with IEUA; (16) Estimation and adoption of an evaporative loss policy for Recharge; (17) CallMat intervention; (18) Angelica's water rights transfer; (19) Exhibit "G" rate issues; (20) Blomquist outline review; (21) Right of Entry Agreements for various locations; (22) 40th Anniversary Event; (23) Establishment of 2019 hearing officer panel; (24) Brown Act compliance for websites; (25) Assessment Packages-Updates and Review; and (26) Miscellaneous legal research on current and pending issues.

PREVIOUSLY REPORTED ACTIONS (Descending Order)
None

OBMP ENGINEERING SERVICES AND LEGAL COSTS

CURRENT MONTH - JUNE 2019

Reviewing in total the OBMP Engineering Services and Legal Costs (consolidating the four categories of OBMP Watermaster Staff and SAWPA, OBMP Engineering Services, OBMP Legal Costs, and OBMP Other Expenses) for the twelve months ending June 30, 2019, the actual expenses of \$1,854,150 were below the budgeted amount of \$1,917,735 by \$63,585 or 3.3%. For a detailed discussion, the following is provided.

For June 30, 2019, the accounts 6901-6903 (Optimum Basin Mgmt. Program) section was below the Year-To-Date (YTD) budget by \$60,853 or 41.2%. Watermaster utilizes an in-house database time and attendance system to record and document staff's actual hours worked and also allocates those hours to a specific project or activity. Watermaster staff time could be charged to Administrative, OBMP, or Implementation Project categories. Recently, Watermaster staff spent less time on specific OBMP related areas as budgeted. As a result, Watermaster staff allocated less actual time to the OBMP project as budgeted, which resulted in an under-budget variance of \$60,532 or 43.0%. The remaining expense was the Santa Ana Watershed Project Authority (SAWPA) FY 2018/19 Basin Monitoring Program Task Force Contribution which was budgeted at \$6,742 and actual expenses were \$321 or 4.8% below budget as of June 30, 2019.

For June 30, 2019, the accounts 6906 (Optimum Basin Mgmt. Program Engineering Services) section was below the Year-To-Date (YTD) budget by \$298 or 0.02%. The majority of expenses within this OBMP category were under budget (YTD), however, the accounts which were over budget were as follows: the State of the Basin Report expenses (6906.21) which were over budget by \$543 or 0.3%; the 2019 OBMP Update expenses (6906.26) which were over budget by \$31,925 or 20.1%; the OBMP-Data Requests-CBWM Staff expenses (6906.71) which were over budget by \$94,519 or 94.5%; the OBMP-Data Requests-Non CBWM Staff expenses (6906.72) which were over budget by \$6,690 or 20.7%; the County Extraction Well-Modeling expenses (6909.76) which were over budget by \$40,829 or 100%; and the OBMP-2018 RMPU Master Update expenses (6906.90) which were over budget by \$2,699 or 5.0%.

Within the category 6907 (Optimum Basin Mgmt. Program Legal Fees) are the remaining Brownstein Hyatt Farber Schreck (BHFS) Watermaster's legal expenses. Within the legal expense category, some individual line item activities were above the budget by \$147,998 while some other line item activities were below the budget by \$148,143. Above the budget line item were the Safe Yield Recalculation expenses of \$146,799; the Upper SAR Integrated Model expenses of \$1,110; and the 2020 Safe Yield Reset expenses of \$89. The individual legal projects/activities that were below budget for the Year-To-Date (YTD) period were the Archibald South Plume of \$13,125; the Chino Airport Plume of \$8,360; the Desalter/Hydraulic Control of \$21,570; the Santa Ana River Water Rights of \$3,339; the Santa Ana River Habitat of \$33,554; the Regional Water Quality Control Board of \$15,538; the Recharge Master Plan expenses of \$5,113; Storage Agreements of \$874; the Prado Basin Habitat Sustainability of \$10,135; SGMA Compliance of \$848; OBMP Update of \$3,737; and the WM Unanticipated legal expenses of \$31,950. For the twelve months ended June 30, 2019, the overall cumulative (YTD) budget was \$425,300 and the actual (BHFS) legal expenses totaled \$425,155 which resulted in an under-budget variance of \$145 or 0.03%.

The OBMP Other Expenses (6909's) were below the budget for the month. These expenses are typically conference calls, meeting expenses, supplies, annual inspection fees, and other miscellaneous type expenses. As of June 30, 2019, this category of expenses was \$2,290 or 26.9% below the budgeted amount of \$8,500.

The WEI Support for IEUA expenses are categorized within the category (6910's). The individual general ledger accounts are as follows: IRP Groundwater Modeling-WEI expenses (6910.10); As Needed Support for Obtaining Grant Funding of RMPU Projects expenses (6910.11); Preparation of a Compliance Demonstration for Stormwater Recharge expenses (6910.12); Ground Water Velocity Field for the San Sevaine Improvement Project expenses (6910.13); Truing-Up the 2013 RMPU Estimates expenses (6910.14); WEI Support-HCP Modeling expenses (6910.15); and RMPU-MPI Analysis expenses (6910.20). These expenses are billed directly to IEUA on the following month once the payment has been issued to Wildermuth Environmental, Inc. per the agreement. As of June 30, 2019, this category of expenses was fully invoiced in the amount of \$0 to IEUA.

Overall, the Optimum Basin Management Program (OBMP) category was \$1,854,150 compared to a (YTD) budget of \$1,917,735 for an under budget of \$63,585 or 3.3% as of June 30, 2019.

The table listed below summarizes the Optimum Basin Management Program (OBMP) expenses as of June 30, 2019 compared to the Year-To-Date (YTD) budget. Please be advised that the "\$ Over Budget" and the "% of Budget" columns are a comparison of the (YTD) Actual to the (YTD) Budget, not the 12-month Annual Budget. The 12-month Annual Budget column is presented only to provide the data in a full and complete format. The following details are provided:

	Jul '18 - Jun '19	Jul '18 - Jun '19			FY 2018/19
	Actual	Budget	\$ Over Budget	% of Budget	Annual Budget
6900 · Optimum Basin Mgmt Plan					
6901 · WM Staff Salaries	80,399.05	140,931.00	-60,531.95	57.05%	140,931.00
6903 · OBMP SAWPA Group	6,421.00	6,742.00	-321.00	95.24%	6,742.00
Total 6901-6903 · OBMP WM Staff/SAWPA	86,820.05	147,673.00	-60,852.95	58.79%	147,673.00
6906 · OBMP Engineering Services		50 F44 60	4	70.000	
6906.1 · OBMP - Watermaster Model Update	42,711.70	58,544.00	-15,832.30	72.96%	58,544.00
6906.15 · Integrated Model Mtgs IEUA Costs	15,539.85	19,960.00	-4,420.15	77.86%	19,960.00
6906.21 · State of the Basin Report	158,964.60	158,422.00	542.60	100.34%	158,422.00
6906.22 · Water Rights Compliance Reporting	16,415.35	25,650.00	-9,234.65	64.0%	25,650.00
6906.23 · SGMA Reporting Requirements	7,253.30	13,500.00	-6,246.70	53.73%	13,500.00
6906.24 · Compliance - SB88 and SWRCB	5,338.10	8,092.00	-2,753.90	65.97%	8,092.00
6906.26 · 2019 OBMP Update	190,797.11	158,872.00	31,925.11	120.1%	158,872.00
6906.27 · HCP Meetings/Tech. Review-IEUA Cost		17,810.00	-17,207.80	3.38%	17,810.00
6906.28 · Agriculture Prod. & Estimation	0.00	22,452.00	-22,452.00	0.0%	22,452.00
6906.31 · OBMP - Pool, Advisory, Board Mtgs.	82,214.13	97,962.00	-15,747.87	83.93%	97,962.00
6906.32 · OBMP - Other General Meetings	49,912.27	81,093.00	-31,180.73	61.55%	81,093.00
6906.71 · OBMP - Data Requests - CBWM Staff	194,563.40	100,044.00	94,519.40	194.48%	100,044.00
6906.72 · OBMP - Data Requests - Non CBWM	39,037.71	32,348.00	6,689.71	120.68%	32,348.00
6906.73 · OBMP - Safe Yield Recalculation	390,515.75	406,884.00	-16,368.25	95.98%	406,884.00
6906.74 · OBMP - Mat'l Phy. Injury Requests	5,686.40	25,967.00	-20,280.60	21.9%	25,967.00
6906.76 · County Extraction Well-Modeling 6906.81 · Prepare Annual Reports	40,829.44	0.00	40,829.44	100.0%	0.00
6906.9 · OBMP - 2018 RMPU Master Update	12,862.20	19,498.00	-6,635.80	65.97%	19,498.00
6906 · OBMP Engineering Services - Other	57,094.63 25,626.06	54,396.00 34,768.00	2,698.63 -9,141.94	104.96% 73.71%	54,396.00 34,768.00
Total 6906 · OBMP Engineering Services	1,335,964.20	1,336,262.00	-9,141.94	99.98%	1,336,262.00
6907 · OBMP Legal Fees	1,000,004.20	1,000,202,00	-237.00	33.3076	1,000,202.00
6907.3 · WM Legal Counsel					
6907.31 · Archibald South Plume	0.00	13,125.00	-13,125.00	0.0%	13,125.00
6907.32 · Chino Airport Plume	4,765.23	13,125.00	-8,359.77	36.31%	13,125.00
6907.33 · Desalter/Hydraulic Control	2,055.28	23,625.00	-21,569.72	8.7%	23,625.00
6907.34 · Santa Ana River Water Rights	12,936.48	16,275.00	-3,338.52	79.49%	16,275.00
6907.36 · Santa Ana River Habitat	9,745.67	43,300.00	-33,554.33	22.51%	43,300.00
6907.38 · Reg. Water Quality Cntrl Board	212.40	15,750.00	-15,537.60	1.35%	15,750.00
6907.39 · Recharge Master Plan	42,287.29	47,400.00	-5,112.71	89.21%	47,400.00
6907.40 · Storage Agreements	20,525.73	21,400.00	-874.27	95.92%	21,400.00
6907.41 · Prado Basin Habitat Sustainability	6,115.49	16,250.00	-10,134.51	37.63%	16,250.00
6907.42 · Safe Yield Recalculation	260,798.66	114,000.00	146,798.66	228.77%	114,000.00
6907.44 · SGMA Compliance	11,051.84	11,900.00	-848.16	92.87%	11,900.00
6907.45 · OBMP Update	53,462.62	57,200.00	-3,737.38	93.47%	57,200.00
6907.46 Upper SAR Integrated Model	1,109.70	0.00	1,109.70	100.0%	0.00
6907.47 · 2020 Safe Yield Reset	89.10	0.00	89.10	100.0%	0.00
6907.90 · WM Legal Counsel - Unanticipated	0.00	31,950.00	-31,950.00	0.0%	31,950.00
Total 6907 · WM Legal Counsel	425,155.49	425,300.00	-144.51	99.97%	425,300.00
Total 6907 ⋅ OBMP Legal Fees	425,155.49	425,300.00	-144.51	99.97%	425,300.00
6909 · OBMP Other Expenses					
6909.1 · OBMP Meetings	4,798.58	1,500.00	3,298.58	319.91%	1,500.00
6909.3 · Other OBMP Expenses	1,391.00	2,000.00	-609.00	69.55%	2,000.00
6909.6 · OBMP Expenses - Miscellaneous	0.00	5,000.00	-5,000.00	0.0%	5,000.00
6909 · OBMP Other Expenses - Other	20.73	0.00	20.73	100.0%	0.00
Total 6909 · OBMP Other Expenses	6,210.31	8,500.00	-2,289.69	73.06%	8,500.00
6910 ⋅ WEI Support for IEUA					
6910.50 · WEI Support for IEUA-Billings	0.00	0.00	0.00	0.0%	0.00
Total 6910 · WEI Support for IEUA	0.00	0.00	0.00	0.0%	0.00
Total 6900 · Optimum Basin Mgmt Plan	1,854,150.05	1,917,735.00	-63,584.95	96.68%	1,917,735.00

PREVIOUSLY REPORTED ACTIONS (Descending Order) None

ENGINEERING SERVICES - OBMP IMPLEMENTATION PROJECTS COSTS WILDERMUTH ENVIRONMENTAL, INC.

Watermaster's function is to administer and enforce provisions of the Judgment and subsequent orders of the Court, and to develop and implement an Optimum Basin Management Program

CURRENT MONTH – JUNE 2019

Budget Transfer (Form T-19-06-01) was developed to assist in closing the books as of June 30, 2019 and adjust the areas of the FY 2018/19 "Amended" budget which were over budget as of June 30, 2019. As part of the Budget Transfer (Form T-19-06-01), the FY 2018/19 Engineering Services budget was reduced by \$81,000 with a reduction of \$46,000 in account (6906.74) and \$35,000 in account (7202.2) (\$46,000 + \$35,000 = \$81,000). The FY 2018/19 Engineering Services budget as of June 30, 2019 was \$4,443,451 (\$4,524,451 - \$81,000 = \$4,443,451).

As of June 30, 2019, the total (YTD) Engineering Services expenses were \$343,072 or 7.7% below the (YTD) budget amount of \$4,443,451. The OBMP Implementation Projects (consolidated accounts 7100's - 7700's) were all under budget as of June 30, 2018.

Wildermuth Environmental, Inc. provides Watermaster an Estimated Cost at Completion (ECAC) report each quarter. The purpose of this ECAC report is to update Watermaster on whether or not the Engineering Services budget will be above or below budget at the end of the fiscal year. If the Engineering Services budget is expected to be above budget at fiscal year-end, a Budget Amendment or Budget Transfer Form would need to be approved to ensure funding. The final year-end report as of June 30, 2019 showed the total Engineering Services expenses under budget by \$343,072 and of that balance, \$313,129 would be "Carried-Over" into the FY 2019/20 budget.

Chino Basin Watermaster: Budget Summary for Engineering Tasks for Fiscal Year 2018/19
As of June 30, 2019

					As of June	30, 2019						
Acct #	Description	Original Budget	Revised Budgel	Total Previously Billed	EUA Cost Share Previously Billed	Watermaster Previously Billed	Total June Invoices	IEUA Cost Share June Invoices	Watermaster June Invoices	Watermaster Total Billed	Requested Carryover to FY 2019/20	Under / (Over) Revised Budgel
6908	OBMP Engineering	S 507,374	\$ 507,374		s -	\$ 441,498	\$ 38,250	\$ -	\$ 38,250	\$ 479,738		\$ 27,635
6905.1	OBMP - Watermaster Model Applications	59,544	58,544	42,712	-	42,712	-		-	42,712		15,832
6906.9	2018 RMPU Recharge Master Update	€4,398	54,396	57,025	-	57,025	-		-	57,095		(2,699)
6905.26	2019 OBMP Update	155,872	158,872	157,259	-	157,259	33,535		33,535	190,797		(31,925)
6908.73	2020 Safe Yield Recalculation	406,884	406,834	336,694	-	336,894	£3,632		53,632	390,515		16,358
6906.21	State of the Basin Report	155,423	158,423	153,152	-	153,152	5,782	-	5,782	158,955		(542)
6908.27	IBUA - HCP Meetings and Technical Review	17,810	17,510	1,204	602	602	-	-	-	602		17,206
6906.15	IEUA - Integrated Model Meetings and Technical R	19,960	19,960	31,090	15,540	15,540	-		-	15,540		4,420
6908.16	CBEWP Evaluation and Conceptual Design Suppo	-	-	39,536	35,536		-		-			
7103.3	GW and SW Quality - Engineering Services	199,243	199,243	150,489	-	150,459	24,625		24,625	175,115		24,128
7103.5	GW and SW Quality - Laboratory Services	62,884	62,884	49,357	1-	49,357	1,050	-	1,050	50,407		12,477
7104.3	GW Level - Engineering Services	240,328	240,328	152,761	-	159,761	23,272		23,272	183,033		57,295
7104.8	GW Level - Contract Services	10,000	10,000	570	-	570	1,088		1,088	1,658		8,343
7104.9	GW Level - Capital Services	6,000	000,8	3,595	-	3,895	5,852	-	5,852	9,737		(1,737)
7107.2	Ground Level - Engineering Services	71,789	98,611	39,007	-	39,007	6,615	-	6,615	44,622	29,332 11	22,657
7107.3	Ground Level - SAR Imagery	56,632	86,632	85,000	-	85,000	-		-	85,000		1,632
7107.6	Ground Level - Contract Services	71,500	92,227	81,937	-	81,937	-	-	-	81,037	9,900 p	390
7107.8	Ground Level - Capital Equipment	12,692	12,692	824	-	824	90	-	93	914		11,778
7103.31	IEUA - Frado Basin Habitat Monitoring	37,159	77,159	124,401	82,201	62,201	5,291	2,646	2,646	64,845		12,313
7109.5	EUA - FBHSP - Outside Pro	10,000	10,000	8,933	4,485	4,468	*			4,466		5,534
7109.3	Recharge & Well Monitoring - Engineering Serv.	25,248	25,248	7.194	-	7,184			-	7,154		15,064
7202.2	Comp Recharge - Engineering Services	91,640	91,640	20,179	-	20,179	2,513		2,513	22,693		58,947
7303	OBMP - Engineering Services - Desalters	9,760	9.760	-	-		-		-			9,760
7402	OBMP - Engineering Services - MZ1	104,910	104,910	97,789	-	97,769	5,271	-	5,271	103,060		1,850
7402.1	OBMP - Engineering Services - Northwest MZ1	173,135	1,703,417	1,729,209	-	1,729,209	9,070	-	9,070	1,738,279	196,761	(231,623)
7403	CBMP - Contract Services - MZ1	10,050	10,000	-	-		-		-	-		10,000
7502	OBMP - Engineering Services - WQC	67,912	87,912	88,511		66,511	-	-	-	65,511		21,400
7610	IEUA - Update Recycled Water Permit - Salinity	82,353	103,178	\$2,000	54,940	27,060	12,068	8.084	3,982	31,042	77,136	-
7602	Strrage Management/Conjuctive Use	105,349	105,348	23,911		93,911	-	-	-	93,911		11,437
Totals		5 2,929,798	\$ 4,524,451	\$ 4,059,388	\$ 176,285	\$ 3,883,103	\$ 228,006	\$ 10,730	\$ 217,276	\$ 4,100,379	\$ 313,129	\$ 110,943

(1) Carponer budget to P1001622 to perform 6.0. saveys for the kny-bern pumping led and trijector led. (2) Carponer budget to P1001622 for exerging serious associated with the top-term pumping seaf members in hordors 6. (3) Carponer Mudget to P1001622 to compress the Formora accommense and montating program for the Annohest ACC1 area. (4) Carponer Miscramidating notion of the numed budget to P1701622 bit failure and Edynamy project to Update Respirate Water.

7/8/2019—2:56 PM 2015-19C6WM_invoice_Summary_ISBM_20190702--Budget Summary - v2 CO

₩EI

The explanations regarding the Carry-Over amount of \$313,129 from FY 2018/19 to the FY 2019/20 budget is provided as follows:

7107.2 Ground-Level - Engineering Services of \$29,332. Wildermuth Environmental, Inc. requested this carryover to support the logistics, data collection, and analysis of the City of Chino Hills long-term

- pumping and injection tests. This work was delayed based on the City of Chino Hills schedule to conduct the long-term pumping and injection tests in FY 2019/20.
- 2. <u>7107.6 Ground-Level Contract Services of \$9,900</u>. Wildermuth Environmental, Inc. requested this carryover amount for surveying services associated with the long-term pumping test mentioned in item 1 above.
- 3. 7402.1 OBMP Engineering Services Northwest MZ-1 for \$196,761. Wildermuth Environmental, Inc. requested this carryover budget to support the continued processing and analysis of the spring 2019 ground level surveys. The analysis of the survey data was delayed because the spring 2019 survey data collected by the new surveyor (Guida Surveying, Inc.) needed to be reviewed by the former surveyor (WSP USA) and WEI to ensure consistent data reporting results between the new and former surveyors.
- 4. <u>7510 IEUA Update Recycled Water Permit-Salinity for \$77,136</u>. Wildermuth Environmental, Inc. requested this carryover budget to finalize the 2.5-year project to Updated Recycled Water Permit with IEUA. This work is being cost shared with IEUA and was originally scoped to be finished in FY 2019/20. However, Watermaster assessed their entire share of the budget in FY 2017/18 and FY 2018/19.

The table listed below summarized the Year-To-Date (YTD) Actual Wildermuth Environmental, Inc., (WEI) and other Engineering costs compared to the Year-To-Date (YTD) Budget as of June 30, 2019. Please be advised that the "\$ Over Budget" and the "% of Budget" columns are a comparison of the (YTD) Actual to the (YTD) Budget, not the 12-month Annual Budget. The 12-month Annual Budget column is presented only to provide the data in a full and complete format. The following details are provided:

Ratual Budget Sover Budget Sover Budget Ratual Budget Sover Budget Ratual Budget Sover Budget Ratual Budget Sover Budget Ratual Budget		Jul '18 - Jun '19	Jul '18 - Jun '19			FY 2018/19
8906 - OBMP Engineering Services - Other 25,826.06 34,768.00 -9,141.94 73,715% 34,768.00 8906.1 · OBMP - Watermaster Model Update 42,711.70 85,844.00 -15,832.30 72,96% 85,844.00 8906.15 · Integrated Model Migs-IEUA Cost 15,539.85 19,960.00 4,420.15 77,86% 19,960.00 8906.21 · State of the Basin Report 188,984.60 188,422.00 542.60 100.34% 158,422.00 8906.22 · Vather Rights Compliance Reporting 18,415.35 25,660.00 -2,234.60 64.0% 25,650.00 8906.23 · SGMA Reporting Requirements 7,253.30 13,500.00 -6,246.70 53,73% 13,500.00 6906.24 · Compliance - SB88 and SWRCB 5,338.10 8,062.00 -2,245.70 53,73% 13,500.00 6906.24 · Compliance - SB88 and SWRCB 5338.10 8,062.00 -2,245.71 120.11% 158,872.00 8906.25 · C919 OBMP Update 109,797.11 158,872.00 31,925.11 120.11% 158,872.00 6906.25 · C919 OBMP Update 60.00 6				\$ Over Budget	% of Budget	
\$606.1 - DBMP - Watermaster Model Update	6906 · OBMP Engineering Services - Other					
\$896.15 Integrated Model Mtgs-IEUA Cost	5 5	•	•	-15,832.30	72.96%	· ·
\$906.21 - State of the Basin Report 158,964.60 158,422.00 542.50 100.34% 158,422.00 5906.22 - Water Rights Compliance Reporting 16,415.35 22,565.00 -9,234.65 64.0% 25,650.00 5906.23 - SGMA Reporting Requirements 7,253.30 13,500.00 -6,264.70 53,73% 13,500.00 5906.24 - Compliance - SB88 and SWRCB 53,38.10 8,082.00 -2,783.90 65.97% 8,092.00 5906.27 - HCP Meetings/Technical Review-IEUA Cos 602.20 17,810.00 -17,207.80 3,38% 17,810.00 5906.27 - HCP Meetings/Technical Review-IEUA Cos 602.20 17,810.00 -17,207.80 3,38% 17,810.00 5906.27 - HCP Meetings/Technical Review-IEUA Cos 602.20 17,810.00 -17,207.80 3,38% 17,810.00 5906.31 - OBMP - Pool, Advisory, Board Mtgs. 82,214.31 57,982.00 -15,747.87 83.39% 97,962.00 5906.31 - OBMP - Pool, Advisory, Board Mtgs. 82,214.31 57,982.00 -15,747.87 83.39% 97,962.00 5906.31 - OBMP - Poth Advisory, Board Mtgs. 82,214.31 57,982.00 -15,747.87 83.39% 97,962.00 5906.71 - OBMP - Data Requests - CRWM Staff 149,563.40 100,044.00 94,519.40 1194.48% 100,044.00 5906.72 - OBMP - Data Requests - CRWM Staff 39,037.71 32,348.00 6,687.71 120.68% 32,348.00 5906.73 - OBMP - Mat! Physical Injury Requests 5,686.40 25,967.00 -20,280.60 21.9% 25,967.00 5906.74 - OBMP - Mat! Physical Injury Requests 5,686.40 25,967.00 -20,280.60 21.9% 25,967.00 5906.75 - County Extraction Well-Modeling 40,829.44 0.00 40,829.44 100.0% 0.00 6906.81 - Prepare Annual Reports 12,862.20 19,488.00 -6,635.80 65,97% 199,243.00 7103.3 - Grdwtr Qual-Engineering 175,114.68 199,243.00 -24,128.32 87.89% 199,243.00 7103.5 - Grdwtr Qual-Engineering 175,114.68 199,243.00 -24,128.32 87.89% 199,243.00 7104.3 - Grdwtr Level-Contracted Services 570.00 10,000.00 -9,430.00 5.7% 19,000.00 19,000.00 10,000 10,000.00 10,000.00 10,000.00 10,000.00 10,000.00 10,000.00 10,000.00 10,000.00 10,000.00 10,00	•	•	•	•	77,86%	19,960.00
6906.22 Water Rights Compliance Reporting 16,415.35 25,650.00 -9,246.65 64.0% 25,650.00 6906.24 Compliance - SB88 and SWRCB 5,338.10 8,092.00 -2,245.00 65,37% 13,500.00 6906.24 Compliance - SB88 and SWRCB 5,338.10 8,092.00 -2,758.90 65,37% 8,092.00 6806.25 2019 OBMP Update 190,797.11 158,872.00 31,925.11 120.1% 158,872.00 6906.28 Agriculture Prod. & Estimation 0.00 22,452.00 -22,452.00 0.0% 22,452.00 6906.31 OBMP - Pool, Advisory, Board Mtgs. 82,214.13 97,962.00 -15,747.87 83,93% 97,962.00 6906.32 OBMP - Other General Meetings 49,912.27 81,903.00 -31,180.73 61.55% 81,093.00 6906.71 OBMP - Data Requests - OBWM Staff 194,563.40 100,044.00 94,519.40 194.48% 100,044.00 6906.72 OBMP - Data Requests - Non CBWM 39,037.71 32,348.00 6,898.71 120.68% 32,348.00 6906.73 OBMP - Safe Yield Recalculation 390,515.75 406,884.00 -16,368.25 95,98% 406,884.00 6906.74 OBMP - Mart Physical Injury Requests 5,866.40 25,967.00 -20,280.60 21,9% 25,967.00 6906.81 Prepare Annual Reports 12,862.20 19,498.00 -6,635.80 65.97% 19,498.00 6906.81 Prepare Annual Reports 12,862.20 19,498.00 -6,635.80 65.97% 19,498.00 7103.3 Gridwr Cual-Lab Svcs 38,475.00 38,820.00 -345.00 99.11% 38,820.00 7103.3 Gridwr Cual-Lab Svcs 38,475.00 38,820.00 -345.00 99.11% 38,820.00 7104.3 Gridwr Level-Capital Equipment 0.00 8,000.00 -9,430.00 5.7% 10,000.00 7107.2 Gridwr Level-Capital Equipment 0.00 12,692.00 -10,898.76 88.84% 22,270.00 7107.3 Grid Level-Capital Equipment 0.00 15,692.00 -10,898.00 27,95% 15,026.00 7107.3 Grid Level-Capital Equipment 0.00 15,020.00 -10,000.00 -10,000.00 -10,000.00 -10,000.00 -10,000.00 -10,000.00 -10,000.00 -10,000.00 -10,000.00 -10,000.00 -10,000.00 -10,000.00 -10,000.00 -10,000.00 -10,000.00 -10,000.00 -10,000.00 -10,000.00 -10,000.00 -10,			•	·	100,34%	•
SoBob.23	·	•	•	-9,234.65	64.0%	
6906.24 Compliance - SB88 and SWRCB 5,338.10 8,092.00 -2,753.90 65.87% 8,092.00 6906.27 140P Meetings/Technical Review-IEUA Cos 602.20 17,810.00 -17,207.80 3.88% 17,810.00 6906.27 17,810.00 -17,207.80 3.88% 17,810.00 6906.28 Agriculture Prod. & Estimation 0.00 22,452.00 -22,452.00 0.0% 22,452.00 6906.31 OBMP - Pool, Advisory, Board Mtgs. 82,214.13 97,962.00 -15,747.87 83.93% 97,962.00 6906.32 OBMP - Pool, Advisory, Board Mtgs. 84,912.27 81,093.00 -31,180.73 61.55% 81,093.00 6906.32 OBMP - Data Requests - OBVM Staff 194,563.40 100,044.00 94,519.40 194.48% 100,044.00 6906.72 OBMP - Data Requests - Non CBWM 39,037.71 32,348.00 6,889.71 120.89% 32,348.00 6906.72 OBMP - Data Requests - Non CBWM 39,037.71 32,348.00 6,889.71 120.89% 32,348.00 6906.73 OBMP - Safe Yield Recalculation 390,515.75 406,884.00 -16,368.25 95.89% 406,884.00 6906.74 OBMP - Mart Physical Injury Requests 5,866.40 25,967.00 -20,280.60 21,99% 25,967.00 6906.76 County Extraction Well-Modeling 40,829.44 0.00 40,829.44 100.0% 0.00 6906.81 Prepare Annual Reports 12,862.20 19,488.00 -6,635.80 65,97% 19,498.00 6906.90 OBMP - 2018 RMPU Master Update 57,094.63 54,396.00 2,698.63 104,86% 54,366.00 7103.5 Grdwtr Qual-Lab Svcs 38,475.00 38,820.00 -345.00 99.11% 38,820.00 7104.3 Grdwtr Qual-Lab Svcs 38,475.00 38,820.00 -345.00 99.11% 38,820.00 7104.3 Grdwtr Level-Engineering 45,535.93 99,243.00 -5,707.07 46.35% 89,243.00 7103.5 Grdwtr Level-Capital Equipment 0.00 8,000.00 -3,000.00 0.0% 8,000.00 7107.6 Grd Level-Contract Svcs 81,937.24 92,227.00 -10,289.76 88.84% 92,227.00 7103.5 Grd Level-Contract Svcs 81,937.24 92,227.00 -10,289.76 88.84% 92,227.00 7103.5 Grd Level-Contract Svcs 7,732.00 9,038.00 -1,000.00 0.0% 10,000.00 7103.5 Recharge & Well - Engineering 7,183.70	•	•	•	-6,246.70	. 53.73%	13,500.00
6906.26 - 2019 OBMP Update			•	•	65.97%	8,092.00
6906.27	•	•	158,872,00	31,925.11	120.1%	158,872.00
6906.28 · Agriculture Prod. & Estimation 0.00 22,452.00 -22,452.00 0.0% 22,452.00 6906.32 · OBMP - Pool, Advisory, Board Mtgs. 82,214.13 97,962.00 -15,747.87 83,93% 97,962.00 6906.32 · OBMP - Other General Meetings 49,912.27 81,093.00 94,519.40 194.48% 100,044.00 6906.71 · OBMP - Data Requests - Non CBWM 39,037.71 32,348.00 6,689.71 120,66% 32,348.00 6906.73 · OBMP - Safe Yield Recalculation 390,515.75 406,884.00 -6,889.71 120,66% 32,348.00 6906.74 · OBMP - Mat'l Physical Injury Requests 5,686.40 25,967.00 -20,280.60 21.9% 25,967.00 6906.76 · County Extraction Well-Modeling 40,829.44 0.00 40,829.44 100.0% 40,829.44 7013.3 · Grdwtr Qual-Engineering 175,114.68 19,498.00 2,698.63 104,96% 54,396.00 7103.3 · Grdwtr Qual-Engineering 175,114.68 199,243.00 -24,128.32 87,89% 199,243.00 7104.8 · Grdwtr Level-Contracted Services 570.00 10,000.00 -9,430.00 5.7%	•	602.20	17,810,00	-17,207.80	3.38%	17,810.00
6906.31 · OBMP - Pool, Advisory, Board Mtgs. 82,214.13 97,962.00 -15,747.87 83.93% 97,962.00 6906.71 · OBMP - Data Requests - CBWM Staff 194,563.40 100,044.00 6906.72 · OBMP - Data Requests - CBWM Staff 194,563.40 100,044.00 6,689.71 120.68% 32,348.00 6906.73 · OBMP - Safe Yield Recalculation 390,615.75 406,884.00 -16,368.25 35,98% 406,884.00 6906.74 · OBMP - Mart Physical Injury Requests 5,666.40 25,967.00 -20,280.60 21,9% 25,997.00 6906.76 · County Extraction Well-Modeling 40,829.44 0.00 40,829.44 100.0% 20,00 6906.81 · Prepare Annual Reports 12,862.20 19,498.00 -6,635.80 65,97% 19,498.00 -6,635.80 65,97% 19,498.00 7103.3 · Grdwtr Qual-Engineering 175,114.68 199,243.00 -24,128.32 87,89% 199,243.00 7103.5 · Grdwtr Qual-Engineering 193,867.77 240,328.00 -345.00 99,11% 38,820.00 7104.3 · Grdwtr Level-Contracted Services 570.00 10,000.00 -8,430.00 5.7% 10,000.00 7104.3 · Grd ktr Level-Capital Equipment 0.00 8,000.00 -8,000.00 0.0% 8,000.00 7107.3 · Grd Level-Engineering 45,555.93 89,243.00 -8,000.00 0.0% 8,000.00 7107.3 · Grd Level-Capital Equipment 0.00 8,000.00 -8,000.00 0.0% 8,000.00 7107.3 · Grd Level-Capital Equipment 0.00 8,000.00 -8,2707.07 46,35% 98,243.00 7107.8 · Grd Level-Capital Equipment 0.00 12,692.00 -10,289.76 88.84% 92,227.00 7108.3 · Hydraulic Control-PBHSP 69,312.67 77,159.00 -7,846.33 89,83% 77,159.00 7108.8 · Hydraulic Control-DBHSP 4,200.00 15,002.00 -1,002.00 0.0% 10,000.00 7109.3 · Recharge & Well - Engineering 7,183.70 25,248.00 -1,084.30 0.0% 27,95% 15,006.00 7108.5 · Hydraulic Control-Dutside Professionals 0.00 10,000.00 -1,000.00 0.0% 10,000.00 7109.3 · Recharge & Well - Engineering 7,183.70 25,248.00 -1,000.00 0.0% 10,000.00 700.00 0.0% 10,000.00 700.00 0.0% 10,000.00 700.00 0.0% 10,000.00 700.00 0.0% 10,000.00 700.00 0	_		•	-22,452,00	0.0%	22,452.00
6906.32 · OBMP - Other General Meetings	_	82,214.13	•	•	83.93%	97,962.00
6906.71 · OBMP - Data Requests - CBWM Staff 194,563.40 100,044.00 94,519.40 194.48% 100,044.00 6906.72 · OBMP - Data Requests - Non CBWM 39,037.71 32,348.00 6,689.71 120.68% 32,348.00 6906.73 · OBMP - Safe Yleld Recalculation 390,515.75 406,884.00 -16,386.25 95,98% 406,884.00 6906.74 · OBMP - Mat'l Physical Injury Requests 5,686.40 25,967.00 -20,280.60 21.9% 25,967.00 6906.76 · County Extraction Well-Modeling 40,829.44 0.00 40,829.44 100.0% 0.00 6906.81 · Prepare Annual Reports 57,094.63 54,396.00 2,688.63 104.88% 54,396.00 2,688.63 2	, , , , ,	•			61.55%	
6906.72 · OBMP - Data Requests - Non CBWM 39,037.71 32,348.00 6,689.71 120.68% 32,348.00 6906.73 · OBMP - Safe Yield Recalculation 390,515.75 406,884.00 -16,368.25 95,98% 406,884.00 6906.74 · OBMP - Mat'l Physical Injury Requests 5,686.40 25,967.00 40,829.44 100.0% 20,280.60 21,9% 25,967.00 6906.74 · OBMP - Mat'l Physical Injury Requests 12,682.20 19,498.00 40,829.44 100.0% 600.00 6906.91 · ORDMP - 2018 RMPU Master Update 57,094.63 54,396.00 2,698.63 104.96% 54,396.00 7103.3 · Grdwtr Qual-Engineering 175,114.68 199,243.00 -24,128.32 87.89% 199,243.00 7104.3 · Grdwtr Level-Engineering 193,857.77 240,328.00 -345.00 99.11% 38,820.00 7104.9 · Grdwtr Level-Copital Equipment 0.00 8,000.00 -8,000.00 0.0% 10,000.00 7107.2 · Grd Level-Engineering 45,535.93 98,243.00 -52,707.07 46,355% 98,243.00 7107.2 · Grd Level-Copital Equipment 0.00 1,000.00 -	_	194,563,40	100,044.00	94,519.40	194.48%	100,044.00
6906.73 · OBMP - Safe Yield Recalculation 390,515.75 406,884.00 -16,368.25 95.98% 406,884.00 6906.74 · OBMP - Mat'l Physical Injury Requests 5,686.40 25,967.00 -20,280.60 21.9% 25,967.00 6906.76 · County Extraction Well-Modeling 40,829.44 0.00 40,829.44 100.0% 0.00 6906.81 · Prepare Annual Reports 12,862.20 19,498.00 -6,635.80 65,97% 19,498.00 6906.90 · OBMP - 2018 RMPU Master Update 57,094.63 54,396.00 2,688.63 104,96% 54,396.00 7103.3 · Grdwtr Qual-Lab Svcs 38,475.00 38,820.00 -345.00 99,11% 38,820.00 7104.8 · Grdwtr Level-Engineering 193,857.77 240,328.00 -46,470.23 80.66% 240,328.00 7104.8 · Grdwtr Level-Capital Equipment 0.00 8,000.00 -9,430.00 5.7% 10,000.00 7107.3 · Grd Level-SAR Imagery 85,000.00 85,000.00 0.00 100.0% 85,000.00 7107.6 · Grd Level-Contract Svcs 81,937.24 92,227.00 -10,289.76 88.84% 92,227.00 <tr< th=""><th>•</th><td></td><td>· •</td><td>6,689.71</td><td>120.68%</td><td>32,348.00</td></tr<>	•		· •	6,689.71	120.68%	32,348.00
6906.74 · OBMP - Mat'l Physical Injury Requests 5,686.40 25,967.00 -20,280.60 21.9% 25,967.00 6906.76 · County Extraction Well-Modeling 40,829.44 0.00 40,829.44 100.0% 0.00 6906.81 · Prepare Annual Reports 12,862.20 19,498.00 -6,635.80 65,97% 19,498.00 6906.90 · OBMP - 2018 RMPU Master Update 57,094.63 54,398.00 2,698.63 104,96% 54,396.00 7103.3 · Grdwtr Qual-Lab Svcs 38,475.00 38,820.00 -24,128.32 87.89% 199,243.00 7104.3 · Grdwtr Level-Engineering 193,857.77 240,328.00 -346.00 99.11% 38,820.00 7104.8 · Grdwtr Level-Contracted Services 570.00 10,000.00 -9,430.00 5.7% 10,000.00 7104.9 · Grdwtr Level-Capital Equipment 0.00 8,000.00 -8,000.00 0.0% 8,000.00 7107.3 · Grd Level-Engineering 45,535.93 89,243.00 -52,707.07 46,35% 98,243.00 7107.3 · Grd Level-Capital Equipment 0.00 10,289.76 88,84% 92,227.00 7107.8 · Grd Level-	•	390,515.75	406,884.00	-16,368.25	95.98%	406,884.00
6906.76 · County Extraction Well-Modeling 40,829.44 0.00 40,829.44 100.0% 0.00 6906.81 · Prepare Annual Reports 12,862.20 19,498.00 -6,635.80 65.97% 19,498.00 6906.90 · OBMP · 2018 RMPU Master Update 57,094.63 54,396.00 2,698.63 104.96% 54,396.00 7103.3 · Grdwtr Qual-Engineering 175,114.68 199,243.00 -24,128.32 87.89% 199,243.00 7104.3 · Grdwtr Level-Engineering 193,857.77 240,328.00 -345.00 99.11% 38,820.00 7104.8 · Grdwtr Level-Contracted Services 570.00 10,000.00 -9,430.00 5.7% 10,000.00 7107.2 · Grd Level-Capital Equipment 0.00 8,000.00 -8,000.00 0.0% 8,000.00 7107.3 · Grd Level-SAR Imagery 85,000.00 85,000.00 0.00 100.0% 85,000.00 7107.6 · Grd Level-Capital Equipment 0.00 12,692.00 -10,289.76 88.84% 92,227.00 7107.6 · Grd Level-Capital Equipment 0.00 12,692.00 0.0% 12,692.00 7108.3 · Hydraulic Control-DBHSP	6906.74 · OBMP - Mat'l Physical Injury Requests	5,686.40	25,967.00	-20,280.60	21.9%	
6906.90 · OBMP - 2018 RMPU Master Update 57,094.63 54,396.00 2,698.63 104.96% 54,396.00 7103.3 · Grdwtr Qual-Engineering 175,114.68 199,243.00 -24,128.32 87.89% 199,243.00 7103.5 · Grdwtr Qual-Lab Svcs 38,475.00 38,820.00 -345.00 99.11% 38,820.00 7104.3 · Grdwtr Level-Engineering 193,857.77 240,328.00 -46,470.23 80.66% 240,328.00 7104.8 · Grdwtr Level-Contracted Services 570.00 10,000.00 -9,430.00 5.7% 10,000.00 7107.2 · Grd Level-Capital Equipment 0.00 8,000.00 -5000.00 0.0% 8,000.00 7107.3 · Grd Level-SAR Imagery 85,000.00 85,000.00 0.00 100.0% 85,000.00 7107.6 · Grd Level-Contract Svcs 81,937.24 92,227.00 -10,289.76 88.84% 92,227.00 7107.8 · Grd Level-Contract Svcs 81,937.24 92,227.00 -10,289.76 88.84% 92,227.00 7108.4 · Hydraulic Control-PBHSP 69,312.67 77,159.00 -7,846.33 89.83% 77,159.00 7108.4 ·		40,829.44	0.00	40,829.44	100.0%	0.00
7103.3 · Grdwtr Qual-Engineering 175,114.68 199,243.00 -24,128.32 87.89% 199,243.00 7103.5 · Grdwtr Qual-Lab Svcs 38,475.00 38,820.00 -345.00 99.11% 38,820.00 7104.3 · Grdwtr Level-Engineering 193,857.77 240,328.00 -46,470.23 80.66% 240,328.00 7104.8 · Grdwtr Level-Contracted Services 570.00 10,000.00 -9,430.00 5.7% 10,000.00 7104.9 · Grdwtr Level-Capital Equipment 0.00 8,000.00 -8,000.00 0.0% 8,000.00 7107.2 · Grd Level-Engineering 45,535.93 98,243.00 -52,707.07 46.35% 98,243.00 7107.3 · Grd Level-Contract Svcs 81,937.24 92,227.00 -10,289.76 88.84% 92,227.00 7107.8 · Grd Level-Capital Equipment 0.00 12,692.00 -12,692.00 0.0% 12,692.00 7108.3 · Hydraulic Control-PBHSP 69,312.67 77,159.00 -7,846.33 89.83% 77,159.00 7108.4 · Hydraulic Control-DBHSP 4,200.00 15,026.00 -10,826.00 27,95% 15,026.00 7108.5 ·	6906.81 · Prepare Annual Reports	12,862.20	19,498.00	-6,635.80	65.97%	19,498.00
7103.5 · Grdwtr Qual-Lab Svcs 38,475.00 38,820.00 -345.00 99.11% 38,820.00 7104.3 · Grdwtr Level-Engineering 193,857.77 240,328.00 -46,470.23 80.66% 240,328.00 7104.8 · Grdwtr Level-Contracted Services 570.00 10,000.00 -9,430.00 5.7% 10,000.00 7107.9 · Grd Level-Engineering 45,535.93 98,243.00 -52,707.07 46.35% 98,243.00 7107.3 · Grd Level-SAR Imagery 85,000.00 85,000.00 0.00 100.0% 85,000.00 7107.8 · Grd Level-Contract Svcs 81,937.24 92,227.00 -10,289.76 88.84% 92,227.00 7107.8 · Grd Level-Capital Equipment 0.00 12,692.00 -12,692.00 0.0% 12,692.00 7107.8 · Grd Level-Capital Equipment 0.00 12,692.00 -12,692.00 0.0% 12,692.00 7107.8 · Grd Level-Capital Equipment 0.00 12,692.00 -12,692.00 0.0% 12,692.00 7108.4 · Hydraulic Control-Lab Svcs 7,732.00 9,038.00 -13,060.00 85,55% 9,038.00 7108.4 · Hydraulic Co	6906.90 · OBMP - 2018 RMPU Master Update	57,094.63	54,396.00	2,698.63	104.96%	54,396.00
7104.3 · Grdwtr Level-Engineering 193,857.77 240,328.00 -46,470.23 80.66% 240,328.00 7104.8 · Grdwtr Level-Contracted Services 570.00 10,000.00 -9,430.00 5.7% 10,000.00 7104.9 · Grdwtr Level-Capital Equipment 0.00 8,000.00 -8,000.00 0.0% 8,000.00 7107.2 · Grd Level-Engineering 45,535.93 98,243.00 -52,707.07 46.35% 98,243.00 7107.3 · Grd Level-SAR Imagery 85,000.00 85,000.00 0.00 100.0% 85,000.00 7107.6 · Grd Level-Contract Svcs 81,937.24 92,227.00 -10,289.76 88.84% 92,227.00 7107.8 · Grd Level-Capital Equipment 0.00 12,692.00 -10,289.76 88.84% 92,227.00 7108.4 · Hydraulic Control-PBHSP 69,312.67 77,159.00 -7,846.33 89.83% 77,159.00 7108.4 · Hydraulic Control-Lab Svcs 7,732.00 9,038.00 -1,366.00 85.55% 9,038.00 7108.4 · Hydraulic Control-Dutside Professionals 0.00 10,000.00 -10,000.00 0.0% 15,026.00 710	7103.3 · Grdwtr Qual-Engineering	175,114.68	199,243.00	-24,128.32	87.89%	199,243.00
7104.8 · Grdwtr Level-Contracted Services 570.00 10,000.00 -9,430.00 5.7% 10,000.00 7104.9 · Grdwtr Level-Capital Equipment 0.00 8,000.00 -8,000.00 0.0% 8,000.00 7107.2 · Grd Level-Engineering 45,535.93 98,243.00 -52,707.07 46.35% 98,243.00 7107.3 · Grd Level-SAR Imagery 85,000.00 85,000.00 0.00 100.0% 85,000.00 7107.6 · Grd Level-Capital Equipment 0.00 12,692.00 -10,289.76 88.84% 92,227.00 7108.3 · Hydraulic Control-PBHSP 69,312.67 77,159.00 -7,846.33 89.83% 77,159.00 7108.4 · Hydraulic Control-Dab Svcs 7,732.00 9,038.00 -1,306.00 85.55% 9,038.00 7108.6 · Hydraulic Control-PBHSP 4,200.00 15,026.00 -10,826.00 27.95% 15,026.00 7108.6 · Hydraulic Control-Outside Professionals 0.00 10,000.00 -10,000.00 0.0% 10,000.00 7109.3 · Recharge & Well - Engineering 7,183.70 25,248.00 -18,064.30 0.0% 25,248.00 7202.	7103.5 · Grdwtr Qual-Lab Svcs	38,475.00	38,820.00	-345.00	99.11%	38,820.00
7104.9 · Grdwfr Level-Capital Equipment 0.00 8,000.00 -8,000.00 0.0% 8,000.00 7107.2 · Grd Level-Engineering 45,535.93 98,243.00 -52,707.07 46.35% 98,243.00 7107.3 · Grd Level-SAR Imagery 85,000.00 85,000.00 0.00 100.0% 85,000.00 7107.6 · Grd Level-Contract Svcs 81,937.24 92,227.00 -10,289.76 88.84% 92,227.00 7107.8 · Grd Level-Capital Equipment 0.00 12,692.00 -12,692.00 0.0% 12,692.00 7108.31 · Hydraulic Control-PBHSP 69,312.67 77,159.00 -7,846.33 89.83% 77,159.00 7108.4 · Hydraulic Control-BHSP 4,200.00 15,026.00 -10,826.00 27.95% 15,026.00 7108.4 · Hydraulic Control-PBHSP 4,200.00 15,026.00 -10,826.00 27.95% 15,026.00 7108.6 · Hydraulic Control-Outside Professionals 0.00 10,000.00 -10,000.00 0.0% 10,000.00 7109.3 · Recharge & Well - Engineering 7,183.70 25,248.00 -18,064.30 0.0% 25,248.00 7202.2 · C	7104.3 · Grdwtr Level-Engineering	193,857.77	240,328.00	-46,470.23	80.66%	240,328.00
7107.2 · Grd Level-Engineering 45,535.93 98,243.00 -52,707.07 46.35% 98,243.00 7107.3 · Grd Level-SAR Imagery 85,000.00 85,000.00 0.00 100.0% 85,000.00 7107.6 · Grd Level-Contract Svcs 81,937.24 92,227.00 -10,289.76 88.84% 92,227.00 7107.8 · Grd Level-Capital Equipment 0.00 12,692.00 -12,692.00 0.0% 12,692.00 7108.31 · Hydraulic Control-PBHSP 69,312.67 77,159.00 -7,846.33 89.83% 77,159.00 7108.4 · Hydraulic Control-PBHSP 69,312.67 77,32.00 9,038.00 -1,306.00 85.55% 9,038.00 7108.4 · Hydraulic Control-PBHSP 4,200.00 15,026.00 -10,826.00 27.95% 15,026.00 7108.6 · Hydraulic Control-Outside Professionals 0.00 10,000.00 -10,000.00 0.0% 10,000.00 7109.3 · Recharge & Well - Engineering 7,183.70 25,248.00 -18,064.30 0.0% 25,248.00 7202.2 · Comp Recharge-Engineering Services 22,692.70 56,640.00 -33,947.30 40.07% 56,640.00	7104.8 · Grdwtr Level-Contracted Services	570.00	10,000.00	-9,430.00	5.7%	10,000.00
7107.3 · Grd Level-SAR Imagery 85,000.00 85,000.00 0.00 100.0% 85,000.00 7107.6 · Grd Level-Contract Svcs 81,937.24 92,227.00 -10,289.76 88.84% 92,227.00 7107.8 · Grd Level-Capital Equipment 0.00 12,692.00 -12,692.00 0.0% 12,692.00 7108.31 · Hydraulic Control-PBHSP 69,312.67 77,159.00 -7,846.33 89.83% 77,159.00 7108.4 · Hydraulic Control-Dab Svcs 7,732.00 9,038.00 -1,306.00 85.55% 9,038.00 7108.6 · Hydraulic Control-Dutside Professionals 0.00 10,000.00 -10,826.00 27.95% 15,026.00 7109.3 · Recharge & Well - Engineering 7,183.70 25,248.00 -18,064.30 0.0% 25,248.00 7202.2 · Comp Recharge-Engineering Services 22,692.70 56,640.00 -33,947.30 40.07% 56,640.00 7303 · PE3&5-Engineering - Other 0.00 9,760.00 -9,760.00 0.0% 9,760.00 7402 · PE4-Engineering 103,060.07 104,910.00 -1,849.93 98.24% 104,910.00 7502 · PE6&7-Engineering 66,511.47 67,912.00 -1,400.53 97.94	7104.9 · Grdwtr Level-Capital Equipment	0.00	8,000.00	-8,000.00	0.0%	8,000.00
7107.6 · Grd Level-Contract Svcs 81,937.24 92,227.00 -10,289.76 88.84% 92,227.00 7107.8 · Grd Level-Capital Equipment 0.00 12,692.00 -12,692.00 0.0% 12,692.00 7108.31 · Hydraulic Control-PBHSP 69,312.67 77,159.00 -7,846.33 89.83% 77,159.00 7108.4 · Hydraulic Control-Dab Svcs 7,732.00 9,038.00 -1,306.00 85.55% 9,038.00 7108.6 · Hydraulic Control-Dutside Professionals 0.00 10,000.00 -10,826.00 27.95% 15,026.00 7109.3 · Recharge & Well - Engineering 7,183.70 25,248.00 -18,064.30 0.0% 25,248.00 7202.2 · Comp Recharge-Engineering Services 22,692.70 56,640.00 -33,947.30 40.07% 56,640.00 7303 · PE3&5-Engineering - Other 0.00 9,760.00 -9,760.00 0.0% 9,760.00 7402 · PE4-Engineering 103,060.07 104,910.00 -1,849.93 98.24% 104,910.00 7403 · PE4-Contract Svcs 0.00 10,000.00 -10,000.00 0.0% 10,000.00 7510 · PE6&7-Engineering 66,511.47 67,912.00 -1,400.53 97.94%	7107.2 · Grd Level-Engineering	45,535.93	98,243.00	-52,707.07	46.35%	98,243.00
7107.8 · Grd Level-Capital Equipment 0.00 12,692.00 -12,692.00 0.0% 12,692.00 7108.31 · Hydraulic Control-PBHSP 69,312.67 77,159.00 -7,846.33 89.83% 77,159.00 7108.4 · Hydraulic Control-Lab Svcs 7,732.00 9,038.00 -1,306.00 85.55% 9,038.00 7108.41 · Hydraulic Control-PBHSP 4,200.00 15,026.00 -10,826.00 27.95% 15,026.00 7108.6 · Hydraulic Control-Outside Professionals 0.00 10,000.00 -10,000.00 0.0% 10,000.00 7109.3 · Recharge & Well - Engineering 7,183.70 25,248.00 -18,064.30 0.0% 25,248.00 7202.2 · Comp Recharge-Engineering Services 22,692.70 56,640.00 -33,947.30 40.07% 56,640.00 7303 · PE3&5-Engineering - Other 0.00 9,760.00 -9,760.00 0.0% 9,760.00 7402 · PE4-Engineering 103,060.07 104,910.00 -1,849.93 98.24% 104,910.00 7403 · PE4-Contract Svcs 0.00 10,000.00 -10,000.00 0.0% 10,000.00 7510 · PE6&7-Engi	7107.3 · Grd Level-SAR Imagery	85,000.00	85,000.00	0.00	100.0%	85,000.00
7108.31 · Hydraulic Control-PBHSP 69,312.67 77,159.00 -7,846.33 89.83% 77,159.00 7108.4 · Hydraulic Control-Lab Svcs 7,732.00 9,038.00 -1,306.00 85.55% 9,038.00 7108.41 · Hydraulic Control-PBHSP 4,200.00 15,026.00 -10,826.00 27.95% 15,026.00 7108.6 · Hydraulic Control-Outside Professionals 0.00 10,000.00 -10,000.00 0.0% 10,000.00 7109.3 · Recharge & Well - Engineering 7,183.70 25,248.00 -18,064.30 0.0% 25,248.00 7202.2 · Comp Recharge-Engineering Services 22,692.70 56,640.00 -33,947.30 40.07% 56,640.00 7303 · PE3&5-Engineering - Other 0.00 9,760.00 -9,760.00 0.0% 9,760.00 7402 · PE4-Engineering 103,060.07 104,910.00 -1,849.93 98.24% 104,910.00 7402.10 · PE4-MZ1 Pomona Project 1,738,279.12 1,723,417.00 14,862.12 100.86% 1,723,417.00 7502 · PE6&7-Engineering 66,511.47 67,912.00 -1,400.53 97.94% 67,912.00 <td< th=""><th>7107.6 · Grd Level-Contract Svcs</th><td>81,937.24</td><td>92,227.00</td><td>-10,289.76</td><td>88.84%</td><td>92,227.00</td></td<>	7107.6 · Grd Level-Contract Svcs	81,937.24	92,227.00	-10,289.76	88.84%	92,227.00
7108.4 · Hydraulic Control-Lab Svcs 7,732.00 9,038.00 -1,306.00 85.55% 9,038.00 7108.41 · Hydraulic Control-PBHSP 4,200.00 15,026.00 -10,826.00 27.95% 15,026.00 7108.6 · Hydraulic Control-Outside Professionals 0.00 10,000.00 -10,000.00 0.0% 10,000.00 7109.3 · Recharge & Well - Engineering 7,183.70 25,248.00 -18,064.30 0.0% 25,248.00 7202.2 · Comp Recharge-Engineering Services 22,692.70 56,640.00 -33,947.30 40.07% 56,640.00 7303 · PE3&5-Engineering - Other 0.00 9,760.00 -9,760.00 0.0% 9,760.00 7402 · PE4-Engineering 103,060.07 104,910.00 -1,849.93 98.24% 104,910.00 7402.10 · PE4-MZ1 Pomona Project 1,738,279.12 1,723,417.00 14,862.12 100.86% 1,723,417.00 7403 · PE4-Contract Svcs 0.00 10,000.00 -10,000.00 0.0% 10,000.00 7502 · PE6&7-Engineering 66,511.47 67,912.00 -1,400.53 97.94% 67,912.00 7510 · PE6&7-I	7107.8 · Grd Level-Capital Equipment	0.00	12,692.00	-12,692.00	0.0%	12,692.00
7108.41 · Hydraulic Control-PBHSP 4,200.00 15,026.00 -10,826.00 27.95% 15,026.00 7108.6 · Hydraulic Control-Outside Professionals 0.00 10,000.00 -10,000.00 0.0% 10,000.00 7109.3 · Recharge & Well - Engineering 7,183.70 25,248.00 -18,064.30 0.0% 25,248.00 7202.2 · Comp Recharge-Engineering Services 22,692.70 56,640.00 -33,947.30 40.07% 56,640.00 7303 · PE3&5-Engineering - Other 0.00 9,760.00 -9,760.00 0.0% 9,760.00 7402 · PE4-Engineering 103,060.07 104,910.00 -1,849.93 98.24% 104,910.00 7402.10 · PE4-MZ1 Pomona Project 1,738,279.12 1,723,417.00 14,862.12 100.86% 1,723,417.00 7403 · PE4-Contract Svcs 0.00 10,000.00 -10,000.00 0.0% 10,000.00 7502 · PE6&7-Engineering 66,511.47 67,912.00 -1,400.53 97.94% 67,912.00 7510 · PE6&7-IEUA Salinity Mgmt. Plan 31,041.82 108,178.00 -77,136.18 28.7% 108,178.00 7602 ·	7108.31 · Hydraulic Control-PBHSP	69,312.67	77,159.00	-7,846.33	89.83%	77,159.00
7108.6 · Hydraulic Control-Outside Professionals 0.00 10,000.00 -10,000.00 0.0% 10,000.00 7109.3 · Recharge & Well - Engineering 7,183.70 25,248.00 -18,064.30 0.0% 25,248.00 7202.2 · Comp Recharge-Engineering Services 22,692.70 56,640.00 -33,947.30 40.07% 56,640.00 7303 · PE3&5-Engineering - Other 0.00 9,760.00 -9,760.00 0.0% 9,760.00 7402 · PE4-Engineering 103,060.07 104,910.00 -1,849.93 98.24% 104,910.00 7402.10 · PE4-MZ1 Pomona Project 1,738,279.12 1,723,417.00 14,862.12 100.86% 1,723,417.00 7403 · PE4-Contract Svcs 0.00 10,000.00 -10,000.00 0.0% 10,000.00 7502 · PE6&7-Engineering 66,511.47 67,912.00 -1,400.53 97.94% 67,912.00 7510 · PE6&7-IEUA Salinity Mgmt. Plan 31,041.82 108,178.00 -77,136.18 28.7% 108,178.00 7602 · PE8&9-Engineering 93,910.81 105,348.00 -11,437.39 89.14% 105,348.00	7108.4 · Hydraulic Control-Lab Svcs	7,732.00	9,038.00	-1,306.00	85.55%	9,038.00
7109.3 · Recharge & Well - Engineering 7,183.70 25,248.00 -18,064.30 0.0% 25,248.00 7202.2 · Comp Recharge-Engineering Services 22,692.70 56,640.00 -33,947.30 40.07% 56,640.00 7303 · PE3&5-Engineering - Other 0.00 9,760.00 -9,760.00 0.0% 9,760.00 7402 · PE4-Engineering 103,060.07 104,910.00 -1,849.93 98.24% 104,910.00 7402.10 · PE4-MZ1 Pomona Project 1,738,279.12 1,723,417.00 14,862.12 100.86% 1,723,417.00 7403 · PE4-Contract Svcs 0.00 10,000.00 -10,000.00 0.0% 10,000.00 7502 · PE6&7-Engineering 66,511.47 67,912.00 -1,400.53 97.94% 67,912.00 7510 · PE6&7-IEUA Salinity Mgmt. Plan 31,041.82 108,178.00 -77,136.18 28.7% 108,178.00 7602 · PE8&9-Engineering 93,910.81 105,348.00 -11,437.39 89.14% 105,348.00	7108.41 · Hydraulic Control-PBHSP	4,200.00	15,026.00	-10,826.00	27.95%	15,026.00
7202.2 · Comp Recharge-Engineering Services 22,692.70 56,640.00 -33,947.30 40.07% 56,640.00 7303 · PE3&5-Engineering - Other 0.00 9,760.00 -9,760.00 0.0% 9,760.00 7402 · PE4-Engineering 103,060.07 104,910.00 -1,849.93 98.24% 104,910.00 7402.10 · PE4-MZ1 Pomona Project 1,738,279.12 1,723,417.00 14,862.12 100.86% 1,723,417.00 7403 · PE4-Contract Svcs 0.00 10,000.00 -10,000.00 0.0% 10,000.00 7502 · PE6&7-Engineering 66,511.47 67,912.00 -1,400.53 97.94% 67,912.00 7510 · PE6&7-IEUA Salinity Mgmt. Plan 31,041.82 108,178.00 -77,136.18 28.7% 108,178.00 7602 · PE8&9-Engineering 93,910.81 105,348.00 -11,437.39 89.14% 105,348.00	7108.6 · Hydraulic Control-Outside Professionals	0.00	10,000.00	-10,000.00	0.0%	10,000.00
7303 · PE3&5-Engineering - Other 0.00 9,760.00 -9,760.00 0.0% 9,760.00 7402 · PE4-Engineering 103,060.07 104,910.00 -1,849.93 98.24% 104,910.00 7402.10 · PE4-MZ1 Pomona Project 1,738,279.12 1,723,417.00 14,862.12 100.86% 1,723,417.00 7403 · PE4-Contract Svcs 0.00 10,000.00 -10,000.00 0.0% 10,000.00 7502 · PE6&7-Engineering 66,511.47 67,912.00 -1,400.53 97.94% 67,912.00 7510 · PE6&7-IEUA Salinity Mgmt. Plan 31,041.82 108,178.00 -77,136.18 28.7% 108,178.00 7602 · PE8&9-Engineering 93,910.81 105,348.00 -11,437.39 89.14% 105,348.00	7109.3 · Recharge & Well - Engineering	7,183.70	25,248.00	-18,064.30	0.0%	25,248.00
7402 · PE4-Engineering 103,060.07 104,910.00 -1,849.93 98.24% 104,910.00 7402.10 · PE4-MZ1 Pomona Project 1,738,279.12 1,723,417.00 14,862.12 100.86% 1,723,417.00 7403 · PE4-Contract Svcs 0.00 10,000.00 -10,000.00 0.0% 10,000.00 7502 · PE6&7-Engineering 66,511.47 67,912.00 -1,400.53 97.94% 67,912.00 7510 · PE6&7-IEUA Salinity Mgmt. Plan 31,041.82 108,178.00 -77,136.18 28.7% 108,178.00 7602 · PE8&9-Engineering 93,910.81 105,348.00 -11,437.39 89.14% 105,348.00	7202.2 · Comp Recharge-Engineering Services	22,692.70	56,640.00	-33,947.30	40.07%	56,640.00
7402.10 · PE4-MZ1 Pomona Project 1,738,279.12 1,723,417.00 14,862.12 100.86% 1,723,417.00 7403 · PE4-Contract Svcs 0.00 10,000.00 -10,000.00 0.0% 10,000.00 7502 · PE6&7-Engineering 66,511.47 67,912.00 -1,400.53 97.94% 67,912.00 7510 · PE6&7-IEUA Salinity Mgmt. Plan 31,041.82 108,178.00 -77,136.18 28.7% 108,178.00 7602 · PE8&9-Engineering 93,910.61 105,348.00 -11,437.39 89.14% 105,348.00	7303 · PE3&5-Engineering - Other	0.00	9,760.00	-9,760.00	0.0%	9,760.00
7403 · PE4-Contract Svcs 0.00 10,000.00 -10,000.00 0.0% 10,000.00 7502 · PE6&7-Engineering 66,511.47 67,912.00 -1,400.53 97.94% 67,912.00 7510 · PE6&7-IEUA Salinity Mgmt. Plan 31,041.82 108,178.00 -77,136.18 28.7% 108,178.00 7602 · PE8&9-Engineering 93,910.61 105,348.00 -11,437.39 89.14% 105,348.00	7402 · PE4-Engineering	103,060.07	104,910.00	-1,849.93	98.24%	104,910.00
7502 · PE6&7-Engineering 66,511.47 67,912.00 -1,400.53 97.94% 67,912.00 7510 · PE6&7-IEUA Salinity Mgmt. Plan 31,041.82 108,178.00 -77,136.18 28.7% 108,178.00 7602 · PE8&9-Engineering 93,910.61 105,348.00 -11,437.39 89.14% 105,348.00	7402.10 · PE4-MZ1 Pomona Project	1,738,279.12	1,723,417.00	14,862.12	100.86%	1,723,417.00
7510 · PE6&7-IEUA Salinity Mgmt. Plan 31,041.82 108,178.00 -77,136.18 28.7% 108,178.00 7602 · PE8&9-Engineering 93,910.61 105,348.00 -11,437.39 89.14% 105,348.00	7403 · PE4-Contract Svcs	0.00	10,000.00	-10,000.00	0.0%	10,000.00
7602 · PE8&9-Engineering 93,910.61 105,348.00 -11,437.39 89.14% 105,348.00	7502 · PE6&7-Engineering	66,511.47	67,912.00	-1,400.53	97.94%	67,912.00
	7510 · PE6&7-IEUA Salinity Mgmt. Plan	31,041.82	108,178.00	-77,136.18	28.7%	108,178.00
Total Engineering Services Costs 4,100,378.98 4,443,451.00 -343,072.02 92.28% 4,443,451.00 *	7602 · PE8&9-Engineering	93,910.61	105,348.00	-11,437.39	89.14%	105,348.00
	Total Engineering Services Costs	4,100,378.98	4,443,451.00	-343,072.02	92.28%	4,443,451.00 *

^{*} Wildermuth and Subcontractor Engineering Budget of \$2,929,798 plus Carryover Funds from FY 2017/18 of \$1,594,653 Carryover Funds from FY 2017/18 of \$1,594,653 = \$24,822 (7107.2); \$20,727 (7107.6); \$1,530,279 (7402.10); and \$18,825 (7510)

PREVIOUSLY REPORTED ACTIONS (Descending Order)

May 2019:

Wildermuth Environmental, Inc. provides Watermaster an Estimated Cost at Completion (ECAC) report each quarter. The purpose of this ECAC report is to update Watermaster on whether or not the Engineering Services budget will be above or below budget at the end of the fiscal year. If the Engineering Services budget is expected to be above budget at fiscal year-end, a Budget Amendment or Budget Transfer Form would need to be approved to ensure funding.

As of June 30, 2019, which is the fiscal year-end, after any "Carry-Over" funding has been reserved for ongoing Engineering Projects, any available budget funds could be used as part of the Budget Transfer to reconcile the accounts in other expense categories (specifically BHFS expenses) that are over budget. At this time, those amounts are unknown until next month when the June 30, 2019 financials will be closed.

The previous three ECAC reports are provided as part of this report, and can also be uploaded from the Watermaster website using the links provided.

April 2019:

The third ECAC report for the current fiscal year has been provided for the period ending March 31, 2019 and shows a projected over budget at fiscal year-end June 30, 2019 of \$70,808.

The third quarter ECAC report (for the months July 2018 – March 2019) is listed below:

Attachment 1a Chino Basin Watermaster: Invoice Projections for Engineering Tasks for Fiscal Year 2018/19 As of March 31, 2019

Acct#	Description	Original Budget	Revised Budget	Billed Jul-18	Billed Aug-18	Billed Sep-18	Billed Oct-18	Billed Nov-18	Billed Dec-18	Billed Jan-19
6906	OBMP Engineering	S 507,374	\$ 507,374	\$ 36,022	\$ 29,590	\$ 24,251	S 58,101	\$ 33,162	\$ 21,264	\$ 51,656
6906.1	OBMP - Watermaster Model Applications	58,544	58,544	-	-		5,720	15,596	7,808	12,526
6906.9	2018 RMPU Recharge Master Update	54,396	54,396	26,984	27,194	2,916	-	-	~	-
6906.26	2019 OBMP Update	158,872	158,872	-	-	5,755	14,769	3,721	11,021	37,505
6906.73	2020 Safe Yield Recalculation	406,384	406,384	-	21,661	16,166	7,093	6,831	13,844	24,844
6906,21	State of the Basin Report	158,423	158,423	-	-	3,468	22,571	25,329	14,744	9,101
6906.27	IEUA - HCP Meetings and Technical Review	17,810	17,810	-	-	-	-	-	-	1,204
6906.15	IEUA - Integrated Model Meetings and Technical	19,960	19,960	2,360	2,647	7,114	4,296	4,090	1,807	4,043
6906.16	CBEWP Evaluation and Conceptual Design Supp	-	-	-	-	-	-	4,587	7,775	5,032
7103.3	GW and SW Qality - Engineering Services	199,243	199,243	19,277	24,783	27,251	34,550	6,868	5,164	9,647
7103.5	GW and SW Quality - Laboratory Services	62,884	62,884	1,634	18,212	11,761	11,136	848	1,050	2,032
7104.3	GW Level - Engineering Services	240,328	240,328	8,399	12,464	22,193	18,801	18,488	19,432	8,749
7104.6	GW Level - Contract Services	10,000	10,000	-	-	-	-	-	-	-
7104.90	GW Level - Capital Services	8,000	8,000	-	-	972	-	1,802	1,111	-
7107.2	Ground Level - Engineering Services	71,789	96,611	4,488	3,593	2,692	7,691	3,144	1,791	3,069
7107.3	Ground Level - SAR Imagery	86,632	86,632	12,000	-	-	-	-	-	- 1
7107.6	Ground Level - Contract Services	71,500	92,227	9,371	-	-	-	-	-	- 1
7107.8	Ground Level - Capital Equipment	12,692	12,692	-	-	-	170	172	85	- 1
7108.31	IEUA - Prado Basin Habitat Monitoring	77,159	77,159	-	164	921	3,507	3,808	12,900	18,332
7108.6	IEUA - PBHSP - Outside Pro	10,000	10,000	-	8,933	-	-	-	-	- 1
7109.3	Recharge & Well Monitoring - Engineering Serv.	25,248	25,248	-	1,448	-	-	1,734	-	- 1
7202.2	Comp Recharge - Engineering Services	91,640	91,640	2,011	2,060	8,854	647	301	2,255	1,929
7303	OBMP - Engineering Services - Desalters	9,760	9,760	-	-	-	-	-	-	-
7402	OBMP - Engineering Services - MZ1	104,910	104,910	24,826	22,200	17,059	3,362	1,366	612	5,891
7402.1	OBMP - Engineering Services - Northwest MZ1	173,138	1,703,417	1,620	1,468,742	19,923	19,468	7,826	11,509	103,626
7403	OBMP - Contract Services - MZ1	10,000	10,000	-	-	-	-	-	-	-
7502	OBMP - Engineering Services - WQC	87,912	87,912	856	1,416	15,950	10,557	2,146	-	280
7510	IEUA - Update Recycled Water Permit - Salinity	89,353	108,178	-	-	3,751	21,792	34,136	4,482	497
7602	Storage Management/Conjuctive Use	105,348	105,348	49,881	18,396	25,634	-	-	-	-
Totals		\$ 2,929,798	\$ 4,524,451	\$ 199,728	\$ 1,663,524	\$ 216,630	\$ 244,276	\$ 175,954	\$ 138,652	\$ 299,963

5/1/2019-1:06 PM 2018-19CBWM_Invoice_Summary_ISBM_Q3ECAC-Projection Summary



Attachment 1a Chino Basin Watermaster: Invoice Projections for Engineering Tasks for Fiscal Year 2018/19 As of March 31, 2019

100	The second secon		1		W. P. W.		1	Chustin	CONTRACTOR OF	1000	Less IEUA Porti	on of Cost Share	
Acct#	Description	Billed Feb-19		Billed Mar-19	Projected Apr-19	Projected May-19	1	Projected Jun-19	Total Projected	Total Projected	Under / (Over) Rev. Budget	YTD % Billed Rev. Budget	Projected % Rev. Budget
6906	OBMP Engineering	\$ 28,34	10	\$ 44,444	\$ 66,722	\$ 57,192	2 3	\$ 45,529	\$ 496,272	\$ 496,272	\$ 11,102	64%	98%
6906.1	OBMP - Watermaster Model Applications	1,0	2		-	-		-	42,712	42,712	15,832	73%	73%
6906.9	2016 RMPU Recharge Master Update	-		-	-	-		-	57,095	57,095	(2,699)	105%	105%
6906.26	2019 OBMP Update	20,73	33	29,136	16,000	35,000	3	40,000	213,659	213,659	(54,787)	77%	134%
6906.73	2020 Safe Yield Recalculation	67,5	34	62,827	63,288	63,268	3	63,288	430,719	430,719	(23,835)	59%	106%
6906.21	State of the Basin Report	27,5	14	11,592	15,000	20,000		11,000	160,347	160,347	(1,924)	72%	101%
6906.27	IEUA - HCP Meetings and Technical Review	-		-	1,500	1,500		1,500	5,704	2,852	14,958	7%	16%
6906.15	IEUA - Integrated Model Meetings and Technical	7-	12	472	3,700	3,700		3,700	38,670	19,335	625	138%	97%
6906.16	CBEWP Evaluation and Conceptual Design Supp	3,6	34	1,817	3,000	10,000)	10,000	45,845	-	-	n/a	n/a
7103.3	GW and SW Qality - Engineering Services	2,00	12	7,035	8,340	16,826	6	27,108	188,849	188,849	10,394	69%	95%
7103.5	GW and SW Quality - Laboratory Services	-		1,050	2,132	-		1,050	50,905	50,905	11,979	76%	81%
7104.3	GW Level - Engineering Services	7,2	12	22,808	18,230	22,321	1	25,120	204,217	204,217	35,111	58%	85%
7104.8	GW Level - Contract Services	-		-	-	5,000		-	5,000	5,000	5,000	0%	50%
7104.9	GW Level - Capital Services	-		-	-	8,000)	-	11,865	11,885	(3,885)	49%	149%
7107.2	Ground Level - Engineering Services	1,3	15	2,038	3,326	21,144	1	15,978	70,259	70,259	26,352	31%	73%
7107.3	Ground Level - SAR Imagery	-		17,000	-	-	1	57,632	86,632	86,632	-	33%	100%
7107.6	Ground Level - Contract Services	2,3	16	977	-	19,900)	65,000	97,564	97,564	(5,337)	14%	106%
7107.8	Ground Level - Capital Equipment	-		67	-	200		500	1,194	1,194	11,498	4%	9%
7103.31	IEUA - Prado Basin Habitat Monitoring	17,5	97	28,696	26,002	15,300)	21,700	148,946	74,473	2,686	111%	97%
7108.6	IEUA - PBHSP - Outside Pro	-		-	-	-	1	11,000	19,933	9,966	34	69%	100%
7109.3	Recharge & Well Monitoring - Engineering Serv.	1,5	50	-	1,100	3,600)	-	9,433	9,433	15,815	19%	37%
7202.2	Comp Recharge - Engineering Services	1,0	0	53	2,500	4,307	7	1,500	27,477	27,477	64,163	21%	30%
7303	OBMP - Engineering Services - Desalters	-		-	813	813	3	813	2,440	2,440	7,320	0%	25%
7402	OBMP - Engineering Services - MZ1	10,5	34	938	1,702	8,309	9	8,050	104,910	104,910	-	83%	100%
7402.1	OBMP - Engineering Services - Northwest MZ1	47,4	25	15,433	6,348	117,245	5	134,489	1,953,673	1,953,673	(250,256)	100%	115%
7403	OBMP - Contract Services - MZ1	-		-	-	-		-	-	-	10,000	0%	0%
7502	OBMP - Engineering Services - WQC	6,3	15	22,053	5,600	3,100		3,000	71,303	71,303	16,609	68%	81%
7510	IEUA - Update Recycled Water Permit - Salinity	5-	16	628	500	500)	260,962	327,813	108,178	-	61%	100%
7602	Storage Management/Conjuctive Use	-			-			-	93,911	93,911	11,437	89%	89%
Totals		\$ 247,5	32	\$ 289,063	\$ 245,802	\$ 437,245	5 3	\$ 808,938	\$ 4,967,366	\$ 4,595,260	\$ (70,808)	77%	102%

Note: Billed includes MWH Laboratory invoices paid directly by Watermaster.

5/1/2019-1:06 PM 2018-19CBWM Invoice Summary ISBM Q3ECAC-Projection Summary



Watermaster does not plan to present any Budget Transfers or Budget Amendments at this time for the Engineering Services. The presentation of a Budget Amendment or Budget Transfer is planned for the agenda for the Pool meetings in July.

The Fiscal Year 2018/19 Progress and Estimated Cost at Completion for the Period July 1, 2018 through March 31, 2019 report from Wildermuth Environmental, Inc. is provided. Please access this link:

https://cbwm.syncedtool.com/shares/file/b55c8fcfa39f54/

December 2018:

Wildermuth Environmental, Inc. provides Watermaster an Estimated Cost at Completion (ECAC) report each quarter. The purpose of this ECAC report is to update Watermaster on whether or not the Engineering Services budget will be above or below budget at the end of the fiscal year. If the Engineering Services budget is expected to be above budget at fiscal year-end, a Budget Amendment or Budget Transfer Form would need to be approved to ensure funding.

The second ECAC report for the current fiscal year has been provided for the period ending December 31, 2018 and shows a projected under budget at fiscal year-end June 30, 2019 of \$109,668.

The second guarter ECAC report (for the months July 2018 – December 2018) is listed below:

Attachment 1a Chino Basin Watermaster: Invoice Projections for Engineering Tasks for Fiscal Year 2018/19 As of December 31, 2018

Accl #	Description	Original Budget		Revised Budget		Billed Jul-18		Billed Aug-18		Billed Sep-18		Billed Oct-18		Billed Nov-18	Billed Dec-18	Projected Jan-19
6906	OBMP Engineering	\$ 507,374	\$	507,374	5	36,022	\$	29,590	\$	24,251	Ş	58,101	5	33,162	\$ 21,264	\$ 60,179
6906.1	OBMP - Watermaster Model Applications	56,544		58,544		-		-		-		5,720		15,596	7,808	19,515
6906.9	2018 RMPU Recharge Master Update	54,396		54,396		26,984		27,194		2,916		-		-		-
6906.26	2019 OBMP Update	158,872		158,872		-		-		5,755		14,789		3,721	11,021	25,600
6906.73	2020 Safe Vield Recalculation	406,884		406,884		-	1	21,661		16,166		7,098		6,831	13,844	13,100
6906.21	State of the Basin Report	158,423		158,423		-		-		3,468		22,571		25,329	14,744	7,700
6906.27	IEUA - HCP Meetings and Technical Review	17,810		17,810		-		-		-		-		-	-	1,500
6906.15	IEUA - Integrated Model Meetings and Technical I	19,960		19,960		2,360	l	2,647		7,114		4,296		4,090	1,807	3,700
6906.16	CBEWP Evaluation and Conceptual Design Supp	-		-		-		-		-		-		4,587	7,775	5,000
7103.3	GW and SW Qality - Engineering Services	199,243		199,243		19,277		24,783		27,251		34,550		6,868	5,164	11,625
7103.5	GW and SW Quality - Laboratory Services	62,884		62,884		1,634		18,212		11,761		11,136		848	1,050	2,132
7104.3	GW Level - Engineering Services	240,328		240,328		8,399	ĺ	12,464		22,193		18,801		18,488	19,432	14,660
7104.8	GW Level - Contract Services	10,000		10,000		-		-		-		-		-		
7104.90	GW Level - Capital Services	000,8		8,000		-				972				1,802	1,111	2,700
7107.2	Ground Level - Engineering Services	71,789		96,611		4,488		3,593		2,692		7,691		3,144	1,791	10,676
7107.3	Ground Level - SAR Imagery	86,632		86,632		12,000		-		-		-		-	-	18,632
7107.6	Ground Level - Contract Services	71,500		92,227		9,371		-		-		-		-	-	-
7107.6	Ground Level - Capital Equipment	12,692		12,692		-		-		-		170		172	85	500
7108.31	IEUA - Prado Basin Habitat Monitoring	77,159		77,159		-	1	184		921		3,507		3,808	12,900	20,100
7109.6	IEUA - PBHSP - Outside Pro	10,000		10,000		-		8,933		-		-		-	-	-
7109.3	Recharge & Well Monitoring - Engineering Serv.	25,248		25,248				1,448		-		-		1,734	-	-
7202.2	Comp Recharge - Engineering Services	91,640		91,640		2,011		2,060		8,854		647		301	2,255	6,200
7303	OBMP - Engineering Services - Desalters	9,760		9,760		-		-		-		-		-	-	813
7402	OBMP - Engineering Services - MZ1	104,910		104,910		24,826		22,200		17,059		3,362		1,366	612	5,596
7402.1	OBMP - Engineering Services - Northwest MZ1	173,136		1,703,417		1,620	l	5,160		19,923		16,093		7,826	11,509	432,552
7403	OBMP - Contract Services - MZ1	10,000		10,000		-		-		-		-		-	-	-
7502	OBMP - Engineering Services - WQC	87,912		87,912		856		1,416		15,950		10,557		2,146	-	4,722
7510	IEUA - Update Recycled Water Permit - Salinity	89,353		108,178		-		-		3,751		21,792		34,136	4,482	45,000
7602	Storage Management/Conjuctive Use	105,348		105,348		49,881		18,396		25,634		-		-	-	-
Totals		\$ 2,929,798	S	4,524,451	S	199,728	\$	199,943	5	216,630	\$	240,881	\$	175,954	\$ 138,652	\$ 712,621

2/5/2019--11:35 AM 2018-19CBWM_Invoice_Summary_ISBM_20190122--Projection Summary



Attachment 1a Chino Basin Watermaster: Invoice Projections for Engineering Tasks for Fiscal Year 2018/19 As of December 31, 2018

STO YE		W. C. C.	No. of Contract of		THE REAL PROPERTY.	1000	Half Wey		Less IEUA Portio	on of Cost Share	
		Projected	Projected	Projected	Projected	Projected	Total	Total	Under / (Over)	YTD % Billed	Projected %
Acct #	Description	Feb-19	Mar-19	Apr-19	May-19	Jun-19	Projected	Projected	Rev. Budget	Rev. Budget	Rev. Budget
6906	OBMP Engineering	\$ 45,225	\$ 48,625	\$ 39,229	\$ 35,029	\$ 35,029	\$ 465,705	\$ 465,705	\$ 41,669	18%	92%
6906.1	OBMP - Watermaster Model Applications	3,757	-	-	-	-	52,395	52,395	6,149	0%	89%
6906.9	2018 RMPU Recharge Master Update	-	-	-	-	-	57,095	57,095	(2,699)	105%	105%
6906.26	2019 OBMP Update	25,600	25,600	25,600	25,600	21,600	184,886	184,886	(26,014)	4%	116%
6906.73	2020 Safe Yield Recalculation	65,637	65,637	65,637	65,637	65,637	406,884	406,884	-	9%	100%
6906.21	State of the Basin Report	22,000	19,000	13,000	20,000	11,000	158,811	158,811	(388)	2%	100%
6906.27	IEUA - HCP Meetings and Technical Review	1,500	1,500	1,500	1,500	1,500	9,000	4,500	13,310	0%	25%
6906.15	IEUA - Integrated Model Meetings and Technical	3,700	3,700	3,700	3,700	3,700	44,513	22,257	(2,297)	61%	112%
6906,16	CBEWP Evaluation and Conceptual Design Supp	20,000	20,000	1-	-	-	57,362	-	-	n/a	n/a
7103.3	GW and SW Qality - Engineering Services	20,593	20,000	5,925	8,594	20,703	205,537	205,537	(6,294)	36%	103%
7103.5	GW and SW Quality - Laboratory Services	-	1,050	2,132	-	1,050	51,005	51,005	11,879	50%	81%
7104.3	GW Level - Engineering Services	24,894	23,788	14,052	25,121	24,668	227,179	227,179	13,149	18%	95%
7104.8 7104.9	GW Level - Contract Services GW Level - Capital Services	-	-	-	5,000	-	5,000	5,000	5,000	0% 12%	50%
		-	-		6,000		12,585	12,585	(4,585)		157%
7107.2	Ground Level - Engineering Services	9,176	8,976	13,856	8,300	8,373	82,754	82,754	13,857	11%	86%
7107.3	Ground Level - SAR Imagery	-	56,000		-	-	86,632	86,632	-	14%	100%
7107.6	Ground Level - Contract Services	4,950	4,950	37,000	15,000	20,956	92,227	92,227	-	10%	100%
7107.8	Ground Level - Capital Equipment	500	500	500	500	500	3,427	3,427	9,265	0%	27%
7108.31	IEUA - Prado Basin Habitat Monitoring	39,004	34,560	20,600	12,000	7,656	155,239	77,620	(461)	1%	101%
7108.6	IEUA - PBHSP - Outside Pro	-	-	10,000	-	-	18,933	9,466	534	89%	95%
7109.3	Recharge & Well Monitoring - Engineering Serv.	1,000	6,000	6,000	4,000		20,162	20,182	5,066	6%	80%
7202.2	Comp Recharge - Engineering Services	7,507	4,700	4,700	7,507	4,700	51,442	51,442	40,199	14%	56%
7303	OBMP - Engineering Services - Desalters	813	813	813	813	813	4,880	4,880	4,880	0%	50%
7402	OBMP - Engineering Services - MZ1	5,000	6,550	5,500	6,000	6,500	104,572	104,572	338	61%	100%
7402.1	OBMP - Engineering Services - Northwest MZ1	399,566	342,632	351,117	63,120	87,500	1,738,617	1,738,617	(35,200)	2%	102%
7403	OBMP - Contract Services - MZ1	-	-	-	-	-	-	-	10,000	0%	0%
7502	OBMP - Engineering Services - WQC	10,395	21,360	8,930	5,705	5,000	87,038	87,038	874	21%	99%
7510	IEUA - Update Recycled Water Permit - Salinity	45,000	45,000	45,000	45,000	38,651	327,811	108,178		3%	100%
7602	Storage Management/Conjuctive Use	-	-	-	-	-	93,911	93,911	11,437	59%	89%
Totals		\$ 755,816	\$ 760,940	\$ 674,790	\$ 364,126	\$ 365,541	\$ 4,805,620	\$ 4,414,783	\$ 109,668	14%	98%

Note: Billed includes MWH Laboratory invoices paid directly by Watermaster.

2/5/2019--11:35 AM 2018-19C6WM_Invoice_Summary_ISBM_20190122--Projection Summary



Watermaster does not plan to present any Budget Transfers or Budget Amendments at this time for the Engineering Services.

The Fiscal Year 2018/19 Progress and Estimated Cost at Completion for the Period July 1, 2018 through

Watermaster's function is to administer and enforce provisions of the Judgment and subsequent orders of the Court, and to develop and implement an Optimum Basin Management Program

December 31, 2018 report from Wildermuth Environmental, Inc. is provided. Please access this link:

https://cbwm.syncedtool.com/shares/file/2c5a4463b20ca2/?modal=1

The third quarter ECAC report is scheduled to be issued early May 2019 for the period July 1, 2018 through March 31, 2019.

October 2018:

The first ECAC report for the current fiscal year has been provided for the period ending September 30, 2018 and shows a projected under budget at fiscal year-end June 30, 2019 of \$68,057.

The first quarter ECAC report (for the months July 2018 – September 2018) is listed below:

Attachment 1a
Chino Basin Watermaster: Invoice Projections for Engineering Tasks for Fiscal Year 2018/19
As of September 30, 2018

Acct#	Description	Original Budget		rised dget		Billed Jul-18		Billed Aug-18		Billed Sep-18	I	Projected Oct-18		Projected Nov-18		Projected Dec-18		Projected Jan-19
6906	OBMP Engineering	\$ 507,374	\$ 5	507,374	S	36,022	\$	29,590	s	24,251	S	58,796	5	60,882	5	49,233	S	50,297
6906.1	OBMP - Watermaster Model Applications	58,544		58,544		-		-		-		6,000		9,757		19,515		19,515
6906.9	2018 RMPU Recharge Master Update	54,396		54,396		26,984		27,194		2,916		-		-		-		-
6906.26	2019 OBMP Update	158,872	1	158,872		-		-		5,755		14,789		17,291		17,291		17,291
6906.73	2020 Safe Yield Recalculation	406,884	4	106,884		-		21,661		16,166		7,098		-		1-		60,326
6906.21	State of the Basin Report	158,423	1	158,423		-		-		3,468		22,000		19,000		18,000		16,000
6906.27	IEUA - HCP Meetings and Technical Review	17,810		17,810		-		-		-		-		-		3,000		3,000
6906.15	IEUA - Integrated Model Meetings and Technical I	19,960		19,960		2,360		2,647		7,114		4,296		2,500		2,500		2,500
	GW and SW Qality - Engineering Services	199,243		199,243		19,277		24,783		27,251		34,275		13,475		9,050		7,575
	GW and SW Quality - Laboratory Services	62,884		62,884		1,634		18,212		11,761		11,242		2,000		1,050		2,132
	GW Level - Engineering Services GW Level - Contract Services	240,328 10,000	4	240,328 10,000		8,399		12,464		22,193		18,894		25,194 5,000		25,532		14,424
	GW Level - Capital Services	8.000		8,000		_				972		_		1,000		_		2,700
	Ground Level - Engineering Services	71,789		96,611		4,488		3,593		2.692		7,691		4,500		5,800		9,476
7107.3	Ground Level - SAR Imagery	86,632	1	86,632		12,000		-		-,		-,001		-		-		18,632
7107.6	Ground Level - Contract Services	71,500	1	92,227		9,371		_						_		_		10,032
	Ground Level - Capital Equipment	12,692		12,692		-,		_		_		170		1,000		1.000		1,000
	IEUA - Prado Basin Habitat Monitoring	77,159		77,159		_		184		921		3,400		17,950		40,000		24,250
7108.6	IEUA - PBHSP - Outside Pro	10,000		10,000				8,933		-		-		-		10,000		- 1
7109.3	Recharge & Well Monitoring - Engineering Serv.	25,248		25,248		_		1,448		_		_		2,000		2,000		2,000
7202.2	Comp Recharge - Engineering Services	91,640		91,640		2,011		2,060		8,854		650		7,007		4,200		4,200
7303	OBMP - Engineering Services - Desalters	9.760		9.760						-		-		813		813		813
7402	OBMP - Engineering Services - MZ1	104,910	1 1	104,910		24,826		22,200		17,059		3,362		500		500		2,000
7402,1	OBMP - Engineering Services - Northwest MZ1	173,138		703,417		1,620		5,160		19,923		16,200		43,129		111,200		133,000
7403	OBMP - Contract Services - MZ1	10,000		10,000		-		-		.5,525				5,120		-		.55,000
7502	OBMP - Engineering Services - WQC	87,912		87,912		856		1,416		15,950		10,500		_		_		7,222
7510	IEUA - Update Recycled Water Permit - Salinity	89,353	1	108,178		-		-		3,751		22,000		35,000		45,000		45,000
7602	Storage Management/Conjuctive Use	105,348		105,348		49,881		18.396		25,634				-		-,550		
Totals				524,451	S	199.728	5	199,943	5	216,630	5	241,363	5	267,999	5	365,684	S	443,353

12/4/2018–2:04 PM 2018-19CBWM_Invoice_Summary_ISBM_1st Qtr Forecast-Projection Summary



Attachment 1a Chino Basin Watermaster: Invoice Projections for Engineering Tasks for Fiscal Year 2018/19 As of September 30, 2018

	PARTY AND ADDRESS OF THE PARTY AND ADDRESS OF	AND DESCRIPTION								on of Cost Share	
Acct #	Description	Projected Feb-19	Projected Mar-19	Projected Apr-19	Projected May-19	Projected Jun-19	Total Projected	Total Projected	Under / (Over) Rev. Budget	YTD % Billed Rev. Budget	Projected % Rev. Budget
	After the second second second		The second second	Control of Control on	And the last				A STATE OF THE PARTY OF		The second second
6906	OBMP Engineering	\$ 41,197	\$ 49,397	\$ 41,100	\$ 36,900	\$ 36,900	\$ 514,565		\$ (7,191)	18%	101%
6906.1	OBMP - Watermaster Model Applications	3,757	-	-	-	-	58,544	58,544	-	0%	100%
6906.9	2018 RMPU Recharge Master Update	-	-	-	-	-	57,095	57,095	(2,699)		105%
6906.26		17,291	17,291	17,291	17,291	17,291	158,872	158,872	-	4%	100%
6906.73	2020 Safe Yield Recalculation	60,326	60,326	60,326	60,326	60,326	406,884	406,884	-	9%	100%
6906.21	State of the Basin Report	12,000	11,000	20,000	21,000	15,955	158,423	158,423	-	2%	100%
6906.27	IEUA - HCP Meetings and Technical Review	3,000	3,000	3,000	3,000	3,000	21,000	10,500	7,310	0%	59%
6906.15	IEUA - Integrated Model Meetings and Technical	2,500	2,500	2,500	2,500	2,500	36,417	18,209	1,752	61%	91%
7103.3	GW and SW Qality - Engineering Services	22,593	20,000	5,925	8,594	20,708	213,505	213,505	(14,262)	36%	107%
7103.5	GW and SW Quality - Laboratory Services		1,050	2,132		1,050	52,263	52,263	10,621	50%	83%
7104.3 7104.8	GW Level - Engineering Services GW Level - Contract Services	22,577	23,932	14,052	22,121	24,668	234,450	234,450	5,878	18% 0%	98% 100%
7104.8	GW Level - Contract Services GW Level - Capital Services	-	-	-	5,000 4,000	-	10,000 8,672	10,000 8,672	(672)	12%	
7107.2	Ground Level - Engineering Services	10,976	0.070	44.542		10,276		-10-00000000	5,802	11%	108%
7107.3	Ground Level - Engineering Services Ground Level - SAR Imagery		8,976	14,543	7,800	10,276	90,809	90,809 86,632	5,002	14%	94%
	3 3	-	56,000	-	-	-	86,632		-		100%
7107.6	Ground Level - Contract Services	4,950	4,950	37,000	15,000	20,956	92,227	92,227	-	10%	100%
7107.8	Ground Level - Capital Equipment	1,000	1,000	1,000	1,000	1,000	8,170	8,170	4,522	0%	64%
7108.31	IEUA - Prado Basin Habitat Monitoring	27,820	22,078	12,600	5,500	500	155,202	77,601	(442)	1%	101%
7108.6	IEUA - PBHSP - Outside Pro	-	-	-	-	-	18,933	9,466	534	89%	95%
7109.3	Recharge & Well Monitoring - Engineering Serv.	1,000	6,000	6,000	4,000	-	24,448	24,448	800	6%	97%
7202.2	Comp Recharge - Engineering Services	7,007	4,200	4,200	7,007	4,200	55,596	55,596	36,044	14%	61%
7303	OBMP - Engineering Services - Desalters	813	813	813	813	813	6,507	6,507	3,253	0%	67%
7402	OBMP - Engineering Services - MZ1	5,500	6,000	5,500	6,000	6,500	99,948	99,948	4,962	61%	95%
7402.1	OBMP - Engineering Services - Northwest MZ1	1,231,420	35,618	31,700	45,900	38,720	1,713,590	1,713,590	(10,173)	2%	101%
7403	OBMP - Contract Services - MZ1	-	-	-	-	-	-	-	10,000	0%	0%
7502	OBMP - Engineering Services - WQC	10,395	21,360	8,930	5,705	5,000	87,335	87,335	577	21%	99%
7510	IEUA - Update Recycled Water Permit - Salinity	40,000	35,000	35,000	35,000	32,050	327,801	108,174	4	3%	100%
7602	Storage Management/Conjuctive Use	-	-	-	-	-	93,911	93,911	11,437	89%	89%
Totals		\$ 1,526,122	\$ 390,492	\$ 323,612	\$ 314,457	\$ 302,414	\$ 4,791,796	\$ 4,456,394	\$ 68,057	14%	98%

Note: Billed includes MWH Laboratory invoices paid directly by Watermaster.

12/4/2018—2:04 PM 2018-19CBWM_Invoice_Summary_ISBM_1st Ctr Forecast—Projection Summary



Watermaster does not plan to present any Budget Transfers or Budget Amendments at this time.

The Fiscal Year 2018/19 Progress and Estimated Cost at Completion for the Period July 1, 2018 through September 30, 2018 report from Wildermuth Environmental, Inc. is provided. Please access this link: https://cbwm.syncedtool.com/shares/file/f76c63c4c92aa9/?modal=1

The second ECAC report is scheduled to be issued in mid-February 2019 for the period July 1, 2018 through December 31, 2018.

July 2018:

The breakdown of the total Task Order amount of \$2,929,798 includes direct labor costs for Wildermuth Environmental, Inc. (87.2%) along with other direct charges such as equipment rental, laboratory fees, travel costs, reproduction costs, and outside professional services (12.8%).

The approved "Original" Engineering Services budget of \$2,929,798 was increased by "Carry Over" funding in the amount of \$1,594,653 to the "Amended" amount of \$4,524,451 for FY 2018/19 as provided in the Engineering Services Task Order. All of the "Carry Over" funding is for projects or activities that have bridged previous fiscal years and are expected to be completed in the FY 2018/19 timeframe or future years. The Carry-Over amount of \$1,594,653 from FY 2017/18 to the FY 2018/19 budget are provided in detail as follows:

- 1. 7107.2 Ground-Level Engineering Services of \$24,822. The Watermaster's Subsidence Management Plan includes a "long-term pumping test" in the Managed Area to test the Guidance Level that was budgeted for in FY 2017/18. The test was not performed in FY 2017/18. This carryover budget will support the monitoring of injection, production, groundwater levels, and ground motion associated with the test, if it is performed in FY 2018/19.
- 2. 7107.6 Ground-Level Contract Services of \$20,727. The Watermaster's Subsidence Management Plan includes a "long-term pumping test" in the Managed Area to test the Guidance Level that was budgeted for in FY 2017/18. The test was not performed in FY 2017/18. This carryover budget will

Watermaster's function is to administer and enforce provisions of the Judgment and subsequent orders of the Court, and to develop and implement an Optimum Basin Management Program

- support the monitoring of injection, production, groundwater levels, and ground motion associated with the test, if it is performed in FY 2018/19.
- 3. 7402.1 OBMP Engineering Services Northwest MZ-1 for \$1,530,279. The installation of the Pomona Extensometer has been delayed until FY 2018/19 and the monitoring program in Northwest MZ-1 has not yet been fully implemented. The carryover request will support the efforts to drill, construct, equip, test, and document the installation of the Pomona Extensometer, and complete the installation of the monitoring network in Northwest MZ-1.
- 4. 7510 IEUA Update Recycled Water Permit-Salinity for \$18,825. The Salinity Management effort is a 2.5-year project and is being cost shared with IEUA. FY 2017/18 was the first year of implementation. The unspent budget in FY 2017/18 is necessary to complete the total project.

PRADO BASIN HABITAT SUSTAINABILITY PROGRAM

Ongoing Costs

Program costs that are ongoing (Ongoing Costs) will be cost-shared between Watermaster and IEUA, split on a 50/50 basis, subject to the following limitation: in each fiscal year, neither Watermaster nor IEUA shall be obligated to reimburse the other for Ongoing Costs that exceed the amount that the reimbursing party has budgeted for Ongoing Costs in that fiscal year, except as agreed upon by both parties in writing or as amended during the fiscal year. The first year expenses (FY 2016/17) to be cost shared were approximately \$300,000, with projected future years (FY 2017/18 and forward) estimated at approximately \$150,000. For the purposes of the agreement, Ongoing Costs are defined as the costs associated with the following Program activities:

- 1. A Riparian Habitat Monitoring Program, including, but not limited to, the following sub-tasks:
 - a. Design and implement a site–specific vegetation monitoring program with the United States Bureau of Reclamation (USBR) and Orange County Water District, pursuant to which USBR will perform site-specific vegetation surveys.
 - b. Manage and perform custom flight to collect a high resolution air photo of the Prado Basin Region.
 - c. Collect, check, and upload historical air photos and vegetation survey data in the Prado Basin region
 - d. Collect, check, and upload historical Landsat data in the Prado Basin region.
- 2. A Climate Monitoring Program, including, but not limited to, the following sub-task:
 - a. Collect, check, and upload climatic data on an annual basis
- 3. Preparation of the AMP Annual Report (Annual Report), including, but not limited to, the following subtasks:
 - a. Water level monitoring, vegetation survey, photo monitoring, landsat data, climate data and analysis of the components.
 - b. Analyze data and prepare an administrative draft of the Annual Report for Watermaster/IEUA.
 - c. Incorporate the Watermaster and IEUA comments and prepare a draft Annual Report for review by the PBHSC.
 - d. Meet with PBHSC to review draft Annual Report.
 - e. Incorporate PBHSC comments and finalize the Annual Report.
- 4. Annual license fees for monitoring wells.
- 5. Project management and administration activities associated with the Program undertaken by a Party's consultant, including, but not limited to, the following sub-tasks:
 - a. Ad-Hoc Meetings
 - b. Preparation of scope and budget for the Program
 - c. Project administration and financial reporting

6. Other costs required to fulfill the requirements of Peace II Subsequent EIR mitigation measure 4.4-3. Watermaster shall be responsible for the costs associated with the Groundwater Level Monitoring Program, Groundwater Quality Monitoring Program, and Surface Water Monitoring Program.

Watermaster and IEUA shall each have responsibility for its own administrative costs, excluding the tasks and expenses included under Set-Up Costs and Ongoing Costs.

Watermaster and IEUA will meet to review the cost-sharing structure under this agreement and negotiate necessary adjustments in good faith on at least an annual basis.

The Peace II SEIR does not explicitly state a duration for the monitoring and mitigation program. It is logical to assume that the program will last until the drawdown impacts, if any, on the riparian habitat from Peace II activities are fully manifested and not predicated to worsen, and that mitigation measures, if any are required, are fully implemented. This is not a perpetual agreement. Upon termination of the monitoring and any necessary mitigation obligations, the parties may elect to terminate the cost share agreement.

		Wildermuth wironmental, lnc.	ŧ	50% Billing " TO" IEUA	00% Billing "FROM" IEUA	Costs For atermaster
Jul. 2018 - Jun. 2019	\$	138,625.35	\$	(69,312.68)	\$ 540	\$ 69,312.68
Totals	\$	138,625.35	\$	(69,312.68)	\$ M	\$ 69,312.68
	-	7108.31		7108.31	7108.31	
Maximum Costs	\$	174,318.00	\$	87,159.00	\$ 87,159.00	\$ 87,159.00

PREVIOUSLY REPORTED ACTIONS (Descending Order) None:

OTHER INCOME AND EXPENSE

Since June 30, 2019 was the fiscal year-end, there are a number of year-end closing general journals that must be entered into the accounting system. The following closing entries were booked to the financial statements and balance sheet:

- Recorded FY 2018/19 Budget Transfer (Form T-19-06-01) in the amount of \$449,200 which is planned for approval by the Advisory Committee and adoption by the Watermaster Board during the September 2019 meetings. The FY 2018/19 Budget Transfer (Form T-19-06-01) did not increase the overall budget amount for FY 2018/19.
- 2. Recorded the quarterly LAIF interest earned in the amount of \$67,990.91 as of June 30, 2019 but not posted to the account by LAIF until July 15, 2019.
- 3. Recorded the reversal of the prior fiscal year's Fair Market Value adjustment in the amount of \$20,461.10 as of June 30, 2019 for the cash balances invested at LAIF.
- 4. Recorded the current fiscal year's Fair Market Value adjustment in the amount of \$16,184.17 as of June 30, 2019 for the cash balances invested at LAIF.
- 5. Recorded the accrued payroll liability of \$38,308.02 as of June 30, 2019.
- 6. Recorded the year-end reconciliation of accrual to actual for vacation, sick and administrative/comp leave balances in the amount of \$39,558.04 for all active Watermaster employees.
- 7. Recorded the Nonqualified Deferred Compensation expenses as of June 30, 2019.

- 8. Recorded the interest earned on the Nonqualified Deferred Compensation accounts in the amount of \$487.96 as of June 30, 2019.
- 9. Recorded the accrued business insurance expenses of \$236.49 as of June 30, 2019.
- 10. Recorded the FY 2018/19 depreciation expense of \$15,823.92 as of June 30, 2019.

There were no other significant items to report within the category of Other Income and Expenses for the month ending June 30, 2019.

PREVIOUSLY REPORTED ACTIONS (Descending Order)

July 2018:

Per section VI.D.3 of the Groundwater Storage Program Funding Agreement No. 49960 in the Chino Basin with The Metropolitan Water District of Southern California, the FY 2018/19 annual administrative fee invoice was issued on July 6, 2018 in the amount of \$167,712.36 under invoice number 2018-DYY. Payment in the amount of \$167,712.36 was received and deposited on August 7, 2018.

"CARRY OVER" FUNDING BACKGROUND OF "CARRY OVER" FUNDING

Once the FY 2017/18 period as of June 30, 2018 was closed, the amount of unfinished capital projects and related engineering costs was calculated and the "Carry Over" funding amount was added to the current FY 2018/19 budget. The Total "Carry Over" funding amount of \$4,728,140.07 was posted to the accounts as of July 1, 2018. The total amount of \$4,728,140.07 consisted of \$3,068,940.82 from Capital Improvement Projects, \$1,594,653.00 from Engineering Services, and \$64,546.25 from Administration Services (\$3,068,940.82 + \$1,594,653.00 + \$64,546.25 = \$4,728,140.07).

CURRENT MONTH - JUNE 2019

As of June 30, 2019, the total (YTD) amount remaining of the "Carried Over" funding is \$1,839,042.70 (\$4,728,140.07 - \$2,889,097.37 = \$1,839,042.70).

The following details are provided:

"Carried Over" Expenses At June 30, 2018				GL Account		
Blomquist Report - Update	\$	7,500.00	A	6061.6	FY 2017/18	ADMIN
Grd Level - MVWD SCADA Reimbursement	\$	57,046.25	В	7107.63	FY 2017/18	ADMIN
Ground Level - Engineering Services	\$	24,822.00		7107.2 2	FY 2017/18	ENG
Ground Level - Contract Services	\$	20,727.00	D	7107.6 ³	FY 2017/18	ENG
PE4 - Northwest MZ-1 Area Project	\$	1,530,279.00	E	7402.1 4	FY 2017/18	ENG
PE6&7-IEUA Salinity Mgmt. Plan	\$	18,825.00	F	7510 ⁵	FY 2017/18	ENG
Jurupa Pumping Station (TO #5)	\$	37,981.33	G	7209.1 1	FY 2013/14	PROJ
Wineville Basin Proof of Concept (TO #6)	\$	35,397.53	Н	7209.2 1	FY 2013/14	PROJ
RMPU Amendment (TO #1)	\$	589,923.18	ı	7690.15	FY 2016/17	PROJ
East Declez Basin (TO #1)	\$	1,171.33	J	7690.16 1	FY 2016/17	PROJ
Hickory Basin Recharge Improvement Project	\$	3,877.00	K	7690.3 1	FY 2013/14	PROJ
San Sevaine Recharge Improvement Project (TO #8)	\$	106,590.18	L	7690.4	FY 2014/15	PROJ
San Sevaine Recharge Improvement Project (TO #8)	\$	1,126,900.00	L	7690.4	FY 2015/16	PROJ
San Sevaine Recharge Improvement Project (TO #8)	\$	1,065,600.00	L	7690.4	FY 2016/17	PROJ
CB20 Turnout Noise Abatement Project	\$	859.80	M	7690.5 1	FY 2013/14	PROJ
GWR SCADA Upgrades (TO #4)	\$	36,615.05	N	7690.61	FY 2014/15	PROJ
GWR SCADA Upgrades (TO #4)	\$	38,675.00	N	7690.61	FY 2015/16	PROJ
Upper Santa Ana River HCP (TO #7)	\$	15,062.88	0	7690.7	FY 2014/15	PROJ
Upper Santa Ana River HCP (TO #7)	\$	5,000.00	0	7690.7	FY 2015/16	PROJ
Lower Day Basin RMPU (TO #2)	\$	5,287.54	Р	7690.8	FY 2016/17	PROJ
Total Balance, June 30, 2018	\$	4,728,140.07				
	-					
"Carried Over" Balance, July 1, 2018	\$	4,728,140.07				
Less: (Invoices Received To Date FY 2018/19)						
Grd Level - MVWD SCADA Reimbursement	\$	(57,046.25)	В	7107.63		
Ground Level - Engineering Services	\$	(24,822.00)	С	7107.2 ²		
Ground Level - Contract Services	\$	(20,727.00)	D	7107.6 ³		
PE4 - Northwest MZ-1 Area Project	\$	(1,333,518.00)	Е	7402.1 4		
PE6&7-IEUA Salinity Mgmt. Plan	\$	(18,825.00)	F	7510 ⁵		
Jurupa Pumping Station (TO #5)	\$	(37,981.33)	G	7209.1 1	Budget Transfe	r T-18-07-01 (OUT)
Wineville Basin Proof of Concept (TO #6)	\$	(35,397.53)	Н	7209.2 1	Budget Transfe	r T-18-07-01 (OUT)
RMPU Amendment (TO #1)	\$	690,258.97	I	7690.15	Budget Transfe	r T-18-07-01 (IN)
RMPU Amendment (TO #1)	\$	(1,223,387.58)	1	7690.15	Invoices Paid	
Hickory Basin Recharge Improvement Project	\$	(3,877.00)	K	7690.3 1	Budget Transfe	r T-18-07-01 (OUT)
San Sevaine Recharge Improvement Project (TO #8)	\$	(106,590.18)	L	7690.4	Budget Transfe	r T-18-07-01 (OUT)
San Sevaine Recharge Improvement Project (TO #8)	\$	(1,126,900.00)	L	7690.4	Budget Transfe	r T-18-07-01 (OUT)
San Sevaine Recharge Improvement Project (TO #8)	\$	(1,065,600.00)	L	7690.4	Budget Transfe	r T-18-07-01 (OUT)
CB20 Turnout Noise Abatement Project	\$	(859.80)	M	7690.5 1	Budget Transfe	r T-18-07-01 (OUT)
GWR SCADA Upgrades (TO #4)	\$	(29,590.05)	Ν	7690.61		
Lower Day Basin RMPU (TO #2)	\$	414,540.85	Р	7690.8	Budget Transfe	r T-18-07-01 (IN)
Lower Day Basin RMPU (TO #2)	\$	(181,181.49)	Р	7690.8	Invoices Paid	
Funds on Hold for Projects	\$	1,272,406.02	Q	7690.9	Budget Transfe	r T-18-07-01 (IN)
Updated Balance as of June 30, 2019	\$	1,839,042.70				

¹ Project completed with funds available for (1) reallocation to another project, (2) paydown debt service, (3) maintain as extra funding, or (4) distribution to the Appropriative Pool as a credit through the Assessment invoicing.

 $^{^{\}rm z}$ Engineering work not completed in FY 2017/18 to perform ground level surveys for the long-term pumping test.

³ Outside professionals work not completed in FY 2017/18 to perform ground level surveys for the long-term pumping test.

⁴ Work not completed in FY 2017/18 for installation of the Pomona extensometer and monitoring program for the Northwest MZ-1 area.

⁵ Watermaster's portion of the unused FY 2017/18 budget to finalize the 2.5 year project to Update Recycled Water Permit with IEUA

Updated Balance as of June 30, 2019						
Blomquist Report - Update	\$	7,500.00	Α	6061.6	FY 2017/18	ADMIN
Grd Level - MVWD SCADA Reimbursement	\$_		В	7107.63	FY 2017/18	ADMIN
Ground Level - Engineering Services	\$	-	С	7107.2 ²	FY 2017/18	ENG
Ground Level - Contract Services	\$	-	D	7107.6 3	FY 2017/18	ENG
PE4 - Northwest MZ-1 Area Project	\$	196,761.00	Ε	7402.1 4	FY 2017/18	ENG
PE6&7-IEUA Salinity Mgmt. Plan	\$	-	F	7510 ⁵	FY 2017/18	ENG
Jurupa Pumping Station (TO #5)	\$	-	G	7209.1 1	FY 2013/14	PROJ
Wineville Basin Proof of Concept (TO #6)	\$	-	Н	7209.2 1	FY 2013/14	PROJ
RMPU Amendment (TO #1)	\$	56,794.57	1	7690.15	FY 2016/17	PROJ
East Declez Basin (TO #1)	\$	1,171.33	J	7690.16 1	FY 2016/17	PROJ
Hickory Basin Recharge Improvement Project	\$	-	Κ	7690.3 1	FY 2013/14	PROJ
San Sevaine Recharge Improvement Project (TO	#8) \$	-	L	7690.4	FY 2014/15	PROJ
San Sevaine Recharge Improvement Project (TO	#8) \$	-	L	7690.4	FY 2015/16	PROJ
San Sevaine Recharge Improvement Project (TO	#8) \$	-	L	7690.4	FY 2016/17	PROJ
CB20 Turnout Noise Abatement Project	\$	-	M	7690.5 1	FY 2013/14	PROJ
GWR SCADA Upgrades (TO #4)	\$	7,025.00	N	7690.61	FY 2014/15	PROJ
GWR SCADA Upgrades (TO #4)	\$	38,675.00	Ν	7690.61	FY 2015/16	PROJ
Upper Santa Ana River HCP (TO #7)	\$	15,062.88	0	7690.7	FY 2014/15	PROJ
Upper Santa Ana River HCP (TO #7)	\$	5,000.00	0	7690.7	FY 2015/16	PROJ
Lower Day Basin RMPU (TO #2)	\$	238,646.90	Р	7690.8	FY 2016/17	PROJ
Funds on Hold for Projects	\$	1,272,406.02	Q	7690.9	Budget Transf	er T-18-07-01 (IN)
Updated Balance as of June 30, 2019	\$	1,839,042.70				

ADMINISTRATION SERVICES:

Unspent funds related to ongoing projects and associated activities from the Administration Services budget from FY 2017/18 in several accounts totaling \$64,546.25 were "Carried Over" into the current FY 2018/19 budget. These funds were from the Blomquist Report-Update [A] in the amount of \$7,500 in account (6061.6); and Ground Level – MVWD SCADA Reimbursement [B] in the amount of \$57,046.25 in account (7107.63).

ENGINEERING SERVICES:

Unspent funds related to ongoing projects and associated activities from the Engineering Services budget from FY 2017/18 in several accounts totaling \$1,594,653 were "Carried Over" into the current FY 2018/19 budget. These funds were from the Ground Level - Engineering Services [C] in the amount of \$24,822 in account (7107.2); Ground Level - Contract Services [D] in the amount of \$20,727 in account (7107.6); PE4 – Northwest MZ-1 Area Project [E] in the amount of \$1,530,279 in account (7402.1); and PE6&7-IEUA Salinity Management Plan [F] in the amount of \$18,825 in account (7510).

COMPLETED PROJECTS WITH FUNDING AVAILABLE:

Several projects were completed during FY 2017/18 or in prior years and have remaining funds available to be either (1) reallocated to other project(s) that need additional funding, (2) keep amounts on reserve for future Capital Improvement Projects, (3) pay down the debt service; or (4) refunded back to the Appropriative Pool when the Assessment package is invoiced. The funding amounts available are as follows: Jurupa Pumping Station [G] in the amount of \$37,981.33 (account 7209.1); Wineville Basin Proof of Concept [H] in the amount of \$35,397.53 (account 7209.2); East Declez Basin [J] in the amount of \$1,171.33 (account 7690.16); Hickory Basin Recharge Improvement Project [K] in the amount of \$3,877.00 (account 7690.3); and CB20 Turnout Noise Abatement Project [M] in the amount of \$859.80 (account 7690.5). The total amount available is \$79,286.99 (\$37,981.33 + \$35,397.53 + \$1,171.33 + \$3,877.00 + \$859.80 = \$79,286.99).

ONGOING RECHARGE IMPROVEMENT PROJECTS:

The RMPU Amendment-Task Order #1 [I] has a remaining budget from FY 2016/17 of \$589,923.18 in account (7690.15); the San Sevaine Recharge Improvement Project-Task Order #8 [L] has a remaining funded budget balance of \$2,299,090.18 in account (7690.4); the GWR SCADA Upgrades-Task Order #4 [N] has a remaining funded budget balance of \$75,290.05 in account (7690.61); the Upper Santa Ana River HCP-Task Order #7 [O] has a remaining funded balance of \$20,062.88 in account (7690.7); and the Lower Day Basin RMPU-Task Order #2 [P] has a remaining funded budget balance of \$5,287.54 in account (7690.8). The total funded budget for these combined projects is \$2,989,653.83.

As invoices are received from the vendors and booked against these items listed above, the "Carried Over" balance will be reduced throughout the current fiscal year. At August 31, 2019, any remaining balances of the FY 2018/19 and prior years funding (if any), along with any new FY 2018/19 expenses, will then be "Carried Over" into the FY 2019/20 budget.

AUDIT FIELD WORK

FY 2018/19:

The auditors from the audit firm of Fedak & Brown LLP were at Watermaster on May 28, 2019 for an onsite visit at the Watermaster office. This was the start of the interim field work for the period of July 1, 2018 through March 31, 2019. The final field work for the period of April 1, 2019 through June 30, 2019 has been scheduled for September 3, 2019 and September 4, 2019. The Annual Financial and Audit Reports are scheduled for presentation to the Watermaster Board by Fedak & Brown LLP at the October 24, 2019 Board meeting. The Annual Financial and Audit Reports for FY 2018/19 are scheduled for posting to the Watermaster website no later than October 31, 2019.

PREVIOUSLY REPORTED ACTIONS (Descending Order)

March 31, 2019:

FY 2018/19:

The auditors from the audit firm of Fedak & Brown LLP are scheduled for an onsite visit at the Watermaster office during the first part of June 2019. A definite time has not been determined by the audit firm. This will be the start of the interim field work for the period of July 1, 2018 through March 31, 2019. The final field work for the period of April 1, 2019 through June 30, 2019 will be scheduled for the week of August 26, 2019. The Annual Financial and Audit Reports are scheduled for presentation to the Watermaster Board by Fedak & Brown LLP at the October 24, 2019 Board meeting. The Annual Financial and Audit Reports for FY 2018/19 are scheduled for posting to the Watermaster website no later than October 31, 2019.

October 2018:

FY 2017/18:

The auditors from the audit firm of Fedak & Brown LLP were onsite at the Watermaster offices on April 17, 2018. This was the start of the interim field work for the period of July 1, 2017 through February 28, 2018. The final field work for the period of March 1, 2018 through June 30, 2018 was completed during August 7, 2018 through August 8, 2018. The Annual Financial and Audit Reports were presented to the Watermaster Board by Fedak & Brown LLP at the October 25, 2018 Board meeting. The Annual Financial and Audit Reports for FY 2017/18 were posted to the Watermaster website on the afternoon of October 25, 2018.

FY 2018/19 EXHIBIT "G" NON-AGRICULTURAL POOL SALE OF WATER

To date, all Exhibit "G" transactions are completed and no new activity for the month to report.

PREVIOUSLY REPORTED ACTIONS (Descending Order)

April 2019:

The invoice to the one Appropriator (Jurupa Community Services District) who purchased Exhibit "G" water from the Overlying (Non-Agricultural) Pool members was issued on March 31, 2019 totaling \$131,000.

Payment was received on April 9, 2019 from Jurupa Community Services District. Upon the payment clearing the bank, final payment to the three Overlying (Non-Agricultural) Pool members were issued on May 3, 2019.

March 2019:

Pursuant to Exhibit "G" of the Restated Judgment, members of the Overlying (Non-Agricultural) Pool may annually transfer water to members of the Appropriative Pool through a Watermaster clearinghouse process. Watermaster purchases water from the Overlying (Non-Agricultural) Pool members, which Watermaster then transfers to the members of the Appropriative Pool based on the prescribed process. Members of the Appropriative Pool purchasing water through the process must complete their payments to Watermaster by June 30 of the fiscal year.

On November 28, 2018, Monte Vista Water District notified Watermaster of the availability of 38.542 acrefeet of water for purchase. On December 28, 2018 NRG California South LP notified Watermaster of the availability of 2,000 acre-feet of water for purchase. On December 29, 2018 California Speedway Corporation notified Watermaster of the availability of 925 acre-feet of water for purchase. The total volume offered by all three NAP members was 2,963.542 acre-feet. The purchase price was \$655.00 per acrefoot, which was approved by both the NAP and Appropriative Pool, and is a court-approved temporary substitution for the rate of 92% of MWD's Replenishment Rate. This was the amount of water available for purchase and the applicable rate in 2019 under Exhibit "G."

The invoice to the one Appropriator (Jurupa Community Services District) who purchased Exhibit "G" water from the Non-Agricultural Pool members was issued on March 31, 2019 totaling \$131,000. Upon receipt of payment from Jurupa Community Services District, and once the payment has cleared the bank, Watermaster will issue payments to the three Overlying (Non-Agricultural) Pool members as follows:

	Volume	% of Volume		1	
	Made	Made	Allocated		Amount
	Available	Available	200.000 AF		Payable
			200.000		
MVWD Non-Ag	38.542	1.30%	2.601	\$	1,703.71
NRG CA South LP	2,000.000	67.49%	134.974	\$	88,407.72
CA Speedway Corp.	925.000	31.21%	62.425	\$	40,888.57
	2,963.542	100.00%	200.000	\$	131,000.00

Water to be allocated pro-rata based on total volume of water made available - see Restated Judgment, Exhibit "G", ¶ 9 e

ASSESSMENT INVOICING

CURRENT MONTH - JUNE 2019

To date, all assessment invoice payments have been received. No Assessment activity for the month to report.

PREVIOUSLY REPORTED ACTIONS (Descending Order)

January 2019:

The Non-Agricultural Pool approved a Special Assessment of \$35,000 for ongoing legal services during a Confidential Session on January 10, 2019. The additional amount of \$35,000 was allocated based upon 2017-2018 actual production (same as the initial \$60,000 invoiced on November 15, 2018). The action of the Pool increased the FY 2018/19 budget (account 8567) from \$60,000 to \$95,000. Watermaster staff created and emailed the Special Assessment invoices on Monday, January 14, 2019. The Assessment invoices were due 30 days from invoice date, with all payments to be received by Watermaster on or before

the close of business Thursday, February 14, 2019. As in prior years, payments could be made by either check, wire transfer, or ACH payment. To date, all payments have been received.

December 2018:

The Watermaster Board approved the FY 2018-2019 Assessment Package (Production Year 2017-2018) at the November 15, 2018 meeting. Watermaster staff created and emailed the Assessment invoices on Thursday, November 15, 2018 (Non-Agricultural Pool) and Friday, November 16, 2018 (Appropriative Pool). The Assessment invoices were due 30 days from invoice date, with all payments to be received by Watermaster on or before the close of business Monday, December 17, 2018. As in prior years, payments could be made by either check, wire transfer, or ACH payment.

As of December 17, 2018, all but one payment had been received. The one late payment from TAMCO in the amount of \$1,768.92 was received on January 15, 2019. Per the Judgment, a late payment fee of \$13.57 was assessed on January 15, 2019 and payment on the late fee was received by TAMCO on January 31, 2019.

November 2018:

The Watermaster Board approved the FY 2018-2019 Assessment Package (Production Year 2017-2018) at the November 15, 2018 meeting. Watermaster staff created and emailed the Assessment invoices on Thursday, November 15, 2018 (Non-Agricultural Pool) and Friday, November 16, 2018 (Appropriative Pool). The Assessment invoices were due 30 days from invoice date, with all payments to be received by Watermaster on or before the close of business Monday, December 17, 2018. As in prior years, payments could be made by either check, wire transfer, or ACH payment.

As of December 17, 2018, all but one payment had been received. The one late payment from TAMCO in the amount of \$1,768.92 has not been received as of the report date. Watermaster is in contact with the representatives from TAMCO (now CMC Steel California), and they assure Watermaster that payment is being processed and will be issued. It appears that with the change in ownership from TAMCO to CMC Steel California, a delay in processing with the accounts payable office in Dallas resulted in the late payment. Upon receipt of the payment, a late payment invoice will be generated and issued to CMC Steel California.

Per the Judgment Section VI, 55 (c) <u>Delinquency.</u> Any delinquent assessment shall bear interest at 10% per annum (or such greater rate as shall equal the average current cost of borrowed funds to the Watermaster) from the due date thereof. Such delinquent assessment and interest may be collected in a show-cause proceeding herein instituted by the Watermaster, in which case the Court may allow Watermaster its reasonable costs of collection, including attorney's fees.

October 2018:

The Watermaster Board approved the FY 2018-2019 Assessment Package (Production Year 2017-2018) at the November 15, 2018 meeting. Watermaster staff created and emailed the Assessment invoices on Thursday, November 15, 2018 (Non-Agricultural Pool) and Friday, November 16, 2018 (Appropriative Pool). The Assessment invoices are due 30 days from invoice date, with all payments to be received by Watermaster on or before the close of business Monday, December 17, 2018. As in prior years, payments can be made by either check, wire transfer, or ACH payment.

This year's Assessment invoicing included the standard Assessment amounts per the Assessment Package, along with any Special Assessments and "Excess Cash Reserve" refund credits. The Appropriative Pool had a Special Assessment of \$75,000 as approved during the budgeting process. The \$75,000 was allocated to the Appropriative Pool members based upon a prorated formula of 50% Operating Safe Yield (OSY) and 50% physical production numbers from FY 2017/18.

The Non-Agricultural Pool had a Special Assessment of \$60,000 as approved during a Confidential Session on April 12, 2018. The \$60,000 was allocated to the Non-Agricultural Pool members based upon the actual production numbers from 2017/18.

For this fiscal year, there were no refunds due regarding the Excess Cash Reserve refunds to the Appropriative Pool members and the Non-Agricultural Pool members. The Excess Cash Reserve-

Recharge Debt Payment refund of \$57,732 was refunded to the Appropriative Pool members based upon the pro rata share of FY 2017/18 Recharge Debt Assessments paid. The refunds were applied as credits on the Assessment invoices and allocated based upon last year's percentage of assessments paid.

September 2018:

The FY 2018/19 Assessment Package (Draft) was presented at Workshop #1 on Tuesday, October 23, 2018 at 1:00pm. Workshop #2 for the FY 2018/19 Assessment Package (Draft) was held on Tuesday, October 30, 2018 at 1:00pm.

The FY 2018/19 Assessment Package is scheduled for presentation to the Appropriative and Non-Agricultural Pools on Thursday, November 8, 2018 and to the Agricultural Pool on Tuesday, November 13, 2018. The FY 2018/19 Assessment Package will be presented to the Advisory Committee and Board on Thursday, November 15, 2018.

If the FY 2018/19 Assessment Package is approved by the Advisory Committee and adopted by the Board on Thursday, November 15, 2018, the Assessment invoices will be issued by Watermaster no later than Friday, November 16, 2018 with payment due 30-days after invoice date. Payments will be due to Watermaster on Monday, December 17, 2018. As past practice, payment can be made to Watermaster by either a wire transfer or check. Per the judgment, late fees could be assessed for any payment not received as of 5:00pm on Monday, December 17, 2018.

August 2018:

The FY 2018/19 Assessment Package (Draft) is scheduled for presentation at Workshop #1 on Tuesday, October 23, 2018 at 1:00pm. If needed, the FY 2018/19 Assessment Package (Draft) is also scheduled for presentation at Workshop #2 on Tuesday, October 30, 2018 at 1:00pm.

The FY 2018/19 Assessment Package is scheduled for presentation to the Pools on Thursday, November 8, 2018 and to the Advisory Committee and Board on Thursday, November 15, 2018.

If the FY 2018/19 Assessment Package is approved by the Advisory Committee and adopted by the Board on Thursday, November 15, 2018, the Assessment invoices will be issued by Watermaster no later than Friday, November 16, 2018 with payment due 30-days after invoice date. Payments will be due to Watermaster on Monday, December 17, 2018. As past practice, payment can be made to Watermaster by either a wire transfer or check. Per the judgment, late fees could be assessed for any payment not received as of 5:00pm on Monday, December 17, 2018.

To date, all assessment invoice payments have been received. No Assessment activity for the month to report.

ATTACHMENTS

1. Financial Report - B5

THIS PAGE

HAS

INTENTIONALLY

BEEN LEFT

BLANK

FOR PAGINATION

1/12th (8.33%) of the Total Budget

12/12th (100.00%) of the Total Budget

100% of the Total Budget

1	1/12th (8.33%) of the Total Budget			Year-To-Date as of June30, 2019				100% of the Total Budget				
		For The Month							Fiscal Year End as of June 30, 2019			
	Actual	Budget	\$ Over(Under)	% of Budget	Actual	Budget	\$ Over(Under)	% of Budget	Actual	Budget	\$ Over(Under)	% of Budget
Income									1			
4010 · Local Agency Subsidies	0.00	0.00	0.00	0.0%	167,712.36	167,712.00	0.36	100.0%	167,712.36	167,712.00	0.36	100.0%
4110 · Admin Asmnts-Approp Pool	0.00	5,000.00	-5,000.00	0.0%	8,298,614.95	8,306,750.00	-8,135.05	99.9%	8,298,614.95	8,306,750.00	-8,135.05	99.9%
4120 · Admin Asmnts-Non-Agri Pool	0.00	0.00	0.00	0.0%	392,157.18	388,795.00	3,362.18	100.87%	392,157.18	388,795.00	3,362.18	100.87%
4700 · Non Operating Revenues	64,172.00	15,991.00	48,181.00	401.3%	227,972.35	63,968.00	164,004.35	356.39%	227,972.35	63,968.00	164,004.35	356.39%
4900 · Miscellaneous Income	0.00	0.00	0.00	0.0%	121.01	0.00	121.01	100.0%	121.01	0.00	121.01	100.0%
Total Income	64,172.00	20,991.00	43,181.00	305.71%	9,086,577.85	8,927,225.00	159,352.85	101.79%	9,086,577.85	8,927,225.00	159,352.85	101.79%
Gross Profit	64,172.00	20,991.00	43,181.00	305.71%	9,086,577.85	8,927,225.00	159,352.85	101.79%	9,086,577.85	8,927,225.00	159,352.85	101.79%
<u>Expense</u>				1								
6010 · Admin. Salary/Benefit Costs	129,454.46	74,842.00	54,612.46	172.97%	1,179,437.46	1,054,695.00	124,742.46	111.83%	1,179,437.46	1,054,695.00	124,742.46	111.83%
6020 · Office Building Expense	9,537.58	9,633.00	-95.42	99.01%	108,981.77	112,399.00	-3,417.23	96.96%	108,981.77	112,399.00	-3,417.23	96.96%
6030 · Office Supplies & Equip.	1,255.64	1,750.00	-494.36	71.75%	28,372.15	32,500.00	-4,127.85	87.3%	28,372.15	32,500.00	-4,127.85	87.3%
6040 · Postage & Printing Costs	3,161.62	3,838.00	-676.38	82.38%	39,953.23	47,142.00	-7,188.77	84.75%	39,953.23	47,142.00	-7,188.77	84.75%
6050 · Information Services	16,768.33	11,628.00	5,140.33	144.21%	163,882.37	168,656.00	-4,773.63	97.17%	163,882.37	168,656.00	-4,773.63	97.17%
6060 · Contract Services	190.76	0.00	190.76	100.0%	40,360.83	45,125.00	-4,764.17	89.44%	40,360.83	45,125.00	-4,764.17	89.44%
6070 · Watermaster Legal Services	40,025.22	330,001.00	-289,975.78	12.13%	472,665.89	473,015.00	-349.11	99.93%	472,665.89	473,015.00	-349.11	99.93%
6080 · Insurance	1,427.89	9,500.00	-8,072.11	15.03%	37,910.56	38,315.00	-404.44	98.94%	37,910.56	38,315.00	-404.44	98.94%
6110 · Dues and Subscriptions	36.07	150.00	-113.93	24.05%	31,238.01	34,590.00	-3,351.99	90.31%	31,238.01	34,590.00	-3,351.99	90.31%
6140 · WM Admin Expenses	272.33	350.00	-77.67	77.81%	2,520.65	3,350.00	-829.35	75.24%	2,520.65	3,350.00	-829.35	75.24%
O6150 · Field Supplies	283.21	88.00	195.21	321.83%	1,545.44	1,550.00	-4.56	99.71%	1,545.44	1,550.00	-4.56	99.71%
6170 · Travel & Transportation	1,782.71	1,700.00	82.71	104.87%	19,339.50	24,170.00	-4,830.50	80.01%	19,339.50	24,170.00	-4,830.50	80.01%
6190 · Training, Conferences, Seminars	10,180.84	2,565.00	7,615.84	396.91%	37,621.40	37,857.00	-235,60	99.38%	37,621.40	37,857.00	-235.60	99.38%
6200 · Advisory Comm - WM Board	2,678.09	-1,536.00	4,214.09	-174.36%	37,597.70	42,039.00	-4,441.30	89.44%	37,597.70	42,039.00	-4,441.30	89.44%
6300 · Watermaster Board Expenses	16,528.54	1,629.00	14,899.54	1,014.64%	160,014.69	167,480.00	-7,465.31	95.54%	160,014.69	167,480.00	-7,465.31	95.54%
8300 · Appr PI-WM & Pool Admin	7,686.04	6,678.00	1,008.04	115.1%	135,479.64	135,552.00	-72.36	99.95%	135,479.64	135,552.00	-72.36	99.95%
8400 · Agri Pool-WM & Pool Admin	4,422.55	-4,827.00	9,249.55	-91.62%	40,984.35	52,054.00	-11,069.65	78.73%	40,984.35	52,054.00	-11,069.65	78.73%
8467 · Ag Legal & Technical Services	18,669.00	141,283.00	-122,614.00	13.21%	328,223.23	329,200.00	-976.77	99.7%	328,223.23	329,200.00	-976.77	99.7%
8470 · Ag Meeting Attend -Special	1,075.00	-5,850.00	6,925.00	-18.38%	14,425.00	14,500.00	-75.00	99.48%	14,425.00	14,500.00	-75.00	99.48%
8471 · Ag Pool Expense	0.00	-53,000.00	53,000.00	0.0%	14,018.00	14,500.00	-482.00	96.68%	14,018.00	14,500.00	-482.00	96.68%
8485 · Ag Pool - Misc. Exp Ag Fund	0.00	100.00	-100.00	0.0%	0.00	400.00	-400.00	0.0%	0.00	400.00	-400.00	0.0%
8500 · Non-Ag PI-WM & Pool Admin	10,410.69	12,137.00	-1,726.31	85.78%	142,770.70	144,837.00	-2,066.30	98.57%	142,770.70	144,837.00	-2,066.30	98.57%
9400 · Depreciation Expense	15,823.92	0.00	15,823.92	100.0%	15,823.92	0.00	15,823.92	100.0%	15,823.92	0.00	15,823.92	100.0%
9500 · Allocated G&A Expenditures	-21,482.44	-34,935.00	13,452.56	61.49%	-229,088.35	-419,223.00	190,134.65	54.65%	-229,088.35	-419,223.00	190,134.65	54.65%
6900 · Optimum Basin Mgmt Plan	161,020.79	-57,068.00	218,088.79	-282.16%	1,854,150.05	1,917,735.00	-63,584.95	96.68%	1,854,150.05	1,917,735.00	-63,584.95	96.68%
9501 · G&A Expenses Allocated-OBMP	4,837.84	10,044.00	-5,206.16	48.17%	48,023.60	120,532.00	-72,508.40	39.84%	48,023.60	120,532.00	-72,508.40	39.84%
7101 · Production Monitoring	3,827.61	4,995.00	-1,167.39	76.63%	57,017.97	64,875.00	-7,857.03	87.89%	57,017.97	64,875.00	-7,857.03	87.89%
7102 · In-line Meter Installation	0.00	31,556.00	-31,556.00	0.0%	0.00	380,107.00	-380,107.00	0.0%	0.00	380,107.00	-380,107.00	0.0%
7103 - Grdwtr Quality Monitoring	25,606.37	21,833.00	3,773.37	117.28%	246,620.18	324,329.00	-77,708.82	76.04%	246,620.18	324,329.00	-77,708.82	76.04%
7104 · Gdwtr Level Monitoring	42,022.77	27,389.00	14,633.77	153.43%	321,825.03	333,553.00	-11,727.97	96.48%	321,825.03	333,553.00	-11,727.97	96.48%
7105 · Sur Wtr Qual Monitoring	0.00	0.00	0.00	0.0%	0.00	0.00	0.00	0.0%	0.00	0.00	0.00	0.0%
7106 · Wtr Level Sensors Installation	0.00	0.00	0.00	0.0%	0.00	0.00	0.00	0.0%	0.00	0.00	0.00	0.0%
7107 · Ground Level Monitoring	6,704.40	-26,459.00	33,163.40	-25.34%	273,424.97	378,094.25	-104,669.28	72.32%	273,424.97	378,094.25	-104,669.28	72.32%
and a second and morning	0,704.40	-20,408.00	55, 105.40	-20.0470	213,424.51	570,094.25	-104,003.20	12.02/0	210,424.37	070,034.20	10-1,000.20	. 2.02 /0

CHINO BASIN WATERMASTER Budget vs. Actual Current Month, Year-To-Date and Fiscal Year-End

1/12th (8.33%) of the Total Budget

12/12th (100.00%) of the Total Budget

100% of the Total Budget

Ī		For The Month of June 2019			Year-To-Date as of June30, 2019				Fiscal Year End as of June 30, 2019			
	Actual	Budget	\$ Over(Under)	% of Budget	Actual	Budget	\$ Over(Under)	% of Budget	Actual	Budget	\$ Over(Under)	% of Budget
7108 · Hydraulic Control Monitoring	3,695.70	7,992.00	-4,296.30	46.24%	80,766.69	120,704.00	-39,937.31	66.91%	80,766.69	120,704.00	-39,937.31	66.91%
7109 · Recharge & Well Monitoring Prog	0.00	2,104.00	-2,104.00	0.0%	7,183.70	25,248.00	-18,064.30	28.45%	7,183.70	25,248.00	-18,064.30	28.45%
7200 · PE2- Comp Recharge Pgm	8,336.21	-32,699.00	41,035.21	-25.49%	992,933.05	1,289,437.00	-296,503.95	77.01%	992,933.05	1,289,437.00	-296,503.95	77.01%
7300 · PE3&5-Water Supply/Desalte	193.52	1,640.00	-1,446.48	11.8%	1,667.92	20,934.00	-19,266.08	7.97%	1,667.92	20,934.00	-19,266.08	7.97%
7400 · PE4- Mgmt Plan	15,018.45	8,475.00	6,543.45	177.21%	1,862,001.69	1,862,746.00	-744.31	99.96%	1,862,001.69	1,862,746.00	-744.31	99.96%
7500 · PE6&7-CoopEfforts/SaltMgmt	4,755.96	13,914.00	-9,158.04	34.18%	100,612.66	186,603.00	-85,990.34	53.92%	100,612.66	186,603.00	-85,990.34	53.92%
7600 · PE8&9-StorageMgmt/Conj Use	1,548.12	3,003.00	-1,454.88	51.55%	102,468.89	127,048.00	-24,579.11	80.65%	102,468.89	127,048.00	-24,579.11	80.65%
7690 · Recharge Improvement Debt Pymt	-47,922.47	0.00	-47,922.47	100.0%	1,950,180.12	3,649,525.82	-1,699,345.70	53.44%	1,950,180.12	3,649,525.82	-1,699,345.70	53.44%
7700 · Inactive Well Protection Prgm	0.00	42.00	-42.00	0.0%	0.00	500.00	-500.00	0.0%	0.00	500.00	-500.00	0.0%
9502 · G&A Expenses Allocated-Projects	16,644.60	24,891.00	-8,246.40	66.87%	181,064.75	298,691.00	-117,626.25	60.62%	181,064.75	298,691.00	-117,626.25	60.62%
Total Expense	516,477.92	549,376.00	-32,898.08	94.01%	10,904,019.41	13,655,365.07	-2,751,345.66	79.85%	10,904,019.41	13,655,365.07	-2,751,345.66	79.85%
Net Ordinary Income	-452,305.92	-528,385.00	76,079.08	85.6%	-1,817,441.56	-4,728,140.07	2,910,698.51	38.44%	-1,817,441.56	-4,728,140.07	2,910,698.51	38.44%
												ŀ
Other Income												1
4210 · Approp Pool-Replenishment	0.00	0.00	0.00	0.0%	788,271.21	0.00	788,271.21	100.0%	788,271.21	0.00	788,271.21	100.0%
4220 · Non-Ag Pool-Replenishment	0.00	0.00	0.00	0.0%	7,968.12	0.00	7,968.12	100.0%	7,968.12	0.00	7,968.12	100.0%
4225 · Interest Income	3,827.26	0.00	3,827.26	100.0%	10,776.26	0.00	10,776.26	100.0%	10,776.26	0.00	10,776.26	100.0%
4226 · LAIF Fair Market Value	36,645.27	0.00	36,645.27	100.0%	36,645.27	0.00	36,645.27	100.0%	36,645.27	0.00	36,645.27	100.0%
- d⁴600 - Groundwater Sales	0.00	0.00	0.00	0.0%	131,000.00	0.00	131,000.00	100.0%	131,000.00	0.00	131,000.00	100.0%
715 · Gain on Sale of Assets	0.00	0.00	0.00	0.0%	0.00	0.00	0.00	0.0%	0.00	0.00	0.00	0.0%
Total Other Income	40,472.53	0.00	40,472.53	100.0%	974,660.86	0.00	974,660.86	100.0%	. 974,660.86	0.00	974,660.86	100.0%
Other Expense												1
5010 · Groundwater Replenishment	0.00	0.00	0.00	0.0%	488,109.70	0.00	488,109.70	100.0%	488,109.70	0.00	488,109.70	100.0%
5100 · Other Water Purchases	0.00	0.00	0.00	0.0%	131,000.00	0.00	131,000.00	100.0%	131,000.00	0.00	131,000.00	100.0%
9200 · Interest Expense	0.00	0.00	0.00	0.0%	0.00	0.00	0.00	0.0%	0.00	0.00	0.00	0.0%
9251 · Other Post Employment Benefits	0.00	0.00	0.00	0.0%	0.00	0.00	0.00	0.0%	0.00	0.00	0.00	0.0%
9996 · Refund-Excess Reserves-Approp.	0.00	0.00	0.00	0.0%	0.00	0.00	0.00	0.0%	0.00	0.00	0.00	0.0%
9997 · Refund-Excess Reserves-NonAg	0.00	0.00	0.00	0.0%	0.00	0.00	0.00	0.0%	0.00	0.00	0.00	0.0%
9998 · Refund-Recharge Debt-Approp.	0.00	0.00	0.00	0.0%	57,732.00	0.00	57,732.00	100.0%	57,732.00	0.00	57,732.00	100.0%
9999 · To/(From) Reserves	0.00	0.00	0.00	0.0%	0.00	0.00	0.00	0.0%	0.00	0.00	0.00	0.0%
Total Other Expense	0.00	0.00	0.00	0.0%	676,841.70	0.00	676,841.70	100.0%	676,841.70	0.00	676,841.70	100.0%
Net Other Income	40,472.53	0.00	40,472.53	100.0%	297,819.16	0.00	297,819.16	100.0%	297,819.16	0.00	297,819.16	100.0%
Net Income	-411,833.39	-528,385.00	116,551.61	77.94%	-1,519,622.40	-4,728,140.07	3,208,517.67	32.14%	-1,519,622.40	-4,728,140.07	3,208,517.67	32.14%

Note: Please see the staff report (Financial Report-B5) for additional detailed information on the account categories.



CHINO BASIN WATERMASTER

PETER KAVOUNAS, P.E. General Manager

STAFF REPORT

DATE:

September 19, 2019

TO:

Advisory Committee

SUBJECT:

Cash Disbursement Report - Financial Report B1 (July 31, 2019)

(Consent Calendar Item I.B.6.)

SUMMARY

Issue: Record of Cash Disbursements for the month of July 2019.

Recommendation: Receive and file Cash Disbursements for July 2019 as presented.

<u>Financial Impact</u>: Funds disbursed were included in the FY 2019/20 "Amended" Watermaster Budget.

Future Consideration

Advisory Committee - September 19, 2019: Receive and File

Watermaster Board - September 26, 2019: Receive and File (Normal Course of Business)

ACTIONS:

Appropriative Pool – September 12, 2019: Received and filed Non-Agricultural Pool – September 12, 2019: Moved unanimously to receive and file, without approval Agricultural Pool – September 12, 2019: Received and filed Advisory Committee – September 19, 2019: Watermaster Board – September 26, 2019:

Watermaster's function is to administer and enforce provisions of the Judgment and subsequent orders of the Court, and to develop and implement an Optimum Basin Management Program

BACKGROUND

A monthly cash disbursement report is provided to keep all members apprised of Watermaster expenditures.

DISCUSSION

Total cash disbursements during the month of July 2019 were \$1,660,303.72.

The most significant expenditures during the month were to Inland Empire Utilities Agency in the amounts of \$633,440.00 and \$31,147.31 (check number 21573 dated July 9, 2019 and check number 21599 dated July 19, 2019); Wildermuth Environmental, Inc. in the amounts of \$280,423.08 and \$226,956.24 (check number 21564 dated July 8, 2019 and check number 21592 dated July 12, 2019); Bureau of Reclamation in the amount of \$40,000.00 (check number 21594 dated July 16, 2019); and Brownstein Hyatt Farber Schreck in the amounts of \$60,805.69 and \$72,742.27 (check number 21562 dated July 8, 2019 and check number 21610 dated July 31, 2019).

ATTACHMENTS

1. Financial Report - B1

	Туре	Date	Num	Name	Memo	Account	Paid Amount
	General Journal	07/03/2019	07/03/2019	Payroll and Taxes for 06/16/19-06/29/19	Payroll and Taxes for 06/16/19-06/29/19 Direct Deposits for 06/16/19-06/29/19	1012 · Bank of America Gen'l Ckg	29,100.66
					Payroll Taxes for 06/16/19-06/29/19	1012 · Bank of America Gen'l Ckg	9,207.36
				ICMA-RC	457(f) EE Deductions for 06/16/19-06/29/19	1012 · Bank of America Gen'l Ckg	5,166.72
				ICMA-RC	401(a) EE Deductions for 06/16/19-06/29/19	1012 · Bank of America Gen'l Ckg	1,481.89
TOTAL	-						44,956.63
	Bill Pmt -Check	07/05/2019	ACH 070519	PUBLIC EMPLOYEES' RETIREMENT SYSTEM	Payor #3493	1012 ⋅ Bank of America Gen'l Ckg	
	General Journal	06/29/2019	06/29/2019	PUBLIC EMPLOYEES' RETIREMENT SYSTEM	CalPERS Retirement for 06/16/19-06/29/19	2000 · Accounts Payable	7,444.83
TOTAL	-						7,444.83
	Bill Pmt -Check	07/05/2019	ACH 070519	CALPERS	1394905143	1012 · Bank of America Gen'l Ckg	
	Bill	06/14/2019	1394905143		Medical Insurance Premium - July 2019	60182.1 · Medical Insurance	8,287.63
TOTAL	-						8,287.63
	General Journal	07/05/2019	07/05/2019	ADP, LLC	ADP Tax Service for 06/30/19-538033165	1012 · Bank of America Gen'l Ckg	
					ADP Tax Service for 06/30/19-538033165	1012 · Bank of America Gen'l Ckg	101.05
TOTAL	-						101.05
P 6:							
ω	Bill Pmt -Check	07/08/2019	21562	BROWNSTEIN HYATT FARBER SCHRECK		1012 · Bank of America Gen'l Ckg	4 400 05
	Bill	05/31/2019	763894		WQ Colloquium	6078 · BHFS Legal - Miscellaneous	4,126.95
					Angelica BK	6078 · BHFS Legal - Miscellaneous	790.65
					763894	6078 · BHFS Legal - Miscellaneous	18,262.80 39.14
					Mileage/Parking Expense	6078 · BHFS Legal - Miscellaneous 6078 · BHFS Legal - Miscellaneous	39.14
					Mileage/Parking Expense Mileage/Parking Expense	8375 · BHFS Legal - Appropriative Pool	19.57
					Mileage/Parking Expense	8575 · BHFS Legal - Non-Ag Pool	19.57
					Mileage/Parking Expense	8475 · BHFS Legal - Agricultural Pool	39.14
					Mileage/Parking Expense	6078 · BHFS Legal - Miscellaneous	47.79
					Mileage/Parking Expense	6275 · BHFS Legal - Advisory Committee	39.14
	Bill	05/31/2019	763895		GM Evaluation	6073 · BHFS Legal - Personnel Matters	7,528.95
					457(f) Plan Regulations	6073 · BHFS Legal - Personnel Matters	2,038.05
					GM Contract Amendment	6073 · BHFS Legal - Personnel Matters	1,393.20
					Sexual Harassment Training	6073 · BHFS Legal - Personnel Matters	31.05
	Bill	05/31/2019	763897		763897	6907.33 · Desalter/Hydraulic Control	133.65
	Bill	05/31/2019	763899		763899	6275 · BHFS Legal - Advisory Committee	846.45
	Bill				763901	6375 · BHFS Legal - Board Meeting	3,223.80
					Delivery/Ground Transportation	6375 · BHFS Legal - Board Meeting	150.00
					Lodging - 05/09/19	6375 · BHFS Legal - Board Meeting	225.00
					Lodging - 05/16/19	6375 · BHFS Legal - Board Meeting	225.00
					· ·	•	

	Type	Date	Num	Name	Memo	Account	Paid Amount
					Lodging - 05/23/19	6375 · BHFS Legal - Board Meeting	225.00
	Bill	05/31/2019	763904		76904	8375 · BHFS Legal - Appropriative Pool	980.10
	Bill	05/31/2019	763906		763906	8475 · BHFS Legal - Agricultural Pool	1,737.45
	Bill	05/31/2019	763908		763908	8575 · BHFS Legal - Non-Ag Pool	980.10
	Bill	05/31/2019	763910		763910	6072 · BHFS Legal - Rules & Regs	2,910.15
	Bill	05/31/2019	763912		763912	6907.39 · Recharge Master Plan	685.35
	Bill	05/31/2019	763913		763913	6907.40 · Storage Agreements	757.35
	Bill	05/31/2019	763915		763915	6907.41 · Prado Basin Habitat Sustain	1,202.85
	Bill	05/31/2019	763917		763917	6907.46 · Upper SAR Integrated Model	469.80
	Bill	05/31/2019	763918		763918	6907.45 · OBMP Update	7,848.90
					Delivery/Ground Transportation	6907.45 · OBMP Update	150.00
	Bill	05/31/2019	763920		763920	6078.13 · Assessment Packages-Updates	1,381.05
	Bill	05/31/2019	763922		763922	6078.25 · Ely 3 Basin Investigation	2,169.45
	Bill	05/31/2019	763975		763975	6907.34 · Santa Ana River Water Rights	89.10
TOTA	_						60,805.69
	Bill Pmt -Check	07/08/2019	21563	WILDERMUTH ENVIRONMENTAL INC	219192	1012 · Bank of America Gen'l Ckg	
	Bill	06/27/2019	2019192	WILDERWOTH ENVIRONMENTAL INC	219192	6906.16 · CBEWP-100% IEUA Cost	23,154.36
TOTAL		00/2//2019	2019192		213132	OSOU. 10 · OBEVVF-100 // 1EOA COST	23,154.36
T <u>OT</u> AI	-						23, 134.30
4	Bill Pmt -Check	07/08/2019	21564	WILDERMUTH ENVIRONMENTAL INC		1012 ⋅ Bank of America Gen'l Ckg	
	Bill	05/31/2019	2019170		2019170	7510 · PE6&7-IEUA Salinity Mgmt. Plan	12,799.00
	Bill	05/31/2019	2019171		2019171	6906.31 · OBMP-Pool, Adv. Board Mtgs	5,374.61
	Bill	05/31/2019	2019172		2019172	6906.32 · OBMP-Other General Meetings	1,922.03
	Bill	05/31/2019	2019173		2019173	6906.71 · OBMP-Data RegCBWM Staff	36,289.45
	Bill	05/31/2019	2019174		2019174	6906.72 · OBMP-Data RegNon CBWM Staff	6,570.70
	Bill	05/31/2019	2019175		2019175	6906 · OBMP Engineering Services	986.80
	Bill	05/31/2019	2019176		2019176	6906.26 · 2019 OBMP Update	23,195.50
	Bill	05/31/2019	2019177		2019177	6906.73 · OBMP-2020 Safe Yield Recalc	33,037.20
	Bill	05/31/2019	2019178		2019178	6906.15 · Integrated Model Mtgs-IEUA Cost	1,265.00
	Bill	05/31/2019	2019179		2019179	6906.21 · State of the Basin Report	22,091.10
	Bill	05/31/2019	2019180		2019180	7103.3 · Grdwtr Qual-Engineering	6,883.20
	Bill	05/31/2019	2019181		2019181	7104.3 · Grdwtr Level-Engineering	5,201.60
	Bill	05/31/2019	2019182		2019182	7107.2 · Grd Level-Engineering	6,189.02
					Guida Surveying Inc.	7107.6 · Grd Level-Contract Svcs	11,103.11
	Bill	05/31/2019	2019183		2019183	7107.2 · Grd Level-Engineering	431.00
					2019183	7107.3 · Grd Level-SAR Imagery	56,000.00
	Bill	05/31/2019	2019184		2019184	7402 · PE4-Engineering	8,393.40
	Bill	05/31/2019	2019185		2019185	7402.10 · PE4 - Northwest MZ1 Area Proj.	16,180.29
	Bill	05/31/2019	2019186		2019186	7108.31 · Hydraulic Control - PBHSP	11,748.45

	Туре	Date	Num	Name	Memo	Account	Paid Amount
	Bill	05/31/2019	2019187		2019187	7109.3 · Recharge & Well - Engineering	1,328.90
	Bill	05/31/2019	2019188		2019188	7502 · PE6&7-Engineering	1,999.12
	Bill	05/31/2019	2019189		2019189	6906.16 · CBEWP-100% IEUA Cost	11,433.60
TOTAL	-						280,423.08
	Bill Pmt -Check	07/08/2019	21565	SANTA ANA WATERSHED PROJECT AUTH	ORI' 9387	1012 ⋅ Bank of America Gen'l Ckg	
	Bill	07/02/2019	9387		FY 2019-20 SA River Pathogen TMDL Tforce	8471 · Ag Pool Expense	21,686.00
TOTAL	-						21,686.00
	Bill Pmt -Check	07/09/2019	21566	APPLIED COMPUTER TECHNOLOGIES	3104	1012 ⋅ Bank of America Gen'l Ckg	
	Bill	06/27/2019	3104		Database Consulting Services - June 2019	6052.2 · Applied Computer Technol	3,779.20
TOTAL	.						3,779.20
	Bill Pmt -Check	07/09/2019	21567	BOWCOCK, ROBERT	Board Member Compensation	1012 · Bank of America Gen'l Ckg	
	Bill	06/27/2019	6/27 Board mtg		6/27/19 Board Meeting	6311 · Board Member Compensation	125.00
TOTAL	-						125.00
	Bill Pmt -Check	07/09/2019	21568	ELIE, STEVEN	Board Member Compensation	1012 ⋅ Bank of America Gen'l Ckg	
70	Bill	06/27/2019	5/23 Board Mtg		5/23/19 Board Meeting	6311 · Board Member Compensation	125.00
T OT AL	-						125.00
	Bill Pmt -Check	07/09/2019	21569	ESRI	93644365	1012 · Bank of America Gen'l Ckg	
	Bill	07/02/2019	93644365		ESRI maintenance 8/19/2019-8/18/2020	6054 · Computer Software	1,000.00
TOTAL	<u>_</u>						1,000.00
	Bill Pmt -Check	07/09/2019	21570	FEENSTRA, BOB	Ag Pool Member Compensation	1012 ⋅ Bank of America Gen'l Ckg	
	Bill	06/12/2019	6/12 Ag Pool Mtg		6/12/19 Ag Pool Meeting	8470 · Ag Meeting Attend -Special	125.00
	Bill	06/20/2019	6/20 Advisory Comm		6/20/19 Advisory Committee Meeting	8470 · Ag Meeting Attend -Special	125.00
	Bill	06/20/2019	6/20 Board Officers		6/20/19 Board Offiers Meeting	8470 · Ag Meeting Attend -Special	125.00
	Bill	06/27/2019	6/27 Board Mtg		6/27/19 Board Meeting	8470 · Ag Meeting Attend -Special	125.00
TOTAL	_						500.00
	Bill Pmt -Check	07/09/2019	21571	FILIPPI, GINO	Board Member Compensation	1012 ⋅ Bank of America Gen'l Ckg	
	Bill	06/12/2019	6/12 Ag Pool Mtg		6/12/19 Ag Pool meeting	6311 · Board Member Compensation	125.00
	Bill	06/27/2019	6/27 Board Mtg		6/27/19 Board meeting	6311 · Board Member Compensation	125.00
TOTAL	L						250.00
	Bill Pmt -Check	07/09/2019	21572	GRAINGER	9214979313	1012 · Bank of America Gen'l Ckg	
	Bill	06/25/2019	9214979313		Miscellanous supplies	7103.6 · Grdwtr Qual-Supplies	438.69
TOTAL	L						438.69
						•	

Туре	Date Num Name		Memo	Account	Paid Amount	
Bill Pmt -Check	07/09/2019	21573	INLAND EMPIRE UTILITIES AGENCY	90024463	1012 · Bank of America Gen'l Ckg	
Bill	07/09/2019	90024463		GW Recharge FY 2019/2020 Debt Service	7690.1 · Recharge Improvement Debt Pymts	633,440.00
AL.					-	633,440.00
Bill Pmt -Check	07/09/2019	21574	KUHN, BOB	Board Member Compensation	1012 · Bank of America Gen'l Ckg	
Bill	06/05/2019	6/05 Ad Hoc Comm		6/05/19 CBWM / IEUA Ad Hoc Committee mtg.	6311 · Board Member Compensation	125.00
Bill	06/13/2019	6/13 Appro Pool		6/13/19 Appropriative Pool meeting	6311 · Board Member Compensation	125.00
Bill	06/20/2019	6/20 Brd Officers		6/20/19 Board officers and Pool Chairs mtg.	6311 · Board Member Compensation	125.00
Bill	06/25/2019	6/25 Board Agenda		6/25/19 Board Agenda preview conf. call	6311 · Board Member Compensation	125.00
Bill	06/27/2019	6/27 Board mtg		6/27/19 Board Meeting	6311 · Board Member Compensation	125.00
AL				·	•	625.00
Bill Pmt -Check	07/09/2019	21575	PIERSON, JEFFREY	Ag Pool and Board Member Compensation	1012 · Bank of America Gen'l Ckg	
Bill	06/12/2019	6/12 Admin Mtg		6/12/19 Administrative meeting w/GM	6311 · Board Member Compensation	125.00
Bill	06/12/2019	6/12 Ag Pool mtg		6/12 Ag Pool meeting	8470 · Ag Meeting Attend -Special	125.00
Bill	06/20/2019	6/20 Brd Pool Chair		6/20/19 Board and Pool Chairs meeting	6311 · Board Member Compensation	125.00
Bill	06/20/2019	6/20 Advisory Comm		6/20/19 Advisory Committee meeting	8470 Ag Meeting Attend -Special	125.00
Bill	06/20/2019	6/20 Storage Wkshp		6/20/19 Storage Management Workshop	8470 · Ag Meeting Attend -Special	125.00
Bill	06/27/2019	6/27 Joint IEUA CBWM		6/27/19 Joint IEUA / CBWM Board meeting	6311 · Board Member Compensation	125.00
AL					•	750.00
Bill Pmt -Check	07/09/2019	21576	PURCHASE POWER	8000-9090-0016-8851	1012 · Bank of America Gen'l Ckg	
Bill	06/04/2019	8000909000168851		Postage refill 6/04/19	6042 · Postage - General	500.00
AL					•	500.00
Bill Pmt -Check	07/09/2019	21577	R&D PEST SERVICES	0245109	1012 · Bank of America Gen'l Ckg	
Bill	07/02/2019	0245109		Treat office and annex for pest control	6024 · Building Repair & Maintenance	100.00
AL.					•	100.00
Bill Pmt -Check	07/09/2019	21578	READY REFRESH BY NESTLE	0023230253	1012 · Bank of America Gen'l Ckg	
Bill	06/27/2019	0023230253		Office Water Bottle - June 2019	6031.7 · Other Office Supplies	60.05
AL					•	60.05
Bill Pmt -Check	07/09/2019	21579	RR FRANCHISING, INC.	73584	1012 · Bank of America Gen'l Ckg	
Bill	07/01/2019	73584		Monthly service July 2019	6024 · Building Repair & Maintenance	740.00
AL					•	740.00
General Journal	07/12/2019	07/12/2019	ADP, LLC	ADP Tax Service for 06/29/19-538438550	1012 · Bank of America Gen'l Ckg	
				ADP Tax Service for 06/29/19-538438550	1012 · Bank of America Gen'l Ckg	155.50

	Type	Date	Num	Name	Memo	Account	Paid Amount
TOTAL		o 1911 - The sign of Parties, and Text of St. of Parties and a segment of Parties and Association of St. of Parties and Association of Parties and Par	and the state of t			Executation control and the plants of the second control and the sec	155.50
	Bill Pmt -Check	07/12/2019	21580	ACCENT COMPUTER SOLUTIONS, INC.	129135	1012 · Bank of America Gen'l Ckg	
	Bill	06/30/2019	129135		Office 365 Migration support	6055 · Computer Hardware	1,312.50
TOTAL							1,312.50
	Bill Pmt -Check	07/12/2019	21581	ACWA JOINT POWERS INSURANCE AUTHOR	NT 0619084	1012 · Bank of America Gen'l Ckg	
	Bill	07/09/2019	0619084		Prepayment - August 2019	1409 · Prepaid Life, BAD&D & LTD	228.15
					July 2019	60191 · Life & Disab.Ins Benefits	228.15
TOTAL					•		456.30
	Bill Pmt -Check	07/42/2040	21582	BANK OF AMERICA	XXXX-XXXX-XXXX-9341	1012 · Bank of America Gen'l Ckg	
	Bill	07/12/2019 06/30/2019	XXXX-XXXX-XXXX-9341		Uniforms for staff	6154 · Uniforms	270.57
	DIII	00/30/2019	//////////////////////////////////////		Map for joint iEUA/CBWM Board meeting	6031.7 · Other Office Supplies	4.79
					Flight-JJ-CalPERS Education Forum 10/30/19	6191 · Conferences - General	239.75
					Earlybird check in for above flight	6191 · Conferences - General	19.11
					Earlybird check in for above flight	6191 · Conferences - General	19.11
					Supplies for CFO laptop	6055 · Computer Hardware	39.42
Р6					Case for MIFI jetpack	6055 · Computer Hardware	9.77
7					Miscellaneous office supplies	6031.7 · Other Office Supplies	15.43
					Recover Key Software	6054 · Computer Software	29.47
					Keyboard/mouse	6055 · Computer Hardware	44.25
					Miscellaneous office supplies	6031.7 · Other Office Supplies	20.47
					Miscellaneous office supplies	6031.7 · Other Office Supplies	131.92
					Miscellaneos office supplies	6031.7 · Other Office Supplies	12.30
					Miscellaous office supplies	6031.7 · Other Office Supplies	237.26
					ETF, JJ, AN meeting w/SAWPA	6909.1 · OBMP Meetings	72.93
					JN-Management/Supervisor Training Program	6193.2 · Conference - Registration Fee	476.71
					PK meeting w/V. Jew, J. Bosler	8312 · Meeting Expenses	28.13
					Artwwork placards for office pictures	6031.7 · Other Office Supplies	49.67
					Miscellaneous office supplies	6031.7 · Other Office Supplies	18.13
					Miscellaneous office supplies	6031.7 · Other Office Supplies	13.17
					Miscellaneous office supplies	6031.7 · Other Office Supplies	26.02
					Miscellaneous office supplies	6031.7 · Other Office Supplies	32.16
					Order was \$54.68, charged \$52.11	6031.7 · Other Office Supplies	2.57
					PK meeting w/IEUA GM	8312 · Meeting Expenses	50.20
					Lunch for 6/20/19 Board and Pool Chairs mtg.	6312 · Meeting Expenses	106.46
					PK meeting w/J. Schatz	8312 · Meeting Expenses	57.43
					Lunch for 6/20/19 Board and Pool Chairs mtg.	6312 · Meeting Expenses	85.60

	Туре	Date	Num	Name	Memo	Account	Paid Amount
					PK meeting w/Ag Pool members, legal counsel	8412 · Meeting Expenses	132.54
					Ops Staff meeting 7/03/19	6141.3 · Admin Meetings	93.59
					PK meeting w/V. Jew, J. Bosler	8312 · Meeting Expenses	44.59
TOTAL	L						2,383.52
	Bill Pmt -Check	07/12/2019	21583	CORELOGIC INFORMATION SOLUTIONS	81972114	1012 ⋅ Bank of America Gen'l Ckg	
	Bill	06/30/2019	81972114		81972114	7103.7 · Grdwtr Qual-Computer Svc	62.50
					81972114	7101.4 · Prod Monitor-Computer	62.50
TOTAL	L						125.00
	Bill Pmt -Check	07/12/2019	21584	DE BOOM, NATHAN	Ag Pool Member Compensation	1012 · Bank of America Gen'l Ckg	
	Bill	06/12/2019	6/12 Ag Pool Mtg		6/12/19 Ag Pool Meeting	8411 · Ag Pool Member Compensation	25.00
	•				6/12/19 Ag Pool Meeting	8470 · Ag Meeting Attend -Special	100.00
TOTAL	L						125.00
	Bill Pmt -Check	07/12/2019	21585	EGOSCUE LAW GROUP, INC.	12367	1012 · Bank of America Gen'l Ckg	
	Bill	06/30/2019	12367		Ag Pool Legal Services - June 2019	8467 · Ag Legal & Technical Services	18,669.00
TOTAL	L						18,669.00
Р6	Bill Pmt -Check	07/12/2019	21586	FIRST LEGAL NETWORK LLC	40029381	1012 · Bank of America Gen'l Ckg	
œ	Bill	06/30/2019	40029381		Court filings on 6/06/19 nd 6/17/19	6061.5 · Court Filing Services	190.76
TOTAL	L						190.76
	Bill Pmt -Check	07/12/2019	21587	PITNEY BOWES GLOBAL FINANCIAL SERV	ICE 3103257166	1012 ⋅ Bank of America Gen'l Ckg	
	Bill	07/09/2019	3103257166		Postage meter lease	6044 · Postage Meter Lease	427.17
TOTAL	L				•		427.17
	Bill Pmt -Check	07/12/2019	21588	PREMIERE GLOBAL SERVICES	28007085	1012 ⋅ Bank of America Gen'l Ckg	
	Bill	06/30/2019	28007085		Non-Ag Pool meeting call on 6/13	8512 · Meeting Expense	12.74
					WM coordination call on 6/17	6909.1 · OBMP Meetings	10.05
					WM coordination call on 6/17	6909.1 · OBMP Meetings	8.97
					Board agenda preview call on 6/2	6312 · Meeting Expenses	10.45
					Fee - General	6022 · Telephone	39.00
					Fee - Confidential	6022 · Telephone	39.00
					WM coordination call on 6/03	6909.1 · OBMP Meetings	14.70
					SMP call on 6/07	6909.1 · OBMP Meetings	8.11
					SOB Report review call on 6/07	6909.1 · OBMP Meetings	9.72
					Pool meetings check call on 6/12	8312 · Meeting Expenses	6.09
					Pool meetings check call on 6/12	8412 · Meeting Expenses	6.08
					Pool meetings check call on 6/12	8512 · Meeting Expense	6.08

	Туре	Date	Num	Name	Memo	Account	Paid Amount
					Coordination of Joint IEUA/CBWM Board mtg.	6312 · Meeting Expenses	26.05
					RFI call on 6/21	6909.1 · OBMP Meetings	6.24
					WM coordination call on 6/24	6909.1 · OBMP Meetings	21.66
					Rules and Regs call on 6/25	6909.1 · OBMP Meetings	7.91
					Board meeting check call on 6/26	6312 · Meeting Expenses	6.23
					Call shortfalls	6022 · Telephone	78.00
					Service fee	6022 Telephone	21.91
TOTAL	-					-	338.99
	Bill Pmt -Check	07/12/2019	21589	SANTA ANA WATERSHED PROJECT AUTHOR	RI 9399	1012 · Bank of America Gen'l Ckg	
	Bill	07/09/2019	9399		FY 2019-20 Basin Monitoring Task Force	6903 · OBMP SAWPA Group	15,032.00
TOTAL	-				•	•	15,032.00
	Bill Pmt -Check	07/12/2019	21590	STATE COMPENSATION INSURANCE FUND	1970970-19	1012 · Bank of America Gen'l Ckg	
	Bill	07/01/2019	1970970-19	STATE COMPENSATION INSURANCE FORD	Deposit addition for 2019/2020	60183 · Worker's Comp Insurance	155.77
TOTAL		0770172010	1010010-10		20103R addition for 2013/2020	55 Too Worker 5 Comp insurance	155.77
10174	-						130.77
	Bill Pmt -Check	07/12/2019	21591	UNION 76	7076-2245-3035-5049	1012 · Bank of America Gen'l Ckg	
P	Bill	06/30/2019	7076224530355049		Fuel - June 2019	6175 · Vehicle Fuel	248.39
T OT AL	_						248.39
	Bill Pmt -Check	07/12/2019	21592	WILDERMUTH ENVIRONMENTAL INC		1012 · Bank of America Gen'l Ckg	
	Bill	06/30/2019	2019198		2019198	7510 · PE6&7-IEUA Salinity Mgmt. Plan	12,066.36
	Bill	06/30/2019	2019199		2019199	6906.31 · OBMP-Pool, Adv. Board Mtgs	9,320.96
	Bill	06/30/2019	2019200		2019200	6906.32 · OBMP-Other General Meetings	4,049.10
	Bill	06/30/2019	2019201		2019201	6906.74 · OBMP-Mat'l Phy. Injury Requests	3,805.00
	Bill	06/30/2019	2019202		2019202	6906.71 · OBMP-Data ReqCBWM Staff	14,305.50
	Bill	06/30/2019	2019203		2019203	6906.72 · OBMP-Data ReqNon CBWM Staff	5,534.65
	Bill	06/30/2019	2019204		2019204	6906 · OBMP Engineering Services	1,234.90
	Bill	06/30/2019	2019205		2019205	6906.26 · 2019 OBMP Update	33,537.75
	Bill	06/30/2019	2019206		2019206	6906.73 · OBMP-2020 Safe Yield Recalc	53,632.10
	Bill	06/30/2019	2019207		2019207	6906.21 · State of the Basin Report	5,782.40
	Bill	06/30/2019	2019208		2019208	7103.3 · Grdwtr Qual-Engineering	24,625.19
	Bill	06/30/2019	2019209		2019209	7104.3 · Grdwtr Level-Engineering	30,211.94
	Bill	06/30/2019	2019210		2019210	7107.2 · Grd Level-Engineering	2,486.40
	Bill	06/30/2019	2019211		2019211	7107.2 · Grd Level-Engineering	4,218.00
	Bill	06/30/2019	2019212		2019212	7402 · PE4-Engineering	5,271.00
	Bill	06/30/2019	2019213		2019213	7402.10 · PE4 - Northwest MZ1 Area Proj.	9,070.15
	Bill	06/30/2019	2019214		2019214	7108.31 · Hydraulic Control - PBHSP	5,291.40
	Bill	06/30/2019	2019215		2019215	7202.2 · Engineering Svc	2,513.44

	Туре	Date	Num	Name	Memo	Account	Paid Amount
TOTAL							226,956.24
	Bill Pmt -Check	07/12/2019	21593	YUKON DISPOSAL SERVICE	21136525395	1012 ⋅ Bank of America Gen'l Ckg	
	Bill	07/01/2019	2113652595	TORON DIOPOGAL GERVICE	Disposal Service - July 2019	6024 · Building Repair & Maintenance	117.14
TOTAL		0170172010	2110002000		Disposal Golvido Valy 2010	5024 Building Repair a Maintenance	117.14
	General Journal	07/13/2019	07/13/2019	Payroll and Taxes for 06/30/19-07/13/19	Payroll and Taxes for 06/30/19-07/13/19	1012 · Bank of America Gen'l Ckg	
					Direct Deposits for 06/30/19-07/13/19	1012 · Bank of America Gen'l Ckg	30,120.23
					Payroll Taxes for 06/30/19-07/13/19	1012 · Bank of America Gen'l Ckg	9,673.51
				ICMA-RC	457(f) EE Deductions for 06/30/19-07/13/19	1012 · Bank of America Gen'l Ckg	5,175.10
				ICMA-RC	401(a) EE Deductions for 06/30/19-07/13/19	1012 · Bank of America Gen'l Ckg	1,527.80
TOTAL							46,496.64
	Check	07/15/2019	07/15/2019	Service Charge	Service Charge	1012 ⋅ Bank of America Gen'l Ckg	
					Service Charge	6039.1 · Banking Service Charges	600.21
TOTAL					,	ů ů	600.21
	Bill Pmt -Check	07/16/2019	21594	BUREAU OF RECLAMATION		1012 · Bank of America Gen'l Ckg	
70	Bill	07/10/2019			Vegetation monitoring of Prado Basin	7108.6 · Hydraulic Control-Outside Pro	40,000.00
TOTAL							40,000.00
_							
	Bill Pmt -Check	07/18/2019	ACH 071819	PUBLIC EMPLOYEES' RETIREMENT SYSTEM	•	1012 · Bank of America Gen'i Ckg	
	Bill	06/25/2019	15705499		1959 Survivor Billing-Plan 3299	60180 · Employers PERS Expense	282.00
	Bill	06/25/2019	15/05021		1959 Survivor Billing-Plan 27239	60180 · Employers PERS Expense	258.50
TOTAL							540.50
	Bill Pmt -Check	07/18/2019	ACH 071819	PUBLIC EMPLOYEES' RETIREMENT SYSTEM	Payor #3493	1012 ⋅ Bank of America Gen'l Ckg	
	General Journal	07/13/2019	07/13/2019	PUBLIC EMPLOYEES' RETIREMENT SYSTEM	CalPERS Retirement for 06/30/19-07/13/19	2000 · Accounts Payable	8,024.39
TOTAL							8,024.39
	Bill Pmt -Check	07/19/2019	21595	DE HAAN, HENRY	Ag Pool Member Compensation	1012 · Bank of America Gen'l Ckg	
	Bill	06/12/2019	6/12 Ag Pool Mtg	DE HAVIE, HEIRKI	6/12/19 Ag Pool Meeting	8411 · Ag Pool Member Compensation	25.00
		00/12/2010	or in right oor intig		6/12/19 Ag Pool Meeting	8470 · Ag Meeting Attend -Special	100.00
TOTAL							125.00
	Bill Pmt -Check	07/19/2019	21596	EUROFINS EATON ANALYTICAL	L0457816	1012 · Bank of America Gen'l Ckg	
	Bill	06/21/2019	L0457816		L0457816	7108.41 · Hydraulic Control - PBHSP	1,050.00
TOTAL							1,050.00

	Туре	Date	Num	Name Name	Memo	Account	Paid Amount
	Bill Pmt -Check	07/19/2019	21597	FRONTIER COMMUNICATIONS	909-484-3890-050914-5	1012 · Bank of America Gen'l Ckg	
	Bill	07/10/2019	90948438900509145		Office fax	6022 · Telephone	152.04
TOTAI	L						152.04
	Bill Pmt -Check	07/19/2019	21598	GEYE, BRIAN	Board Member Compensation	1012 ⋅ Bank of America Gen'l Ckg	
	Bill	06/20/2019	6/20 Storage Wkshp		6/20/19 Storage Workshop	6311 · Board Member Compensation	125.00
TOTAL	L						125.00
	Bill Pmt -Check	07/19/2019	21599	INLAND EMPIRE UTILITIES AGENCY	1800004423	1012 · Bank of America Gen'l Ckg	
	Bill	07/11/2019	1800004423		RTS Charge for FY 2019/20	5018 · RTS Charges - IEUA	31,147.31
TOTAI	L						31,147.31
	Bill Pmt -Check	07/19/2019	21600	INLAND VALLEY DAILY BULLETIN	900421820	1012 · Bank of America Gen'l Ckg	
	Bill	06/30/2019	900421820		Subscription cancelled 7/16/19 balance due	6112 · Subscriptions/Publications	36.07
TOTAL	L						36.07
	Bill Pmt -Check	07/19/2019	21601	LEGAL SHIELD	111802	1012 · Bank of America Gen'l Ckg	
	Bill	07/16/2019	111802		Employee deductions - July 2019	60194 · Other Employee Insurance	51.80
Т О ТАІ	L						51.80
_	Bill Pmt -Check	07/19/2019	21602	LOEB & LOEB LLP	1836111	1012 · Bank of America Gen'l Ckg	
	Bill	06/30/2019	1836111		Non-Ag Pool Legal Services - June 2019	8567 · Non-Ag Legal Service	7,369.65
TOTAI	L						7,369.65
	Bill Pmt -Check	07/19/2019	21603	STAPLES BUSINESS ADVANTAGE	805934600	1012 · Bank of America Gen'l Ckg	
	Bill	07/06/2019	8054934600		Miscellaneous office supplies	6031.7 · Other Office Supplies	137.45
TOTAI	L						137.45
	Bill Pmt -Check	07/19/2019	21604	STATE COMPENSATION INSURANCE FUND	1970970-19	1012 · Bank of America Gen'l Ckg	
	Bill	07/01/2019	1970970-19		Premium 6/26/19-7/26/19	60183 · Worker's Comp Insurance	532.75
TOTA	L						532.75
	Bill Pmt -Check	07/19/2019	21605	VERIZON WIRELESS	9833423712	1012 · Bank of America Gen'l Ckg	
	Bill	06/30/2019	9833423712		Acct #470810953-00001	6022 · Telephone	862.45
TOTA	L						862.45
	Bill Pmt -Check	07/23/2019	ACH 072319	PUBLIC EMPLOYEES' RETIREMENT SYSTEM	Payor #3493	1012 · Bank of America Gen'l Ckg	
	Bill	07/01/2019	15709140		Lump Sum Prepayment - Plan 27239	60180 · Employers PERS Expense	2,494.00
TOTA	L						2,494.00

	Туре	Date	Num	Name	Memo	Account	Paid Amount
	Bill Pmt -Check	07/24/2019	ACH 072419	PUBLIC EMPLOYEES' RETIREMENT SYSTEM	Payor #3493	1012 · Bank of America Gen'l Ckg	
	Bill	07/01/2019	15709132		Unfunded Accrued Liability - Plan 3299	60180 · Employers PERS Expense	6,655.12
TOTAL							6,655.12
	Bill Pmt -Check	07/24/2019	21606	ACCENT COMPUTER SOLUTIONS, INC.	129434	1012 · Bank of America Gen'l Ckg	
	Bill	08/01/2019	129434		Monthly service - August 2019	6052.4 · IT Managed Services	4,116.00
					Overwatch - August 2019	6052.5 · IT Data Backup/Storage	699.00
					Omni Cloud - August 2019	6052.5 · IT Data Backup/Storage	117.00
					Office 365 subscriptions - August 2019	6052.4 · IT Managed Services	158.25
					Image Office Storage (per GB, per month)	6052.5 · IT Data Backup/Storage	896.75
TOTAL	-						5,987.00
	Bill Pmt -Check	07/24/2019	21607	CUCAMONGA VALLEY WATER DISTRICT	office Lease	1012 · Bank of America Gen'l Ckg	
	Bill	07/18/2019			Office lease due August 1, 2019	1422 · Prepaid Rent	6,866.54
TOTAL	-						6,866.54
	Bill Pmt -Check	07/24/2019	21608	GREAT AMERICA LEASING CORP.	25176611	1012 ⋅ Bank of America Gen'l Ckg	
	Bill	07/18/2019	25176611		Invoice for July 2019	6043.1 · Ricoh Lease Fee	2,661.62
T OJ AL	-						2,661.62
2	Bill Pmt -Check	07/24/2019	21609	STAULA, MARY L	Retiree Medical	1012 ⋅ Bank of America Gen'l Ckg	
	Bill	07/18/2019			Retiree Medical	60182.4 · Retiree Medical	25.87
TOTAL	-						25.87
	General Journal	07/26/2019	19/07/21	ADP, LLC	ADP Tax Service	1012 · Bank of America Gen'l Ckg	
					ADP Tax Service - Payroll Ending 07/13/19	1012 · Bank of America Gen'l Ckg	545.50
TOTAL	-						545.50
	General Journal	07/27/2019	07/27/2019	ICMA-RC	Payroll and Taxes for 07/14/19-07/27/19	1012 ⋅ Bank of America Gen'l Ckg	
					Direct Deposits for 07/14/19-07/27/19	1012 · Bank of America Gen'l Ckg	29,983.46
					Payroll Taxes for 07/14/19-07/27/19	1012 · Bank of America Gen'l Ckg	9,609.71
				ICMA-RC	457(f) EE Deductions for 07/14/19-07/27/19	1012 · Bank of America Gen'l Ckg	5,175.10
				ICMA-RC	401(a) EE Deductions for 07/14/19-07/27/19	1012 · Bank of America Gen'l Ckg	1,527.80
TOTAL	-						46,296.07
	Bill Pmt -Check	07/27/2019	ACH 080119	PUBLIC EMPLOYEES' RETIREMENT SYSTEM	Payor #3493	1012 · Bank of America Gen'l Ckg	
	General Journal	07/27/2019	07/27/2019	PUBLIC EMPLOYEES' RETIREMENT SYSTEM	CalPERS Retirement for 07/14/19-07/27/19	2000 · Accounts Payable	8,024.39
TOTAL	-						8,024.39
	Bill Pmt -Check	07/27/2019	ACH 080619	CALPERS	1394905143	1012 · Bank of America Gen'l Ckg	

	Туре	Date	Num	Name	Memo	Account	Paid Amount
	Bill	07/15/2019	1394905143		Medical Insurance Premiums - August 2019	60182.1 · Medical Insurance	8,291.02
TOTA	L						8,291.02
	Bill Pmt -Check	07/31/2019	21610	BROWNSTEIN HYATT FARBER SCHRECK		1012 · Bank of America Gen'l Ckg	
	Bill	06/30/2019	767350		Angelica BK	6078 · BHFS Legal - Miscellaneous	1,155.60
					NRG BK	6078 · BHFS Legal - Miscellaneous	89.10
					767350	6078 · BHFS Legal - Miscellaneous	14,343.75
					Mileage/Parking Expense	8375 · BHFS Legal - Appropriative Pool	19.45
					Mileage/Parking Expense	8575 · BHFS Legal - Non-Ag Pool	19.45
					Mileage/Parking Expense	8475 · BHFS Legal - Agricultural Pool	38.90
	Bill	06/30/2019	767351		GM Contract Amendment	6073 BHFS Legal - Personnel Matters	10,168.65
					403(b) Plan Regulations	6073 · BHFS Legal - Personnel Matters	994.50
					457(f) Plan Regulations	6073 · BHFS Legal - Personnel Matters	344.25
					Alternative Workweek	6073 · BHFS Legal - Personnel Matters	712.80
	Bill	06/30/2019	767352		767352	6907.34 · Santa Ana River Water Rights	1,543.05
	Bill	06/30/2019	767353		767353	6907.33 · Desalter/Hydraulic Control	178.20
	Bill	06/30/2019	767354		767354	6275 · BHFS Legal - Advisory Committee	579.15
					Mileage/Parking Expense	6275 · BHFS Legal - Advisory Committee	38.90
70	Bill	06/30/2019	767355		767355	6375 · BHFS Legal - Board Meeting	6,500.25
73					Delivery/Ground Transportation	6375 · BHFS Legal - Board Meeting	225.00
ω					Lodging - 05/27/19	6375 · BHFS Legal - Board Meeting	150.00
					Mileage/Parking Expense	6375 · BHFS Legal - Board Meeting	38.90
	Bill	06/30/2019	767356		767356	8375 · BHFS Legal - Appropriative Pool	1,336.50
	Bill	06/30/2019	767357		767357	8475 · BHFS Legal - Agricultural Pool	1,737.45
	Bill	06/30/2019	767358		767358	8575 · BHFS Legal - Non-Ag Pool	1,336.50
	Bill	06/30/2019	767359		767359	6071 · BHFS Legal - Court Coordination	935.55
					Filing Fee	6071 · BHFS Legal - Court Coordination	94.00
	Bill	06/30/2019	767360		767360	6072 · BHFS Legal - Rules & Regs	6,504.30
					Mileage/Parking Expense	6072 · BHFS Legal - Rules & Regs	38.90
	Bill	06/30/2019	767361		767361	6077 · BHFS Legal - Party Status Maint	133.65
	Bill	06/30/2019	767362		767362	6907.40 · Storage Agreements	712.80
	Bill	06/30/2019	767363		767363	6907.41 · Prado Basin Habitat Sustain	356.40
	Bill	06/30/2019	767364		767364	6907.46 · Upper SAR Integrated Model	89.10
	Bill	06/30/2019	767365		767365	6907.45 · OBMP Update	17,689.05
					Mileage/Parking Expense	6907.45 · OBMP Update	38.90
	Bill	06/30/2019	767366		767366	6907.47 · 2020 Safe Yield Reset	89.10
	Bill	06/30/2019	767367		767367	6078.13 · Assessment Packages-Updates	2,004.75
	Bill	06/30/2019	767368		767368	6078.25 · Ely 3 Basin Investigation	2,425.95
					Mileage/Parking Expense	6078.25 · Ely 3 Basin Investigation	79.47
TOTA	L						72,742.27

	Туре	Date	Num	Name	Memo	Account	Paid Amount
	Bill Pmt -Check	07/31/2019	21611	CENTURYLINK	82611257	1012 · Bank of America Gen'l Ckg	
	Bill	07/17/2019	82611257		7/17/19-8/16/19 - July 2019	6053 · Internet Expense	1,070.71
TOTA	L						1,070.71
	Bill Pmt -Check	07/31/2019	21612	CITY OF POMONA	Board Member Compensation	1012 ⋅ Bank of America Gen'l Ckg	
	Bill	06/05/2019	6/05 GLMonitoring		Poulsen-6/05/19 GLMC meeting	6311 · Board Member Compensation	125.00
	Bill	06/25/2019	6/26 DYY Mtg		Poulsen-6/25/19 Dry Year Yield meeting	6311 · Board Member Compensation	125.00
	Bill	06/27/2019	6/27 Board Mtg		Poulsen-6/27/19 Board meeting	6311 · Board Member Compensation	125.00
TOTA	L						375.00
	Bill Pmt -Check	07/31/2019	21613	EMPOWER LAB	1123	1012 ⋅ Bank of America Gen'l Ckg	
	Bill	06/26/2019	1123		6/26/19 mtg w/PK	6193 · Employee Training	500.00
TOTA	L						500.00
	Bill Pmt -Check	07/31/2019	21614	IN-SITU, INC.	00128101	1012 ⋅ Bank of America Gen'l Ckg	
	Bill	07/16/2019	00128101		00128101	7103.6 · Grdwtr Qual-Supplies	172.47
TOTA	L						172.47
Р7	Bill Pmt -Check	07/31/2019	21615	PETTY CASH	2800-281	1012 · Bank of America Gen'l Ckg	
4	Bill	07/24/2019	2800-2813		Miscellaneous office supplies	6031.7 · Other Office Supplies	175.98
					Water level supplies	7104.6 · Grdwtr Level-Supplies	15.67
					Supplies for training session w/Dave Ceppos	6193 · Employee Training	17.09
					Supplies for admin mtgs	6141.3 · Admin Meetings	114.93
					Parking for lunch after Moscoe Ross Tour	6141.1 · Meeting Supplies	2.98
					Water quality supplies	7103.6 · Grdwtr Qual-Supplies	41.21
TOTA	L						367.86
	Bill Pmt -Check	07/31/2019	21616	RR FRANCHISING, INC.	74544	1012 · Bank of America Gen'i Ckg	
	Bill	07/24/2019	74544		Carpet cleaning 7/06/19	6024 · Building Repair & Maintenance	600.00
TOTA	L						600.00
	Bill Pmt -Check	07/31/2019	21617	STANDARD INSURANCE CO.	Policy # 00-649299-0009	1012 · Bank of America Gen'l Ckg	
	Bill	07/22/2019	006492990009		Policy # 00-649299-0009	60191 · Life & Disab.lns Benefits	883.93
TOTA	L						883.93
	Bill Pmt -Check	07/31/2019	21618	STAPLES BUSINESS ADVANTAGE	8055013340	1012 · Bank of America Gen'l Ckg	
	Bill	07/03/2019	8055013340		Miscellaneous office supplies	6031.7 · Other Office Supplies	24.23
TOTA	.L					•	24.23

	Type	Date	Num	Name	Memo	Account	Paid Amount
	Bill Pmt -Check	07/31/2019	21619	STATE COMPENSATION INSURANCE FUND	1970970-18	1012 · Bank of America Gen'l Ckg	
	Bill	06/30/2019	1970970-18		Final Premium Statement - 2018	60183 · Worker's Comp Insurance	404.10
TOTA	L						404.10
	Bill Pmt -Check	07/31/2019	21620	UNITED HEALTHCARE	05553328793	1012 · Bank of America Gen'l Ckg	
	Bill	07/22/2019	052553328793		Dental Insurance Premium - August 2019	60182.2 · Dental & Vision Ins	744.12
TOTA	L						744.12
	Bill Pmt -Check	07/31/2019	21621	VERIZON WIRELESS	9834000744	1012 ⋅ Bank of America Gen'l Ckg	
	Bill	07/22/2019	9834000744	7_1,1	Acct #642073270-00001	7103.7 · Grdwtr Qual-Computer Svc	100.04
TOTA							100.04
	Bill Pmt -Check	07/31/2019	21622	WESTERN MUNICIPAL WATER DISTRICT	Board Member Compensation	1012 ⋅ Bank of America Gen'l Ckg	
	Bill	06/27/2019	6/27 Board Mtg		6/27/19 Board Meeting attendance-Galleano	6311 · Board Member Compensation	125.00
TOTA	L		······································		•	·	125.00
	General Journal	07/31/2019	07/31/2019	Wage Works FSA Direct Debits - July 2019	Wage Works FSA Direct Debits - July 2019	1012 ⋅ Bank of America Gen'l Ckg	
		0.70 1.20 10	0170172010	riage from a continuon besite basis	Wage Works FSA Direct Debits - July 2019	1012 · Bank of America Gen'l Ckg	516.93
					Wage Works FSA Direct Debits - July 2019	1012 · Bank of America Gen'l Ckg	516.93
P75					Wage Works FSA Direct Debits - July 2019	1012 · Bank of America Gen'l Ckg	76.25
TOTA	L						1,110.11
						Total Disbursements:	1,660,303.72

THIS PAGE

HAS

INTENTIONALLY

BEEN LEFT

BLANK

FOR PAGINATION



CHINO BASIN WATERMASTER

9641 San Bernardino Road, Rancho Cucamonga, Ca 91730 Tel: 909.484.3888 Fax: 909.484.3890 www.cbwm.org

PETER KAVOUNAS, P.E. General Manager

STAFF REPORT

DATE:

September 19, 2019

TO:

Advisory Committee

SUBJECT:

VISA Check Detail Report - Financial Report B2 (July 31, 2019)

(Consent Calendar Item I.B.7.)

SUMMARY

Issue: Record of VISA credit card payment disbursed for the month of July 2019.

Recommendation: Receive and file VISA Check Detail Report for July 2019 as presented.

Financial Impact: Funds disbursed were included in the FY 2019/20 "Amended" Watermaster

Budget.

<u>Future Consideration</u>

Advisory Committee – September 19, 2019: Receive and File Watermaster Board – September 26, 2019: Receive and File (Normal Course of Business)

ACTIONS:

Appropriative Pool – September 12, 2019: Received and filed
Non-Agricultural Pool – September 12, 2019: Moved unanimously to receive and file, without approval
Agricultural Pool – September 12, 2019: Received and filed
Advisory Committee – September 19, 2019:
Watermaster Board – September 26, 2019:

Watermaster's function is to administer and enforce provisions of the Judgment and subsequent orders of the Court, and to develop and implement an Optimum Basin Management Program

BACKGROUND

A monthly VISA Check Detail report is provided to keep all members apprised of Watermaster expenditures charged against the General Manager and Chief Financial Officer's Bank of America VISA card.

DISCUSSION

The total cash disbursements during the month of July 2019 was \$2,383.52. The payment was processed in the amount of \$2,383.52 (by check number 21582 dated July 12, 2019). The monthly charges for July 2019 of \$2,383.52 were for routine and customary expenditures and properly documented with receipts.

ATTACHMENTS

1. Financial Report - B2

CHINO BASIN WATERMASTER VISA Check Detail Report July 2019

Type	Num	Date	Name	Memo	Account	Paid Amount	
Bill Pmt -Check	07/12/2019	21582	BANK OF AMERICA	XXXX-XXXX-XXXX-9341	1012 · Bank of America Gen'l Ckg		
Bill	06/30/2019	XXXX-XXXX-XXX	X-9341	Uniforms for staff	6154 · Uniforms	270.57	
				Map for joint iEUA/CBWM Board meeting	6031.7 · Other Office Supplies	4.79	
				Flight-JJ-CalPERS Education Forum 10/30/19	6191 · Conferences - General	239.75	
				Earlybird check in for above flight	6191 · Conferences - General	19.11	
				Earlybird check in for above flight	6191 · Conferences - General	19.11	
				Supplies for CFO laptop	6055 · Computer Hardware	39.42	
				Case for MIFI jetpack	6055 · Computer Hardware	9.77	
				Miscellaneous office supplies	6031.7 · Other Office Supplies	15.43	
				Recover Key Software	6054 · Computer Software	29.47	
				Keyboard/mouse	6055 · Computer Hardware	44.25	
				Miscellaneous office supplies	6031.7 · Other Office Supplies	20.47	
				Miscellaneous office supplies	6031.7 · Other Office Supplies	131.92	
				Miscellaneos office supplies	6031.7 · Other Office Supplies	12.30	
				Miscellaous office supplies	6031.7 · Other Office Supplies	237.26	
				ETF, JJ, AN meeting w/SAWPA	6909.1 · OBMP Meetings	72.93	
				JN-Management/Supervisor Training Program	6193.2 · Conference - Registration Fee	476.71	
				PK meeting w/V. Jew, J. Bosler	8312 · Meeting Expenses	28.13	
				Artwwork placards for office pictures	6031.7 · Other Office Supplies	49.67	
				Miscellaneous office supplies	6031.7 · Other Office Supplies	18.13	
				Miscellaneous office supplies	6031.7 · Other Office Supplies	13.17	
				Miscellaneous office supplies	6031.7 · Other Office Supplies	26.02	
				Miscellaneous office supplies	6031.7 · Other Office Supplies	32.16	
				Order was \$54.68, charged \$52.11	6031.7 · Other Office Supplies	2.57	
				PK meeting w/IEUA GM	8312 · Meeting Expenses	50.20	
				Lunch for 6/20/19 Board and Pool Chairs mtg.	6312 · Meeting Expenses	106.46	
				PK meeting w/J. Schatz	8312 · Meeting Expenses	57.43	
				Lunch for 6/20/19 Board and Pool Chairs mtg.	6312 · Meeting Expenses	85.60	
				PK meeting w/Ag Pool members, legal counsel	8412 · Meeting Expenses	132.54	
				Ops Staff meeting 7/03/19	6141.3 · Admin Meetings	93.59	
				PK meeting w/V. Jew, J. Bosler	8312 · Meeting Expenses	44.59	
-					Total Disbursements:	2,383.52	

THIS PAGE

HAS

INTENTIONALLY

BEEN LEFT

BLANK

FOR PAGINATION



CHINO BASIN WATERMASTER

9641 San Bernardino Road, Rancho Cucamonga, Ca 91730 Tel: 909.484.3888 Fax: 909.484.3890 www.cbwm.org

PETER KAVOUNAS, P.E. General Manager

STAFF REPORT

DATE:

September 19, 2019

TO:

Advisory Committee

SUBJECT:

Combining Schedule of Revenue, Expenses and Changes in Net Assets for the Period July

1, 2019 through July 31, 2019 - Financial Report B3 (July 31, 2019)

(Consent Calendar Item I.B.8.)

SUMMARY

<u>Issue</u>: Record of Revenue, Expenses and Changes in Net Assets for the Period July 1, 2019 through July 31, 2019.

<u>Recommendation</u>: Receive and file Combining Schedule of Revenue, Expenses and Changes in Net Assets for the Period July 1, 2019 through July 31, 2019 as presented.

<u>Financial Impact</u>: Funds disbursed were included in the FY 2019/20 "Amended" Watermaster Budget.

Future Consideration

Advisory Committee - September 19, 2019: Receive and File

Watermaster Board - September 26, 2019: Receive and File (Normal Course of Business)

ACTIONS:

Appropriative Pool – September 12, 2019: Received and filed

Non-Agricultural Pool – September 12, 2019: Moved unanimously to receive and file, without approval

Agricultural Pool – September 12, 2019: Received and filed

Advisory Committee – September 19, 2019:

Watermaster Board – September 26, 2019:

BACKGROUND

A Combining Schedule of Revenue, Expenses and Changes in Net Assets for the period July 1, 2019 through July 31, 2019 is provided to keep all members apprised of the FY 2019/20 cumulative Watermaster revenues, expenditures and changes in net assets for the period listed.

DISCUSSION

The Combining Schedule of Revenue, Expenses and Changes in Net Assets has been created from various financial reports and statements created from Intuit QuickBooks Enterprise Solutions 18.0, the Watermaster accounting system. The Combining Schedule provided balances to the supporting documentation in the Watermaster accounting system as presented.

ATTACHMENTS:

1. Financial Report - B3

CHINO BASIN WATERMASTER COMBINING SCHEDULE OF REVENUE, EXPENSES AND CHANGES IN NET ASSETS FOR THE PERIOD JULY 1, 2019 THROUGH JULY 31, 2019

		OPTIMUM	POOL ADMINISTRA				j	GASB 75		AMENDED
	WATERMASTER	BASIN	APPROPRIATIVE	AG	NON-AG	GROUNDWATER	LAIF	BEG. NET	GRAND	BUDGET
	ADMINISTRATION I	MANAGEMENT	POOL	POOL	POOL	REPLENISHMENT	VALUE ADJ.	POSITION	TOTALS	2019-2020
Administrative Revenues:										
Administrative Assessments			-		-				-	8,365,297
Interest Revenue			-	-	-				-	75,124
Mutual Agency Project Revenue	171,905								171,905	171,906
Miscellaneous Income	12								12	0
Total Revenues	171,917	-	-	-	-	_	-	-	171,917	8,612,327
Administrative & Project Expenditures:										
Watermaster Administration	171,291								171,291	1,589,738
Watermaster Board-Advisory Committee	14,304								14,304	234,147
Ag Pool Misc. Expense - Ag Fund	14,304								14,304	400
Pool Administration			11 7/1	E4 124	7 220				73,194	768,473
Optimum Basin Mgmt Administration		252,453	11,741	54,134	7,320					•
OBMP Project Costs		,							252,453	2,083,340
•		469,312							469,312	3,980,468
Debt Service		633,440							633,440	633,440
Basin Recharge Improvements	105 501	1 055 005			7.000				- 4.040.000	1,634,782
Total Administrative/OBMP Expenses	185,594	1,355,205	11,741	54,134	7,320	-	-	-	1,613,993	10,924,788
Net Administrative/OBMP Expenses	(13,677)	(1,355,205)								
Allocate Net Admin Expenses To Pools	13,677		9,607	3,558	512				-	
Allocate Net OBMP Expenses To Pools		721,765	507,011.12	187,742	27,011.37				-	
Allocate Debt Service to App Pool		633,440	633,440						-	
Allocate Basin Recharge to App Pool	_		-						-	
Agricultural Expense Transfer*	_		245,433	(245,433)					-	
Total Expenses		•	1,407,232	-	34,843	-	_	-	1,613,993	10,924,788
Net Administrative Income		•	(1,407,232)	-	(34,843)	-	-	-	(1,442,075)	(2,312,461)
Other Income/(Expense)			, , , , ,		, , ,			-		
Other income/(Expense)										0
Replenishment Water Assessments						-			-	0
Desalter Replenishment Obligation						_			-	0
Non-Ag Stored Water Purchases									-	0
Exhibit "G" Non-Ag Pool Water			-			(04.4.47)			(04 447)	0
RTS Charges from IEUA						(31,147)			(31,147)	0
Interest Revenue						-			-	0
MWD Water Purchases									-	-
Non-Ag Stored Water Purchases									-	0
Exhibit "G" Non-Ag Pool Water.			-						-	0
MWD Water Purchases						-			-	0
Groundwater Replenishment						-			-	0
LAIF - Fair Market Value Adjustment							-		-	0
Other Post-Employment Benefits (OPEB)			-		-			-	-	0
Refund-Excess Reserves			-		-				-	_
Refund-Recharge Debt			-						-	0
Funding To/(From) Reserves						(04 4 (7)			(24 4 47)	0
Net Other Income/(Expense)			-			(31,147)	-	-	(31,147)	U
Net Transfers To/(From) Reserves		(1,473,223)	(1,407,232)	_	(34,843)	(31,147)	_	_	(1,473,223)	(2,312,461)
		(1,473,223)	(1, 101,202)		(3-1,0-10)	(01,141)			(1,1.0,2.2)	<u> </u>
Net Assets, July 1, 2019		Ü	7,826,783	505,144	28,775	314,372	16,184	(443,445)	8,247,814	
Net Assets, End of Period		•	6,419,551	505,144	(6,067)	283,225	16,184	(443,445)	6,774,591	6,774,591
•		:				200,220	70,104	()		-,,,
17/18 Assessable Production			76,859.928	28,460.605	4,094.766				109,415.299	
17/18 Production Percentages			70.246%	26.012%	3.742%				100.000%	

^{*}Fund balance transfer as agreed to in the Peace Agreement.

N:\Administration\Meetings - Agendas & Minutes\2019\Staff Reports\09 - September\Advisory\\20190919-1 - B3 Combining Schedule_july 2019.xlsx\Jul\2019-Jul\2019

THIS PAGE

HAS

INTENTIONALLY

BEEN LEFT

BLANK

FOR PAGINATION



CHINO BASIN WATERMASTER

9641 San Bernardino Road, Rancho Cucamonga, Ca 91730 Tel: 909.484.3888 Fax: 909.484.3890 www.cbwm.org

PETER KAVOUNAS, P.E. General Manager

STAFF REPORT

DATE:

September 19, 2019

TO:

Advisory Committee

SUBJECT:

Treasurer's Report of Financial Affairs for the Period July 1, 2019 through July 31, 2019 -

Financial Report B4 (July 31, 2019)

(Consent Calendar Item I.B.9.)

SUMMARY

<u>Issue</u>: Record of increases or decreases in the cash position, assets and liabilities of Watermaster for the Period of July 1, 2019 through July 31, 2019.

<u>Recommendation</u>: Receive and file Treasurer's Report of Financial Affairs for the Period July 1, 2019 through July 31, 2019 as presented.

<u>Financial Impact</u>: Funds disbursed were included in the FY 2019/20 "Amended" Watermaster Budget.

Future Consideration

Advisory Committee - September 19, 2019: Receive and File

Watermaster Board - September 26, 2019: Receive and File (Normal Course of Business)

ACTIONS:

Appropriative Pool – September 12, 2019: Received and filed
Non-Agricultural Pool – September 12, 2019: Moved unanimously to receive and file, without approval
Agricultural Pool – September 12, 2019: Received and filed
Advisory Committee – September 19, 2019:
Watermaster Board – September 26, 2019:

BACKGROUND

A Treasurer's Report of Financial Affairs for the Period July 1, 2019 through July 31, 2019 is provided to keep all members apprised of the total cash in banks (Bank of America, LAIF, and CalTRUST); cash on deposit in trust with the County of San Bernardino as a result of the Cooperation and Reimbursement Agreement between Chino Basin Watermaster and County of San Bernardino dated May 25, 2017; and cash on hand at the Watermaster office (petty cash) at the end of the period stated. The Treasurer's Report details the change (increase or decrease) in the overall cash position of Watermaster, as well as the changes (increase or decrease) to the assets and liabilities section of the balance sheet. The report also provides a detailed listing of all deposits and/or withdrawals in the California State Treasurer's Local Agency Investment Fund (LAIF) and/or CalTRUST, the most current effective yield as of the last quarter, and the ending balance in LAIF as of the reporting date.

DISCUSSION

The Treasurer's Report of Financial Affairs has been created from various financial reports and statements created from Intuit QuickBooks Enterprise Solutions 18.0, the Watermaster accounting system. The Treasurer's Report provided, balances to the supporting documentation in the Watermaster accounting system, as well as the supporting bank statements.

ATTACHMENTS

1. Financial Report - B4

CHINO BASIN WATERMASTER TREASURER'S REPORT OF FINANCIAL AFFAIRS FOR THE PERIOD JULY 1, 2019 THROUGH JULY 31, 2019

	DEPOSITORIES: Cash on Hand - Petty Cash Bank of America Governmental Checking-Demand Deposits Zero Balance Account - Payroll Trust Account - County of San Bernardino Local Agency Investment Fund - Sacramento		\$ 389,033 -	\$	500 389,033 845 7,933,705
	TOTAL CASH IN BANKS AND ON HAND TOTAL CASH IN BANKS AND ON HAND	7/31/2019 6/30/2019		\$	8,324,082 9,855,995
	PERIOD INCREASE (DECREASE)			\$	(1,531,913)
CHANGE IN CASH POSITION DUE TO:					
Decrease/(Increase) in Assets:	: Accounts Receivable Assessments Receivable			\$	(76,984)
	Prepaid Expenses, Deposits & Other Current Assets				- 28,179
(Decrease)/Increase in Liabilities					15,518
·	Accrued Payroll, Payroll Taxes & Other Current Liabilities				(28,893)
	Long Term Liabilities				3,490
	Transfer to/(from) Reserves				(1,473,223)
	PERIOD INCREASE (DECREASE)	_		<u>_</u> \$_	(1,531,913)

	Petty Cash	G	ovt'l Checking Demand	 ro Balance Account Payroll	 ust Account County of n Bernardino	Local Agency vestment Funds	Totals
SUMMARY OF FINANCIAL TRANSACTIONS:				 			
Balances as of 6/30/2019	\$ 500	\$	383,936	\$ _	\$ 845	\$ 9,470,714	\$ 9,855,995
Deposits	_		1,665,400	_	-	67,991	1,733,391
Transfers	_		(127,412)	(78,904)	-	(1,605,000)	(1,811,316)
Withdrawals/Checks	_		(1,532,892)	 78,904	 		(1,453,988)
Balances as of 7/31/2019	\$ 500	\$	389,033	\$ -	\$ 845	\$ 7,933,705	\$ 8,324,082
PERIOD INCREASE OR (DECREASE)	\$ -	\$	5,096	\$ _	\$ _	\$ (1,537,009)	\$ (1,531,913)

P88

CHINO BASIN WATERMASTER TREASURER'S REPORT OF FINANCIAL AFFAIRS FOR THE PERIOD JULY 1, 2019 THROUGH JULY 31, 2019

INVESTMENT TRANSACTIONS

Effective					Da	ys to	Interest	Maturity
Date	Transaction	Depository	Activity	Redeemed	Ma	iturity	Rate(*)	Yield
7/9/2019	Withdrawal		(1,100,000)					
7/15/2019	Interest		67,991					
7/24/2019	Withdrawal		(505,000)					
TOTAL INVEST	MENT TRANSAC	CTIONS	\$ (1,537,009)	\$0	<u> </u>			

^{*} The earnings rate for L.A.I.F. is a daily variable rate; 2.57% was the effective yield rate at the Quarter ended June 30, 2019.

INVESTMENT STATUS July 31, 2019

	1	Principal	Number of	Interest	Maturity	
Financial Institution		Amount	Days	Rate	Date	
Local Agency Investment Fund	\$	7,933,705				
TOTAL INVESTMENTS	\$	7,933,705				

Funds on hand are sufficient to meet all foreseen and planned Administrative and project expenditures during the next six months.

All investment transactions have been executed in accordance with the criteria stated in Chino Basin Watermaster's Investment Policy.

Respectfully submitted,

Joseph S. Joswiak Chief Financial Officer

Chino Basin Watermaster

N:\Administration\Meetings - Agendas & Minutes\2019\Staff Reports\09 - September\Advisory\[20190919-1 - B4 Treasurers Report_July 2019.xlsx]July 2019



CHINO BASIN WATERMASTER

9641 San Bernardino Road, Rancho Cucamonga, Ca 91730 Tel: 909.484.3888 Fax: 909.484.3890 www.cbwm.org

PETER KAVOUNAS, P.E. General Manager

STAFF REPORT

DATE:

September 19, 2019

TO:

Advisory Committee

SUBJECT:

Budget vs. Actual Report for the Period July 1, 2019 through July 31, 2019 -

Financial Report B5 (July 31, 2019) (Consent Calendar Item I.B.10.)

SUMMARY

<u>Issue</u>: Record of revenues and expenses of Watermaster for the Period of July 1, 2019 through July 31, 2019.

Recommendation: Receive and file Budget vs. Actual Report for the Period July 1, 2019 through July 31, 2019 as presented.

<u>Financial Impact</u>: Funds disbursed were included in the FY 2019/20 "Amended" Watermaster Budget.

Future Consideration

Advisory Committee - September 19, 2019: Receive and File

Watermaster Board - September 26, 2019: Receive and File (Normal Course of Business)

ACTIONS:

Appropriative Pool – September 12, 2019: Received and filed

Non-Agricultural Pool – September 12, 2019: Moved unanimously to receive and file, without approval

Agricultural Pool – September 12, 2019: Received and filed

Advisory Committee – September 19, 2019:

Watermaster Board – September 26, 2019:

BACKGROUND

A Budget vs. Actual Report for the period July 1, 2019 through July 31, 2019 is provided to keep all members apprised of the total revenues and expenses for the current fiscal year. The expense section is categorized into four distinct sections. Those sections are: General and Administrative Expenses; Optimum Basin Management Program Expenses; Project Expenses; and Other Income/Expenses. The Budget vs. Actual report has been created from Intuit QuickBooks Enterprise Solutions 18.0, the Watermaster accounting system. The Budget vs. Actual report provided, balances to the supporting documentation in the Watermaster accounting system, as well as the supporting bank statements.

DISCUSSION

CURRENT MONTH - JULY 2019

Year-To-Date (YTD) for the one month ending July 31, 2019, all but one category was at or below the projected budget. The category over budget was: (1) Agricultural Pool Legal Services (8467's) over budget by \$3,175 or 12.7% as a result of legal activities performed by the Agricultural Pool's attorney during the month. For the vast majority of the expense categories within the Watermaster budget for FY 2019/20, the individual line-item budgets are divided into 12-monthly amounts and allocated accordingly. As the fiscal year progresses, the category listed above could level out over time and be within the budget levels.

Overall, the Watermaster (YTD) Actual Expenses were \$2,406,477 or 59.9% below the (YTD) Budgeted Expenses of \$4,020,470.

During the month of July 2019, the "Carry Over" funding was calculated. The Total "Carry Over" funding amount of \$2,312,460.70 has been posted to the general ledger accounts. The total amount of \$2,312,460.70 consisted of \$1,634,781.70 from Capital Improvement Projects, \$357,050.00 from OBMP Activities, \$313,129.00 from Engineering Services, and \$7,500.00 from Administration Services. More detailed information is provided regarding this issue under the "Carry Over" Funding section.

The Amended Budget for FY 2019/20 is \$10,924,787.70 which includes \$2,312,460.70 for the prior years "Carry Over" funding. The Original Approved budget for FY 2019/20 of \$8,612,327 was adopted by the Watermaster Board on May 23, 2019 (\$8,612,327 + \$2,312,460.70 = \$10,924,787.70).

There were no Pool, Advisory or Board meetings scheduled for the month of August 2019.

PREVIOUSLY REPORTED ACTIONS (Descending Order) None

SALARIES EXPENSE

CURRENT MONTH - JULY 2019

As of July 31, 2019, the total (YTD) Watermaster salary expenses were \$454 or 0.3% below the (YTD) budgeted amount of \$167,746. The overall staffing budget was developed with a staffing level of ten Full-Time Equivalents (FTE's), and staffing is currently at ten Full-Time Equivalents (FTE's).

Watermaster utilizes an in-house database time and attendance system to track and record staff's actual hours worked and records those hours to a specific project or activity. This time and attendance database of captured staff hours and activities is the basis for the bi-weekly payrolls which are processed using an external payroll processing service. Watermaster staff can record time to a large number of activities but the five most used categories are as follows (1) General Administrative activities; (2) Paid Leaves of vacation, sick or holiday; (3) Pools, Advisory or Board Meeting attendance; (4) OBMP activities; and (5) OBMP Implementation Program Elements 1 through 9 activities.

When the FY 2019/20 budget was developed, basic assumptions were used in allocating how staff's time would be spent and on which of the projects or activities. The staffing dollars were then allocated into those specific areas and budgeted on a 1/12 monthly budget. When actual staffing activities vary from the budgeted assumptions, a positive or negative variance can be created. Currently, the allocations are tracking within budget.

The table summarizes the Year-To-Date (YTD) Actual Watermaster salary costs compared to the Year-To-Date (YTD) Budget as of July 31, 2019. Please be advised that the "\$ Over Budget" and the "% of Budget" columns are a comparison of the (YTD) Actual to the (YTD) Budget, not the 12-month Annual Budget. The 12-month Annual Budget column is presented only to provide the data in a full and complete format. The following details are provided:

	Jul '19 - Jul '19	Jul '19 - Jul '19			FY 2019/20
	Actual	Budget	\$ Over Budget	% of Budget	Annual Budget
WM Salary Expense					
6011 · WM Staff Salaries	95,890.27	91,795.00	4,095.27	104.46%	1,084,836.00
6011.1 · WM Staff Salaries - Overtime	450.81	0.00	450.81	100.0%	0.00
6011.4 · 457(f) NQDC Plan	3,489.97	3,210.00	279.97	108.72%	38,528.00
6017· Temporary Services	0.00	1,750.00	-1,750.00	0.0%	21,000.00
6201 · Advisory Committee - WWI Staff Salaries	2,630.65	2,318.00	312.65	113.49%	27,400.00
6301 · Watermaster Board - WM Staff Salaries	3,641.03	3,703.00	-61.97	98.33%	43,759.00
8301 · Appropriative Pool - WM Staff Salaries	1,842.25	3,437.00	-1,594.75	53.6%	40,634.00
8401 · Agricultural Pool - WM Staff Salaries	1,553.39	2,917.00	-1,363.61	53.25%	34,488.00
8501 · Non-Agricultural Pool - WM Staff Salaries	1,280.35	2,000.00	-719.65	64.02%	23,626.00
6901 · OBMP - WM Staff Salaries	14,362.71	10,692.00	3,670.71	134.33%	126,360.00
7101.1 · Production Monitor - WM Staff Salaries	6,392.74	6,541.00	-148.26	97.73%	77,293.00
7102.1 · In-line Meter - WM Staff Salaries	0.00	1,436.00	-1,436.00	0.0%	16,978.00
7103.1 · Grdwater Quality - WM Staff Salaries	7,527.97	4,879.00	2,648.97	154.29%	57,654.00
7104.1 · Grdwater Level - WM Staff Salaries	3,959.16	4,986.00	-1,026.84	79.41%	58,918.00
7107.1 · GrdLevel Monitoring - WM Staff Salaries	711.20	514.00	197.20	138.37%	6,072.00
7108.1 · Hydraulic Control - WM Staff Salaries	0.00	347.00	-347.00	0.0%	4,104.00
7108.11 · Prado Basin - WM Staff Salaries	0.00	507.00	-507.00	0.0%	6,003.00
7201 · Comp Recharge - WM Staff Salaries	5,101.83	5,233.00	-131.17	97.49%	61,853.00
7301 · PE3&5 - WM Staff Salaries	0.00	1,456.00	-1,456.00	0.0%	17,214.00
7401 · PE4 - WM Staff Salaries	289.30	892.00	-602.70	32.43%	10,541.00
7501 · PE6&7 - WM Staff Salaries	0.00	479.00	-479.00	0.0%	5,671.00
7501.1 · PE 6&7 - WM Staff Salaries (Plume)	0.00	458.00	-458.00	0.0%	5,415.00
7601 · PE8&9 - WM Staff Salaries	1,899.29	1,930.00	-30.71	98.41%	22,818.00
Subtotal WM Staff Costs	151,022.92	151,480.00	-457.08	99.7%	1,791,165.00
60185 · Vacation	7,430.31	6,851.00	579.31	108.46%	82,204.00
60186 · Sick Leave	1,383.11	4,708.00	-3,324.89	29.38%	56,493.00
60187 · Holidays	7,455.27	4,707.00	2,748.27	158.39%	70,615.00
Subtotal WM Paid Leaves	16,268.69	16,266.00	2.69	100.02%	209,312.00
Total WM Salary Costs	167,291.61	167,746.00	-454.39	99.73%	2,000,477.00

PREVIOUSLY REPORTED ACTIONS (Descending Order) None

LEGAL SERVICES BROWNSTEIN HYATT FARBER SCHRECK EXPENSES

CURRENT MONTH - JULY 2019

The Watermaster Legal Services budget was developed jointly by the Watermaster staff and Brownstein Hyatt Farber Schreck staff with specific assumptions regarding the tasks and legal activities that would occur during FY 2019/20. The total legal services budget was developed by multiplying the number of

hours that would be required to complete the specific tasks by the hourly rate. The "Approved" budget was adopted for the original amount of \$958,953.

As of July 31, 2019, the total (YTD) Watermaster Legal Services expenses (consolidating the three categories of Watermaster Administrative Legal Services, Pool/Advisory/Board Meeting legal expenses, and OBMP legal expenses) were \$29,652 or 32.9% below the (YTD) budgeted amount of \$90,139.

WATERMASTER ADMINISTRATIVE LEGAL SERVICES:

Overall, the Watermaster Administrative Legal Services expense (6070's) as of July 31, 2019, was \$2,946 or 9.9% below the budgeted amount of \$29,668. The specific items within the Administrative Legal Services expenses (6070's) which were over budget were the Rules and Regulations (6072) which were over budget by \$684 or 75.7%; the Miscellaneous (6078) which were over budget by \$15,059 or 188.7%; and the Ely Basin Investigation (6078.25) which were over budget by \$12,087 or 100%. Please see Note 1 on the following page for a more detailed explanation of the miscellaneous types of expenses (6078).

The specific items within the Administrative Legal Services expenses (6070's) which were under budget were the expenses for Court Coordination expenses (6072) under budget by \$3,102 or 97.2%; Personnel Matters (6073) under budget by \$1,205 or 73.0%; Interagency Issues (6074) under budget by \$2,970 or 100.0%; Party Status Maintenance expenses (6077) under budget by \$1,562 or 100.0%; and Assessment Packages-Updates (6078.13) under budget by \$10,539 or 92.2%.

WATERMASTER POOLS, ADVISORY AND BOARD LEGAL SERVICES:

The Pools, Advisory Committee and the Board meeting legal expenses from BHFS are captured by month within the accounts (6275, 6375, 6375.1, 8375, 8475 and 8575). The legal service costs associated with the Board Workshop(s) are also included as part of this group. Overall, this category of legal expenses as of July 31, 2019 was \$8,169 or 49.7% below the budgeted amount of \$16,425. Normal Brownstein Hyatt Farber Schreck meeting attendance during any given month includes attendance at all three pool meetings, one Advisory Committee meeting and one Board meeting. The legal services budget was developed with the assumption of having eleven months of meetings, intentionally excluding the month of December 2019.

For the month of August 2019, no Watermaster meetings were held.

OBMP LEGAL SERVICES:

The OBMP legal expenses (accounts 6907.31 through 6907.90) were below the budget for the month. As of July 31, 2019, the category of OBMP legal expenses were \$18,536 or 42.1% below the budgeted amount of \$44,046. The majority of expenses within this OBMP category were under budget (YTD), however, the Santa Ana River Water Rights expenses (6907.34) were over budget by \$626 or 46.1%; the OBMP Update expenses (6907.45) were over budget by \$12,908 or 143.2%; and the Upper SAR Integrated Model expenses (6907.46) were over budget by \$89 or 100%.

The table listed below summarizes the Brownstein Hyatt Farber Schreck (BHFS) expenses as of July 31, 2019 compared to the Year-To-Date (YTD) budget. Please be advised that the "\$ Over Budget" and the "% of Budget" columns are a comparison of the (YTD) Actual to the (YTD) Budget, not the 12-month Annual Budget. The 12-month Annual Budget column is presented only to provide the data in a full and complete format. The following details are provided:

	Jul '19 - Jul '19	Jul '19 - Jul '19			FY 2019/20
	Actual	Budget	\$ Over Budget	% of Budget	Annual Budget
6070 · Watermaster Legal Services					No.
6071 · BHFS Legal - Court Coordination	89.10	3,191.00	-3,101.90	2.79%	38,300.00
6072 · BHFS Legal - Rules & Regulations	1,586,82	903,00	683.82	175.73%	10,825,00
6073 · BHFS Legal - Personnel Matters	445,50	1,650,00	-1,204.50	27.0%	9,900.00
6074 · BHFS Legal - Interagency Issues	0.00	2,970.00	-2,970.00	0.0%	35,640.00
6076 · BHFS Legal - Storage Issues	0.00	0.00	0,00	0.0%	0.00
6077 · BHFS Legal - Party Status Maintenance	0.00	1,562.00	-1,562.00	0.0%	18,750.00
6078 · BHFS Legal - Miscellaneous (Note 1)	23,020.65	7,962.00	15,058.65	289.13%	95,550.00
6078.13 · BHFS - Assessment Packages-Updates	891.00	11,430,00	-10,539.00	7.8%	57,150,00
6078.25 · BHFS - Ely#Basin Investigation	688,50	0,00	688.50	100.0%	0.00
Total 6070 · Watermaster Legal Services	26,721.57	29,668.00	-2,946.43	90.07%	266,115.00
-					
6275 ⋅ BHFS Legal - Advisory Committee	695.81	1,980.00	-1,284.19	35.14%	21,780.00
6375 ⋅ BHFS Legal - Board Meeting	3,912.75	7,020.00	-3,107.25	55.74%	77,220.00
6375.1 · BHFS Legal - Board Workshop(s)	0.00	0.00	0.00	0.0%	12,038.00
8375 · BHFS Legal - Appropriative Pool	1,215.90	2,475.00	-1,259.10	49.13%	27,225.00
8475 · BHFS Legal - Agricultural Pool	1,215.90	2,475.00	-1,259.10	49.13%	27,225.00
8575 · BHFS Legal - Non-Ag Pool	1,215.89	2,475.00	-1,259.11	49.13%	27,225.00
Total BHFS Legal Services	8,256.25	16,425.00	-8,168.75	50.27%	192,713.00
6907.3 · WM Legal Counsel					
6907.31 · Archibald South Plume	0.00	1,091.00	-1,091.00	0.0%	13,125.00
6907.32 · Chino Airport Plume	0.00	1,091.00	-1,091.00	0.0%	13,125.00
6907.33 · Desalter/Hydraulic Control	0.00	1,966,00	-1,966.00	0.0%	23,625.00
6907.34 · Santa Ana River Water Rights	1,984.50	1,359.00	625.50	146.03%	16,275.00
6907.36 · Santa Ana River Habitat	0.00	3,944.00	-3,944.00	0.0%	47,350.00
6907.38 · Reg. Water Quality Cntrl Board	0.00	2,294.00	-2.294.00	0.0%	27,550.00
6907.39 · Recharge Master Plan	668.25	1,809.00	-1,140.75	36.94%	21,700.00
6907.40 · Storage Agreements	0.00	2,787.00	-2,787.00	0.0%	33,400.00
6907.41 · Prado Basin Habitat Sustainability	0.00	1,356,00	-1,356,00	0.0%	16,250.00
6907.42 · Safe Yield Recalculation	0.00	0.00	0.00	0.0%	0.00
6907.44 · SGMA Compliance	400.95	906.00	-505.05	44.26%	10,850.00
6907,45 · OBMP Update	21,921,30	9,013,00	12,908,30	243,22%	108,200.00
6907.46 · Upper SAR Integrated Model	89.10	0.00	89.10	1.00.0%	0.00
6907.47 · 2020 Safe Yield Reset	445.50	9,013.00	-8,567.50	4.94%	108,200.00
6907.48 · Ely Basin Investigation	0,00	4,755.00	-4,755.00	0.0%	28,525.00
6907.90 · WM Legal Counsel - Unanticipated	0.00	2,662.00	-2,662,00	0.0%	31,950.00
Total 6907 · WM Legal Counsel	25,509.60	44,046.00	-18,536.40	57.92%	500,125.00
Total Brownstein, Hyatt, Farber, Schreck Costs	60,487.42	90,139.00	-29,651.58	67.11%	958,953.00

Note 1: The types of legal activities that have been charged against the "Miscellaneous" legal category account 6078 are as follows: (1) Correspondence and discussions with Watermaster staff regarding current issues/topics; (2) Correspondence with Watermaster staff regarding special projects (assessment package, replenishment obligations, annual report, audit report, business plan, etc.); (3) Brownstein's status review of ongoing Watermaster projects and issues; (4) Brownstein's update of the outstanding issues list; (5) Coordination of ongoing Watermaster projects; (6) Review of draft documents and contracts; (7) Review transfer documents; (8) Ground-Level Monitoring Committee reports/meetings; (9) Review process and criteria for SGMA reporting; (10) MVWD SCADA Agreement and installation; (11) Angelica Corporation Bankruptcy matter; (12) NRG/GENON Bankruptcy matter; (13) Pomona extensometer project, CEQA review and compliance; (14) Desalter Replenishment obligations, assessment methodologies, and ongoing issues; (15) Master Cost Sharing Agreement with IEUA; (16) Estimation and adoption of an evaporative loss policy for Recharge; (17) CalMat intervention; (18) Angelica's water rights transfer; (19) Exhibit "G" rate issues; (20) Blomquist outline review; (21) Right of Entry Agreements for various locations; (22) 40th Anniversary Event; (23) Establishment of 2019 hearing officer panel; (24) Brown Act compliance for websites; (25) Assessment Packages-Updates and Review; and (26) Miscellaneous legal research on current and pending issues.

PREVIOUSLY REPORTED ACTIONS (Descending Order) None

OBMP ENGINEERING SERVICES AND LEGAL COSTS

CURRENT MONTH – JULY 2019

Reviewing in total the OBMP Engineering Services and Legal Costs (consolidating the four categories of OBMP Watermaster Staff and SAWPA, OBMP Engineering Services, OBMP Legal Costs, and OBMP Other Expenses) for the one month ending July 31, 2019, the actual expenses of \$242,799 were below the budgeted amount of \$270,041 by \$27,242 or 10.1%. For a detailed discussion, the following is provided.

For July 31, 2019, the accounts 6901-6903 (Optimum Basin Mgmt. Program) section was below the Year-To-Date (YTD) budget by \$7,689 or 20.7%. Watermaster utilizes an in-house database time and attendance system to record and document staff's actual hours worked and also allocates those hours to a specific project or activity. Watermaster staff time could be charged to Administrative, OBMP, or Implementation Project categories. Recently, Watermaster staff spent more time on specific OBMP related areas as budgeted. As a result, Watermaster staff allocated more actual time to the OBMP project as budgeted, which resulted in an over -budget variance of \$3,671 or 34.3%. The remaining expense was the Santa Ana Watershed Project Authority (SAWPA) FY 2019/20 Basin Monitoring Program Task Force Contribution which was budgeted at \$26,392 and actual expenses were \$11,360 or 43.0% below budget as of July 31, 2019.

For July 31, 2019, the accounts 6906 (Optimum Basin Mgmt. Program Engineering Services) section was below the Year-To-Date (YTD) budget by \$626 or 0.3%. The majority of expenses within this OBMP category were under budget (YTD), however, the accounts which were over budget were as follows: the Integrated Model Meetings-IEUA Cost expenses (6906.15) which were over budget by \$3,017 or 173.4%; the 2019 OBMP Update expenses (6906.26) which were over budget by \$2,809 or 3.0%; the OBMP-Other General Meetings expenses (6906.32) which were over budget by \$2,987 or 42.2%; the OBMP-Safe Yield Recalculation expenses (6906.73) which were over budget by \$14,826 or 37.9%; the OBMP-Material Physical Injury Request expenses (6909.74) which were over budget by \$126 or 2.0%; and the Preparation of Annual Report expenses (6906.81) which were over budget by \$7 or 0.3%.

Within the category 6907 (Optimum Basin Mgmt. Program Legal Fees) are the remaining Brownstein Hyatt Farber Schreck (BHFS) Watermaster's legal expenses. Within the legal expense category, some individual line item activities were above the budget by \$13,623 while some other line item activities were below the budget by \$32,159. Above the budget line item were the Santa Ana River Water Rights expenses of \$626; the OBMP Update expenses of \$12,908; and the Upper SAR Integrated Model expenses of \$89. The individual legal projects/activities that were below budget for the Year-To-Date (YTD) period were the Archibald South Plume of \$1,091; the Chino Airport Plume of \$1,091; the Desalter/Hydraulic Control of \$1,966; the Santa Ana River Habitat of \$3,944; the Regional Water Quality Control Board of \$2,294; the Recharge Master Plan expenses of \$1,141; Storage Agreements of \$2,787; the Prado Basin Habitat Sustainability of \$1,356; SGMA Compliance of \$505; 2020 Safe Yield Reset of \$8,567; the Ely Basin Investigation expenses of \$4,755; and the WM Unanticipated legal expenses of \$2,662. For the one month ended July 31, 2019, the overall cumulative (YTD) budget was \$44,046 and the actual (BHFS) legal expenses totaled \$25,510 which resulted in an under-budget variance of \$18,536 or 42.1%.

The OBMP Other Expenses (6909's) were below the budget for the month. These expenses are typically conference calls, meeting expenses, supplies, annual inspection fees, and other miscellaneous type expenses. As of July 31, 2019, this category of expenses was \$390 or 55.7% below the budgeted amount of \$701.

The WEI Support for IEUA expenses are categorized within the category (6910's). The individual general ledger accounts are as follows: IRP Groundwater Modeling-WEI expenses (6910.10); As Needed Support for Obtaining Grant Funding of RMPU Projects expenses (6910.11); Preparation of a Compliance Demonstration for Stormwater Recharge expenses (6910.12); Ground Water Velocity Field for the San Sevaine Improvement Project expenses (6910.13); Truing-Up the 2013 RMPU Estimates expenses (6910.14); WEI Support-HCP Modeling expenses (6910.15); and RMPU-MPI Analysis expenses (6910.20). These expenses are billed directly to IEUA on the following month once the payment has been issued to Wildermuth Environmental, Inc. per the agreement. As of July 31, 2019, this category of expenses was fully invoiced in the amount of \$0 to IEUA.

Overall, the Optimum Basin Management Program (OBMP) category was \$242,799 compared to a (YTD) budget of \$270,041 for an under budget of \$27,242 or 10.1% as of July 31, 2019.

The table listed below summarizes the Optimum Basin Management Program (OBMP) expenses as of July 31, 2019 compared to the Year-To-Date (YTD) budget. Please be advised that the "\$ Over Budget" and the "% of Budget" columns are a comparison of the (YTD) Actual to the (YTD) Budget, not the 12-month Annual Budget. The 12-month Annual Budget column is presented only to provide the data in a full and complete format. The following details are provided:

	Jul '19 - Jul '19	Jul '19 - Jul '19			FY 2019/20
	Actual	Budget	\$ Over Budget	% of Budget	Annual Budget
6900 · Optimum Basin Mgmt Plan					
6901 · WM Staff Salaries	14,362.71	10,692.00	3,670.71	134.33%	126,360.00
6903 · OBMP SAWPA Group	15,032.00	26,392.00	-11,360.00	56.96%	26,392.00
Total 6901-6903 · OBMP WM Staff/SAWPA	29,394.71	37,084.00	-7,689.29	79.27%	152,752.00
6906 · OBMP Engineering Services					
6906.1 · OBMP - Watermaster Model Update	0.00	715.00	-715.00	0.0%	4,280.00
6906.15 · Integrated Model Mtgs IEUA Costs	4,757.10	1,740.00	3,017.10	273.4%	20,880.00
6906.17 · Planning Study Analysis	0.00	986.00	-986.00	0.0%	11,826.00
6906.18 · Prado Dam FS/EIS/EIR-50% IEUA	0.00	1,543.00	-1,543.00	0.0%	18,560.00
6906.21 · State of the Basin Report	0.00	0.00	0.00	0.0%	0.00
6906.22 · Water Rights Compliance Reporting	1,651.00	1,722.00	-71.00	95.88%	20,664.00
6906.23 · SGMA Reporting Requirements	0.00	1,133.00	-1,133.00	0.0%	13,590.00
6906.24 · Compliance - SB88 and SWRCB	0.00	700.00	-700.00	0.0%	8,444.00
6906.26 · 2019 OBMP Update	97,717.10	94,908.00	2,809.10	102.96%	388,896.00
6906.27 · HCP Meetings/Tech. Review-IEUA Cost	0.00	1,259.00	-1,259.00	0.0%	15,130.00
6906.28 · Agriculture Prod. & Estimation	0.00	1,935.00	-1,935.00	0.0%	23,220.00
6906.31 · OBMP - Pool, Advisory, Board Mtgs.	6,574.96	8,615.00	-2,040.04	76.32%	103,374.00
6906.32 · OBMP - Other General Meetings	4,085.03	7,072.00	-2,986.97	57.76%	84,853.00
6906.71 · OBMP - Data Requests - CBWM Staff	8,055.10	10,581.00	-2,525.90	76.13%	126,964.00
6906.72 · OBMP - Data Requests - Non CBWM	372,30	4,249.00	-3,876.70	8.76%	50,980.00
6906.73 · OBMP - Safe Yield Recalculation	53,972.90	39,147.00	14,825.90	137.87%	276,608.00
6906.74 · OBMP - Mat'l Phy. Injury Requests	6,374.95	6,249.00	125.95	102.02%	74,977.00
6906.81 · Prepare Annual Reports	2,578.40	2,571.00	7.40	100.29%	15,416.00
6906 · OBMP Engineering Services - Other	1,445.40	3,085.00	-1,639.60	46.85%	36,976.00
Total 6906 · OBMP Engineering Services	187,584.24	188,210.00	-625.76	99.67%	1,295,638.00
6907 · OBMP Legal Fees	707,00 1.21	,210100			
6907.3 · WM Legal Counsel					
6907.31 · Archibald South Plume	0.00	1,091.00	-1,091.00	0.0%	13,125.00
6907.32 · Chino Airport Plume	0.00	1,091.00	-1,091.00	0.0%	13,125.00
6907.33 · Desalter/Hydraulic Control	0.00	1,966.00	-1,966.00	0.0%	23,625.00
6907.34 · Santa Ana River Water Rights	1,984.50	1,359.00	625,50	146.03%	16,275.00
6907.36 · Santa Ana River Habitat	0.00	3,944.00	-3,944.00	0.0%	47,350.00
6907.38 · Reg. Water Quality Cntrl Board	0.00	2,294.00	-2,294.00	0.0%	27,550.00
6907.39 · Recharge Master Plan	668.25	1,809.00	-1,140.75	36.94%	21,700.00
6907.40 · Storage Agreements	0.00	2,787.00	-2,787.00	0.0%	33,400.00
6907.41 • Prado Basin Habitat Sustainability	0.00	1,356.00	-1,356.00	0.0%	16,250.00
6907.42 · Safe Yield Recalculation	0.00	0.00	0.00	0.0%	0.00
6907.44 · SGMA Compliance	400.95	906.00	-505,05	44.26%	10,850.00
6907.45 · OBMP Update	21,921.30	9.013.00	12,908.30	243.22%	108,200.00
6907.46 · Upper SAR Integrated Model	89.10	0.00	89,10	100.0%	0.00
6907.47 · 2020 Safe Yield Reset	445.50	9.013.00	-8,567.50	4.94%	108,200.00
6907.48 · Ely Basin Investigation	0.00	4,755.00	-4,755.00	0.0%	28,525,00
6907.90 · WM Legal Counsel - Unanticipated	0.00	2,662.00	-2,662.00	0.0%	31,950.00
Total 6907 · WM Legal Counsel	25,509.60	44,046.00	-18,536.40	57.92%	500,125.00
Total 6907 · OBMP Legal Fees	25,509.60	44,046.00	-18,536.40	57.92%	500,125.00
6909 · OBMP Other Expenses		•	•		,
6909.1 · OBMP Meetings	310.74	125.00	185.74	248.59%	1,500.00
6909.3 · Other OBMP Expenses	0.00	163.00	-163.00	0.0%	2,000.00
6909.6 · OBMP Expenses - Miscellaneous	0.00	413.00	-413.00	0.0%	5,000.00
6909 · OBMP Other Expenses - Other	0.00	0.00	0.00	0.0%	0.00
Total 6909 · OBMP Other Expenses	310.74	701.00	-390,26	44.33%	8,500.00
6910 · WEI Support for IEUA					•
6910.50 · WEI Support for IEUA-Billings	0.00	0.00	0.00	0.0%	0.00
Total 6910 · WEI Support for IEUA	0.00	0.00	0.00	0.0%	0.00
Total 6900 · Optimum Basin Mgmt Plan	242,799.29	270,041.00	-27,241.71	89.91%	1,957,015.00
-					

PREVIOUSLY REPORTED ACTIONS (Descending Order) None

ENGINEERING SERVICES - OBMP IMPLEMENTATION PROJECTS COSTS WILDERMUTH ENVIRONMENTAL, INC.

CURRENT MONTH - JULY 2019

As of July 31, 2019, the total (YTD) Engineering Services expenses were \$360,566 or 56.3% below the (YTD) budget amount of \$639,960. The OBMP Implementation Projects (consolidated accounts 7100's – 7700's) were all under budget of as of June 30, 2018, with the only exception being the Groundwater Quality-Engineering expenses (7103.3) which were over budget by \$1,762 or 9.7%.

The breakdown of the total Task Order amount of \$2,545,666 for the FY 2019/20 Engineering Services includes direct labor costs for Wildermuth Environmental, Inc. (84.2%) at \$2,144,059 along with other direct charges such as equipment rental, laboratory fees, travel costs, reproduction costs, and outside professional services (15.8%) at \$401,607.

The approved "Original" Engineering Services budget of \$2,545,666 was increased by "Carry Over" funding in the amount of \$313,129 to the "Amended" amount of \$2,858,795 for FY 2019/20 as provided in the Engineering Services Task Order. All of the "Carry Over" funding is for projects or activities that have bridged previous fiscal years and are expected to be completed in the FY 2019/20 timeframe or future years. The Carry-Over amount of \$313,129 from FY 2018/19 to the FY 2019/20 budget are provided in detail as follows:

- 1. <u>7107.2 Ground-Level Engineering Services of \$29,332</u>. Wildermuth Environmental, Inc. requested this carryover to support the logistics, data collection, and analysis of the City of Chino Hills long-term pumping and injection tests. This work was delayed based on the City of Chino Hills schedule to conduct the long-term pumping and injection tests in FY 2019/20.
- 2. <u>7107.6 Ground-Level Contract Services of \$9,900</u>. Wildermuth Environmental, Inc. requested this carryover amount for surveying services associated with the long-term pumping test mentioned in item 1 above.
- 3. 7402.1 OBMP Engineering Services Northwest MZ-1 for \$196,761. Wildermuth Environmental, Inc. requested this carryover budget to support the continued processing and analysis of the spring 2019 ground level surveys. The analysis of the survey data was delayed because the spring 2019 survey data collected by the new surveyor (Guida Surveying, Inc.) needed to be reviewed by the former surveyor (WSP USA) and WEI to ensure consistent data reporting results between the new and former surveyors.
- 4. <u>7510 IEUA Update Recycled Water Permit-Salinity for \$77,136</u>. Wildermuth Environmental, Inc. requested this carryover budget to finalize the 2.5-year project to Updated Recycled Water Permit with IEUA. This work is being cost shared with IEUA and was originally scoped to be finished in FY 2019/20. However, Watermaster assessed their entire share of the budget in FY 2017/18 and FY 2018/19.

Wildermuth Environmental, Inc. provides Watermaster an Estimated Cost at Completion (ECAC) report each quarter. The purpose of this ECAC report is to update Watermaster on whether or not the Engineering Services budget will be above or below budget at the end of the fiscal year. If the Engineering Services budget is expected to be above budget at fiscal year-end, a Budget Amendment or Budget Transfer Form would need to be approved to ensure funding. The first quarter ECAC report (for the months July 2019 - September 2019) is scheduled to be produced by Wildermuth Environmental, Inc. and distributed to Watermaster during the month of October 2019.

Watermaster does not plan to present any Budget Transfers or Budget Amendments at this time for the Engineering Services.

The table listed below summarized the Year-To-Date (YTD) Actual Wildermuth Environmental, Inc., (WEI) and other Engineering costs compared to the Year-To-Date (YTD) Budget as of July 31, 2019. Please be

advised that the "\$ Over Budge" and the "% of Budget" columns are a comparison of the (YTD) Actual to the (YTD) Budget, not the 12-month Annual Budget. The 12-month Annual Budget column is presented only to provide the data in a full and complete format. The following details are provided:

	Jul '19 - Jul '19 Actual	Jul '19 - Jul '19 Budget	\$ Over Budget	% of Budget	FY 2019/20 Annual Budget
6906 · OBMP Engineering Services - Other	1,445.40	3,085.00	-1,639.60	46.85%	36,976.00
6906.1 · OBMP - Watermaster Model Update	0.00	715.00	-715.00	0.0%	4,280.00
6906.15 · Integrated Model Mtgs-IEUA Cost	4,757.10	1,740.00	3,017.10	273.4%	20,880.00
6906.17 · Planning Study Analysis	0.00	986.00	-986.00	0.0%	11,826.00
6906.18 · Prado Dam FS/EIS/EIR-50% IEUA	0.00	1,543.00	-1,543.00	0.0%	18,560.00
6906.21 · State of the Basin Report	0.00	0.00	0.00	0.0%	0.00
6906.22 · Water Rights Compliance Reporting	1,651.00	1,722.00	-71.00	95.88%	20,664.00
6906.23 · SGMA Reporting Requirements	0.00	1,133.00	-1,133.00	0.0%	13,590.00
6906.24 · Compliance - SB88 and SWRCB	0.00	700.00	-700.00	0.0%	8,444.00
6906,26 · 2019 OBMP Update	97,717.10	94,908.00	2,809.10	102.96%	388,896.00
6906.27 · HCP Meetings/Technical Review-IEUA Cos	0.00	1,259.00	-1,259.00	0.0%	15,130.00
6906.28 · Agriculture Prod. & Estimation	0.00	1,935.00	-1,935.00	0.0%	23,220.00
6906.31 · OBMP - Pool, Advisory, Board Mtgs.	6,574.96	8,615.00	-2,040.04	76.32%	103,374.00
6906.32 · OBMP - Other General Meetings	4,085.03	7,072.00	-2,986.97	57.76%	84,853.00
6906.71 · OBMP - Data Requests - CBWM Staff	8,055.10	10,581.00	-2,525.90	76.13%	126,964.00
6906.72 · OBMP - Data Requests - Non CBWM	372.30	4,249.00	-3,876.70	8.76%	50,980.00
6906.73 · OBMP - Safe Yield Recalculation	53,972.90	39,147.00	14,825.90	137.87%	276,608.00
6906.74 · OBMP - Mat'l Physical Injury Requests	6,374.95	6,249.00	125.95	102.02%	74,977.00
6906.76 · County Extraction Well-Modeling	0.00	0.00	0.00	0.0%	0.00
6906.81 · Prepare Annual Reports	2,578.40	2,571.00	7.40	100.29%	15,416.00
6906.90 · OBMP - 2018 RMPU Master Update	0.00	0.00	0.00	0.0%	0.00
7103.3 · Grdwtr Qual-Engineering	19,921.50	18,159.00	1,762.50	109.71%	217,941.00
7103.5 · Grdwtr Qual-Lab Svcs	0.00	5,751.00	-5,751.00	0.0%	69,045.00
7104.3 · Grdwtr Level-Engineering	12,753.20	16,323.00	-3,569.80	78.13%	195,869.00
7104.8 · Grdwtr Level-Contracted Services	0.00	837.00	-837.00	0.0%	10,000.00
7104.9 · Grdwtr Level-Capital Equipment	0.00	663,00	-663.00	0.0%	8,000.00
7107.2 · Grd Level-Engineering	3,551.35	35,307.00	-31,755.65	10.06%	101,021.00
7107.3 · Grd Level-SAR Imagery	12,000.00	21,250.00	-9,250.00	56.47%	85,000.00
7107.6 · Grd Level-Contract Svcs	13,564.51	19,656.00	-6,091.49	69.01%	126,950.00
7107.8 · Grd Level-Capital Equipment	0.00	1,087.00	-1,087.00	0.0%	13,044.00
7108.31 · Hydraulic Control-PBHSP	689.85	6,173.00	-5,483.15	11.18%	74,066.00
7108.4 · Hydraulic Control-Lab Svcs	0.00	719.00	-719.00	0.0%	8,638.00
7108.41 · Hydraulic Control-PBHSP	0.00	1,253.00	-1,253.00	0.0%	15,026.00
7108.6 · Hydraulic Control-Outside Professionals	0.00	10,000.00	-10,000.00	0.0%	28,000.00
7109.3 · Recharge & Well - Engineering	0.00	2,105.00	-2,105.00	0.0%	25,260.00
7202.2 · Comp Recharge-Engineering Services	1,162.20	3,968.00	-2,805.80	29.29%	47,608.00
7303 · PE3&5-Engineering - Other	0.00	843.00	-843.00	0.0%	10,160.00
7402 · PE4-Engineering	20,870.50	21,253.00	-382.50	98.2%	111,036.00
7402.10 · PE4-MZ1 Pomona Project	6,110.75	198,011.00	-191,900.25	3.09%	204,261.00
7403 · PE4-Contract Svcs	0.00	0.00	0.00	0.0%	0.00
7502 · PE6&7-Engineering	0.00	7,726.00	-7,726.00	0.0%	92,720.00
7510 · PE6&7-IEUA Salinity Mgmt, Plan	1,186.38	77,136.00	-75,949.62	1.54%	77,136.00
7511 · PE6&7-SAWBMP Task Force-50% IEUA	0.00	1,482.00	-1,482.00	0.0%	17,792.00
7512 · PE6&7-Recomputation WQ-50% IEUA	0.00	2,048.00	-2,048.00	0.0%	24,584.00
7602 · PE8&9-Engineering	0.00	0.00	0.00	0.0%	0.00
Total Engineering Services Costs	279,394.48	639,960.00	-360,565.52	43.66%	2,858,795.00 *

^{*} Wildermuth and Subcontractor Engineering Budget of \$2,545,666 plus Carryover Funds from FY 2018/19 of \$313,129 Carryover Funds from FY 2018/19 of \$313,129 = \$29,332 (7107.2); \$9,900 (7107.6); \$196,761 (7402.10); and \$77,136 (7510)

PREVIOUSLY REPORTED ACTIONS (Descending Order) None

PRADO BASIN HABITAT SUSTAINABILITY PROGRAM

Ongoing Costs

Program costs that are ongoing (Ongoing Costs) will be cost-shared between Watermaster and IEUA, split on a 50/50 basis, subject to the following limitation: in each fiscal year, neither Watermaster nor IEUA shall be obligated to reimburse the other for Ongoing Costs that exceed the amount that the reimbursing party has budgeted for Ongoing Costs in that fiscal year, except as agreed upon by both parties in writing or as amended during the fiscal year. The first year expenses (FY 2016/17) to be cost shared were approximately \$300,000, with projected future years (FY 2017/18 and forward) estimated at approximately \$150,000. For the purposes of the agreement, Ongoing Costs are defined as the costs associated with the following Program activities:

- 1. A Riparian Habitat Monitoring Program, including, but not limited to, the following sub-tasks:
 - a. Design and implement a site–specific vegetation monitoring program with the United States Bureau of Reclamation (USBR) and Orange County Water District, pursuant to which USBR will perform site-specific vegetation surveys.
 - b. Manage and perform custom flight to collect a high resolution air photo of the Prado Basin Region.
 - c. Collect, check, and upload historical air photos and vegetation survey data in the Prado Basin region.
 - d. Collect, check, and upload historical Landsat data in the Prado Basin region.
- 2. A Climate Monitoring Program, including, but not limited to, the following sub-task:
 - a. Collect, check, and upload climatic data on an annual basis
- 3. Preparation of the AMP Annual Report (Annual Report), including, but not limited to, the following subtasks:
 - a. Water level monitoring, vegetation survey, photo monitoring, landsat data, climate data and analysis of the components.
 - b. Analyze data and prepare an administrative draft of the Annual Report for Watermaster/IEUA.
 - c. Incorporate the Watermaster and IEUA comments and prepare a draft Annual Report for review by the PBHSC.
 - d. Meet with PBHSC to review draft Annual Report.
 - e. Incorporate PBHSC comments and finalize the Annual Report.
- 4. Annual license fees for monitoring wells.
- 5. Project management and administration activities associated with the Program undertaken by a Party's consultant, including, but not limited to, the following sub-tasks:
 - a. Ad-Hoc Meetings
 - b. Preparation of scope and budget for the Program
 - c. Project administration and financial reporting
- 6. Other costs required to fulfill the requirements of Peace II Subsequent EIR mitigation measure 4.4-3. Watermaster shall be responsible for the costs associated with the Groundwater Level Monitoring Program, Groundwater Quality Monitoring Program, and Surface Water Monitoring Program.

Watermaster and IEUA shall each have responsibility for its own administrative costs, excluding the tasks and expenses included under Set-Up Costs and Ongoing Costs.

Watermaster and IEUA will meet to review the cost-sharing structure under this agreement and negotiate necessary adjustments in good faith on at least an annual basis.

The Peace II SEIR does not explicitly state a duration for the monitoring and mitigation program. It is logical to assume that the program will last until the drawdown impacts, if any, on the riparian habitat from Peace II activities are fully manifested and not predicated to worsen, and that mitigation measures, if any are

required, are fully implemented. This is not a perpetual agreement. Upon termination of the monitoring and any necessary mitigation obligations, the parties may elect to terminate the cost share agreement.

	Wildermuth Environmental, Inc.		50% Billing "TO" IEUA		50% Billing "FROM" IEUA		Costs For Watermaster		
Jul. 2019 - Jul. 2019	\$	1,379.70	\$	(689.85)	\$	page .	\$	689.85	
Totals	\$	1,379.70	\$	(689.85)	\$	-	\$	689.85	
		7108.31		7108.31		7108.31			
Maximum Costs	\$	204,132.00	\$	102,066.00	\$	102,066.00	\$	102,066.00	

PREVIOUSLY REPORTED ACTIONS (Descending Order) None:

OTHER INCOME AND EXPENSE

Per section VI.D.3 of the Groundwater Storage Program Funding Agreement No. 49960 in the Chino Basin with The Metropolitan Water District of Southern California, the FY 2019/20 annual administrative fee invoice was issued on July 9, 2019 in the amount of \$171,905.17 under invoice number 2019-07-CUP. Payment in the amount of \$171,905.17 was received and deposited on August 22, 2019.

There were no other significant items to report within the category of Other Income and Expenses for the month ending July 31, 2019.

PREVIOUSLY REPORTED ACTIONS (Descending Order) None

"CARRY OVER" FUNDING BACKGROUND OF "CARRY OVER" FUNDING

Once the FY 2018/19 period as of June 30, 2019 was closed, the amount of unfinished capital projects and related engineering costs was calculated and the "Carry Over" funding amount was added to the current FY 2019/20 budget. The Total "Carry Over" funding amount of \$2,312,460.70 was posted to the accounts as of July 1, 2019. The total amount of \$2,312,460.70 consisted of \$1,634,781.70 from Capital Improvement Projects, \$357,050.00 from OBMP Activities, \$313,129.00 from Engineering Services, and \$7,500.00 from Administration Services (\$1,634,781.70 + \$357,050.00 + \$313,129.00 + \$7,500.00 = \$2,312,460.70).

CURRENT MONTH - JULY 2019

As of July 31, 2019, the total (YTD) amount remaining of the "Carried Over" funding is \$2,286,158.65 (\$2,312,460.70 - \$26,302.05 = \$2,286,158.65).

The following details are provided:

"Carried Over"	Expenses	At June	30,	2019
----------------	----------	---------	-----	------

			Ol Assessment		
ው	7 500 00	۰			
					ADMIN
	,				OBMP
				******	OBMP
					ENG
					ENG
	·				ENG
					ENG
					PROJ
	·				PROJ
	ŕ				PROJ
	•				PROJ
	·				PROJ
					PROJ
					PROJ
		M	7690.9	FY 2017/18	PROJ
\$	2,312,460.70				
\$	2,312,460.70				
\$	-	Α	6061.6	FY 2017/18	ADMIN
\$	-	В	7102.65	FY 2018/19	OBMP
\$	-	С	7102.8	FY 2018/19	ОВМР
\$	(11,421.00)	D	7107.2 ²	FY 2018/19	ENG
\$	(5,175.20)	Ε	7107.6 ₃	FY 2018/19	ENG
\$	(6,110.75)	F	7402.1 4	FY 2018/19	ENG
\$	(3,595.10)	G	7510 ⁵	FY 2018/19	ENG
\$	-	Н	7690.15	FY 2016/17	PROJ
\$	-	I	7690.16 ¹	FY 2016/17	PROJ
\$	-	J	7690.61	FY 2014/15	PROJ
\$	-	J	7690.61	FY 2015/16	PROJ
\$	-	K	7690.7	FY 2014/15	PROJ
\$	-	K	7690.7	FY 2015/16	PROJ
\$	-	L	7690.8	FY 2016/17	PROJ
\$	-	M	7690.9	FY 2017/18	PROJ
	\$ \$ \$ \$ \$ \$ \$ \$ \$ \$ \$ \$ \$ \$	\$ 175,400.00 \$ 181,650.00 \$ 29,332.00 \$ 9,900.00 \$ 196,761.00 \$ 77,136.00 \$ 56,794.57 \$ 1,171.33 \$ 7,025.00 \$ 38,675.00 \$ 15,062.88 \$ 5,000.00 \$ 238,646.90 \$ 1,272,406.02 \$ 2,312,460.70 \$ - \$ - \$ (11,421.00) \$ (5,175.20) \$ (6,110.75) \$ (3,595.10) \$ - \$ - \$ - \$ - \$ - \$ - \$ - \$ - \$ - \$ -	\$ 175,400.00 B \$ 181,650.00 C \$ 29,332.00 D \$ 9,900.00 E \$ 196,761.00 F \$ 77,136.00 G \$ 56,794.57 H \$ 1,171.33 I \$ 7,025.00 J \$ 38,675.00 J \$ 15,062.88 K \$ 5,000.00 K \$ 238,646.90 L \$ 1,272,406.02 M \$ 2,312,460.70 \$ 2,312,460.70 \$ C \$ (11,421.00) D \$ (5,175.20) E \$ (6,110.75) F \$ (3,595.10) G \$ - H \$ - J \$ - J \$ - K \$ - K	\$ 175,400.00 B 7102.65 \$ 181,650.00 C 7102.8 \$ 29,332.00 D 7107.2 2 \$ 9,900.00 E 7107.6 3 \$ 196,761.00 F 7402.1 4 \$ 77,136.00 G 7510 5 \$ 56,794.57 H 7690.15 1,171.33 I 7690.61 \$ 1,171.33 I 7690.61 1 \$ 7,025.00 J 7690.61 1 \$ 38,675.00 J 7690.61 1 \$ 15,062.88 K 7690.7 1,272,406.02 M 7690.8 1,272,406.02 M 7690.9 1,272,406.02 M 7690.16 1 1,272,406.02 M 7690.15 1,272,406.02 M 7690.15 1,272,406.02 M 7690.16 1 1,272,406.02 M 7690.16 1 1,272,406.02 M 7690.61 1,272,406.02 M 7690.61 1,272,406.02 M 7690.7 1,272,406.02 M 7690.61 1,272,406.02 M 7690.7 1,272,406.02 M 76	\$ 7,500.00 A 6061.6 FY 2017/18 \$ 175,400.00 B 7102.65 FY 2018/19 \$ 181,650.00 C 7102.8 FY 2018/19 \$ 29,332.00 D 7107.2 FY 2018/19 \$ 9,900.00 E 7107.6 FY 2018/19 \$ 196,761.00 F 7402.1 FY 2018/19 \$ 77,136.00 G 7510 FY 2018/19 \$ 56,794.57 H 7690.15 FY 2016/17 \$ 1,171.33 I 7690.16 FY 2016/17 \$ 7,025.00 J 7690.61 FY 2014/15 \$ 38,675.00 J 7690.61 FY 2014/15 \$ 15,062.88 K 7690.7 FY 2014/15 \$ 5,000.00 K 7690.7 FY 2016/17 \$ 1,272,406.02 M 7690.8 FY 2017/18 \$ 2,312,460.70 \$ 2,312,460.70 \$ 2,312,460.70 \$ (11,421.00) D 7107.2 FY 2018/19 \$ (5,175.20) E 7107.6 FY 2018/19 \$ (6,110.75) F 7402.1 FY 2018/19 \$ (3,595.10) G 7510 FY 2018/19 \$ -

¹ Project completed with funds available for (1) reallocation to another project, (2) paydown debt service, (3) maintain as extra funding, or (4) distribution to the Appropriative Pool as a credit through the Assessment invoicing.

² Engineering work not completed in FY 2018/19 to perform ground level surveys for the long-term pumping test.

³ Outside professionals work not completed in FY 2018/19 to perform ground level surveys for the long-term pumping test.

 $^{^4}$ Work not completed in FY 2018/19 for installation of the Pomona extensometer and monitoring program for the Northwest MZ-1 area.

⁵ Watermaster's portion of the unused FY 2018/19 budget to finalize the 2.5 year project to Update Recycled Water Permit with IEUA.

Unda	tod	Balance	20	٥f	ledy	21	2010
upua	ιeu	Dalance	as	OI -	JUIV	J1.	2019

Blomquist Report - Update	\$ 7,500.00	Α	6061.6	FY 2017/18	ADMIN
Meter Installation - New Meter Installation	\$ 175,400.00	В	7102.65	FY 2018/19	ОВМР
Meter Installation - Calibration and Testing	\$ 181,650.00	С	7102.8	FY 2018/19	OBMP
Ground Level - Engineering Services	\$ 17,911.00	D	7107.2 ²	FY 2018/19	ENG
Ground Level - Contract Services	\$ 4,724.80	Ε	7107.6 ³	FY 2018/19	ENG
PE4 - Northwest MZ-1 Area Project	\$ 190,650.25	F	7402.1 4	FY 2018/19	ENG
IEUA - Update Recycle Water Permit - Salinity	\$ 73,540.90	G	7510 ⁵	FY 2018/19	ENG
RMPU Amendment (TO #1)	\$ 56,794.57	Н	7690.15	FY 2016/17	PROJ
East Declez Basin (TO #1)	\$ 1,171.33	i	7690.16 1	FY 2016/17	PROJ
GWR SCADA Upgrades (TO #4)	\$ 7,025.00	J	7690.61	FY 2014/15	PROJ
GWR SCADA Upgrades (TO #4)	\$ 38,675.00	J	7690.61	FY 2015/16	PROJ
Upper Santa Ana River HCP (TO #7)	\$ 15,062.88	K	7690.7	FY 2014/15	PROJ
Upper Santa Ana River HCP (TO #7)	\$ 5,000.00	K	7690.7	FY 2015/16	PROJ
Lower Day Basin RMPU (TO #2)	\$ 238,646.90	L	7690.8	FY 2016/17	PROJ
Funds on Hold for Projects	\$ 1,272,406.02	M	7690.9	FY 2017/18	PROJ
Updated Balance as of July 31, 2019	\$ 2,286,158.65				

ADMINISTRATION SERVICES:

Unspent funds related to ongoing projects and associated activities from the Administration Services budget from FY 2018/19 totaling \$7,500.00 were "Carried Over" into the current FY 2019/20 budget. These funds were from the Blomquist Report-Update [A] in the amount of \$7,500 in account (6061.6).

OBMP ACTIVITIES:

Unspent funds related to ongoing projects and associated activities from the Agricultural area metering installation efforts budget from FY 2018/19 in several accounts totaling \$357,050 were "Carried Over" into the current FY 2019/20 budget. These funds were from the Meter Installation - New Meter Installation [B] in the amount of \$175,400 in account (7102.65); and Meter Installation - Calibration and Testing [C] in the amount of \$181,650 in account (7102.8). The total amount available is \$357,050 (\$175,400 + \$181,650 = \$357,050).

ENGINEERING SERVICES:

Unspent funds related to ongoing projects and associated activities from the Engineering Services budget from FY 2018/19 in several accounts totaling \$313,129 were "Carried Over" into the current FY 2019/20 budget. These funds were from the Ground Level - Engineering Services [D] in the amount of \$29,332 in account (7107.2); Ground Level - Contract Services [E] in the amount of \$9,900 in account (7107.6); PE4 - Northwest MZ-1 Area Project [F] in the amount of \$196,761 in account (7402.1); and PE6&7 - IEUA Salinity Management Plan [G] in the amount of \$77,136 in account (7510). The total amount available is \$313,129 (\$29,332 + \$9,900 + \$196,761 + \$77,136 = \$313,129).

COMPLETED PROJECTS WITH FUNDING AVAILABLE:

Several projects were completed during FY 2018/19 or in prior years and have remaining funds available to be either (1) reallocated to other project(s) that need additional funding, (2) keep amounts on reserve for future Capital Improvement Projects, (3) pay down the debt service; or (4) refunded back to the Appropriative Pool when the Assessment package is invoiced. The funding amounts available are as follows: East Declez Basin [I] in the amount of \$1,171.33 (account 7690.16); and GWR SCADA Upgrades (TO#4) [J] in the amount of \$45,700.00 (account 7690.61). The total amount available is \$46,871.33 (\$1,171.33 + \$45,700.00 = \$46,871.33).

ONGOING RECHARGE IMPROVEMENT PROJECTS:

The RMPU Amendment-Task Order #1 [H] has a remaining budget from FY 2016/17 of \$56,794.57 in account (7690.15); the Upper Santa Ana River HCP-Task Order #7 [K] has a remaining funded balance of \$20,062.88 in account (7690.7); and the Lower Day Basin RMPU-Task Order #2 [L] has a remaining funded budget balance of \$238,646.90 in account (7690.8). The total funded budget for these combined projects is \$315,504.35 (\$56,794.57 + \$20,062.88 + \$238,646.90 = \$315,504.35).

FUNDS ON HOLD FOR PROJECTS:

The "Funds on Hold for Projects" [M] has a remaining budget from FY 2017/18 of \$1,272,406.02 in account (7690.9). These funds can only be allocated from the account if a Budget Transfer document is presented to the Pools, Advisory, and Board for approval and adoption.

As invoices are received from the vendors and booked against these items listed above, the "Carried Over" balance will be reduced throughout the current fiscal year. At June 30, 2020, any remaining balances of the FY 2018/19 and prior years funding (if any), along with any new FY 2019/20 expenses, will then be "Carried Over" into the FY 2020/21 budget.

PREVIOUSLY REPORTED ACTIONS (Descending Order) None

AUDIT FIELD WORK

FY 2018/19:

The auditors from the audit firm of Fedak & Brown LLP were at Watermaster on May 28, 2019 for an onsite visit at the Watermaster office. This was the start of the interim field work for the period of July 1, 2018 through March 31, 2019. The final field work for the period of April 1, 2019 through June 30, 2019 has been scheduled for September 3, 2019 and September 4, 2019. The Annual Financial and Audit Reports are scheduled for presentation to the Watermaster Board by Fedak & Brown LLP at the October 24, 2019 Board meeting. The Annual Financial and Audit Reports for FY 2018/19 are scheduled for posting to the Watermaster website no later than October 31, 2019.

PREVIOUSLY REPORTED ACTIONS (Descending Order)
None

ASSESSMENT INVOICING

CURRENT MONTH - JULY 2019

To date, all assessment invoice payments have been received. No Assessment activity for the month to report.

PREVIOUSLY REPORTED ACTIONS (Descending Order)
None

ATTACHMENTS

1. Financial Report - B5

CHINO BASIN WATERMASTER Budget vs. Actual Current Month, Year-To-Date and Fiscal Year-End

1/12th (8.33%) of the Total Budget

1/12th (8.33%) of the Total Budget

100% of the Total Budget

		For The Month	of July 2019	,	The second secon	ear-To-Date as		,,,,	Fiscal Year End as of June 30, 2020					
	Actual	Budget	\$ Over(Under)	% of Budget	Actual	Budget	\$ Over(Under)	% of Budget	Projected	Budget	\$ Over(Under)	% of Budget		
<u>Income</u>							7 5 6 6 (6 11 2 6 7)	N O. Duago.	1.10,001.04	Daagot	\$ Over(onder)	70 Or Budget		
4010 · Local Agency Subsidies	171,905.17	171,906.00	-0.83	100.0%	171,905.17	171,906.00	-0.83	100.0%	171,906.00	171,906.00	0.00	100.0%		
4110 · Admin Asmnts-Approp Pool	0.00	0.00	0.00	0.0%	0.00	0.00	0.00	0.0%	8,013,100.00	8,013,100.00	0.00	100.0%		
4120 · Admin Asmnts-Non-Agri Pool	0.00	0.00	0.00	0.0%	0.00	0.00	0.00	0.0%	352,197.00	352,197.00	0.00	100.0%		
4700 · Non Operating Revenues	12.20	0.00	12.20	100.0%	12.20	0.00	12.20	100.0%	75,124.00	75,124.00	0.00	100.0%		
4900 · Miscellaneous Income	0.00	0.00	0.00	0.0%	0.00	0.00	0.00	0.0%	0.00	0.00	0.00	0.0%		
Total Income	171,917.37	171,906.00	11.37	100.01%	171,917.37	171,906.00	11.37	100.01%	8,612,327.00	8,612,327.00	0.00	100.0%		
Gross Profit	171,917.37	171,906.00	11.37	100.01%	171,917.37	171,906.00	11.37	100.01%	8,612,327.00	8,612,327.00	0.00	100.0%		
Expense	171,017.07	17 1,500.00	11.07	100.0178	171,917.57	17 1,900.00	11.57	100.01%	6,612,327.00	6,612,327.00	0.00	100.0%		
6010 · Admin. Salary/Benefit Costs	96,454.16	96,952.00	-497.84	99.49%	96,454.16	06 050 00	-497.84	00.40%	4.455.004.00	4.455.004.00	0.00	400.00/		
6020 · Office Building Expense	9,796.11	9,992.00	-497.84	98.04%	9,796.11	96,952.00 9,992.00	-497.84	99.49%	1,155,864.00	1,155,864.00	0.00	100.0%		
6030 · Office Supplies & Equip.	2,049.17	2,525.00	-475.83	81.16%				98.04%	117,379.00	117,379.00	0.00	100.0%		
6040 · Postage & Printing Costs	3,086.79	4,009.00	-922.21	77.0%	2,049.17	2,525.00	-475.83	81.16%	69,800.00	69,800.00	0.00	100.0%		
6050 · Information Services	13,317.79	14,144.00	-922.21 -826.21		3,086.79	4,009.00	-922.21	77.0%	47,141.00	47,141.00	0.00	100.0%		
6060 · Contract Services	867.50	10,400.00	-826.21 -9,532.50	94.16% 8.34%	13,317.79 867.50	14,144.00	-826.21	94.16%	169,656.00	169,656.00	0.00	100.0%		
6070 · Watermaster Legal Services	26,721.57	29,668.00	-2,946.43	90.07%	1	10,400.00	-9,532.50	8.34%	51,800.00	51,800.00	0.00	100.0%		
6080 · Insurance					26,721.57	29,668.00	-2,946.43	90.07%	266,115.00	266,115.00	0.00	100.0%		
6110 · Dues and Subscriptions	29,863.79 15,342.50	31,951.00	-2,087.21	93.47%	29,863.79	31,951.00	-2,087.21	93.47%	43,426.00	43,426.00	0.00	100.0%		
140 · WM Admin Expenses	118.55	15,793.00 187.00	-450.50	97.15%	15,342.50	15,793.00	-450.50	97.15%	36,792.00	36,792.00	0.00	100.0%		
150 · Field Supplies			-68.45	63.4%	118.55	187.00	-68.45	63.4%	2,950.00	2,950.00	0.00	100.0%		
6170 · Travel & Transportation	963.82	1,150.00	-186.18	83.81%	963.82	1,150.00	-186.18	83.81%	2,550.00	2,550.00	0.00	100.0%		
	1,739.30	1,945.00	-205.70	89.42%	1,739.30	1,945.00	-205.70	89.42%	65,170.00	65,170.00	0.00	100.0%		
6190 · Training, Conferences, Seminars	817.18	3,155.00	-2,337.82	25.9%	817.18	3,155.00	-2,337.82	25.9%	37,857.00	37,857.00	0.00	100.0%		
6200 · Advisory Comm - WM Board	3,326.46	4,348.00	-1,021.54	76.51%	3,326.46	4,348.00	-1,021.54	76.51%	49,680.00	49,680.00	0.00	100.0%		
6300 · Watermaster Board Expenses	10,977.10	14,125.00	-3,147.90	77.71%	10,977.10	14,125.00	-3,147.90	77.71%	184,467.00	184,467.00	0.00	100.0%		
8300 · Appr PI-WM & Pool Admin	11,740.67	14,311.00	-2,570.33	82.04%	11,740.67	14,311.00	-2,570.33	82.04%	168,609.00	168,609.00	0.00	100.0%		
8400 · Agri Pool-WM & Pool Admin	2,847.57	5,642.00	-2,794.43	50.47%	2,847.57	5,642.00	-2,794.43	50.47%	64,713.00	64,713.00	0.00	100.0%		
8467 · Ag Legal & Technical Services	28,175.00	25,000.00	3,175.00	112.7%	28,175.00	25,000.00	3,175.00	112.7%	300,000.00	300,000.00	0.00	100.0%		
8470 · Ag Meeting Attend -Special	1,425.00	1,850.00	-425.00	77.03%	1,425.00	1,850.00	-425.00	77.03%	22,200.00	22,200.00	0.00	100.0%		
8471 · Ag Pool Expense	21,686.00	22,000.00	-314.00	98.57%	21,686.00	22,000.00	-314.00	98.57%	85,000.00	85,000.00	0.00	100.0%		
8485 · Ag Pool - Misc. Exp Ag Fund	0.00	100.00	-100.00	0.0%	0.00	100.00	-100.00	0.0%	400.00	400.00	0.00	100.0%		
8500 · Non-Ag PI-WM & Pool Admin	7,319.68	10,900.00	-3,580.32	67.15%	7,319.68	10,900.00	-3,580.32	67.15%	127,951.00	127,951.00	0.00	100.0%		
9400 · Depreciation Expense	0.00	0.00	0.00	0.0%	0.00	0.00	0.00	0.0%	0.00	0.00	0.00	0.0%		
9500 · Allocated G&A Expenditures	-29,847.64	-39,732.00	9,884.36	75.12%	-29,847.64	-39,732.00	9,884.36	75.12%	-476,762.00	-476,762.00	0.00	100.0%		
6900 · Optimum Basin Mgmt Plan	242,799.29	270,041.00	-27,241.71	89.91%	242,799.29	270,041.00	-27,241.71	89.91%	1,957,015.00	1,957,015.00	0.00	100.0%		
9501 · G&A Expenses Allocated-OBMP	9,653.38	10,528.00	-874.62	91.69%	9,653.38	10,528.00	-874.62	91.69%	126,325.00	126,325.00	0.00	100.0%		
7101 · Production Monitoring	6,455.24	6,606.00	-150.76	97.72%	6,455.24	6,606.00	-150.76	97.72%	78,073.00	78,073.00	0.00	100.0%		
7102 · In-line Meter Installation	0.00	358,849.00	-358,849.00	0.0%	0.00	358,849.00	-358,849.00	0.0%	378,428.00	378,428.00	0.00	100.0%		
7103 · Grdwtr Quality Monitoring	29,629.87	29,994.00	-364.13	98.79%	29,629.87	29,994.00	-364.13	98.79%	359,100.00	359,100.00	0.00	100.0%		
7104 · Gdwtr Level Monitoring	16,728.12	23,784.00	-7,055.88	70.33%	16,728.12	23,784.00	-7,055.88	70.33%	284,537.00	284,537.00	0.00	100.0%		
7105 · Sur Wtr Qual Monitoring	0.00	0.00	0.00	0.0%	0.00	0.00	0.00	0.0%	0.00	0.00	0.00	0.0%		
7106 · Wtr Level Sensors Installation	0.00	0.00	0.00	0.0%	0.00	0.00	0.00	0.0%	0.00	0.00	0.00	0.0%		
7107 · Ground Level Monitoring	29,827.06	77,947.00	-48,119.94	38.27%	29,827.06	77,947.00	-48,119.94	38.27%	333,683.00	333,683.00	0.00	100.0%		
				•	-			•				•		

CHINO BASIN WATERMASTER Budget vs. Actual Current Month, Year-To-Date and Fiscal Year-End

1/12th (8.33%) of the Total Budget

1/12th (8.33%) of the Total Budget

100% of the Total Budget

1			of July 2010	,,,,		and the second	fully 21 2010	-	Fin				
	Actual	For The Month		% of Dudge		ear-To-Date as o		N of Bulleti			of June 30, 2020		
	Actual	Budget	\$ Over(Under)	% of Budget	Actual	Budget	\$ Over(Under)	% of Budget	Projected	Budget	\$ Over(Under)	% of Budget	
7108 · Hydraulic Control Monitoring	20,689.85	28,999.00	-8,309.15	71.35%	20,689.85	28,999.00	-8,309.15	71.35%	135,837.00	135,837.00	0.00	100.0%	
7109 · Recharge & Well Monitoring Prog	0.00	2,105.00	-2,105.00	0.0%	0.00	2,105.00	-2,105.00	0.0%	25,260.00	25,260.00	0.00	100.0%	
7200 · PE2- Comp Recharge Pgm	315,431.28	319,195.00	-3,763.72	98.82%	315,431.28	319,195.00	-3,763.72	98.82%	1,425,415.00	1,425,415.00	0.00	100.0%	
7300 · PE3&5-Water Supply/Desalte	0.00	2,886.00	-2,886.00	0.0%	0.00	2,886.00	-2,886.00	0.0%	34,374.00	34,374.00	0.00	100.0%	
7400 · PE4- Mgmt Plan	27,270.55	220,365.00	-193,094.45	12.38%	27,270.55	220,365.00	-193,094.45	12.38%	328,338.00	328,338.00	0.00	100.0%	
7500 · PE6&7-CoopEfforts/SaltMgmt	1,186.38	89,329.00	-88,142.62	1.33%	1,186.38	89,329.00	-88,142.62	1.33%	223,318.00	223,318.00	0.00	100.0%	
7600 · PE8&9-StorageMgmt/Conj Use	1,899.29	1,960.00	-60.71	96.9%	1,899.29	1,960.00	-60.71	96.9%	23,168.00	23,168.00	0.00	100.0%	
7690 · Recharge Improvement Debt Pymt	633,440.00	2,268,221.70	-1,634,781.70	27.93%	633,440.00	2,268,221.70	-1,634,781.70	27.93%	2,268,221.70	2,268,221.70	0.00	100.0%	
7700 · Inactive Well Protection Prgm	0.00	41.00	-41.00	0.0%	0.00	41.00	-41.00	0.0%	500.00	500.00	0.00	100.0%	
9502 · G&A Expenses Allocated-Projects	20,194.26	29,204.00	-9,009.74	69.15%	20,194.26	29,204.00	-9,009.74	69.15%	350,437.00	350,437.00	0.00	100.0%	
Total Expense	1,613,992.64	4,020,469.70	-2,406,477.06	40.14%	1,613,992.64	4,020,469.70	-2,406,477.06	40.14%	10,924,787.70	10,924,787.70	0.00	100.0%	
Net Ordinary Income	-1,442,075.27	-3,848,563.70	2,406,488.43	37.47%	-1,442,075.27	-3,848,563.70	2,406,488.43	37.47%	-2,312,460.70	-2,312,460.70	0.00	100.0%	
								1				1	
Other Income								1					
4210 · Approp Pool-Replenishment	0.00	0.00	0.00	0.0%	0.00	0.00	0.00	0.0%	0.00	0.00	0.00	0.0%	
4220 · Non-Ag Pool-Replenishment	0.00	0.00	0.00	0.0%	0.00	0.00	0.00	0.0%	0.00	0.00	0.00	0.0%	
4225 · Interest Income	0.00	0.00	0.00	0.0%	0.00	0.00	0.00	0.0%	0.00	0.00	0.00	0.0%	
4226 · LAIF Fair Market Value	0.00	0.00	0.00	0.0%	0.00	0.00	0.00	0.0%	0.00	0.00	0.00	0.0%	
600 · Groundwater Sales	0.00	0.00	0.00	0.0%	0.00	0.00	0.00	0.0%	0.00	0.00	0.00	0.0%	
715 · Gain on Sale of Assets	0.00	0.00	0.00	0.0%	0.00	0.00	0.00	0.0%	0.00	0.00	0.00	0.0%	
Ral Other Income	0.00	0.00	0.00	0.0%	0.00	0.00	0.00	0.0%	0.00	0.00	0.00	0.0%	
Other Expense													
5010 · Groundwater Replenishment	31,147.31	0.00	31,147.31	100.0%	31,147.31	0.00	31,147.31	100.0%	31,147.31	0.00	31,147.31	100.0%	
5100 · Other Water Purchases	0.00	0.00	0.00	0.0%	0.00	0.00	0.00	0.0%	0.00	0.00	0.00	0.0%	
9200 · Interest Expense	0.00	0.00	0.00	0.0%	0.00	0.00	0.00	0.0%	0.00	0.00	0.00	0.0%	
9251 · Other Post Employment Benefits	0.00	0.00	0.00	0.0%	0.00	0.00	0.00	0.0%	0.00	0.00	0.00	0.0%	
9996 · Refund-Excess Reserves-Approp.	0.00	0.00	0.00	0.0%	0.00	0.00	0.00	0.0%	0.00	0.00	0.00	0.0%	
9997 · Refund-Excess Reserves-NonAg	0.00	0.00	0.00	0.0%	0.00	0.00	0.00	0.0%	0.00	0.00	0.00	0.0%	
9998 · Refund-Recharge Debt-Approp.	0.00	0.00	0.00	0.0%	0.00	0.00	0.00	0.0%	0.00	0.00	0.00	0.0%	
9999 · To/(From) Reserves	0.00	0.00	0.00	0.0%	0.00	0.00	0.00	0.0%	0.00	0.00	0.00	0.0%	
Total Other Expense	31,147.31	0.00	31,147.31	100.0%	31,147.31	0.00	31,147.31	100.0%	31,147.31	0.00	31,147.31	100.0%	
Net Other Income	-31,147.31	0.00	-31,147.31	100.0%	-31,147.31	0.00	-31,147.31	100.0%	-31,147.31	0.00	-31,147.31	100.0%	
Net Income	-1,473,222.58	-3,848,563.70	2,375,341.12	38.28%	-1,473,222.58	-3,848,563.70	2,375,341.12	38.28%	-2,343,608.01	-2,312,460.70	-31,147.31	101.35%	
	.,,				.,,	2,2 .3,000.70	2,5. 5,671112		2,5 .5,600.01		,,		
1													

Note: Please see the staff report (Financial Report-B5) for additional detailed information on the account categories.

CHINO BASIN WATERMASTER

I. CONSENT CALENDAR
C. OBMP SEMI-ANNUAL STATUS REPORTS 2019-1



CHINO BASIN WATERMASTER

9641 San Bernardino Road, Rancho Cucamonga, Ca 91730 Tel: 909.484.3888 Fax: 909.484.3890 www.cbwm.org

PETER KAVOUNAS, P.E. General Manager

STAFF REPORT

DATE:

September 19, 2019

TO:

Advisory Committee

SUBJECT:

OBMP Semi-Annual Status Report 2019-1 (Consent Calendar Item I.C.)

SUMMARY

<u>Issue</u>: Watermaster produces the Semi-Annual Optimum Basin Management Program (OBMP) Status Reports. The report for the period January to June 2019 has been drafted.

Recommendation: Recommend to the Watermaster Board to adopt the Semi-Annual OBMP Status Report 2019-1, along with filing a copy with the Court, subject to any necessary non-substantive changes.

<u>Financial Impact:</u> The costs of preparing the Semi-Annual OBMP Status Report and filing it with the Court are included in the Watermaster budget.

Future Consideration

Advisory Committee – September 19, 2019: Advice and assistance

Watermaster Board - September 26, 2019: Approval [Discretionary Function]

ACTIONS:

Appropriative Pool – September 12, 2019: Unanimously recommended Advisory Committee to recommend to the Watermaster Board to approve and file with the Court

Non-Agricultural Pool – September 12, 2019: Unanimously recommended its representatives to support at Advisory Committee and Watermaster Board subject to changes they deem appropriate

Agricultural Pool – September 12, 2019: Unanimously recommended Advisory Committee to recommend to the Watermaster Board to approve and file with the Court

Advisory Committee - September 19, 2019:

Watermaster Board - September 26, 2019:

Watermaster's function is to administer and enforce provisions of the Judgment and subsequent orders of the Court, and to develop and implement an Optimum Basin Management Program

BACKGROUND

OBMP Semi-Annual Status Report 2019-1 covers the period from January to June 2019. The report describes work conducted, and the current status of the nine Program Elements of the Optimum Basin Management Program during the six-month period.

DISCUSSION

OBMP Semi-Annual Status Report 2019-1 has been drafted. Once adopted by the Board, the OBMP Semi-Annual Status Report will be filed with the Court.

The item was presented to the three Pool Committees on September 12, 2019. The three Committees unanimously recommended Advisory Committee to recommend to the Watermaster Board to approve the OBMP Semi-Annual Status Report 2019-1 and filing it with the Court subject to any necessary non-substantive changes.

ATTACHMENTS

 OBMP Semi-Annual Status Report 2019-1 https://cbwm.syncedtool.com/shares/file/f211e8e70f679d/

OBMP Semi-Annual Status Report 2019-1 (click on link below to access):

https://cbwm.syncedtool.com/shares/file/f211e8e70f679d/

CHINO BASIN WATERMASTER

- I. CONSENT CALENDAR
 - D. FISCAL YEAR 2018/19 BUDGET TRANSFER (FORM T-19-06-01)



CHINO BASIN WATERMASTER

9641 San Bernardino Road, Rancho Cucamonga, Ca 91730 Tel: 909.484.3888 Fax: 909.484.3890 www.cbwm.org

PETER KAVOUNAS, P.E. General Manager

STAFF REPORT

DATE:

September 19, 2019

TO:

Advisory Committee

SUBJECT:

Fiscal Year 2018/19 Budget Transfer (Form T-19-06-01) (Consent Calendar Item I.D.)

SUMMARY

Issue: Approve Fiscal Year 2018/19 Budget Transfer (Form T-19-06-01).

Recommendation: Approve Fiscal Year 2018/19 Budget Transfer (Form T-19-06-01) as presented.

Financial Impact: No financial impact. The Fiscal Year 2018/19 Budget Transfer (Form T-19-06-01) is a reallocation of approved budgeted funds and does not have any financial impact on the total FY 2018/19 "Amended" budget of \$13,655,365.07 which includes \$4,728,140.07 of Carry-Over funding.

Future Consideration

Advisory Committee - September 19, 2019: Approval

Watermaster Board - September 26, 2019: Adoption (Advisory Committee approval required)

Appropriative Pool - September 12, 2019: Unanimously recommended Advisory Committee approval

Non-Agricultural Pool - September 12, 2019: Unanimously approved recommendation as presented and directed the Pool representatives to support at the Advisory Committee and Watermaster Board meetings subject to changes which they deem

Agricultural Pool - September 12, 2019: Unanimously recommended Advisory Committee approval Advisory Committee – September 19, 2019: Watermaster Board – September 26, 2019:

Watermaster's function is to administer and enforce provisions of the Judgment and subsequent orders of the Court, and to develop and implement an Optimum Basin Management Program

BACKGROUND

Utilizing the Watermaster's accounting software (Intuit QuickBooks Enterprise Solutions 18.0), on a continuing basis the Watermaster staff reviews the budget vs. actual reports and ensures that adequate budget and funds are maintained. Watermaster also provides monthly financial reports to keep all parties apprised of the actual and projected total expenses for the current fiscal year. Watermaster also provides a process for reallocating budget to other expense categories to provide continued funding, or amending the approved budget to ensure the categories are funded properly, as approved by the Watermaster Board on February 28, 2008.

BUDGET TRANSFERS:

With regards to the process of budget transfers, the following information is provided:

The Chino Basin Watermaster budget has four main budget categories:

- General & Administrative Expenses
- Optimum Basin Management Program Expenses
- Project Expenditures
- Other Income/Expenses

The Watermaster General Manager has authority to transfer funds within the main budget categories up to \$25,000 without Board approval. However, to allow for full transparency in the process, the Pools, Advisory Committee, and the Board will be informed of all budget transfers less than \$25,000.

Budget transfers greater than \$25,000 within the same categories must be formally recommended for approval by the Pools, approved by the Advisory Committee, and approved by the Board. If there are insufficient funds within same category, the Watermaster General Manager may propose a transfer from one main category to another. All budget transfers from one main category to another, regardless of the amount, require recommended approval by the Pools, approval by the Advisory Committee, and approval by the Board.

All budget transfers are processed in and recorded in the accounting system.

DISCUSSION

Fiscal Year 2018/19 Budget Transfer (Form T-19-06-01)

The attached Fiscal Year 2018/19 Budget Transfer (Form T-19-06-01) is provided as documentation to clearly show which general ledger accounts are being reduced and which general ledger accounts are being increased. Fiscal Year 2018/19 Budget Transfer (Form T-19-06-01) is reallocating existing approved budget dollars between Watermaster accounts as needed at the fiscal year-end June 30, 2019. The Fiscal Year 2018/19 Budget Transfer (Form T-19-06-01) is a "net zero" document, which means the budget reductions of \$449,200 and budget additions of \$449,200 within the general ledger accounts are equal. There is no change to the overall budget as a result of Fiscal Year 2018/19 Budget Transfer (Form T-19-06-01) and no new funds or assessments are required. The effective date of the Fiscal Year 2018/19 Budget Transfer (Form T-19-06-01) will be June 30, 2019 and all adjustments will be recorded within the June 2019 accounting period.

The general ledger accounts increased by Fiscal Year 2018/19 Budget Transfer (Form T-19-06-01) are as follows:

- 1. Business Insurance Package expenses (account 6085) in the amount of \$8,000
- 2. BHFS Legal Miscellaneous expenses (account 6078) in the amount of \$317,000
- 3. Agricultural Pool Legal Services expenses (account 8467) in the amount of \$124,200

The total amount of the account increases is 449,200 (8,000 + 317,000 + 124,200 = 449,200).

Watermaster's function is to administer and enforce provisions of the Judgment and subsequent orders of the Court, and to develop and implement an Optimum Basin Management Program The general ledger accounts decreased by Fiscal Year 2018/19 Budget Transfer (Form T-19-06-01) are from the following areas of the FY 2018/19 expense budget:

- 1. Temporary Services Administrative expenses (account 6017) in the amount of \$8,000
- 2. BHFS Legal Advisory Committee expenses (account 6275) in the amount of \$5,500
- 3. BHFS Legal Board Workshops expenses (account 6375.1) in the amount of \$11,500
- 4. BHFS Legal Appropriative Pool expenses (account 8375) in the amount of \$10,000
- 5. BHFS Legal Agricultural Pool expenses (account 8475) in the amount of \$10,000
- 6. BHFS Legal Non-Agricultural Pool expenses (account 8575) in the amount of \$10,000
- 7. BHFS Legal Storage Agreements expenses (account 6907.4) in the amount of \$71,000
- 8. BHFS Legal SGMA Compliance expenses (account 6907.44) in the amount of \$67,000
- 9. BHFS Legal OBMP Update expenses (account 6907.45) in the amount of \$51,000
- 10. OBMP Material Physical Injury Requests expenses (account 6906.74) in the amount of \$46,000
- 11. Comprehensive Recharge Engineering Services (account 7202.2) in the amount of \$35,000
- 12. Agricultural Pool Special Projects Fund (account 8471) in the amount of \$70,500
- 13. Agricultural Pool Meeting Compensation expenses (account 8470) in the amount of \$7,700
- 14. Ground Level Monitoring Pomona Monitoring (account 7107.64) in the amount of \$46,000

The total amount of the account decreases is \$449,200 (\$8,000 + \$5,500 + \$11,500 + \$10,000 + \$

The Approved "Amended" Budget for FY 2018/19 of \$13,655,365.07 (which includes the additional "Carry Over" funding of \$4,728,140.07) was <u>NOT</u> increased with the Fiscal Year 2018/19 Budget Transfer (Form T-19-06-01).

SOURCES OF FUNDING:

Administrative Expenses - \$8,000

Various Watermaster Administrative expenses were below budget as of June 30, 2019. Specifically, the Temporary Services - Administrative expenses (account 6017) with an approved budget balance of \$21,000 was available for transfer. The funding required for the over budget Administrative category was \$8,000 so the remaining balance of \$13,000 remained on the account and was unused (\$21,000 - \$8,000 = \$13,000).

The amount of \$8,000 is available for use as of June 30, 2019.

BHFS Legal - Various Accounts of \$236,000

Various BHFS Legal Service expenses were below budget as of June 30, 2019. These accounts are the BHFS Legal - Advisory Committee expenses (account 6275) with an available balance of \$5,500; BHFS Legal - Board Workshops expenses (account 6375.1) with an available balance of \$11,500; BHFS Legal - Appropriative Pool expenses (account 8375) with an available balance of \$10,000; BHFS Legal - Agricultural Pool expenses (account 8475) with an available balance of \$10,000; BHFS Legal - Non-Agricultural Pool expenses (account 8575) with an available balance of \$10,000; BHFS Legal - Storage Agreements expenses (account 6907.4) with an available balance of \$71,000; BHFS Legal - SGMA Compliance expenses (account 6907.44) with an available balance of \$67,000; and BHFS Legal - OBMP Update expenses (account 6907.45) with an available balance of \$51,000.

The combination of these eight BHFS accounts in the amount of \$236,000 (\$5,500 + \$11,500 + \$10,000 + \$10,000 + \$10,000 + \$71,000 + \$67,000 + \$51,000 = \$236,000) are available for use as of June 30, 2019.

Wildermuth Environmental, Inc. - Various Accounts of \$81,000

Various Wildermuth Environmental, Inc. Engineering Services expenses were below budget as of June 30, 2019. These accounts are the OBMP - Material Physical Injury Requests expenses (account 6906.74) with an available balance of \$66,280; and the Comprehensive Recharge - Engineering Services expenses (account 7202.2) with an available balance of \$68,947. Only a portion of the available budget balance in the amount of \$135,227 (\$66,280 + \$68,947 = \$135,227) was used to fund the \$81,000 shortfall. The remaining balance of \$54,227 remained on the accounts and was unused (\$135,227 - \$81,000 = \$54,227).

The combination of the two Wildermuth Environmental, Inc. accounts in the amount of \$81,000 (\$46,000 + \$35,000 = \$81,000) are available for use as of June 30, 2019.

Agricultural Pool Special Projects of \$70,500 and Agricultural Pool Meeting Compensation of \$7,700

The FY 2018/19 amended budget for the Agricultural Pool Special Projects (account 8471) was funded at \$85,000. During the fiscal year, expenses of \$14,018 were recorded for the FY 2018/19 Middle Santa Ana River Pathogen TMDL Task Force Cost Share Project, leaving an available balance of \$70,982 in the account (\$85,000 - \$14,018 = \$70,982). There are no further expenses for FY 2018/19 for this account.

The Agricultural Pool Meeting Compensation (account 8470) was funded at \$22,200. During the fiscal year, expenses of \$14,425 were recorded for Agricultural Pool Meeting Compensation, leaving an available balance of \$7,775 in the account (\$22,200 - \$14,425 = \$7,775). There are no further expenses for FY 2018/19 for this account.

The combination of these two Agricultural Pool accounts in the amount of \$78,200 (\$70,500 + \$7,700 = \$78,200) are available for use as of June 30, 2019.

OBMP Expenses - \$46,000

Various Watermaster OBMP expenses were below budget as of June 30, 2019. Specifically, the Ground Level Monitoring - Pomona Monitoring expenses (account 7107.64) with an approved budget balance of \$72,000 was available for transfer. The funding required for the additional Agricultural Pool Legal Services expenses were \$46,000. Only a portion of the available \$72,000 was used to fund the shortfall, so the remaining balance of \$26,000 remained on the account and was unused (\$72,000 - \$46,000 = \$26,000).

The amount of \$46,000 is available for use as of June 30, 2019.

USES OF FUNDING:

Business Insurance Package - Administrative of \$8,000

The FY 2018/19 Business Insurance Package budget (account 6085) was originally approved at \$30,315. Since August 2018, the Business Insurance expenses (6080's) have been over budget by approximately \$8,000 as a result of the additional coverage for Environmental and Pollution Liability as recommended by our broker, for water sampling activities within the basin by the Watermaster staff. The Environmental Pollution Liability coverage was not anticipated, and not budgeted for in the FY 2018/19 budget. As mentioned earlier, since August 2018, this shortfall has been reported in the B-5 Financial Reports provided each month as part of Financial Reports Package.

During the preliminary financial closing, it was determined that the year-to-date expenses as of June 30, 2019 for the category of Business Insurance Package was over budget by \$8,000 and needed additional funding. The transfer of budget funds in the amount of \$8,000 will correct the budget shortfall.

BHFS-Legal-Miscellaneous of \$317,000

The Watermaster Legal Services budget was developed jointly by the Watermaster staff and Brownstein Hyatt Farber Schreck staff with specific assumptions regarding the tasks and legal activities that would

occur during FY 2018/19. The total legal services budget was developed by multiplying the number of hours that would be required to complete the specific tasks by the hourly rate. The "Approved" budget was adopted for the original amount of \$963,028. The total BHFS Legal Services budget (consolidating the three categories of Watermaster Administrative Legal Services of \$156,015, Pool/Advisory/Board Meeting legal expenses of \$192,713, and OBMP legal expenses of \$614,300) is the consolidated budgeted amount of \$963,028 (\$156,015 + \$192,713 + \$614,300 = \$963,028).

During the preliminary financial closing of the year-to-date expenses as of June 30, 2019, two of the three BHFS legal categories were under budget, while one category was over budget. The two categories of BHFS legal expenses which were under budget were: (1) the Pools/Advisory/Board legal expenses under budget by \$51,877; and (2) the OBMP Legal expenses under budget by \$189,144. The category over budget was the Administrative legal services (6070's) which were over budget by \$316,651. As a result, a budget transfer of \$317,000 was required. The transfer of funds in the amount of \$317,000 from the following accounts corrected the budget shortfall: (1) the transfer of funds from the BHFS Legal - Advisory Committee expenses (account 6275) in the amount of \$5,500; (2) the transfer of funds from the BHFS Legal - Board Workshops expenses (account 6375.1) in the amount of \$11,500; (3) the transfer of funds from the BHFS Legal - Appropriative Pool expenses (account 8375) in the amount of \$10,000; (4) the transfer of funds from the BHFS Legal - Agricultural Pool expenses (account 8475) in the amount of \$10,000; (5) the transfer of funds from the BHFS Legal - Non-Agricultural Pool expenses (account 8575) in the amount of \$10,000; (6) the transfer of funds from the BHFS Legal - Storage Agreements expenses (account 6907.4) in the amount of \$71,000; (7) the transfer of funds from the BHFS Legal - SGMA Compliance expenses (account 6907.44) in the amount of \$67,000; (8) the transfer of funds from the BHFS Legal - OBMP Update expenses (account 6907.45) in the amount of \$51,000; (9) the transfer of funds from the OBMP - Material Physical Injury Requests expenses (account 7202.2) in the amount of \$46,000; and (10) the transfer of funds from the Comprehensive Recharge - Engineering Services expenses (account 7202.2) in the amount of \$35,000 (\$5,500 + \$11,500 + \$10,000 + \$10,000 + \$10,000 + \$71,000 + \$67,000 + \$51,000 + \$46,000 + \$35,000 = \$317,000.

Agricultural Pool Legal Services of \$124,200

The FY 2018/19 Agricultural Pool Legal Services budget (account 8467) was originally approved at \$205,000. The annual Agricultural Pool Legal Services budget was equally divided into 12 months and allocated to the FY 2018/19 budget, by month. Watermaster has been consistently reporting an over budget as a result of ongoing legal activities in this area for the entire fiscal year. During the preliminary financial closing, it was determined that the year-to-date expenses as of June 30, 2019 for the category of Agricultural Pool Legal Services was over budget by \$124,200 and needed additional funding. The transfer of budget funds in the amount of \$124,200 from the following accounts corrected the budget shortfall: (1) the transfer of funds from the Agricultural Pool Special Projects expenses (account 8471) in the amount of \$70,500; (2) the transfer of funds from the Agricultural Pool Meeting Compensation expenses (account 8470) in the amount of \$7,700; and the transfer of funds from the Ground Level Monitoring - Pomona Monitoring expenses (account 7107.64) in the amount of \$46,000 (\$70,500 + \$7,700 + \$46,000 = \$124,200).

ATTACHMENT

1. Fiscal Year 2018/19 Budget Transfer (Form T-19-06-01)



CHINO BASIN WATERMASTER FISCAL YEAR 2018/19 BUDGET TRANSFER (FORM T-19-06-01)

To: All Parties

F	1 1 0 1 1 0	FO D (0 1 1 10 0010	E: 11/	0040440
From:	Joseph S. Joswiak, C	FO Date:	September 12, 2019	Fiscal Year:	2018/19

Describe reason for the transfer between budget categories here: To facilitate the close of the fiscal year-end as of June 30, 2019, a Fiscal Year 2018/19 Budget Transfer (Form T-19-06-01) is required to reallocate the approved FY 2018/19 budget between several Watermaster budget accounts as follows: (1) One Administrative category required additional funding totaling \$8,000. The Administrative category was for the unbudgeted expense of the Environmental Pollution Liability coverage in the amount of \$8,000 under account (6085). The funding of \$8,000 was reallocated from another Administrative account (6017). (2) The BHFS Legal Administrative account (6078) required a funding adjustment in the amount of \$317,000. The BHFS overall budget increased from \$963,028 to \$1,044,028 which is an overall increase of \$81,000. (3) The Agricultural Pool Legal Services budget required additional funding of \$124,200 which increased the Agricultural Pool Legal Services budget from \$205,0000 to \$329,200. The overall Watermaster FY 2018/19 "Amended" Budget of \$13,655,365.07 (which includes \$4,728,140.07 of Carry-Over funding) was not increased as a result of the Fiscal Year 2018/19 Budget Transfer (Form T-19-06-01). No additional funding is required.

Line Item Description	Account Num	ber		Amount		
Temporary Services - Administrative	6017	Admin	\$	(8,000.00)	\$ (8,00	0.00
BHFS Legal - Advisory Committee	6275	Legal	\$	(5,500.00)		
BHFS Legal - Board Workshops	6375.1	Legal	\$	(11,500.00)		
BHFS Legal - Appropriative Pool	8375	Legal	\$	(10,000.00)		
BHFS Legal - Agricultural Pool	8475	Legal	\$	(10,000.00)		
BHFS Legal - Non-Ag Pool	8575	Legal	\$	(10,000.00)		
BHFS Legal - Storage Agreements	6907.4	Legal	\$	(71,000.00)		
BHFS Legal - SGMA Compliance	6907.44	Legal	\$	(67,000.00)		
BHFS Legal - OBMP Update	6907.45	Legal	\$	(51,000.00)		
OBMP-Material Physical Injury Requests	6906.74	WEI	\$	(46,000.00)		
Comprehensive Recharge - Eng. Services	7202.2	WEI	\$	(35,000.00)	\$ (317,00	0.00
Agricultural Pool Special Projects Fund	8471	Ag Pool	\$	(70,500.00)		
Agricultural Pool Meeting Compensation	8470	Ag Pool	\$	(7,700.00)		
Ground Level Monitoring-Pomona Monitoring	7107.64	OBMP	\$	(46,000.00)	\$ (124,20	0.00
Total Amount of Budget To Transfer "OUT"			\$	(449,200.00)		
Budgetary account addition						
Business Insurance Package - Administrative	6085	Admin	\$	8,000.00	\$ 8,00	0.00
BHFS Legal - Miscellaneous	6078	Legal	\$	317,000.00	\$ 317,00	0.00
Agricultural Pool Legal Services	8467	Ag Pool	\$	124,200.00	\$ 124,20	0.00
Total Amount of Budget To Transfer "IN"	·		\$	449,200.00		
	Net Transfe	er Amount	\$	_		
Transfer Procedure 1. Staff brings the transfer request to the Pools, Advisory Committee,	and Board for information purposes if	Finan	ce Use	e Only		
the transfer is under \$25,000. Transfers over \$25,000 within the sa recommended for approval by the Pools, approved by the Advisor	me budget category must be formally	Date Board Appr	oved			
Board. Transfers between budget categories, regardless of amour the Pools, approval by the Advisory Committee, and approval by the l	t, require recommended approval by	Finance Log #				
Once the form has been completed by the CFO, and approved Financal Officer will prepare and process the budget transfer in the action of the complete of	by the board if required, the Chief	Date Posted Posted By				
A log will be maintained by the CFO detailing the transfer.		Approved by				

CHINO BASIN WATERMASTER

II. BUSINESS ITEMS

A. REVISED 2014/15 THROUGH 2018/19 ASSESSMENT PACKAGES



CHINO BASIN WATERMASTER

9641 San Bernardino Road, Rancho Cucamonga, Ca 91730 Tel: 909.484.3888 Fax: 909.484.3890 www.cbwm.org

PETER KAVOUNAS, P.E. General Manager

STAFF REPORT

DATE:

September 19, 2019

TO:

Advisory Committee

SUBJECT:

Revised 2014/15 through 2018/19 Assessment Packages (Business Item II.A.)

SUMMARY

<u>Issue</u>: The Chino Basin Watermaster 2014/15 through 2018/19 Assessment Packages need to be revised based on the April 28, 2017 and March 15, 2019 court orders.

<u>Recommendation:</u> Approve the Revised 2014/15 through 2018/19 Assessment Packages along with the assessment of Desalter Replenishment Obligation.

<u>Financial Impact:</u> The five Revised Assessment Packages will: 1) reallocate the original assessments amongst the Appropriators; and 2) allocate the assessments for any residual desalter replenishment obligation balance. Assessments will be levied immediately following Watermaster Board's approval of the five Revised Assessment Packages. Refunds will be issued once all assessments have been collected.

Future Consideration

Advisory Committee - September 19, 2019: Approval

Watermaster Board - September 26, 2019: Approval [Advisory Committee Approval Required]

ACTIONS:

Appropriative Pool – September 12, 2019: Unanimously recommended Advisory Committee to approve

Non-Agricultural Pool – September 12, 2019: Unanimously recommended its representatives to support at Advisory Committee
and Watermaster Board subject to changes they deem appropriate

Agricultural Pool - September 12, 2019: Unanimously recommended Advisory Committee to approve

Advisory Committee – September 19, 2019: Watermaster Board – September 26, 2019:

Watermaster's function is to administer and enforce provisions of the Judgment and subsequent orders of the Court, and to develop and implement an Optimum Basin Management Program

BACKGROUND

Watermaster issues an Assessment Package annually based on production during the previous production year (July 1 through June 30). Production information is generally collected quarterly, and other necessary information is collected annually. Assessments create funds that are used during the current fiscal year for budgeted expenses, including purchase of water to meet replenishment obligations. Assessments are based on the approved budget allocated across the total assessable production in the Basin.

Assessment Packages were issued annually while the Safe Yield recalculation was being considered by the Parties and the Court. The Court's April 28, 2017 Order was appealed and has since been resolved, concluding the 2011 Safe Yield recalculation process. The Court's March 15, 2019 Order directs Watermaster to implement the agreed upon changes by the Appropriative Pool to previously approved Assessment Packages beginning with the 2014/15 Assessment Package.

DISCUSSION

On April 28, 2017, the Court issued an order which beginning on July 1, 2014 with the 2015/16 Assessment Package: 1) lowers the total Appropriative Pool's annual Operating Safe Yield (OSY) from 54,834 AF to 49,834 AF, allocated to each Party based on their percentage of Operating Safe Yield; and 2) changes the priority of Land Use Conversion (LUC) in the calculation of Agricultural Pool Safe Yield reallocation from being equal in priority to Early Transfer (ET), to having priority ahead of ET. These two changes create the need to change the prior assessment packages to:

- Reflect the lower OSY;
- Modify the Agricultural Pool reallocation to the Appropriative Pool Parties to first backfill the OSY reductions; and
- Further modify the Agricultural Pool reallocation to the Appropriative Pool Parties to reflect LUC priority over ET.

On March 15, 2019, the Court issued an order that directs Watermaster to implement the Parties' agreed upon procedures regarding: 1) the Desalter Replenishment Obligation (DRO) beginning with the 2014/15 Assessment Package; and 2) the Agricultural Pool Safe Yield reallocation method beginning with the 2015/16 Assessment Package. Based on this Order, Watermaster: revised the 2014/15 Assessment Package to include the allocation of DRO only; and revised the 2015/16 through 2018/19 Assessment Packages to include the allocation of DRO as well as the implementation of the new OSY and Ag Pool Safe Yield reallocation method.

The implementation of the new OSY and Agricultural Pool Safe Yield reallocation method beginning with the 2015/16 Assessment Package caused the production right of each Appropriator to change from what it was in the previously approved Assessment Packages. This change resulted in a shift of assessments allocated to the Appropriators in each revised Assessment Package while the total annual assessment remains unchanged. The change in assessments is summarized in Attachment 6. The change in each Appropriator's production right also caused the under-produced water that is put into Excess Carry Over Storage Account and/or carried over to the proceeding Assessment Year's annual account to shift. The change also required Watermaster to re-evaluate Water Transactions from production years 2014/15 through 2017/18, specifically those that were from "annual account first, then any additional from storage", as well as those that qualify for the 85/15 Rule. Parties with no share of OSY were not affected by this implementation.

In addition to the Court Order required changes, several other changes have been incorporated to the revised Assessment Packages. One of those changes is how the Exhibit "G" water purchases were handled in the original 2014/15 and 2015/16 Assessment Packages. The Exhibit "G" water purchases in these two years were not treated as Two-Party Transactions and consequently, the 85/15 Rule was not properly applied. It was later applied, and the adjustments were made in the original 2016/17 Assessment Package.

In the Revised 2014/15 Assessment Package, no change was made regarding the Exhibit "G" purchases. In the Revised 2015/16 Assessment Package, the 2015/16 assessment year Exhibit "G" purchases were re-entered as water transactions and the 85/15 Rule was subsequently properly applied. In the Revised 2016/17 Assessment Package, the included adjustments now only reflect the 85/15 Rule application to the assessment year 2014/15 Exhibit "G" water purchases. In accordance with direction from the Appropriative Pool, the Exhibit "G" water purchases were not re-evaluated and the cost per acre-foot as well as the volume were not changed.

Additionally, the Revised Assessment Packages incorporate the structural and formatting changes of the last approved Assessment Package from November 2018. They also include new pages that summarize DRO as well as a newly designed Assessment Calculation page. Other changes include the removal of the Desalter Induced Recharge (DIR), another reduction of OSY in the Revised 2018/19 Assessment Package from 49,834 AF to 44,834 AF due to the exhaustion of 1978 Judgment approved overdraft, and the removal of Stormwater New Yield. Stormwater New Yield will be shown in the Revised Assessment Packages with all zeroes, and it will not be shown in the next Assessment Package after the revision process has completed.

And finally, a procedure where Watermaster reaches out to the Appropriative Pool members to seek guidance on how each member would like to have their share of DRO satisfied has been developed. For each of the five Assessment Packages, storage account balances and DRO summaries were sent along with a newly developed form for satisfying DRO to all Appropriative Pool members. Most of the members have responded and the storage account balances were adjusted accordingly in the revised Assessment Packages. At the end of the revision process, four parties are left with residual DRO balance. These parties will be assessed for the balance based on the current replenishment rate of \$731 MWD Full Service Untreated Tier 1 rate, \$2 OCWD connection fee, and \$10 TVMWD surcharge. For future Assessment Packages, this new procedure will be incorporated with the Water Activity Reports process.

Immediately following the issuance of the March 15, 2019 Court Order, Watermaster began the revision process of the last five previously approved Assessment Packages. Watermaster started the process by reaching out to the Six Parties to the Appeal for guidance in implementing the Appropriative Pool's agreed upon changes. Once implemented, Watermaster invited the Six Parties to the Appeal to a meeting to review and confirm the changes. After confirming the changes, Watermaster continued the revision process with valuable feedback from the Six Parties.

In April 2019, Watermaster developed and executed for the first time a process of reaching out to the Appropriative Pool members regarding their share and handling of DRO. In May 2019, the revision to the 2014/15 and 2015/16 Assessment Packages were completed. Watermaster held an Assessment Package Workshop for the first two Revised Assessment Packages on June 6, 2019. Two changes resulted from the Workshop: a correction in the column headings on Page 12.1; and an added footnote on Page 21.1 regarding the Fontana Union Water Company's water transfer to satisfy DRO.

In June 2019, the Revised 2014/15 and 2015/16 Assessment Packages were presented to the Pool Committees for consideration. The Agricultural and Appropriative Pools unanimously recommended Advisory Committee to approve, and the Non-Agricultural Pool unanimously recommended its representatives to support at the Advisory Committee meeting subject to changes which they deem appropriate.

In July 2019, Watermaster completed the fifth and final outreach of the revision process to the Appropriative Pool members regarding their share and handling of DRO. After this completion, Watermaster staff performed a thorough review of the five revised Assessment Packages while at the same time, worked through a variety of issues brought up by several parties. This part of the process continued throughout July and into August. Once the issues were resolved and the reviews completed, all five Revised Assessment Packages drafts were released to all parties on August 9, 2019.

On August 28, 2019, Watermaster held a workshop on all five Revised Assessment Packages. Various topics were covered which included the impacts from the Court Orders, the Desalter Replenishment Obligations, the revision process, and other changes/corrections since the June 6, 2019 workshop and last year's approved Assessment Package. Attendees were also given the opportunity to address any issues and provide any feedback. Questions were presented by several of the attendees and they were addressed during the workshop.

Since their initial unanimous recommendations by the Pools in June, the Revised 2014/15 and 2015/16 Assessment Packages had several corrections. They include various grammatical/spelling corrections as well as a correction in the Production Year 2016/17 Remaining Desalter Replenishment Obligation volume shown on Page 18.1. Because of these corrections, the Revised 2014/15 and 2015/16 Assessment Packages are being presented again to the Pool Committees along with the remaining three Revised Assessment Packages for consideration. Following the recommendation to approve by all three Pool Committees, all five Revised Assessment Packages will then be presented at once to the Advisory Committee and Watermaster Board for approval and for the authority to levy necessary assessment. Watermaster plans to levy any necessary assessments for all outstanding obligations that result from the revision of all five prior Assessment Packages following Board approval (Attachment 6). Refunds will be issued once all assessments have been collected.

The item was presented to the three Pool Committees on September 12, 2019. The three Committees unanimously recommended Advisory Committee to approve the Revised 2014/15 through 2018/19 Assessment Packages.

ATTACHMENTS

- Revised 2014/15 Assessment Package (DRAFT) https://cbwm.syncedtool.com/shares/file/c90e42e18e2f90/
- Revised 2015/16 Assessment Package (DRAFT) https://cbwm.syncedtool.com/shares/file/a313b3ea35396e/
- Revised 2016/17 Assessment Package (DRAFT) https://cbwm.syncedtool.com/shares/file/0a3ae85df52289/
- Revised 2017/18 Assessment Package (DRAFT) https://cbwm.syncedtool.com/shares/file/62cf11ae2ab4a2/
- Revised 2018/19 Assessment Package (DRAFT) https://cbwm.syncedtool.com/shares/file/cd6121ca4fb1f2/
- 6. Revised 2014-15 through 2018-19 Assessment Packages Assessment Changes and DRO Assessments

Revised 2014/15 Assessment Package (DRAFT) (click on link below to access):

https://cbwm.syncedtool.com/shares/file/c90e42e18e2f90/

Revised 2015/16 Assessment Package (DRAFT) (click on link below to access):

https://cbwm.syncedtool.com/shares/file/a313b3ea35396e/

Revised 2016/17 Assessment Package (DRAFT) (click on link below to access):

https://cbwm.syncedtool.com/shares/file/0a3ae85df52289/

Revised 2017/18 Assessment Package (DRAFT) (click on link below to access):

https://cbwm.syncedtool.com/shares/file/62cf11ae2ab4a2/

Revised 2018/19 Assessment Package (DRAFT) (click on link below to access):

https://cbwm.syncedtool.com/shares/file/cd6121ca4fb1f2/

Revised 2014-15 through 2018-19 Assessment Packages - Assessment Changes and DRO Assessments

Due to the March 15, 2019 Court Order

				Net Changes						Fi	nal Assessments	
Party	2015/2016 Assmnt Pckg	2016/2017 Assmnt Pckg		2017/2018 Assmnt Pckg		2018/2019 Assmnt Pckg		Total	DRO Assessments		Grand Total Invoice/ (Refund)	Status
Arrowhead Mtn Spring Water Co	\$ -	\$ -	\$	-	\$	-	\$	-	\$ -	\$	-	-
CalMat Co. (Appropriative)	\$ -	\$ -	\$	-	\$	-	\$	-	\$ -	\$	-	-
Chino Hills, City of	\$ 207.34	\$ 2,484.46	\$	202.84	\$	407.25	\$	3,301.89	\$ -	\$	3,301.89	INVOICE
Chino, City of	\$ 15,811.63	\$ 9,801.64	\$	18,479.37	\$	29,795.84	\$	73,888.48	\$ -	\$	73,888.48	INVOICE
Cucamonga Valley Water District	\$ (4,367.59)	\$ (87,043.40)	\$	(5,101.13)	\$	(6,883.83)	\$	(103,395.95)	\$ -	\$	(103,395.95)	REFUND
Desalter Authority	\$ -	\$ -	\$	-	\$	-	\$	-	\$ -	\$	-	-
Fontana Union Water Company	\$ (8,375.06)	\$ (4,986.30)	\$	(9,579.73)	\$	(15,584.47)	\$	(38,525.56)	\$ -	\$	(38,525.56)	REFUND
Fontana Water Company	\$ 6,837.48	\$ 27,198.71	\$	7,410.35	\$	10,201.37	\$	51,647.91	\$ -	\$	51,647.91	INVOICE
Fontana, City of	\$ -	\$ -	\$	-	\$	-	\$	-	\$ -	\$	-	-
Golden State Water Company	\$ (599.40)	\$ 840.19	\$	(688.96)	\$	(1,020.33)	\$	(1,468.50)	\$ -	\$	(1,468.50)	REFUND
Jurupa Community Services District	\$ 33,989.83	\$ 33,395.77	\$	38,387.80	\$	61,305.94	\$	167,079.34	\$ -	\$	167,079.34	INVOICE
Marygold Mutual Water Company	\$ (858.56)	\$ (511.17)	\$	(982.06)	\$	(1,597.69)	\$	(3,949.48)	\$ -	\$	(3,949.48)	REFUND
Monte Vista Irrigation Company	\$ (886.56)	\$ (527.83)	\$	(1,014.16)	\$	(1,649.79)	\$	(4,078.34)	\$ -	\$	(4,078.34)	REFUND
Monte Vista Water District	\$ (6,751.11)	\$ 8,138.67	\$	(7,619.22)	\$	(12,204.96)	\$	(18,436.62)	\$ -	\$	(18,436.62)	REFUND
NCL Co, LLC	\$ -	\$ -	\$	-	\$	-	\$	-	\$ -	\$	-	-
Niagara Bottling, LLC	\$ -	\$ -	\$	-	\$	-	\$	_	\$ 62,092.43	\$	62,092.43	INVOICE
Nicholson Trust	\$ (5.02)	\$ (2.98)	\$	(5.74)	\$	(9.39)	\$	(23.13)	\$ 823.89	\$	800.76	INVOICE
Norco, City of	\$ (264.40)	\$ (157.39)	\$	(302.41)	\$	(491.96)	\$	(1,216.16)	\$ -	\$	(1,216.16)	REFUND
Ontario, City of	\$ (10,128.33)	\$ 20,540.97	\$	(11,370.03)	\$	(17,000.25)	\$	(17,957.64)	\$ -	\$	(17,957.64)	REFUND
Pomona, City of	\$ (14,695.31)	\$ (8,749.27)	\$	(16,809.15)	\$	(27,345.44)	\$	(67,599.17)	\$ -	\$	(67,599.17)	REFUND
San Antonio Water Company	\$ (2,098.71)	\$ 306.83	\$	(2,304.23)	\$	(3,724.97)	\$	(7,821.08)	\$ 	\$	(7,821.08)	REFUND
San Bernardino, County of (Shooting Park)	\$ (0.92)	\$ 13.51	\$	(1.12)	\$	(1.32)	\$	10.15	\$ 1,121.49	\$	1,131.64	INVOICE
Santa Ana River Water Company	\$ (1,704.92)	\$ (1,015.07)	\$	(1,950.12)	\$	(3,178.79)	\$	(7,848.90)	\$ -	\$	(7,848.90)	REFUND
Upland, City of	\$ (4,024.70)	\$ 1,514.45	\$	(4,366.56)	\$	(7,136.14)	\$	(14,012.95)	\$ -	\$	(14,012.95)	REFUND
West End Consolidated Water Co	\$ (1,241.51)	\$ (739.16)	\$	(1,420.12)	\$	(2,310.21)	\$	(5,711.00)	\$ -	\$	(5,711.00)	REFUND
West Valley Water District	\$ (844.17)	\$ (502.61)	\$	(965.62)	\$	(1,570.85)	\$	(3,883.25)	\$ -	\$	(3,883.25)	REFUND

NOTE: There were no changes in assessments from the Revised 2014/2015 Assessment Package.

CHINO BASIN WATERMASTER

II. BUSINESS ITEMS

B. RESOLUTION TO LEVY REPLENISHMENT AND ADMINISTRATIVE ASSESSMENTS FOR REVISED 2014/15 THROUGH 2018/19 ASSESSMENT PACKAGES



CHINO BASIN WATERMASTER

9641 San Bernardino Road, Rancho Cucamonga, Ca 91730 Tel: 909.484.3888 Fax: 909.484.3890 www.cbwm.org

PETER KAVOUNAS, P.E. General Manager

STAFF REPORT

DATE:

September 19, 2019

TO:

Advisory Committee

SUBJECT:

Resolution to Levy Replenishment and Administrative Assessments for Revised 2014/15

through 2018/19 Assessment Packages (Business Item II.B.)

SUMMARY

<u>Issue</u>: A resolution is required for the Chino Basin Watermaster to levy replenishment and administrative assessments for revised 2014/15 through 2018/19 assessment packages.

Recommendation: Review Resolution 2019-05 as presented, and offer advice to Watermaster.

<u>Financial Impact:</u> Collection of the assessments according to the Revised 2014/15 through 2018/19 Assessment Packages creates the funds that are used to complete the Revised Assessment Packages payments.

Future Consideration

Advisory Committee – September 19, 2019: Advice and assistance

Watermaster Board – September 26, 2019: Approval [Within WM Duties and Powers or Advisory Committee Approval Required or Normal Course of Business]

ACTIONS:

Appropriative Pool – September 12, 2019: Requested advice and assistance. No comments received.

Non-Agricultural Pool – September 12, 2019: Requested advice and assistance. No comments received Agricultural Pool – September 12, 2019: Requested advice and assistance. No comments received. Advisory Committee – September 19, 2019:

Watermaster Board – September 26, 2019:

BACKGROUND

Watermaster issues an Assessment Package annually based on the previous production year (July 1 through June 30). Production information is generally collected quarterly, and other necessary information is collected annually. The Assessment Package creates funds that are used during the current fiscal year for budgeted expenses. Assessments are based on the approved budget divided by the total assessable production in the Basin. Watermaster is endowed with powers to levy and collect administrative, special project, and replenishment assessments necessary to maintain water levels and to cover the cost of administering the Chino Basin Restated Judgment. Pursuant to the Restated Judgment, each party has thirty days from the date of invoice to remit the amount of payment for assessments due. After that date, interest will accrue on that portion which was due as provided for in Section 55(c) of the Restated Judgment.

The process has been followed annually while the Safe Yield Recalculation was litigated. Litigation concluded earlier this year and resulted in the March 15, 2019 Court Order which affected the 2014/15 through 2018/19 assessment packages. As a result, the 2014/15 through 2018/19 assessment packages have now been revised.

DISCUSSION

Following the recommendation to approve by all three Pool Committees, all five Revised Assessment Packages will then be presented at once to the Advisory Committee and Watermaster Board for approval and for the authority to levy necessary assessments (see Attachment 1). Watermaster plans to levy any necessary assessments for all outstanding obligations that result from the revision of all five prior Assessment Packages following Board approval in September 2019. Refunds will be issued once all assessments have been collected.

If Resolution 2019-05 is approved through the Watermaster process in September 2019, the invoices will be mailed in late September and assessments will be due 30 days later.

ATTACHMENTS

 Resolution 2019-05: A resolution of the Chino Basin Watermaster levying replenishment and administrative assessments revised 2014/15 through 2018/19 assessment packages.

RESOLUTION 2019-05

A RESOLUTION OF THE CHINO BASIN WATERMASTER LEVYING REPLENISHMENT AND ADMINISTRATIVE ASSESSMENTS REVISED 2014/15 THROUGH 2018/19 ASSESSMENT PACKAGES

WHEREAS, the Chino Basin Watermaster was appointed on January 27, 1978, under Case No. RCVRS 51010 (formerly case No. SCV 164327) entitled Chino Basin Municipal Water District v. City of Chino, et al., with powers to levy and collect administrative and replenishment assessments necessary to maintain water levels and to cover the cost of administering the Chino Basin Judgment; and

WHEREAS, the Watermaster Advisory Committee approved and the Watermaster Board adopted the budget for fiscal years 2014/2015 through 2018/2019, to carry out the necessary Watermaster functions under the Judgment; and

WHEREAS, the Revised 2014/2015 through 2018/2019 Assessment Packages allocate assessments for Desalter Replenishment Obligation and reallocate previous assessments amongst the Appropriative Pool members due to the March 15, 2019 Court Order.

NOW, THEREFORE, BE IT RESOLVED that the Chino Basin Watermaster levies the respective assessments for each Appropriative Pool member effective September 26, 2019 as shown on Exhibit "A" attached hereto.

BE IT FURTHER RESOLVED, that pursuant to the Judgment, each party has thirty (30) days from the date of invoice to remit the amount of payment for assessments due. After that date, interest will accrue on that portion which was due as provided for in Section 55 (c) of the Restated Judgment.

THE FOREGOING RESOLUTION was **ADOPTED** by the Watermaster Board on the 26th day of September 2019.

	Ву:	Chair – Watermaster Board
ATTEST:		

Exhibit "A"
Resolution 2019-05

THIS PAGE

HAS

INTENTIONALLY

BEEN LEFT

BLANK

FOR PAGINATION

Revised 2014-15 through 2018-19 Assessment Packages - Assessment Changes and DRO Assessments

Due to the March 15, 2019 Court Order

	Net Changes								100	Final Assessments				
Party	2015/2016 Assmnt Pckg	2016/2017 Assmnt Pckg		2017/2018 Assmnt Pckg	2018/2019 Assmnt Pckg		Total		DRO Assessments	Grand Total Invoice/ (Refund)		Status		
Arrowhead Mtn Spring Water Co	\$ -	\$	-	\$	-	\$	-	\$	-	\$	-	\$	-	_
CalMat Co. (Appropriative)	\$ -	\$	-	\$	-	\$	-	\$	-	\$	-	\$	-	-
Chino Hills, City of	\$ 207.34	\$	2,484.46	\$	202.84	\$	407.25	\$	3,301.89	\$	-	\$	3,301.89	INVOICE
Chino, City of	\$ 15,811.63	\$	9,801.64	\$	18,479.37	\$	29,795.84	\$	73,888.48	\$	-	\$	73,888.48	INVOICE
Cucamonga Valley Water District	\$ (4,367.59)	\$	(87,043.40)	\$	(5,101.13)	\$	(6,883.83)	\$	(103,395.95)	\$	-	\$	(103,395.95)	REFUND
Desalter Authority	\$ -	\$	-	\$	-	\$	-	\$	-	\$	-	\$	-	-
Fontana Union Water Company	\$ (8,375.06)	\$	(4,986.30)	\$	(9,579.73)	\$	(15,584.47)	\$	(38,525.56)	\$	-	\$	(38,525.56)	REFUND
Fontana Water Company	\$ 6,837.48	\$	27,198.71	\$	7,410.35	\$	10,201.37	\$	51,647.91	\$	-	\$	51,647.91	INVOICE
Fontana, City of	\$ -	\$	-	\$	-	\$	-	\$	-	\$	-	\$	-	-
Golden State Water Company	\$ (599.40)	\$	840.19	\$	(688.96)	\$	(1,020.33)	\$	(1,468.50)	\$	-	\$	(1,468.50)	REFUND
Jurupa Community Services District	\$ 33,989.83	\$	33,395.77	\$	38,387.80	\$	61,305.94	\$	167,079.34	\$	-	\$	167,079.34	INVOICE
Marygold Mutual Water Company	\$ (858.56)	\$	(511.17)	\$	(982.06)	\$	(1,597.69)	\$	(3,949.48)	\$	-	\$	(3,949.48)	REFUND
Monte Vista Irrigation Company	\$ (886.56)	\$	(527.83)	\$	(1,014.16)	\$	(1,649.79)	\$	(4,078.34)	\$	-	\$	(4,078.34)	REFUND
Monte Vista Water District	\$ (6,751.11)	\$	8,138.67	\$	(7,619.22)	\$	(12,204.96)	\$	(18,436.62)	\$	-	\$	(18,436.62)	REFUND
NCL Co, LLC	\$ -	\$	-	\$	-	\$	-	\$	-	\$	-	\$	-	-
Niagara Bottling, LLC	\$ -	\$	-	\$	-	\$	-	\$	-	\$	62,092.43	\$	62,092.43	INVOICE
Nicholson Trust	\$ (5.02)	\$	(2.98)	\$	(5.74)	\$	(9.39)	\$	(23.13)	\$	823.89	\$	800.76	INVOICE
Norco, City of	\$ (264.40)	\$	(157.39)	\$	(302.41)	\$	(491.96)	\$	(1,216.16)	\$	-	\$	(1,216.16)	REFUND
Ontario, City of	\$ (10,128.33)	\$	20,540.97	\$	(11,370.03)	\$	(17,000.25)	\$	(17,957.64)	\$	-	\$	(17,957.64)	REFUND
Pomona, City of	\$ (14,695.31)	\$	(8,749.27)	\$	(16,809.15)	\$	(27,345.44)	\$	(67,599.17)	\$	-	\$	(67,599.17)	REFUND
San Antonio Water Company	\$ (2,098.71)	\$	306.83	\$	(2,304.23)	\$	(3,724.97)	\$	(7,821.08)	\$	-	\$	(7,821.08)	REFUND
San Bernardino, County of (Shooting Park)	\$ (0.92)	\$	13.51	\$	(1.12)	\$	(1.32)	\$	10.15	\$	1,121.49	\$	1,131.64	INVOICE
Santa Ana River Water Company	\$ (1,704.92)	\$	(1,015.07)	\$	(1,950.12)	\$	(3,178.79)	\$	(7,848.90)	\$	-	\$	(7,848.90)	REFUND
Upland, City of	\$ (4,024.70)	\$	1,514.45	\$	(4,366.56)	\$	(7,136.14)	\$	(14,012.95)	\$	-	\$	(14,012.95)	REFUND
West End Consolidated Water Co	\$ (1,241.51)	\$	(739.16)	\$	(1,420.12)	\$	(2,310.21)	\$	(5,711.00)	\$	-	\$	(5,711.00)	REFUND
West Valley Water District	\$ (844.17)	\$	(502.61)	\$	(965.62)	\$	(1,570.85)	\$	(3,883.25)	\$	-	\$	(3,883.25)	REFUND

NOTE: There were no changes in assessments from the Revised 2014/2015 Assessment Package.

THIS PAGE

HAS

INTENTIONALLY

BEEN LEFT

BLANK

FOR PAGINATION

) ss	
COUNTY OF SAN BERNARDINO)	
I, <u>Bob Kuhn</u> , Secretary/Treasurer of the Chino Basin V the foregoing Resolution being No. 2019-05, was adopted a Watermaster Board by the following vote:	
AYES:	
NOES:	
ABSENT:	
ABSTAIN:	
	CHINO BASIN WATERMASTER
	Secretary
Date: September 26, 2019	

THIS PAGE

HAS

INTENTIONALLY

BEEN LEFT

BLANK

FOR PAGINATION

CHINO BASIN WATERMASTER

III. REPORTS/UPDATES

D. GM REPORT

2. Status Report: OBMP Update



Optimum Basin Management Program Update

Background

The Chino Basin Judgment gave the Chino Basin Watermaster (Watermaster) the discretionary authority to develop an Optimum Basin Management Program (OBMP) for the Chino Basin, including both water quantity and quality considerations. Watermaster, with direction from the Court, began the development of the OBMP in 1998 and completed it in July 2000. The OBMP was developed in a collaborative public process that identified the needs and wants of all stakeholders; described the physical state of the groundwater basin; developed a set of management goals; identified impediments to those goals; described a series of actions that could be taken to remove those impediments and thereby achieve the management goals; developed and executed agreements to implement the OBMP; and certified a programmatic Environmental Impact Report (PEIR) pursuant to CEQA with IEUA as the lead agency.

By 2019, many of the projects and management programs envisioned in the 2000 OBMP have been implemented, while some have not. The OBMP goals have been partially achieved. The understanding of the hydrology and hydrogeology of the Chino Basin has improved since 2000, and new water-management issues have been identified that necessitate that the OBMP be adapted to protect the collective interests of the Chino Basin parties and their water supply reliability. For these reasons, the Watermaster parties are preparing a 2020 OBMP Update to set the framework for the next 20 to 30 years of basin-management activities.

2020 OBMP Update Goals



Enhance Basin Water Supplies



Protect and Enhance
Water Quality



Enhance Management of the Basin



Equitably Finance the

For more information visit: http://www.cbwm.org/OBMPU.htm or contact Edgar Tellez Foster at etellezfoster@cbwm.org

2020 OBMP Update Listening Sessions

Listening Session 1 (January 15, 2019):

- History of the OBMP and its implementation
- Rationale for an OBMP Update

Listening Session 2 (February 12, 2019):

- Drivers, Trends and Implications for Basin Management
- Issues, Needs and Wants of the Stakeholders

Listening Session 3 (March 21, 2019):

- Review of OBMP Goals in 2000
- Review of OBMP Goals in 2020

Listening Session 4 (May 16, 2019):

- Proposed Activities of the OBMP
- Activities, Nexus and Outcomes

Listening Session 5 (July 31, 2019)

• 2020 OBMP Update Scoping Report Part 1 review

Listening Session 6 (September 11, 2019)

2020 OBMP Update Scoping Report Part 2 review

Listening Session 7 (TBD)

Listening Session 8 (TBD)







Activities Being Considered for the 2020 OBMP Update

- A. Construct new and improve existing recharge facilities
- B. Develop, implement, and optimize storage-and-recovery programs to increase water-supply reliability, protect or enhance Safe Yield, and improve water quality.
- C/G. Identify and implement regional conveyance and treatment projects/programs to enable all stakeholders to exercise their pumping rights and minimize land subsidence.
- D. Maximize the reuse of recycled water produced by IEUA and others
- E/F. Develop and implement a water-quality management plan and strategic compliance to address current and future water-quality issues and protect beneficial uses
- K. Develop management strategy within the Salt and Nutrient Management Plan to ensure ability to comply with dilution requirements for recycled water recharge
- L. Perform the appropriate amount of monitoring and reporting required to fulfill basin management and regulatory compliance

Monthly Update

In July and August, the OBMP team drafted the 2020 OBMP Update Scoping Report to (1) define the scope of work required to perform the activities and (2) prepare reconnaissance-level engineering cost estimates of the scope of work. The 2020 OBMP Update Scoping Report is currently being circulated for review and comment.

Through the drafting process of the 2020 OBMP Update Scoping Report, the team consolidated some of the proposed activities that were similar in scope to simplify the analysis of each of them. The consolidated list resulted in the following 7 activities:

- A. Construct new and improve existing recharge facilities
- B. Develop, implement, and optimize storage-and-recovery programs to increase water-supply reliability, protect or enhance Safe Yield, and improve water quality.
- C/G. Identify and implement regional conveyance and treatment projects/programs to enable all stakeholders to exercise their pumping rights and minimize land subsidence.
- D. Maximize the reuse of recycled water produced by IEUA and others.
- E/F. Develop and implement a water-quality management plan and strategic compliance to address current and future water-quality issues and protect beneficial uses.
- K. Develop management strategy within the Salt and Nutrient Management Plan to ensure ability to comply with dilution requirements for recycled water recharge.
- L. Perform the appropriate amount of monitoring and reporting required to fulfill basin management and regulatory compliance.

The Scoping Report will subsequently be refined based on the feedback obtained through Listening Sessions 5 and 6, and will be formulated into a recommended management plan that incorporates the existing 2000 OBMP Program Elements. The management plan will be developed over a series of listening sessions with the stakeholders and will be documented in the 2020 OBMP Update Report.

In July, Watermaster convened Listening Session 5 to educate stakeholders and obtain their feedback on scope of work for Activities A, B, D, and E/F as defined in the Scoping Report. In September, the Watermaster will convene Listening Session 6 to review the remaining activities: K, C/G, and L.

In September, the Watermaster will convene the Listening Session 6 to finalize the discussion around proposed activities, scope and estimated timeline and budget. The OBMP team will then present a final version of the 2020 OBMP Update Scoping Report and also an initial outline of the 2020 OBMP Update Report and the 2020 OBMP Implementation Plan for the parties to discuss.

In case you missed it...

The 2020 OBMP Update is being conducted using a collaborative stakeholder process like that employed for the development of the 2000 OBMP. A series of public "Listening Sessions" are being held by the Watermaster throughout 2019 to support the 2020 OBMP Update. The purpose of the Listening Sessions is to obtain information, ideas, and feedback from the Chino Basin stakeholders to define their issues needs and wants, their collective goals for the 2020 OBMP Update, the impediments to achieving the goals, the management actions required to remove the impediments. The objective is for the ideas and opinions of every stakeholder to be heard and considered.

Thus far through the Listening Session process, the Chino Basin stakeholders have achieved the following:

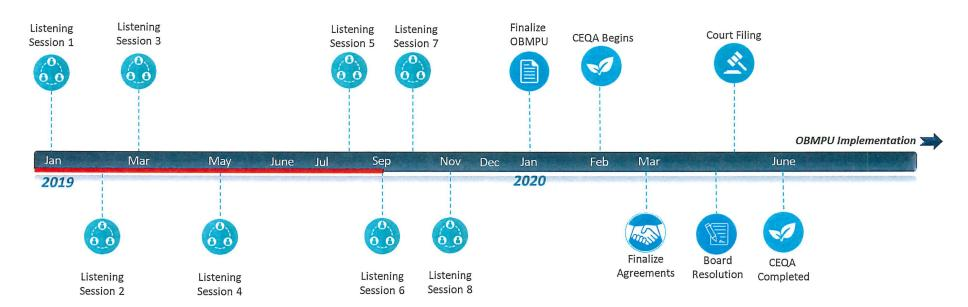
- 1. Identified Drivers, Trends, and Implications for Basin Management.
- 2. Defined Goals of the 2020 OBMP Update.
- 3. Proposed Activities of the 2020 OBMP Update.

For more details on the process and achievements of the listening sessions please refer to our July 2019 newsletter.

2020 OBMP Update Process



Timeline



CHINO BASIN WATERMASTER

III. REPORTS/UPDATES

E. INLAND EMPIRE UTILITIES AGENCY

- 1. MWD Update (Written)
- 2. State and Federal Legislative Reports (Written)
- 3. Community Outreach/Public Relations Report (Written)





CHINO BASIN WATERMASTER ADVISORY COMMITTEE

September 19, 2019

INLAND EMPIRE UTILITIES AGENCY REPORTS

The following items are provided for receive and file.

- MWD Updates
- Water Supply Conditions
- State and Federal Legislative Reports
- Community Outreach/Public Relations Report

THIS PAGE

HAS

INTENTIONALLY

BEEN LEFT

BLANK

FOR PAGINATION



CBWM Advisory Committee Meeting September 19, 2019

Inland Empire Utilities Agency Water Resources Updates

MWD:

- Water Conservation Programs Update MWD is working with the California Landscape Contractor Association (CLCA) to combine two different training programs for Professional Landscaper Certifications: 1) the Qualified Water Efficient Landscaper (QWEL) and 2) the CLCA Water Manager. Both have similar content and field audit requirements, and both are certified by the EPA WaterSense program. It is anticipated that the combined QWEL/CLCA Certification program will include one 20+ hour workshop, a field audit and one single exam. Certifications will be listed on QWEL, CLCA and MWD websites. MWD seeks to finish this effort by the end of 2019 and start offering new workshops by February 2020.
- MWD announced that it is temporarily suspending its Public Agency Landscape Program, which was designed to provide up-front funding of public agency low-water using landscaping projects. MWD noted that it has had challenges with some projects not being performed or there being changes to the original scope of projects subsequent to the receipt of MWD funds. In these cases, MWD has needed to seek a return of funds, which has been difficult. MWD is reviewing the program internally and may bring back recommended changes at a later date. Please note: this program is not related to MWD's turf replacement program.
- MWD is partnering with Southern California Edison (SCE) to implement water/energy conservation programs within SCE's service territory. The initial partnership conservation program to be implemented will be rebates for food service equipment. Potential future programs include 1) water efficiency for beer producers, 2) funding or in-kind services for the Solar Cup, 3) commercial high-efficiency clothes washers.
- Pilot Program Authorized to Study Stormwater Capture and Direct Use The MWD Board authorized the expense of \$5.0 million for a Stormwater for Direct Use Pilot Program for developing and monitoring of stormwater capture for direct-use projects. A separate pilot project will be later considered by the Board to study the benefits of stormwater capture for groundwater recharge. Both pilot studies are intended to get a better understanding of what potential role MWD may play in funding stormwater capture projects constructed by member agencies.



CBWM Advisory Committee Meeting September 19, 2019

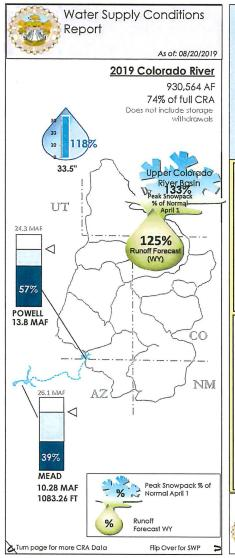
Inland Empire Utilities Agency Water Resources Updates

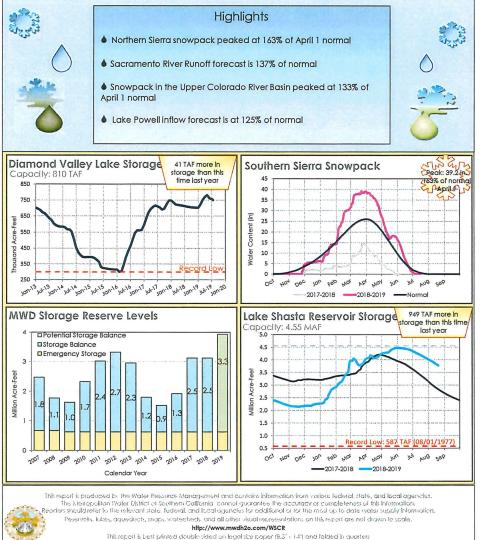
MWD:

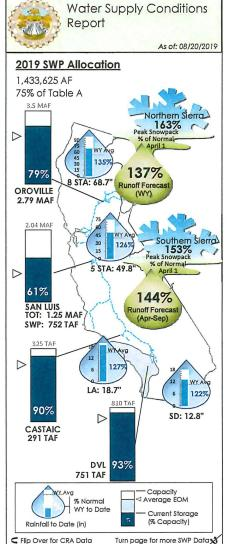
• DYY Update - In May 2019, MWD requested that the Chino Basin start recharging water into the MWD Dry Year Yield account. ASR injection and groundwater recharge of imported water began in June and is intended to continue through December 2019. Cucamonga Valley Water District elected to voluntarily withdraw up to 20,000 AF over FY 19/20. The account balance for the DYY program from June 2017 to August 2019 is shown in the table below:

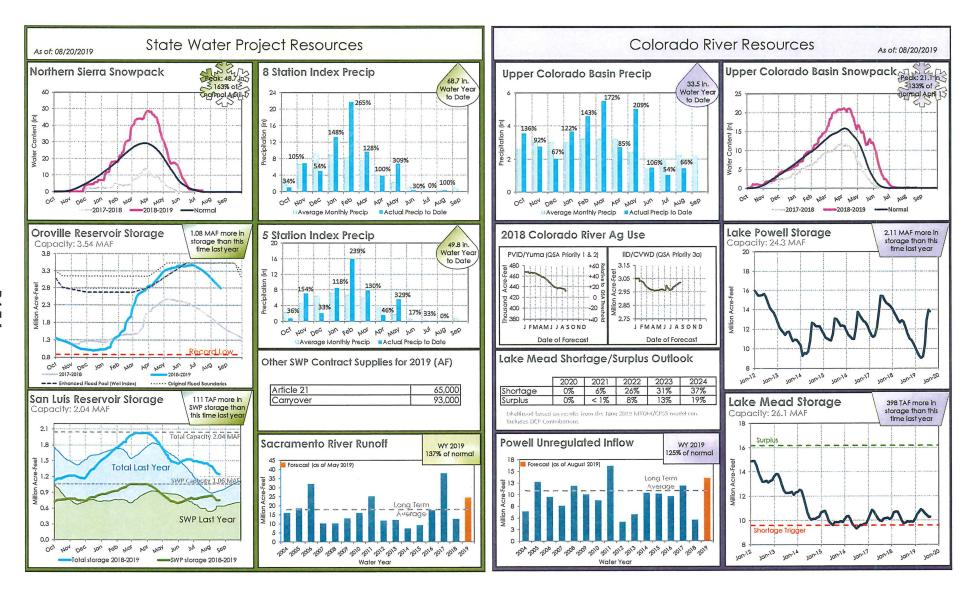
DYY Account Balance						
"PUTS" (Jun 2017– Aug 2019)						
Recharged water*	51,856.30					
ASR injection	3,776.40					
"TAKES" (Jun – Aug 2019)						
CVWD	5,282.50					
TOTAL	50,350.20					

^{*} Totals account for losses due to ET and GWR operations.









Bill Number (linked to the legislation on Congress.gov)	Sponsor/ Cosponsor	Title and/or Summary	Summary/Status	Latest Action
n/a		Status of the 12 annual appropriations bills in the House	The House has passed 10 of its 12 annual appropriations bills in three pieces of legislation. The first 9 passed in 2 separate minibus packages and the final bill went on its own. The two remaining bills have advanced through the House Appropriations Committee and await action by the full House.	Commerce-Justice-Science; Military Construction - VA; Interior-Environment; and
n/a		Status of the 12 annual appropriations bills in the Senate	The Senate has not yet introduced or passed any of its twelve annual appropriations bills.	Senate Appropriations Chairman Shelby has indicated he would move to hand down subcommittee allocations, known as 302(b)s, to Senate Appropriations Subcommittee Chairmen the first week of August.
H.R. 1695	Rep. Betty McCollum (D-MN)	Community Services Block Grant Reauthorization Act of 2019	The legislation would amend the Community Services Block Grant Act to reauthorize and modernize the Act.	The measure was introduced in the House on March 12, 2019 to the House Committee on Education and Labor.
S. 2356	Sen. Mike Braun (R-IN)	Define WOTUS Act of 2019	The measure would create a new WOTUS definition and void the previous Obama-era definition that is currently tied up in litigation.	The legislation was introduced on July 31 and referred to the Committee on Environment and Public Works.

			Γ	
H.R. 3877	Rep. John Yarmuth (D-KY)	Bipartisan Budget Act of 2019	The measure would amend the Balanced Budget and Emergency Deficit Control Act of 1985, to establish a congressional budget for fiscal years 2020 and 2021 and to temporarily suspend the debt limit for two years-through July 31, 2021. Once the debt ceiling suspension lifts in 2021, the measure would not prohibit the Treasury Department from utilizing extraordinary measures. The 2-year proposal calls for increasing the discretionary spending caps for fiscal years 2020 and 2021 above the levels set in the Budget Control Act of 2011. The compromise would increase fiscal 2020 spending limits on non-defense programs by \$24.5 billion over current levels, to \$621.5 billion. Defense spending caps for fiscal 2020 would be increased by \$19.5 billion over current levels, to \$666.5 billion. Another \$71.5 billion would be included in the OCO fund, an increase of \$2.5 billion over the current OCO level.	The legislation was introduced in the House on July 23, 2019 and then referred to the Committee on the Budget, and in addition to the Committees on Rules, and Ways and Means. The measure was then considered and passed the House with a vote of 284 to 149. The Senate followed suit and passed the measure on August 1, 2019 with a vote of 67 to 28. The President signed the measure into on August 2, 2019. Now that an agreement on budget caps has been reached Senate Appropriations Chairman Shelby has indicated he will hand down subcommittee allocations, known as 302(b)s.
H.R. 1764	Rep. John Garamendi (D-CA)	The bill to amend the Federal Water Pollution Act	The legislation would amend the Federal Water Pollution Control Act with respect to permitting terms, and for other purposes.	Introduced on March 15 and then referred to the Subcommittee on Water Resources and Environment. This legislation has bipartisan cosponsor ship.
S. 1790	Sen. Jim Inhofe (R-OK)	National Defense Authorization Act, 2020 Note: Included a rider on PFAS	The National Defense Authorization Act, 2020 is the annual authorization for Defense programs. This year, the legislation included legislation aimed at addressing the risks and challenges associated with per- and polyfluoroalkyl substances (PFAS). This provision will ensure that the EPA sets a national drinking water standard for PFAS and PFOS. It will also require industrial manufactures and users to notify the public when PFAS chemicals are released into the environment. The EPA will also have to issue guidance on how to dispose of and destroy PFAS. The legislation also provides authorization for funding for monitoring and sampling, and requires better interagency coordination on PFAS chemicals.	Passed the Senate on Thursday, June 27, 2019, though an amendment vote was held the following day.

H.R.1497	Water Quality Protection and Job Creation Act of 2019	Rep. Peter DeFazio (D-OR)	Reauthorizes sections of the Federal Water Pollution Control Act that provide grants to States and interstate agencies, including: State Management Assistance: Section 106(a); Watershed Pilot Projects: Section 122(c); Alternative Water Source Projects Pilot Program: Section 220(d); Sewer Overflow and Stormwater Reuse Municipal	Introduced on March 6 and referred to the Subcommittee on Water Resources and Environment of the House Transportation Committee.
H.R. 1508	Rep. Blumenauer (D-OR)	Move America Act of 2019	Grants: Section 221(f)1); and State Water Pollution Control Revolving Funds. The measure would amend the Internal Revenue Code of 1986 to provide for Move America bonds and Move America credits.	Introduced on March 5 and then referred to the House Committee on Ways and Means. Note: All tax issues are likely to be addressed as part of a larger tax package. The Ways and Means Committee is considering forming a tax extenders package, which would be the most likely venue for this legislation.
H.R. 1744	Rep. Mark Takano (D-CA)	S.T.O.R.A.G.E. Act (Storage Technology for Operational Readiness And Generating Energy Act) Energy Storage Systems by Electric Utilities	,	The bill was introduced on March 13 and referred to the Committee on Energy and Commerce, and in addition to the Subcommittee on Energy of the Committee on Science, Space, and Technology.
S. 146	Sen. John Hoeven (R-ND)	Move America Act of 2019	A bill to amend the Internal Revenue Code of 1986 to provide for Move America bonds and Move America credits- which provide tools to finance additional transportation, water, and information infrastructure capital investments, through an approach that provides assistance for financing of infrastructure to all States, rural and urban.	Introduced in the Senate on January 16th
H.R.1162	Rep. Grace Napolitano (D-CA)	Improvement Act	This legislation would create a competitive grant program for the funding of water recycling and reuse projects by raising the authorization cap for the Title XVI program from \$50 million to \$500 million. The legislation would also raise the authorization cap from \$20 million to \$30 million for the Reclamation Wastewater and Groundwater Study and Facilities Act.	Introduced in the House on February 13. The House Natural Resources Subcommittee on Water, Oceans, and Wildlife held a hearing on the legislation on June 13.
H.R.579	Rep. Scott Tipton (R-CO)		This bill would prohibit the conditioning of any permit, lease, or other use agreement on the transfer of any water right to the United States by the Secretaries of the Interior and Agriculture, and for other purposes.	Introduced in the House on January 15th. Referred to the Conservation and Forestry Subcommittee of the Agriculture Committee on 2/7 and to the Water, Oceans, and Wildlife Subcommittee of the House Natural Resources Committee on 2/4. A similar amendment was submitted to the House Rules Committee for consideration in the Interior-Environment Appropriations bill, but was not made in order by the Committee for floor consideration.

				
H. R. 855	Rep. Scott Peters (D-CA)	STRONG (Strengthening the Resiliency of our Nation on the Ground Act) Act	The bill would work to minimize the economic and social costs resulting from losses of life, property, well-being, business activity, and economic growth associated with extreme weather events by ensuring that the United States is more resilient to the impacts of extreme weather events in the short- and long-term, and for other purpose	Introduced in the House and referred to the Subcommittee on Economic Development, Public Buildings, and Emergency Management of the House Transportation Committee on February 7th.
S. 361/H.R. 807	Sen. Cory Gardner (R-CO) / Rep. Ken Buck (R-CO)	Water and Agriculture Tax Reform Act of 2019	The measure would work to amend the Internal Revenue Code of 1986 to facilitate water leasing and water transfers to promote conservation and efficiency.	Introduced and referred to the Committee on Finance (Senate) and Ways and Means Committee (House).
H.R. 420	Rep. Earl Blumenauer (D-OR)	Regulate Marijuana Like Alcohol Act	The bill would decriminalize marijuana and sets up legal framework to regulate marijuana.	Introduced in the House on January 9th and referred to the Committees on Energy and Commerce, Ways and Means, Natural Resources, and Agriculture.
S.420 /H.R. 1120	Sen. Ron Wyden (D-OR) / Rep. Earl Blumenauer (D-OR)	Marijuana Revenue and Regulation Act	A bill to amend the Internal Revenue Code of 1986 to provide for the taxation and regulation of marijuana products, and for other purposes.	The bill was introduced in the Senate on February 7th and was referred to the Finance Committee. Introduced in the House on February 8th and was referred to the Committees on .
H.R.34	Rep. Eddie Bernice Johnson (D-TX)	Energy and Water Research Integration Act of 2019	The legislation would ensure consideration of water intensity in the Department of Energy's energy research, development, and demonstration programs to help guarantee efficient, reliable, and sustainable delivery of energy and clean water resources.	The bill was introduced in the House on January 3rd. It was marked up and ordered to be reported by the House Science and Technology Committee on May 1, 2019 and was passed by the House on July 23, 2019 by voice vote. On July 24, the bill was referred to the Senate Committee on Energy and Natural Resources.
H.R. 2313	Rep. Jared Huffman (D-CA)	Water Conservation Rebate Tax Parity Act	The measure would amend the Internal Revenue Code of 1986 to expand the exclusion for certain conservation subsidies to include subsidies for water conservation or efficiency measures and storm water management measures.	The bill was introduced in the House on April 12 and then referred to the Committee on Ways and Means. Note: All tax issues are likely to be addressed as part of a larger tax package. The Ways and Means Committee is considering forming a tax extenders package, which would be the most likely venue for this legislation.
S.1419	Sen. James Lankford (R-OK)	Early Participation in Regulations Act	The legislation would direct agencies to issue advanced notices for rules costing more than \$100 million annually. The bill would require agencies must outline the problem the rule intends to solve and listen to the public's input on the subject.	On May 13, the bill was introduced into the Senate. It was then referred to the Committee on Homeland Security and Governmental Affairs. Hearings on the bill were held in both the Committee on Homeland Security and the Committee on Small Business. On July 19 the Committee on Homeland Security and Governmental Affairs ordered the measure to be reported favorably with an amendment in the nature of a substitute. The legislation has bipartisan cosponsor ship.
H.R. 3794	Rep. Paul A. Gosar (R-AZ)	Public Land Renewable Energy Development Act of 2019	The bill would work to promote the development of renewable energy on public lands	The measure was introduced in the House on July 17, 2019 and was then referred to both the Committee on Natural Resources and the Committee on Agriculture. A hearing on the bill was held on July 25 by the Subcommittee on Energy and Mineral Resources. The measure was later referred to the Subcommittee on Energy and Mineral Resources were a hearing was held on the legislation. The legislation has bipartisan cosponsor ship.

	,			
S. 1344	['] Sen. Cory Booker (D-NJ) and Tim Scott (R-SC)	Reinstate Opportunity Zone Data Mandates	The bill would require the Secretary of the Treasury to collect data and issue a report on the opportunity zone tax incentives enacted by the 2017 tax reform legislation. The reporting requirements were part of the original legislation as introduced, but they were not incorporated in H.R.1 (the tax package) when it was advanced in the House and Senate.	The legislation was introduced in the Senate on May 7, 2019 and referred to the Finance Committee. The legislation has bipartisan cosponsor ship.
			Enacted Legislation	
H.J.Res.31	Rep. Lucille Roybal-Allard (D-CA)	Consolidated Appropriations Act, 2019 (Conference Reports for the Agriculture, Commerce-Justice- Science, Financial Services-General Government, Interior-Environment, State-Foreign Operations, and Transportation-HUD Appropriations bills).	The House and Senate came to an agreement on a Conference Report for the 7 remaining FY19 appropriations bills after holding an official conference on the FY19 Homeland Security Appropriations bill. The Homeland Security section contained approximately \$1.3 billion for border fending in the Rio Grande Valley of Texas and slight reduction in funding for ICE detention beds. The other 6 appropriations bills contained conference reports similar to those that had been previously been released.	The bill was introduced on January 22nd and was passed by both the Senate and the House before being signed into law on February 15th. This bill's enactment finalized full year funding for all federal agencies for fiscal year 2019 through September 30, 2019.
S.47	Sen. Lisa Murkowski (R-AK)	Natural Resources Management Act (renamed the John D. Dingell, Jr. Conservation, Management, and Recreation Act) Included the following provisions: California Desert Protection and Recreation Act of 2019 Bureau of Reclamation Transparency Act Santa Ana River Wash Plan Land Exchange Act	This bill sets forth provisions regarding various programs, projects, activities, and studies for the management and conservation of natural resources on federal lands. Specifically, the bill addresses: Land conveyances, exchanges, acquisitions, withdrawals, and transfers; the Santa Ana River Wash Plan Land Exchange Act; national parks, monuments, memorials, wilderness areas, other conservation and recreation areas; and federal reclamation projects. For California, the legislation included the Santa Ana River Wash Plan Land Exchange Act and the California Desert Protection and Recreation Act of 2019, which was a compromise between individual bills introduced by Senator Dianne Feinstein and Congressman Paul Cook in previous Congresses.	Introduced in the Senate on January 8th. The legislation passed the Senate by a vote 92 - 8 on February 12th. The measure was then taken up by the House and passed by a vote of 363-62. The bill was signed into law by President Trump on March 12, 2019.

Т	7
C	7
3	
e	_

	1	*			
H.R. 2	:157	Rep. Nita Lowey (D- NY)	Supplemental Appropriations Act, 2019	typhoons, and other natural disasters. The funding provided by this bill is designated as	The Senate rejected the underlying legislation by failing to invoke cloture on the legislation as well as a substitute amendment due to disagreements over Puerto Rico and, after several attempts, later passed an alternative supplemental measure totaling \$19.1 billion. The House passed the \$19.1 billion disaster relief package by a vote of 354-58 on June 3. The measure was signed into law on June 6.

INNOVATIVE FEDERAL STRATEGIES, LLC

Comprehensive Government Relations

MEMORANDUM

To:

IEUA Community & Legislative Committee

From:

Letitia White, Jean Denton, Drew Tatum, Shavenor Winters

Date:

August 29, 2019

Re:

August Monthly Legislative Update

Congress Reaches Budget Deal, Appropriators Now Face Short Timetable

Despite Congress and President Trump striking a two-year budget deal, they now will face another challenge: funding the government.

While Congress approved the budget deal this summer, it was not an easy sell for Republicans, despite backing from President Donald Trump and GOP leadership. Several Republicans expressed concern about the agreement's effect on the federal deficit. In the end, 132 House Republicans and 23 Senate Republicans voted against the agreement.

Congress will still need to pass spending bills in September adhering to the new \$1.3 trillion spending cap to avoid a government shutdown when the next fiscal year starts October 1. Congress could either pass 12 government funding bills or a continuing resolution (CR) that would give negotiators more time while extending funding at 2019 levels.

The House has passed 10 out of the 12 bills already. However, those bills will not likely pass the Senate in their current form because they are loaded up with "poison pill" riders — provisions Republicans oppose and are marked to levels inconsistent with the new budget caps.

After leaving its appropriations process in limbo while the White House and Speaker Nancy Pelosi (D-CA) hashed out the two-year budget deal, Senators have yet to consider any of the 12 appropriations bills, a short-term measure extending current funding is likely for at least some government agencies.

The 12 appropriations bills, in their totality, equal hundreds if not thousands of pages for lawmakers, the White House and their staffs to haggle over. Given the complexities of the process a stop gap measure is almost a guarantee. The stopgap measure- or continuing resolution- may go into late November or early or mid-December, setting up another funding cliff just before the holidays.

A document released by Democrats detailing the budget agreement included an understanding that the appropriations bills will not include "poison pills, additional new riders, additional CHIMPS [changes in mandatory programs], or other changes in policy or conventions that allow for higher spending levels, or any non-appropriations measures unless agreed to on a bipartisan basis by the four leaders with the approval of the President."

Senate Majority Leader Mitch McConnell (R-KY) touted the document from the Senate floor as a "big win for the White House."

However, lawmakers are already facing skepticism that the poison pill agreement will hold as they get into the trenches of the government funding negotiations, or that everyone will be able to agree on what must be jettisoned from the talks.

The Senate Appropriations Committee is supposed to have its first markups the week of September 9, which is Congress's first week back from month-long district work period.

This sets up a short timetable and a breakneck pace of trying to get a bill to the floor, conferenced with the House and signed by President Trump in just over two weeks.

To potentially ease the process, Senate Republicans are eyeing merging three bills — Defense; Labor, Health and Human Services; and Energy and Water Development — on the Senate floor in September.

The three bills make up a majority of total spending, helping Congress fund at least part of the government from and reduce the possibility of a full shutdown.

In addition to timing challenges, the Trump Administration's threat to send a recessions package to Capitol Hill, which was withdrawn after a cool reception on Capitol Hill, threatened to spark further spending fights. The administration had threatened to impose more than \$4 billion in cuts to the United States Agency for International Development and the State Department.

The Trump Administration has also said it plans to reprogram \$271 million in Homeland Security funds to the immigration enforcement agency, \$155 million of which is expected to come from the Federal Emergency Management Agency's (FEMA) disaster relief fund that helps hurricane-stricken areas.

In defending the move, a FEMA official said, "This transfer of funds to support the border emergency will leave a remaining balance of \$447 million in the DRF (Disaster Relief Fund) Base account. Based on DHS and FEMA's review of historical emergency spending from the DRF Base account, this amount will be sufficient to support operational needs and will not impact ongoing long-term recovery efforts across the country. The DRF Majors account, which provides funding for ongoing recovery efforts, including those supporting communities impacted by the 2017 disasters, has a current balance of approximately \$27 billion and is not impacted by the reprogramming."

The move, which has draw criticism from Democratic lawmakers on Capitol Hill could also impact negotiations over fiscal year 2020 appropriations bills, as there will likely be an effort to undue or place limitations on such future transfers.

Highway Programs Reauthorized Under America's Transportation Infrastructure Act Highway programs would be authorized to receive \$287 billion from fiscal year 2021 through 2025 under S. 2302, America's Transportation Infrastructure Act of 2019.

The measure includes provisions to address climate change and infrastructure resiliency to weather events and natural disasters. It would also modify regulatory oversight of projects.

The legislation will form part of a larger measure to reauthorize surface transportation programs that expire after fiscal 2020. The Senate Environment and Public Works Committee approved it 21-0 on July 30.

The measure doesn't include policy changes to address the solvency of the Highway Trust Fund, which funds most major highway programs. The Congressional Budget Office estimates it will be insolvent after fiscal 2021.

The bill's federal-aid highway authorization would be \$47.9 billion in fiscal 2021, increasing to \$52 billion by fiscal 2025. That authorization funds state apportionments for federal highway construction and maintenance, as well as Surface Transportation Block Grants and other programs.

The fiscal 2021 amount would be a 10% increase from the \$43.4 billion authorized for fiscal 2020 under the last surface transportation authorization, known as the FAST Act. The Senate Finance Committee would be responsible for proposing changes to the motor fuels tax, which is the fund's main source of revenue and was last increased in 1993. The measure would express the sense of the Senate that the Trust Fund's solvency should be achieved through user fees.

The funding would be provided as contract authority, a unique budgeting method that allows the Federal Highway Administration to commit funds for a project before they have been appropriated. The measure also would set obligation ceilings on federal-aid highway programs, totaling \$283.6 billion over the five-year period, limiting the amount of contract authority that can be obligated in a single fiscal year.

The measure would authorize \$600 million from the general fund and \$600 million from the Trust Fund in fiscal 2021 for grants for bridge repair and replacement. The authorizations would increase to \$700 million from both funds by fiscal 2025. Grants could be used for bridges in poor condition or that don't meet current needs or standards.

The legislation would authorize \$500 million from the Trust Fund for each of fiscal 2021 through 2025 for formula safety incentive grants. The program would fund highway projects that would improve the safety of pedestrians and cyclists.

In addition, the bill would also:

• Extend eligibility for Transportation Infrastructure Finance and Innovation Act (TIFIA) loans to airport projects and economic development projects related to rail stations, among

IFS Monthly Report 3 | Page

other program changes. The measure would authorize \$300 million annually for the program.

- Make several changes to the Infrastructure for Rebuilding America grant program, including directing at least 15% of funds, instead of 10%, toward smaller projects, and establishing set-asides for projects with a higher nonfederal match or that would address certain critical freight needs.
- Require the Transportation Department to provide notice and opportunity for comment before waiving Buy America requirements.
- Direct public entities in public-private partnerships that cost \$100 million or more to review the private entity's compliance with the terms of their agreement within three years of when the project opens to traffic.
- Authorize the Transportation Department to use alternative contracting methods such as bundling or design-build contracting on behalf of federal land management agencies and tribal governments.
- Authorize \$180 million annually through fiscal 2025 for the Appalachian Regional Commission, which funds economic development projects.

DOT Proposes Page Limits on NEPA

On Friday, August 23, the Department of Transportation published two new interim policies on environmental reviews for infrastructure projects.

The first rule says that sub-agencies should limit the text of draft and final environmental impact statements to 150 pages unless they are "of an unusual scope or complexity." It also recommends environmental assessments not be more than 75 pages.

The policy indicates that the Department of Transportation finds it necessary to implement the interim policy due to the length of NEPA documents and what it calls extraneous details and needless data. Furthermore, the Department notes that it is necessary because it says that such documents have resulted in increases in both time and cost to complete the environmental review process, making it increasingly difficult for agency decisionmakers and the public to find relevant information regarding proposed actions.

The second policy gives guidance on implementing President Donald Trump's "One Federal Decision" executive order, which mandates that major projects have one lead federal agency guiding the environmental review and authorization process.

Both are part of the administration's broader effort across agencies to streamline project permitting, a major plank of the White House's infrastructure policy.

EPA Proposes to Reform Water Quality Certification Process

On Friday, August 9, the Environmental Protection Agency (EPA) issued a proposed rule to implementation Section 401 of the Clean Water Act (CWA). The EPA said that the action will increase transparency and efficiency of the 401-certification process and promote the timely

IFS Monthly Report 4 | Page

review of infrastructure projects while ensuring that Americans have clean water for drinking and recreation.

EPA Administrator Andrew Wheeler made the announcement at the Council of Manufacturing Associations Summer Leadership Conference in Charleston, South Carolina.

"Under President Trump, the United States has become the number one oil and gas energy producer in the world, while at the same time continuing to improve our air quality," said Administrator Andrew Wheeler. "Our proposal is intended to help ensure that states adhere to the statutory language and intent of Clean Water Act. When implemented, this proposal will streamline the process for constructing new energy infrastructure projects that are good for American families, American workers, and the American economy."

Section 401 of the CWA gives states and authorized tribes the authority to assess potential water quality impacts of discharges from federally permitted or licensed infrastructure projects that may affect navigable waters within their borders. The EPA's existing certification rules have not been updated in nearly 50 years and EPA holds that they are inconsistent with the text of CWA Section 401, leading to confusion and unnecessary delays for infrastructure projects. EPA is proposing to modernize and clarify the timeline and scope of CWA Section 401 certification review and action in an effort, they say, to be consistent with the plain language of the CWA.

EPA is proposing this rule in response to President Trump's Executive Order 13868, "Promoting Energy Infrastructure and Economic Growth." EPA was directed to first revise guidance on the CWA Section 401 certification process and then to propose new rules to implement CWA Section 401 by Aug. 8, 2019.

Bureau of Reclamation Seeks Partners for Shasta Dam Project

The Bureau of Reclamation has long-pushed to raise its 602-foot Shasta Dam by 18.5 feet and enlarge the reservoir by 630,000 acre-feet, saying it would increase water supply reliability and reduce flood risks. An acre-foot is about 326,000 gallons of water.

Funding for the federal project has been delayed, halting the award of a land-consulting contract that was due this past spring and land surveys that were expected this summer. A partner to share 50 percent of the cost also was to be secured in August, but that will not happen, Bureau of Reclamation spokesman Jeff Hawk said, adding that the agency has not determined a new timeline at this point.

Congress authorized \$20 million from the Water Infrastructure Improvements for the Nation (WIIN) Act in 2018 for preconstruction and design engineering, but that law requires local cost-sharing partners.

Westlands Water District, which serves agriculture customers and once employed Interior Secretary David Bernhardt as a lobbyist, sought to be that partner, but a recent court ruling went against the district's plans.

IFS Monthly Report 5 | Page

On July 29, a Shasta County Superior Court judge ordered Westlands to stop environmental reviews of the project until a trial can be held. Westlands undertook the review as part of it considering a cost-sharing partnership with the Bureau of Reclamation.

The California Department of Fish and Wildlife hasn't been notified of a delay, but was "aware of recent court rulings that may have resulted in a delay," Jordan Traverso, the department's deputy director of communications, said.

Raising the dam would have a profound effect, Fish and Wildlife said in a January letter to the federal bureau.

"The amount of impacted public trust resources (fish, wildlife, native plants, and natural communities) is a substantial loss," it said.

At issue is the 77-mile-long McCloud River, which flows south into the Shasta Lake reservoir and has special protections under California's Wild and Scenic Rivers Act. That law prohibits dams, reservoirs, or other diversions that could stop the free-flowing nature of the river or harm its wild trout fishery.

State Attorney General Xavier Becerra sued Westlands in May to stop the environmental review. The advocacy group Friends of the River and other environmental and fishing groups also sued based on the protections in state law.

Measure Introduced to Assist Financing Rural Infrastructure Projects

A new proposal in Congress could make financing infrastructure projects in rural America far more affordable.

Small governments that don't issue debt in the municipal market very often tend to pay a premium on interest and borrowing costs because investors aren't familiar with them. In 1986, bank-qualified bonds were created to encourage banks to invest with these smaller, less frequent issuers by giving the banks tax breaks related to buying and holding the bonds. It also saved those municipalities money on borrowing costs because it allowed them to bypass the traditional underwriting system and sell their tax-exempt bonds directly to local banks.

But only small governments that issue \$10 million or less in bonds per calendar year can sell bank-qualified debt. In today's dollars, \$10 million doesn't go very far.

The Municipal Bond Market Support Act of 2019 would modernize a restriction on bank-qualified municipal bonds that effectively limits small government's access to cheaper borrowing rates in the municipal market. The measure would expand access to low-cost capital for municipalities and non-profits.

The Government Finance Officers Association (GFOA) estimates that the proposed bill could save as much as \$1.1 million in financing costs on a 15-year, \$30 million bond issued by a small

IFS Monthly Report 6 | Page

government. That translates into hundreds of millions of dollars in savings each year for small governments, nonprofits and districts across the country.

The legislation also applies the bank qualified debt limit on a borrower-by-borrower basis, rather than aggregating all bank qualified bonds issued by a conduit issuer, so that schools, hospitals and other community organizations can more easily access capital.

Reps. Terri Sewell (D-AL), a former bond lawyer, and Tom Reed (R-NY), both members of the House Committee on Ways and Means, envision that the legislation will help local governments, non-profits, schools, hospitals, universities and other entities reduce costs associated with infrastructure and development projects.

While there appears to be strong support for the bill from leadership in the House Committee on Ways and Means, it remains unclear how an infrastructure-related bill will fair given Congress' limited success on infrastructure financing and funding in general.

Robocalls Could Receive Congressional Oversight

By one estimate, Americans lost more than \$10 billion thanks to scam phone calls over the last year.

Due to a combination of emerging technology and legal ambiguity, autodial marketing calls — both legitimate and illegitimate — are on the rise. The call-blocking company YouMail reports that U.S. consumers received 48 billion robocalls last year, and they are now the largest source of consumer complaints to the Federal Trade Commission.

New complaint data from the Federal Trade Commission's "do not call" list shows that more than 30 percent of the 17 million robocall complaints filed last year concerned autodialed calls that connected to a real person. The Federal Communications Commission has been tasked with clarifying the regulations and has opened them up for public comment by soliciting responses from industry lobbyists, public advocates, and consumers alike, but so far has failed to clarify them.

While addressing unwanted robocalls seems to have garnered wide-ranging support, some say the rules to limit them are too burdensome, associations representing banks, creditors, community credit unions, and other debt collectors have seen success in inaction.

The issue could be added to the docket for Chairman Roger Wicker (R-MS) and Ranking Member Maria Cantwell (D-WA) of the Senate Commerce Committee. Many consumer protection groups could use the time following the month-long district work period to urge the Chair and Ranking Member to encourage their Senate colleagues to consider and keep key parts of H.R. 3375, the House passed Stopping Bad Robocalls Act.

The legislation would require the Federal Communications Commission to update its rules in order to prevent illegal robocalls and text messages. The updated rules would have to allow consumers to withdraw consent to receive robocalls, prevent violators from evading or

IFS Monthly Report 7 | Page

circumventing the prohibition, and require callers to maintain records to demonstrate consent for any robocalls that aren't subject to an exemption.

The FCC would have to act within one year of the bill's enactment to limit the availability of regulatory exemptions to the robocall ban, considering the types of entities that use the exemptions, the types of parties that are called, and the number of robocalls to any particular recipient.

The Senate passed a similar version, S.151 - TRACED Act Telephone Robocall Abuse Criminal Enforcement and Deterrence Act but consumer advocates argue the Senate version needs to be strengthened in key areas.

The chambers will need to reconcile the differences between the bills in order for the bill to receive final consideration in both the House and Senate.

Bureau of Land Management Relocation Causes Tension

Interior Secretary David Bernhardt said he has received a green light to move the headquarters of the Bureau of Land Management (BLM) to Grand Junction, Colorado but two key Democratic lawmakers are telling him to tap the brakes.

According to Secretary Bernhardt the department submitted its plan for the move to Congress in July, and House and Senate appropriations committees had 30 days to register their disapproval. Neither did so within that time frame, so the move to Grand Junction is essentially approved.

"That means this is happening," he said. "I could not be more clear about my intention to move forward in an expeditious and appropriate manner, and I think I have the authority to clearly do so."

According to a letter sent on Thursday, August 22 from Representative Betty McCollum (D-MN) and Sen. Tom Udall (D-NM) that is not the case. Rep. Betty McCollum chairs the House Appropriations Interior Subcommittee which funds the Interior Department, while Sen. Tom Udall is the Ranking Member on the committee's Senate counterpart, the Senate Appropriations Interior Subcommittee.

The letter, sent to Joe Balash, Assistant Interior Secretary for Land and Minerals Management, called on the BLM to suspend any efforts to move the headquarters and relocate staff.

McCollum and Udall expressed concerns that the proposed reorganization is part of a "deliberate effort to dismantle and weaken" the agency.

The letter states that the Bureau provided incomplete and superficial information to Congress and it appears that the "proposal to relocate Bureau headquarters is not based on rigorous financial and organizational analysis, nor is it intended to increase the Bureau's accountability and improve the management of our nation's public lands".

IFS Monthly Report 8 | Page

Innovative Federal Strategies LLC

The letter further argues that "any serious effort by the Department to restructure a large, multidisciplinary organization like the Bureau should have more directly involved Congress, Federal land management agencies, State and local governments, American Indian and Alaska Native tribes and tribal organizations, industry, conservation organizations and the public at large." And requests on the Department to halt implementation of the relocation proposal.

President Calls for Background Checks

President Trump last week called for "intelligent background checks" on gun purchases in response to a string of mass shootings across the country, expressing confidence that Congress would come together on action.

Senate Majority Leader Mitch McConnell (R-KY) has not publicly backed any gun bills following mass shootings in El Paso and Dayton, though he did note a background checks bill backed by Senators Pat Toomey (R-PA) and Joe Manchin (D-WV) was once again getting attention.

That bill previously failed to get enough votes to move through the Senate after the 2012 Sandy Hook Elementary School shootings.

President Trump previously voiced support for stronger background checks and an increase in the age requirement to purchase certain types of weapons following the 2018 shooting at a Parkland, Florida, high school.

In the wake of these shootings, he also expressed support for "red flag" laws that would allow law enforcement to obtain court orders to confiscate weapons from dangerous individuals.

U.S. Budget Gap to Top \$1 Trillion in 2020

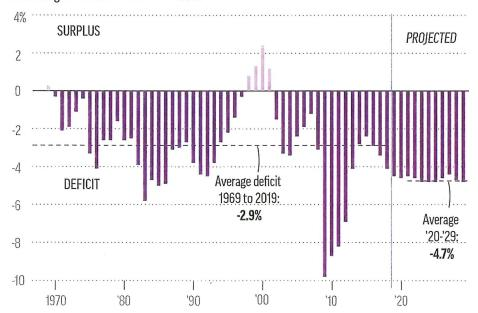
The U.S. budget deficit is set to widen to \$1 trillion by fiscal year 2020, two years sooner than previously estimated, according to the Congressional Budget Office.

The deficit will expand faster than thought after recent legislation that raised spending levels, according to the non-partisan group's annual budget outlook released earlier this month. That effect was somewhat moderated by the expectation of lower interest rates, which reduces borrowing costs.

It would be the first time the deficit exceeded the \$1 trillion mark since 2012, as the economy recovered from the financial crisis. The deficit breaching that threshold would come as President Donald Trump runs for re-election.

Innovative Federal Strategies LLC

Percentage of Gross Domestic Product





CALIFORNIA STRATEGIES, LLC

Date:

August 28, 2019

To:

Inland Empire Utilities Agency

From:

John Withers, Jim Brulte

Re:

August 2019 Activity Report

 This month Jim Brulte and John Withers participated in the monthly senior staff meeting, which was attended by senior Executive Management Team staff, including Sylvie Lee, Manager of Planning and Environmental Compliance, and Cathleen Pieroni, Manager of Government Relations, on August
 5.

2. Chino Basin Program

- Reviewed the activities to date regarding the Regional Contract including the workshop which addressed predesign efforts, roles, and cost benefits
- Evaluated the various stakeholder projects and in September will consider alternatives
- Discussed the regional water allocation and recycled water issues and impacts and perception by member agencies (Ontario, CVWD, and Fontana)
- Sylvie Lee reviewed the GANT chart on program activities and the group discussed MWD,
 DWR dynamics

3. Biennial Budget

- Reviewed issues raised by advisory committee related to water ownership
- 4. Rate Study (Carollo)
 - Discussed proposed draft fees and approach to implementation and political adoption process
 - Goal is to be done by October with adoption by February
- 5. Discussed personnel changes and potential impacts on IEUA
- 6. Member Questions and Answers
 - Answered questions from IEUA Board members and the GM since the meeting included leadership changes at City of Fontana on the implications of those changes

THIS PAGE

HAS

INTENTIONALLY

BEEN LEFT

BLANK

FOR PAGINATION



Date: September 18, 2019

To: The Honorable Board of Directors

From: Shivaji Deshmukh, General Manager

Committee:

Executive Contact: Kathy Besser, Executive Manager of Ext. Aff. & Policy Dev./AGM

Subject: Public Outreach and Communication

Executive Summary:

• September 19, IEUA/IERCA Battery and Solar Project Dedication, 10:00 a.m., Regional Water Recycling Plant No. 4: 12811 6th Street, Rancho Cucamonga

• September 21, Chino Hills State of the City Community Fair, 11:00 a.m. – 2:00 p.m., Chino Hills Community Center: 14250 Peyton Drive, Chino Hills (IEUA to host vendor booth)

• September 24, IEUA Leadership Breakfast: Keynote: Karla Nemeth, Director of the California Department of Water Resources, 8:00 a.m. – 9:30 a.m., DoubleTree Hotel: 222 N. Vineyard Avenue, Ontario

IEUA staff promoted Water Quality Month in August. Marketing and outreach focused on the importance of a high-quality water supply and steps to take to protect our precious resource. Outreach was conducted through social media channels.

Filming was conducted at the end of August for the development of an Agency video that features Regional Water Recycling Plant No. 5 and highlights the treatment process. The final product will be completed by mid-September.

Staff's Recommendation:

This is an informational item for the Board of Directors to receive and file.

Budget Impact Budgeted (Y/N): Y Amendment (Y/N): N Amount for Requested Approval: Account/Project Name:

Fiscal Impact (explain if not budgeted):

Duaru	Action:
J	Duaru

N/A

Environmental Determination:

Statutory Exemption

N/A

Business Goal:

IEUA is committed to providing a reliable and cost-effective water supply and promoting sustainable water use throughout the region.

IEUA is committed to enhancing and promoting environmental sustainability and the preservation of the region's heritage.

Attachments:

Attachment 1 - Background

Board-Rec No.: 19221



Background

Subject: Public Outreach and Communication

September

- September 19, IEUA/IERCA Battery and Solar Project Dedication, 10:00 a.m., Regional Water Recycling Plant No. 4: 12811 6th Street, Rancho Cucamonga
- September 21, Chino Hills State of the City Community Fair, 11:00 a.m. 2:00 p.m., Chino Hills Community Center: 14250 Peyton Drive, Chino Hills (IEUA to host vendor booth)
- September 24, IEUA Leadership Breakfast: Keynote: Karla Nemeth, Director of the California Department of Water Resources, 8:00 a.m. 9:30 a.m., DoubleTree Hotel: 222 N. Vineyard Avenue, Ontario

October

- National Energy Awareness Month
- October 5-13, Water Professionals Appreciation Week
- October 12, Landscape and Water Conservation Fair, 10:00 a.m. 2:00 p.m., Waterwise Community Center: 4594 San Bernardino Street, Montclair
- October 15, California Special District Association Legislative Staff Tour (includes lunch, tour of new laboratory and activity), 11:00 a.m. 1:00 p.m., HQB Event Room
- October 26, National Prescription Drug Take Back Day
- October 30, IEUA Hosted Blood Drive, 8:00 a.m. 1:00 p.m., HQB Event Room

November

• November 9, IEUA Volunteer Packing Party w/ Community Action Partnership of San Bernardino County, 9:00 a.m. – 11:00 a.m., HQB Event Room

December

• December 18, IEUA Holiday Luncheon, 11:30 a.m. – 3:00 p.m., Los Serranos Country Club: 15656 Yorba Avenue, Chino Hills

Media and Outreach

- IEUA staff promoted *Water Quality Month* in August. Marketing and outreach focused on the importance of a high-quality water supply and steps to take to protect our precious resource. Outreach was conducted through social media channels.
- Filming was conducted at the end of August for the development of an Agency video that features Regional Water Recycling Plant No. 5 and highlights the treatment process. The final product will be completed by mid-September.
- A Kick the Habit ad ran in the Champion's High School Football section on August 17.
- A Kick the Habit ad ran in the La Opinion on August 14.
- A Kick the Habit ad will run in the IE Magazine September issue.
- A *Kick the Habit* ad will run in the *IE Magazine* October issue.
- The Kick the Habit digital banner ad continues to run in the Fontana Herald News.

- August: six posts were published to the IEUA Facebook page, seven posts were published to IEUA's Instagram and six tweets were sent on the @IEUAwater Twitter handle.
 - The top three Facebook posts, based on reach and engagement, in the month of August were:
 - 8/22: CASA Award Recognition
 - 8/21: IEUA Employment Opportunities
 - 8/19: Water Quality Month Video
 - o The top three tweets, based on reach and engagement, in the month of August were:
 - 8/22: CASA Award Recognition
 - 8/13: Animal Waste Information
 - 8/19: Water Quality Month Video
 - o The top three Instagram posts, based on reach and engagement, in the month of August were:
 - 8/19: Water Quality Month Video
 - 8/13: Animal Waste Information
 - 8/22: Rancho Cucamonga Chamber Recognition

For the month of August, there were 5,527 searches for a park in IEUA's service area on Yelp, where Chino Creek Wetlands and Education Park was viewed 530 times on a mobile device.

Education and Outreach Updates

- Staff has begun to receive requests for the Water Discovery Field Trip Program for school year 2019/20. The Water Discovery and Busing Mini Grant through the California Department of Parks and Recreation will be ending December 2019. Starting January 2020, only schools within IEUA's service area will be eligible for busing grants to participate in the Water Discovery Program. Staff is working on a sponsorship request form for schools outside of IEUA's service area who would like to participate in the Water Discovery Program. The sponsorship request will be forwarded to the school's respective water agency to determine whether busing can be provided.
- Staff has reviewed the Garden in Every School® applications. Three schools have been selected for site evaluations. Site evaluations will take place in early September. All schools are now planning the site clearing process. The three selected schools are: Randall Pepper Elementary (Fontana), Loving Savior (Chino Hills) and St. Joseph (Upland).

CHINO BASIN WATERMASTER

IV. <u>INFORMATION</u>

1. Cash Disbursements for August 2019

	Туре	Date	Num	Name	Memo	Account	Paid Amount
	Bill Pmt -Check	08/07/2019	21623	ACCENT COMPUTER SOLUTIONS, INC.	IT Consulting Services	1012 · Bank of America Gen'l Ckg	
	Bill	06/30/2019	129588		Office 365 Migration-Final Fee	6055 · Computer Hardware	3,510.00
	Bill	08/01/2019	129628		Cloud subscription renewal	6054 · Computer Software	796.80
TOTAL	-					·	4,306.80
	Bill Pmt -Check	08/07/2019	21624	APPLIED COMPUTER TECHNOLOGIES	3105	1012 · Bank of America Gen'l Ckg	
	Bill	07/31/2019	3105		Database Consulting Services - July 2019	6052.2 · Applied Computer Technol	3,900.00
TOTAL	-				,		3,900.00
	Bill Pmt -Check	08/07/2019	21625	BOWCOCK, ROBERT	Board Member Compensation	1012 ⋅ Bank of America Gen'l Ckg	
	Bill	07/18/2019	7/18 Board Officers		7/18/19 Board Officers and Pool Chairs meeting	6311 · Board Member Compensation	125.00
	Bill	07/25/2019	7/25 Board Mtg		7/25/19 Board meeting	6311 · Board Member Compensation	125.00
TOTAL	-						250.00
	Bill Pmt -Check	08/07/2019	21626	CALIFORNIA STATE UNIVERSITY - SACRAMEI	1081914	1012 ⋅ Bank of America Gen'l Ckg	
	Bill	06/30/2019	1081914		Faciltation training w/Dave Ceppos	6193 · Employee Training	9.688.75
TOTAL	_						9,688.75
70							
P177	Bill Pmt -Check	08/07/2019	21627	CHEF DAVE'S CATERING & EVENT SERVICES	VOID: 9812	1012 · Bank of America Gen'l Ckg	0.00
TOTAL	_						0.00
	Bill Pmt -Check	08/07/2019	21628	CITY OF POMONA	Board Member Compensation	1012 ⋅ Bank of America Gen'l Ckg	
	Bill	07/11/2019	7/11 Appro Pool Mtg		Poulsen - 7/11/19 Board meeting	6311 · Board Member Compensation	125.00
	Bill	07/18/2019	7/18 Advisory Comm		Poulsen - 7/18/19 Advisory Committee meeting	6311 · Board Member Compensation	125.00
	Bill	07/25/2019	7/25 Board Mtg		Poulsen - 7/25/19 Board meeting	6311 · Board Member Compensation	125.00
T074	Bill	07/31/2019	7/31 OBMP LS5		Poulsen - 7/31/19 OBMP Update LS5 meeting	6311 · Board Member Compensation	125.00
TOTAL	-						500.00
	Bill Pmt -Check	08/07/2019	21629	DE BOOM, NATHAN	Ag Pool Member Compensation	1012 · Bank of America Gen'l Ckg	
	Bill	07/11/2019	7/11 Ag Pool Mtg		7/11/19 Ag Pool Meeting	8411 · Ag Pool Member Compensation	25.00
					7/11/19 Ag Pool Meeting	8470 · Ag Meeting Attend -Special	100.00
TOTAL	-						125.00
	Bill Pmt -Check	08/07/2019	21630	ELIE, STEVEN	Board Member Compensation	1012 · Bank of America Gen'l Ckg	
	Bill	07/25/2019	7/25 Board Meeting		7/25/19 Board Meeting	6311 · Board Member Compensation	125.00
TOTAL	-						125.00
	Bill Pmt -Check	08/07/2019	21631	FEDAK & BROWN LLP	Audit Firm Progress Billing	1012 ⋅ Bank of America Gen'l Ckg	
	Bill	07/31/2019			July 2019	6062 · Audit Services	500.00
TOTAL	-						500.00

	Туре	Date	Num	Name	Memo	Account	Paid Amount
	Bill Pmt -Check	08/07/2019	21632	FILIPPI, GINO	Board Member Compensation	1012 ⋅ Bank of America Gen'l Ckg	
	Bill	07/11/2019	7/11 Appro Pool Mtg	,	7/11/19 Appropriative Pool meeting	6311 · Board Member Compensation	125.00
	Bill	07/23/2019	7/23 Admin Mtg		7/23/19 Adminisrative meeting w/PK	6311 · Board Member Compensation	125.00
	Bill	07/25/2019	7/25 Board Mtg		7/25/19 Board meeting	6311 · Board Member Compensation	125.00
	Bill	07/30/2019	7/30 Admin Mtg		7/30/19 Administrative meeting w/ETF	6311 · Board Member Compensation	125.00
TOTA		51,755,2515	rree riamini inig		g		500.00
	_						
	Bill Pmt -Check	08/07/2019	21633	IN-SITU, INC.	10290	1012 · Bank of America Gen'l Ckg	
	Bill	07/26/2019	10290		10290	7103.6 · Grdwtr Qual-Supplies	287.40
TOTA	L						287.40
	Bill Pmt -Check	08/07/2019	21634	PHILADELPHIA INSURANCE COMPANY	VOID: 2001052905	1012 · Bank of America Gen'l Ckg	0.00
TOTA	L						0.00
	Bill Pmt -Check	08/07/2019	21635	PREMIERE GLOBAL SERVICES	28165766	1012 · Bank of America Gen'l Ckg	
	Bill	07/31/2019	28165766		WM Coordination call on 7/08	6909.1 · OBMP Meetings	10.31
					Upper SAR HCP call on 7/09	6909.1 · OBMP Meetings	12.04
70					Non-Ag Pool meeting call on 7/11	8512 · Meeting Expense	26.31
					Fee - General	6022 · Telephone	39.00
78					Fee - Confidential	6022 · Telephone	39.00
•					WM Coordination call on 7/01	6909.1 · OBMP Meetings	19.71
					WQ call on 7/03	6909.1 · OBMP Meetings	14.24
					Prado Basin call on 7/08	6909.1 · OBMP Meetings	29.76
					Pool meetings check call on 7/10	8312 · Meeting Expenses	3.28
					Pool meetings check call on 7/10	8412 · Meeting Expenses	3.28
					Pool meetings check call on 7/10	8512 · Meeting Expense	3.28
					TCP call on 7/10	6909.1 · OBMP Meetings	17.27
					WM Coordination call on 7/15	6909.1 · OBMP Meetings	49.40
					Prep for SMP Workshop #2 call on 7/17	6909.1 · OBMP Meetings	6.54
					WM Coordination call on 7/22	6909.1 · OBMP Meetings	6.54
					GRACast Debrief call on 7/22	6909.1 · OBMP Meetings	34.17
					Board agenda preview call on 7/23	6312 · Meeting Expenses	20.25
					Last minute Board meeting check call on 7/24	6312 · Meeting Expenses	6.54
					Call shortfalls	6022 · Telephone	78.00
					Service fee	6022 · Telephone	28.33
TOTA	L						447.25
	Bill Pmt -Check	08/07/2019	21636	READY REFRESH BY NESTLE	0023230253	1012 · Bank of America Gen'l Ckg	
	Bill	07/30/2019	0023230253		Office Water Bottle - July 2019	6031.7 · Other Office Supplies	85.49
TOTA						• •	85.49

	Туре	Date	Num	Name	Memo	Account	Paid Amount
	Bill Pmt -Check	08/07/2019	21637	RR FRANCHISING, INC.	74812	1012 ⋅ Bank of America Gen'l Ckg	
	Bill	08/01/2019	74812	, , , , , , , , , , , , , , , , , , , ,	Monthy service July 2019	6024 · Building Repair & Maintenance	740.00
TOTAL	-				,	•	740.00
	Bill Pmt -Check	08/07/2019	21638	SPECTRUM BUSINESS	2031978072419	1012 · Bank of America Gen'l Ckg	
	Bill	07/31/2019	2031978072419		7/23/19-8/22/19	6053 · Internet Expense	830.13
TOTAL	-						830.13
	Bill Pmt -Check	08/07/2019	21639	STATE COMPENSATION INSURANCE FUND	1970970-19	1012 · Bank of America Gen'l Ckg	
	Bill	08/01/2019	1970970-19		Premium 7/26/19-8/26/19	60183 · Worker's Comp Insurance	532.75
TOTAL	-						532.75
	Bill Pmt -Check	08/07/2019	21640	TELLEZ-FOSTER, EDGAR	Employee Reimbursement	1012 · Bank of America Gen'l Ckg	
	Bill	07/31/2019		·	7/03/19 mtg w/K. Weger @ CBWCD	8312 · Meeting Expenses	40.04
					7/30/19 mtg w/G Filippi	6312 · Meeting Expenses	10.74
	Bill	08/01/2019			7/31/19 Ops Staff mtg	6141.3 · Admin Meetings	94.10
TOTAL	-						144.88
P							
	Bill Pmt -Check	08/07/2019	21641	ULLOA, EUNICE	Board Member Compensation	1012 · Bank of America Gen'l Ckg	
79	Bill	06/04/2019	6/04 Rules & Regs		6/04/19 Rules & Regs Workshop	6311 · Board Member Compensation	125.00
	Bill	06/05/2019	6/05 Joint IEUA/CBWM		6/05/19 Joint IEUA / CBWM Board meeting	6311 · Board Member Compensation	125.00
	Bill	06/06/2019	6/06 Assess Pkg Rev		6/06/19 Assessment Package Revision meeting	6311 · Board Member Compensation	125.00
	Bill	06/13/2019	6/13 Appro Pool Mtg		6/13/19 Appropriative Pool meeting	6311 · Board Member Compensation	125.00
	Bill	06/20/2019	6/20 Advisory Comm		6/20/19 Advisory Committee meeting	6311 · Board Member Compensation	125.00
	Bill	06/27/2019	6/27 Board Mtg		6/27/19 Board meeting	6311 · Board Member Compensation	125.00
	Bill	07/11/2019	7/11 Appro Pool Mtg		7/11/19 Appropriative Pool meeting	6311 · Board Member Compensation	125.00
	Bill	07/18/2019	7/18 Advisory Comm		7/18/19 Advisory Committee meeting	6311 · Board Member Compensation	125.00
	Bill	07/25/2019	7/25 Board Mtg		7/25/19 Board meeting	6311 · Board Member Compensation	125.00
	Bill	07/31/2019	7/31 OBMP LS5		7/31/19 OBMP LS5	6311 · Board Member Compensation	125.00
TOTAL	-						1,250.00
	Bill Pmt -Check	08/07/2019	21642	UNION 76	7076-2245-3035-5049	1012 · Bank of America Gen'l Ckg	
	Bill	07/30/2019	7076224530355049		July 2019	6175 · Vehicle Fuel	129.30
TOTAL	-						129.30
	Bill Pmt -Check	08/07/2019	21643	VISION SERVICE PLAN	00-101789-0001	1012 · Bank of America Gen'l Ckg	
	Bill	07/19/2019	00101789		Vision Insurance Premium - August 2019	60182.2 · Dental & Vision Ins	88.20
TOTAL	-						88.20
	Bill Pmt -Check	08/07/2019	21644	YUKON DISPOSAL SERVICE	21136525395	1012 · Bank of America Gen'l Ckg	

	Туре	Date	Num	Name	Memo	Account	Paid Amount
	Bill	08/01/2019	21136525395		August 2019	6024 · Building Repair & Maintenance	117.14
TOTAL							117.14
	General Journal	08/09/2019	08/09/2019	ADP, LLC	ADP Tax Service for 07/27/19-540050060	1012 · Bank of America Gen'l Ckg	
					ADP Tax Service for 07/27/19-540050060	1012 · Bank of America Gen'l Ckg	155.50
TOTAL	•						155.50
	General Journal	08/15/2019	08/15/2019	Payroll and Taxes for 07/28/19-08/10/19	Payroll and Taxes for 07/28/19-08/10/19	1012 · Bank of America Gen'l Ckg	
					Direct Deposits for 07/28/19-08/10/19	1012 · Bank of America Gen'l Ckg	29,543.07
					Payroll Taxes for 07/28/19-08/10/19	1012 · Bank of America Gen'l Ckg	9,536.94
				ICMA-RC	457(f) EE Deductions for 07/28/19-08/10/19	1012 · Bank of America Gen'l Ckg	5,639.60
				ICMA-RC	401(a) EE Deductions for 07/28/19-08/10/19	1012 · Bank of America Gen'l Ckg	1,527.80
TOTAL	-						46,247.41
	Bill Pmt -Check	08/12/2019	ACH 081219	PHILADELPHIA INSURANCE COMPANY	2001052905	1012 · Bank of America Gen'l Ckg	
	Bill	07/30/2019	2001052905		Commercial Unmbrella Liability - \$8M	6085 · Business Insurance Package	5,359.00
					Automobile Coverage	6085 · Business Insurance Package	4,952.28
					Employee Benefit Coverage	6085 · Business Insurance Package	300.00
P 1					General Liability Coverage	6085 · Business Insurance Package	4,094.00
7 25 AL					Property Coverage	6085 · Business Insurance Package	2,559.00
T OT AL							17,264.28
	Bill Pmt -Check	08/14/2019	ACH 081419	PUBLIC EMPLOYEES' RETIREMENT SYSTEM	I Payor #3493	1012 · Bank of America Gen'l Ckg	
	General Journal	08/10/2019	08/10/2019	PUBLIC EMPLOYEES' RETIREMENT SYSTEM	·	2000 · Accounts Payable	8,024.40
TOTAL		00/10/2019	00/10/2019	FOREIG EMIFLOTELS RETIREMENT STSTEM	Car LNS Nethement for 07720/13-00/10/13	2000 Accounts Fayable	8,024.40
101712	•						0,021.10
	Bill Pmt -Check	08/15/2019	21645	ACWA JOINT POWERS INSURANCE AUTHOR	17 0623374	1012 · Bank of America Gen'l Ckg	
	Bill	08/08/2019	0623374		Prepayment - September 2019	1409 · Prepaid Life, BAD&D & LTD	234.11
					August 2019	60191 · Life & Disab.Ins Benefits	230.11
TOTAL							464.22
	Bill Pmt -Check	08/15/2019	21646	BANK OF AMERICA	XXXX-XXXX-XXXX-9341	1012 · Bank of America Gen'l Ckg	
	Bill	07/31/2019	XXXX-XXXX-XXXX-934	1	Map for Joint IEUA/CBWM Board meeting	6031.7 · Other Office Supplies	4.82
					Portable external hard drive	6055 · Computer Hardware	166.12
					Miscellaneous office supplies	6031.7 · Other Office Supplies	96.53
					CFO cell phone supplies	6031.7 · Other Office Supplies	35.78
					Employee uniforms	6154 · Uniforms	428.66
					Employee uniforms	6154 · Uniforms	500.12
					Miscellaneous office supplies	6031.7 · Other Office Supplies	42.66
					Miscellaneous office supplies	6031.7 · Other Office Supplies	11.47
					Miscellaneous office supplies	6031.7 · Other Office Supplies	48.13
							5 . 4 . 6

	Туре	Date	Num	Name	Memo	Account	Paid Amount
					Toner cartridges	6031.7 · Other Office Supplies	260.29
					Miscellaneous office supplies	6031.7 · Other Office Supplies	36.61
					Miscellaneous office supplies	6031.7 · Other Office Supplies	25.94
					Miscellaneous office supplies	6031.7 · Other Office Supplies	283.93
					Website hosting	6054 · Computer Software	280.41
					Toner cartridges	6031.7 · Other Office Supplies	73.98
					Atomic wall clock for meeting room	6031.7 · Other Office Supplies	67.46
					PK mtg w/R. Craig	8312 · Meeting Expenses	33.24
					RegETF/JN-13th Annual SB County Water Conf.	6193.2 · Conference - Registration Fee	289.09
					Lunch-7/18/19 Pool Chairs/Board Officers	6909.1 · OBMP Meetings	91.55
					Lunch-7/18/19 Pool Chairs/Board Officers	6909.1 · OBMP Meetings	15.19
					PK mtg w/G. Filippi	6312 · Meeting Expenses	33.82
					PK mtg w/M. Kinsey, V. Jew, J. Scott-Coe	8312 · Meeting Expenses	111.99
					Lunch order for 7/31/19 OBMP Update LS5	6909.1 · OBMP Meetings	110.82
TOTAL							3,048.61
	Bill Pmt -Check	08/15/2019	21647	DE HAAN, HENRY	Ag Pool Member Compensation	1012 · Bank of America Gen'l Ckg	
	Bill	07/11/2019	7/11 Ag Pool Mtg	,	7/11/19 Ag Pool Meeting	8411 · Ag Pool Member Compensation	25.00
70			· ·		7/11/19 Ag Pool Meeting	8470 · Ag Meeting Attend -Special	100.00
T AL							125.00
	Bill Pmt -Check	08/15/2019	21648	EGOSCUE LAW GROUP, INC.	12393	1012 · Bank of America Gen'l Ckg	
	Bill	07/31/2019	12393		Ag Pool Legal Services - July 2019	8467 · Ag Legal & Technical Services	28,175.00
TOTAL							28,175.00
	Bill Pmt -Check	08/15/2019	21649	FEENSTRA, BOB	Ag Pool Member Compensation	1012 · Bank of America Gen'l Ckg	
	Bill	07/11/2019	7/11 Ag Pool Mtg		7/11/19 Ag Pool Meeting	8470 · Ag Meeting Attend -Special	125.00
	Bill	07/18/2019	7/18 Advisory Comm		7/18/19 Advisory Committee Meeting	8470 · Ag Meeting Attend -Special	125.00
	Bill	07/18/2019	7/18 Storage Mgmt		7/18/19 Storage Management Plan Workshop #2	8470 · Ag Meeting Attend -Special	125.00
	Bill	07/18/2019	7/18 Pool Chairs		7/18/19 Pool Chairs and Board Officers meeting	8470 · Ag Meeting Attend -Special	125.00
TOTAL							500.00
	Bill Pmt -Check	08/15/2019	21650	HUITSING, JOHN	Ag Pool Member Compensation	1012 · Bank of America Gen'l Ckg	
	Bill	07/11/2019	7/11 Ag Pool Mtg	nonomo, com	7/11/19 Ag Pool Meeting	8411 · Ag Pool Member Compensation	25.00
		0771112010	7717 Ag 1 GO! Milg		7/11/19 Ag Pool Meeting	8470 · Ag Meeting Attend -Special	100.00
TOTAL					,,,,,,,,,,,,,,,,,,,,,,,,,,,,,,,,,,,,,,		125.00
	Bill Pmt -Check	08/15/2019	21651	KUHN, BOB	Board Member Compensation	1012 · Bank of America Gen'l Ckg	
	Bill	07/11/2019	7/11 Appro Pool Mtg		7/11/19 Appropriative Pool Meeting	6311 · Board Member Compensation	125.00
	Bill	07/18/2019	7/18 Board Officers		7/18/19 Pool Chairs and Board Officers meeting	6311 · Board Member Compensation	125.00
	Bill	07/23/2019	7/23 Board Agenda		7/23/19 Board agenda preview meeting	6311 · Board Member Compensation	125.00

	Туре	Date	Num	Name	Memo	Account	Paid Amount
TOTAL	-						375.00
	Bill Pmt -Check	08/15/2019	21652	RAUCH COMMUNICATION CONSULTANTS	Jul-1913	1012 · Bank of America Gen'l Ckg	
	Bill	07/31/2019	Jul-1913		AR42 - work completed through June 30, 2019	6061.3 · Rauch	367.50
TOTAL	-						367.50
	Bill Pmt -Check	08/15/2019	21653	TELLEZ-FOSTER, EDGAR	Employee Reimbursement	1012 · Bank of America Gen'l Ckg	
	Bill	08/07/2019	8/07 Mtg w/IEUA		ETF meeting w/IEUA	8312 · Meeting Expenses	53.34
TOTAL	-						53.34
	Bill Pmt -Check	08/15/2019	21654	UNITED PARCEL SERVICE	00002X81X0319	1012 · Bank of America Gen'l Ckg	
	Bill	07/12/2019	00002X81X0319		WQ supplies shipped back to In-Situ	7103.6 · Grdwtr Qual-Supplies	16.56
TOTAL	•						16.56
	Bill Pmt -Check	08/15/2019	21655	WESTERN MUNICIPAL WATER DISTRICT	Board Member Compensation	1012 · Bank of America Gen'l Ckg	
	Bill	07/25/2019	7/25 Board Mtg	TEO LEAR MORION AL WATER DIO MOT	7/25/19 Board Meeting attendance - Galleano	6311 · Board Member Compensation	125.00
TOTAL		01720.2010	7720 Dodia Mg		,, <u></u> ,,, <u></u>		125.00
Ъ	Bill Pmt -Check	08/16/2019	21656	CORELOGIC INFORMATION SOLUTIONS	81976132	1012 · Bank of America Gen'l Ckg	
	Bill	07/31/2019	81976132		81976132	7103.7 · Grdwtr Qual-Computer Svc	62.50
82					81976132	7101.4 · Prod Monitor-Computer	62.50
TOTAL	-						125.00
	Bill Pmt -Check	08/16/2019	21657	EMPOWER LAB	1159	1012 · Bank of America Gen'l Ckg	roo oo
	Bill	07/22/2019	1159		7/22/19 mtg w/PK	6193 · Employee Training	500.00
TOTAL	-						500.00
	Bill Pmt -Check	08/16/2019	21658	JOHN J. SCHATZ	Appropriative Pool Legal Services	1012 · Bank of America Gen'l Ckg	
	Bill	06/30/2019			June 2019	8367 · Legal Service	3,636.00
	Bill	07/31/2019			July 2019	8367 · Legal Service	6,016.00
					Third Party Expenses	8367 · Legal Service	2,472.50
TOTAL	-						12,124.50
	Bill Pmt -Check	08/16/2019	21659	PIERSON, JEFFREY	Ag Pool and Board Member Compensation	1012 · Bank of America Gen'l Ckg	
	Bill	07/01/2019	7/01 Admin Mtg		7/01/19 Admin. meeting w/PK re Ag Pool	8470 · Ag Meeting Attend -Special	125.00
	Bill	07/08/2019	7/08 Ag Pool Mtg		7/08/19 Ag Pool Meeting	8470 · Ag Meeting Attend -Special	125.00
	Bill	07/15/2019	7/15 Advisory Comm		7/15/19 Advisory Committee Meeting	8470 · Ag Meeting Attend -Special	125.00
	Bill	07/15/2019	7/15 RIPCom Mtg		7/15/19 RIPCom Meeting	8470 · Ag Meeting Attend -Special	125.00
	Bill	07/18/2019	7/18 Storage Mgmnt		7/18/19 Storage Management Workshop	8470 · Ag Meeting Attend -Special	125.00
	Bill	07/18/2019	7/18 Board Officers		7/18/19 Board Officers and Pool Chairs mtg.	6311 · Board Member Compensation	125.00
	Bill	07/22/2019	7/22 Board Mtg		7/22/19 Board meeting	6311 · Board Member Compensation	125.00

	Туре	Date	Num	Name	Memo	Account	Paid Amount
	Bill	07/23/2019	7/23 Admin Mtg		7/23/19 Admin. Mtg. w/PK-Board Officers call	6311 · Board Member Compensation	125.00
TOTAL	_						1,000.00
	Bill Pmt -Check	08/16/2019	21660	UNITED HEALTHCARE	052513785059	1012 · Bank of America Gen'l Ckg	
	Bill	08/15/2019	052513785059		Dental Insurance Premium - September 2019	60182.2 · Dental & Vision Ins	744.12
TOTAL	-						744.12
	Bill Pmt -Check	08/16/2019	21661	VERIZON WIRELESS	9835470906	1012 · Bank of America Gen'l Ckg	
	Bill	07/31/2019	9835410906		Acct #470810953-00001	6022 · Telephone	298.45
TOT.					Equipment purchase	6022 · Telephone	358.11
TOTAL	-						656.56
	Bill Pmt -Check	08/22/2019	21662	MICHAEL'S #3844	Office Supplies	1012 ⋅ Bank of America Gen'l Ckg	
	Bill	08/22/2019	21002	MIGHALL O #3044	Matting/frames-pictures-Wineville conf. room	6031.7 · Other Office Supplies	149.24
TOTAL		33/22/2313			Matang/Hamos pistares vintevine com. recin	COOLIN CAIGI CHICA CAPPING	149.24
	-						
	General Journal	08/23/2019	08/23/2019	ADP, LLC	ADP Tax Service for 08/16/19-540932102	1012 · Bank of America Gen'l Ckg	
					ADP Tax Service for 08/16/19-540932102	1012 · Bank of America Gen'l Ckg	155.50
T Q TAI	_					_	155.50
18							
$\widetilde{\omega}$	Bill Pmt -Check	08/27/2019	21663	WILDERMUTH ENVIRONMENTAL INC		1012 · Bank of America Gen'l Ckg	
	Bill	07/31/2019	2019230		2019230	7510 · PE6&7-IEUA Salinity Mgmt. Plan	3,595.10
	Bill	07/31/2019	2019231		2019231	6906.31 · OBMP-Pool, Adv. Board Mtgs	6,574.96
	Bill	07/31/2019	2019232		2019232	6906.32 · OBMP-Other General Meetings	4,085.03
	Bill	07/31/2019	2019233		2019233	6906.74 · OBMP-Mat'l Phy. Injury Requests	6,374.95
	Bill	07/31/2019	2019234		2019234	6906.71 · OBMP-Data ReqCBWM Staff	8,055.10
	Bill	07/31/2019	2019235	•	2019235	6906.72 · OBMP-Data ReqNon CBWM Staff	372.30
	Bill	07/31/2019	2019236		2019236	6906.22 · Water Rights Compliance Rprting	1,651.00
	Bill	07/31/2019	2019237		2019237	6906 · OBMP Engineering Services	1,445.40
	Bill	07/31/2019	2019238		2019238	6906.26 · 2020 OBMP Update	97,717.10
	Bill	07/31/2019	2019239		2019239	6906.73 · OBMP-2020 Safe Yield Recalc	53,972.90
	Bill	07/31/2019	2019240		2019240	6906.81 · Prepare Annual Reports	2,578.40
	Bill	07/31/2019	2019241		2019241	6906.15 · Integrated Model Mtgs-IEUA Cost	9,514.20
	Bill	07/31/2019	2019242		2019242	6906.16 · CBEWP-100% IEUA Cost	5,788.63
	Bill	07/31/2019	2019243		2019243	7103.3 · Grdwtr Qual-Engineering	19,921.50
	Bill	07/31/2019	2019244		2019244	7104.3 · Grdwtr Level-Engineering	12,753.20
	Bill	07/31/2019	2019245		2019245	7107.2 · Grd Level-Engineering	3,551.35
					Guida Surveying, Inc.	7107.6 · Grd Level-Contract Svcs	8,389.31
					WSP USA, Inc.	7107.6 · Grd Level-Contract Svcs	5,175.20
	Bill	07/31/2019	2019246		Neva Ridge Technologies, Inc.	7107.3 · Grd Level-SAR Imagery	12,000.00
	Bill	07/31/2019	2019247		2019247	7108.31 · Hydraulic Control - PBHSP	1,379.70

Туре	Date	Num	Name	Memo	Account	Paid Amount
Bill	07/31/2019	2019248		2019248	7202.2 · Engineering Svc	1,162.20
Bill	07/31/2019	2019249		2019249	7402 · PE4-Engineering	20,870.50
Bill	07/31/2019	2019250		2019250	7402.10 · PE4 - Northwest MZ1 Area Proj.	6,110.75
TOTAL						293,038.78
					Total Disbursements:	438,108.61